

Viewing Financial Statements

Available in All Versions of Sage 50 Accounting

Quick Reference Guide

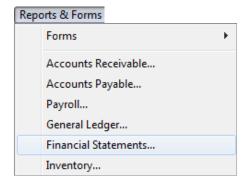
What are Financial Statements?

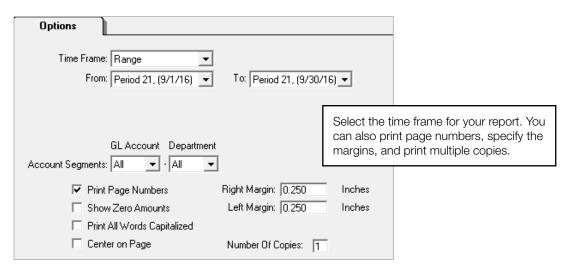
Financial Statements are reports that show how well your business is doing overall. For example, the Income Statement shows you revenues, expenses, and net income for a period of time. The Balance Sheet displays your assets (what you have), liabilities (what you owe), and capital (what you own).

How do I access and view my Financial Statements?

Access your Financial Statements by going to the Reports & Forms menu and selecting Financial Statements.

You can view a Financial Statement by selecting it and clicking Display or by double-clicking it. When you double-click the report, the Options window opens.







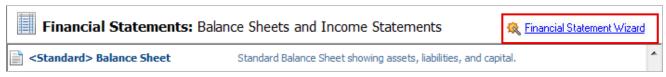
Spotlight on the Statement of Cash Flow

You can use the Statement of Cash Flow to see the cash coming in and going out of your business over a certain period of time. You can also see whether you had a net increase or decrease in cash.

	Bellwether Ga Statement of ve Months E		15
		Current Month	Year to Date
Cash Flows from operating activities			
Net Income	\$	26,000.00 \$	26,000.00
Adjustments to reconcile net			
ncome to net cash provided			
by operating activities			
Accum. Depreciation-Furniture		1,262.40	1,262.40
Accum. Depreciation-Equipment		1,265.25	1,265.25
Accum. Depreciation-Vehicles		4,313.67	4,313.67
Accum. Depreciation-Other		193.71	193.71
Accum. Depreciation-Buildings		1,189.11	1,189.11
Accum. Depreciation-Bldg Imp		169.87	169.87
Accounts Receivable		(183,512.64)	(183,512.64)
Other Receivables		(3,672.24)	(3,672.24)
Inventory		(7,458.28)	(7,458.28)
Accounts Payable		95,902.76	95,902.76
Sales Tax Payable		16,785.76	16,785.76
401 K Deductions Payable		2,240.41	2,240.41
Health Insurance Payable		(530.64)	(530.64)
Federal Payroll Taxes Payable		41,966.23	41,966.23
State Payroll Taxes Payable		6,161.62	6,161.62
Other Current Liabilities		200.00	200.00
Total Adjustments	_	(23,523.01)	(23,523.01)
Net Cash provided by Operations	_	2,476.99	2,476.99
Cash Flows from investing activities Used For	_		
Net cash used in investing	_	0.00	0.00
Cash Flows from financing activities Proceeds From Used For	_		
Net cash used in financing		0.00	0.00
Net increase <decrease> in cash</decrease>	S	2.476.99 \$	2,476,99

Did you know?

• The **Financial Statement Wizard** walks you through creating your own custom financial statements. Open the wizard by clicking the Financial Statement Wizard link at the top of the reports list.



- When you double-click an amount on a Financial Statement, the General Ledger report opens allowing you to see more details.
- The **Design button** allows you to modify existing custom Financial Statements. You can change column headings, fonts, and more.

For more info, visit: <u>Sage.com</u> or contact us at 866-996-7243