English



FUJITSU Software BS2000

HSMS V10.0A

Volume 2: Statements

User Guide

Comments... Suggestions... Corrections...

The User Documentation Department would like to know your opinion on this manual. Your feedback helps us to optimize our documentation to suit your individual needs.

Feel free to send us your comments by e-mail to: manuals@ts.fujitsu.com

Certified documentation according to DIN EN ISO 9001:2008

To ensure a consistently high quality standard and user-friendliness, this documentation was created to meet the regulations of a quality management system which complies with the requirements of the standard DIN EN ISO 9001:2008.

cognitas. Gesellschaft für Technik-Dokumentation mbH www.cognitas.de

Copyright and Trademarks

Copyright © 2015 Fujitsu Technology Solutions GmbH.

All rights reserved.

Delivery subject to availability; right of technical modifications reserved.

All hardware and software names used are trademarks of their respective manufacturers.

Contents

1	Preface
1.1	Objectives and target groups of this manual
1.2	Summary of contents
1.3	Changes since the last edition of the manual
1.4	Notational conventions
2	HSMS statements
2.1	Overview of the HSMS statements
2.2	Statement formats and operand descriptions
2.3	Description of the HSMS statements
	Archive files and job variables
	Archive node files
	Save files and job variables
	Save node files of the BS2000-UFS
	COPY-EXPORT-SAVE-FILE Copy save file
	COPY-NODE-SAVE-FILE Copy node save file
	COPY-SAVE-FILE Copy save file
	CREATÉ-ARCHIVE
	Create archive
	Define management class

Contents	
----------	--

CREATE-SM-PUBSET-PARAMETERS	
Convert SM pubset	202
DELETE-ARCHIVE	
	213
DELETE-MANAGEMENT-CLASS	
5	215
DELETE-REQUESTS	
	216
END	~~ 4
	221
EXPORT-FILES	
	222
IMPORT-FILES	242
Import files and job variables	242
	263
MIGRATE-FILES	205
	266
MODIFY-ARCHIVE	200
	285
MODIFY-ARCHIVE-ATTRIBUTES	200
	295
MODIFY-HSMS-PARAMETERS	
	310
MODIFY-MANAGEMENT-CLASS	
Modify management class	324
MODIFY-NODE-PARAMETERS	
	328
MODIFY-PUBSET-PARAMETERS	
	331
MODIFY-SM-PUBSET-PARAMETERS	
	335
MODIFY-TAPE-CONTROL	
	341
MOVE-SAVE-FILES	
	345
RECALL-MIGRATED-FILES	255
Recall migrated files	355
	365
Recover requests	000
	368
REPAIR-CATALOG-BY-RESTORE	500
	371
	5.1

REPLACE-SAVE-FILE-BY-EXCHANGE
Replace save file by another in the event of migrated files
REPLACE-SAVE-FILE-BY-RESTORE
Replace save file in the event of migrated files (restore)
RESTART-REQUESTS
Restart requests
RESTORE-FILES
Restore files and job variables
RESTORE-LIBRARY-ELEMENTS
Restore elements from library file
RESTORE-NODE-FILES Restore node files
SELECT-FILE-NAMES
Select file names
SELECT-JV-NAMES
Select job variable names
SELECT-NODE-FILES
Select node files
SHOW-ARCHIVE
Show archive directory
SHOW-ARCHIVE-ATTRIBUTES
Show archive attributes
SHOW-HSMS-PARAMETERS
Show HSMS parameters
SHOW-MANAGEMENT-CLASS
Show attributes of management classes
SHOW-NODE-PARAMETERS
Show node S0 parameters
SHOW-PUBSET-PARAMETERS
Show SF pubset parameters
Show pubset usage
SHOW PUBSET USAGE SHOW PUBSET USAGE SHOW PUBSET USAGE SHOW PUBSET
Show requests
SHOW-SM-PUBSET-PARAMETERS
Show parameters of SM pubset
SHOW-TAPE-CONTROL
Show tape control parameters
START-HSMS
Load HSMS
STOP-HSMS
Unload HSMS
UPDATE-EXPORT-SAVE-FILE
Update save file

Contents

Glossary	 649
Abbreviations	 665
Related publications	 669
Index	 671

1 Preface

HSMS (Hierarchical Storage Management System) is a BS2000 software product for data backup which supports data management on external storage devices in a BS2000 system.

In BS2000/OSD-BC V9.0 and higher the public storage space of a pubset can be expanded by storage space which a net server makes available remotely in the form of Net-Storage. Here HSMS also supports BS2000 files which are saved on a Net-Storage.

HSMS is operated via an easy-to-use user interface. HSMS statements are entered via SDF.

1.1 Objectives and target groups of this manual

The present manual is designed both for nonprivileged users of HSMS and for the HSMS administrator.

Even nonprivileged HSMS users should have a working knowledge of BS2000, i.e. be familiar with the most important commands and, in particular, with the BS2000 Data Management System (DMS). Where HSMS is used as a backup server for workstations and PCs, nonprivileged users also require a certain knowledge of the UNIX file system (UFS).

The HSMS administrator should additionally be familiar with the UNIX file system (UFS), system management and computer center organization.

1.2 Summary of contents

This manual describes all HSMS statements with their functions, syntax, and operands in alphabetical order. In the case of HSMS statements which are only intended for HSMS administrators the functional description and the header for the syntax format contain a corresponding note. In the case of HSMS statements which have a different functional scope for HSMS administrators and nonprivileged users, privileged operands/operand values are shown against a gray background and a corresponding note is contained in the operand description.

Each action statement description includes examples, which follow the operand description. These examples are intended to show what effect each action statement has when primarily default values are used.

In the case of the HSMS SHOW statements the screen masks for information output are shown after the operand descriptions and their layout is explained in a key.

The list of abbreviations and glossary define the most important terms used in this manual.

In the text, references to other manuals are made in abbreviated form and appear in quotation marks; the full titles of these publications can be found under "Related publications".

There is also an index at the back of the manual.

The following further documentation is available to help you learn to use the software product HSMS within the BS2000 operating system:

HSMS V10.0A Hierarchical Storage Management System Volume 1: Functions, Management and Installation User Guide

Readme file

The functional changes to the current product version and revisions to this manual are described in the product-specific Readme file.

Readme files are available to you online in addition to the product manuals under the various products at *http://manuals.ts.fujitsu.com*. You will also find the Readme files on the Softbook DVD.

Information under BS2000

When a Readme file exists for a product version, you will find the following file on the BS2000 system:

SYSRME.<product>.<version>.<lang>

This file contains brief information on the Readme file in English or German (<lang>=E/D). You can view this information on screen using the /SHOW-FILE command or an editor. The /SHOW-INSTALLATION-PATH INSTALLATION-UNIT=roduct> command shows the user ID under which the product's files are stored.

Additional product information

Current information, version and hardware dependencies, and instructions for installing and using a product version are contained in the associated Release Notice. These Release Notices are available online at *http://manuals.ts.fujitsu.com*.

1.3 Changes since the last edition of the manual

This manual is published to accompany the release of HSMS V10.0A. The table below lists the changes within the HSMS statements. A list of amendments with regard to the function and a description of the restrictions compared with HSMS V9.0B is included in the introduction to the manual "HSMS Volume 1" [1].

Statement	Operand	Meaning
ARCHIVE-FILES	TO-STORAGE=	New operand: Defines the storage level at which the files and job variables are to be archived.
BACKUP-FILES	SUPPORT=*PUBLIC-DISK(STORAGE-TYPE=*NET-STORAGE(FILE-TYPE=	New operand: Selects the file type of Net-Storage files that will be saved.
COPY-SAVE-FILE	TO-STORAGE=*PUBLIC-DISK	New operand: The save file is to be copied to a pubset.
CREATE-ARCHIVE	BACKUP-SERVER-USAGE=	New operand: Specifies whether the backup server can be used to process requests.
	MONITORING=	New operand: Controls the monitoring in an SE Server environment.
EXPORT-FILES	SUPPORT=*PUBLIC-DISK(STORAGE-TYPE=*NET-STORAGE(FILE-TYPE=	New operand: Selects the file type of Net-Storage files that will be exported.

(part 1 of 3)

Statement	Operand	Meaning			
IMPORT-FILES	ORIGINAL-SUPPORT=*PUBLIC-DISK(STORAGE-TYPE=*NET-STORAGE(FILE-TYPE=	New operand: Selects the file type of Net-Storage files that will be imported.			
	NEW-SUPPORT=*PUBLIC-DISK(STORAGE-TYPE=*NET-STORAGE(FILE-TYPE=	New operand: Selects the file type of Net-Storage files that will be saved.			
	JV-NAMES=*SELECTED	New operand: The path names of the job variables to be imported are taken from a list which is created in the same HSMS run with the HSMS statement SELECT-JV- NAMES.			
MODIFY-ARCHIVE- ATTRIBUTES	BACKUP-SERVER-USAGE=	New operand: Specifies whether the backup server can be used to process requests			
	MONITORING =	New operand: Controls the monitoring in an SE Server environment.			
MODIFY-HSMS- PARAMETERS	DEFAULT-HSMS-STORAGE= *PARAMETERS(BACKUP-SERVER=	New operand: Specifies the backup server.			
	SAVE-FILE-PROCESSING=	New operand: Controls the processing of save files.			
	MONITORING=	New operand: Controls the monitoring in an SE Server environment.			
RESTORE-FILES	ORIGINAL-SUPPORT=*PUBLIC-DISK(STORAGE-TYPE=*NET-STORAGE(FILE-TYPE=	New operand: Selects the file type of Net-Storage files that will be restored.			

(part 2 of 3)

Statement	Operand	Meaning
SELECT-FILE-NAMES	SELECT-FROM=*CATALOG(SUPPORT= *PUBLIC-DISK(FILE-TYPE=	New operand: Specifies the file type of Net-Storage files that will be selected.

(part 3 of 3)

1.4 Notational conventions

- The metasyntax of the HSMS statements is the same as the general SDF metasyntax (see the "SDF Dialog Interface" [3] and "Commands" [5] manuals).
- For statements which are also available to the nonprivileged user, privileged operands and operand values are highlighted with gray in the statement syntax.
- In the sample program runs, user input is shown in bold type.
- HSMS statements in the descriptive text which refer to the calling of certain functions cannot normally be entered in this form; rather they indicate the key components of the statement in question. as a rule, additional operands must be specified and the SDF data types are to be replaced by other entries.
- Document references in the text are given in abbreviated form between quotation marks. The full title to which the specified number refers is listed under that number in the related publications section and is accompanied by a brief description.
- References within this manual specify the page in question within the manual and, if appropriate, the name of the section or chapter. References to topics which are dealt with in other manuals specify only the abbreviated name of the manual. You can then consult the index of the specified manual to find the correct location in the text.

2 HSMS statements

This chapter begins with an overview of HSMS statements sorted according to functions, notes on the formats, the syntax used, and the command return codes. It then provides detailed descriptions of all HSMS statements, which are arranged in alphabetical order.

HSMS distinguishes between nonprivileged users (STD-PROCESSING privilege), HSMS administrators (HSMS-ADMINISTRATION), system administrators (TSOS privilege) and subsystem administrators (SUBSYSTEM-MANAGEMENT privilege).

A number of HSMS statements cannot be used by nonprivileged users. The table on page 21 shows which statements each category of user can issue to HSMS.

Certain operands resp. operand values of a number of HSMS statements cannot be used by some categories of users (see also section "Statement formats and operand descriptions" on page 27).

2.1 Overview of the HSMS statements

Selecting and outputting files from catalogs and archives

SHOW-ARCHIVE

Output the files, job variables, save files, save versions and volumes in HSMS or ARCHIVE directories

Action statements available to all users

ARCHIVE-FILES Save files and job variables in a long-term archive

ARCHIVE-NODE-FILES Save node files in a long-term archive

BACKUP-FILES Save files and job variables in a backup archive

BACKUP-NODE-FILES Save node files in a backup archive

COPY-EXPORT-SAVE-FILE

Copy a save file created by means of the action statement EXPORT-FILES or the EXPORT statement of software product ARCHIVE

COPY-NODE-SAVE-FILE

Copy a node save file and the save versions of an HSMS archive it contains

COPY-SAVE-FILE

Copy a save file and the save versions of an HSMS archive it contains

EXPORT-FILES

Export files, job variables and catalog entries

IMPORT FILES

Import files, job variables and catalog entries

LIST-VOLUMES

List the contents of volumes that were created with HSMS/ARCHIVE

MIGRATE-FILES

Move files to a default system migration archive

MOVE-SAVE-FILES

Move save files or node save files from a backup archive

RECALL-MIGRATED-FILES

Recall migrated files to processing level S0

RESTORE-FILES

Restore files and job variables from an HSMS archive

RESTORE-LIBRARY-ELEMENTS

Restore elements of a library file from an HSMS archive

RESTORE-NODE-FILES

Restore node files from an HSMS archive

SELECT-FILE-NAMES

Select the file names from pubset catalogs or archive directories for use in a subsequent action statement

SELECT-JV-NAMES

Select the job variable names from pubset catalogs or archive directories for use in a subsequent action statement

SELECT-NODE-FILES

Select the file names from archive directories for use in a subsequent action statement

UPDATE-EXPORT-SAVE-FILE

Update a save file created with the action statement EXPORT-FILES, using a selected online data set

Statements for HSMS request management

DELETE-REQUESTS

Delete completed or interrupted requests from the request file. The HSMS administrator and users with TSOS privileges can also delete requests which have the status "STARTED".

RESTART-REQUESTS

Restart interrupted requests from the request file

SHOW-REQUESTS

Output the requests in the request file

HSMS statements available to archive owners for archive management

CREATE-ARCHIVE Create an HSMS archive and define its attributes

DELETE-ARCHIVE Delete an HSMS archive definition

MODIFY-ARCHIVE Modify a directory, delete save files and add/remove volumes

MODIFY-ARCHIVE-ATTRIBUTES Modify the attributes of an HSMS archive

MOVE-SAVE-FILES Move save files or node save files from a backup archive

SHOW-ARCHIVE

Output the files, job variables, save files, save versions and volumes in HSMS archive directories or ARCHIVE directory files

SHOW-ARCHIVE-ATTRIBUTES Output the attributes of an HSMS archive

Privileged HSMS statements for the HSMS administrator

• Statements for controlling HSMS operation

CREATE-MANAGEMENT-CLASS Define a management class in an SM pubset that is under HSMS control

CREATE-SM-PUBSET-PARAMETERS

Place SM pubset under HSMS management and assign certain parameter values

DELETE-MANAGEMENT-CLASS

Delete a management class in an SM pubset that is under HSMS control

MODIFY-HSMS-PARAMETERS

Define and modify the global HSMS control parameters

MODIFY-MANAGEMENT-CLASS

Modify the attribute values contained in a management class

MODIFY-NODE-PARAMETERS

Place a node S0 under HSMS management and modify the pubset parameters

MODIFY-PUBSET-PARAMETERS

Place a SF pubset under HSMS management and modify the pubset parameters

MODIFY-SM-PUBSET-PARAMETERS

Modify the specific control parameters of an SM pubset

MODIFY-TAPE-CONTROL

Modify the tape control parameters, in particular for tape session control

RECOVER-REQUESTS

Recover requests after a host crash

SHOW-HSMS-PARAMETERS

Output the current or permanent HSMS control parameters

SHOW-MANAGEMENT-CLASS

Output the attribute values of a management class

SHOW-NODE-PARAMETERS

Output the parameters of the nodes under HSMS management

SHOW-PUBSET-PARAMETERS

Output the parameters of the pubsets under HSMS management

SHOW-PUBSET-USAGE

Output information on pubset utilization and occupancy

SHOW-SM-PUBSET-PARAMETERS

Output the permanent or current, specific control parameters of an SM pubset

SHOW-TAPE-CONTROL

Output the current or permanent parameter values for tape session control and the number of requests waiting to be processed

HSMS statements for correcting errors in the migration area

REPAIR-CATALOG-BY-EXCHANGE

Correct inconsistencies in migrated files using EXCHANGE

REPAIR-CATALOG-BY-RESTORE Correct inconsistencies in migrated files using RESTORE

REPLACE-SAVE-FILE-BY-EXCHANGE Replace a save file in the migration archive using EXCHANGE

REPLACE-SAVE-FILE-BY-RESTORE Replace a save file in the migration archive using RESTORE

Privileged HSMS statements for the subsystem administrator

START-HSMS

Load HSMS and define the global parameters for the HSMS session

STOP-HSMS

Terminate the HSMS session and unload HSMS

SDF standard statements

END

Terminate the HSMS run

EXECUTE-SYSTEM-CMD Execute a system command during the HSMS run

HELP-MSG-INFORMATION Display message texts

HOLD-PROGRAM Stop the HSMS run

MODIFY-SDF-OPTIONS

Activate or deactivate the user syntax file and modify the SDF parameter settings

REMARK

Identify a text as a comment

RESET-INPUT-DEFAULTS Delete task-specific default values **RESTORE-SDF-INPUT**

Output operands and operand values of the last accepted statement

SHOW-INPUT-DEFAULTS Output task-specific default values

SHOW-INPUT-HISTORY Display the contents of the input buffer

SHOW-SDF-OPTIONS Output the SDF parameter settings

SHOW-STMT

Output the syntax of a statement of the program currently loaded

STEP

Define a restart point in procedures (will be rejected in dialog jobs)

WRITE-TEXT

Write a text to SYSOUT or SYSLST

With the exception of END, the standard SDF statements are not described in the present manual. Users are referred to the "SDF Dialog Interface" [3].

Which HSMS statements may be entered by whom?

The standard SDF statements are not listed here as they are available to all HSMS users.

HSMS statement (alias)	HSMS administrator privilege	Subsystem management privilege	Nonprivileged user
ARCHIVE-FILES (ARF)	Х		E
ARCHIVE-NODE-FILES (ANF)	Х		E
BACKUP-FILES (BCF)	Х		E
BACKUP-NODE-FILES (BNF)	Х		E
COPY-EXPORT-SAVE-FILE (CES)	Х		E
COPY-NODE-SAVE-FILE (CNF)	Х		E
COPY-SAVE-FILE (CSF)	Х		E
CREATE-ARCHIVE (CRA)	Х		E
CREATE-MANAGEMENT-CLASS (CMC)	Х		
CREATE-SM-PUBSET-PARAMETERS (CSP)	Х		
DELETE-ARCHIVE (DLA)	Х		Х
DELETE-MANAGEMENT-CLASS (DMC)	Х		
DELETE-REQUESTS (DLR)	Х		E
EXPORT-FILES (EXF)	Х		E
IMPORT-FILES (IMF)	Х		E
LIST-VOLUMES (LIV)	Х		Х

(part 1 of 3)

HSMS statement (alias)	HSMS administrator privilege	Subsystem management privilege	Nonprivileged user
MIGRATE-FILES (MGF)	X		E
MODIFY-ARCHIVE (MDA)	X		Х
MODIFY-ARCHIVE-ATTRIBUTES (MAA)	X		E
MODIFY-HSMS-PARAMETERS (MHP)	X		
MODIFY-MANAGEMENT-CLASS (MMC)	x		
MODIFY-NODE-PARAMETERS (MNP)	X		
MODIFY-PUBSET-PARAMETERS (MPP)	X		
MODIFY-SM-PUBSET-PARAMETERS (MSP)	X		
MODIFY-TAPE-CONTROL (MTC)	X		
MOVE-SAVE-FILES (MSF)	X		Х
RECALL-MIGRATED-FILES (RMF)	X		E
RECOVER-REQUESTS (RER)	X		
REPAIR-CATALOG-BY-EXCHANGE (RCE)	X		
REPAIR-CATALOG-BY-RESTORE (RCR)	X		
REPLACE-SAVE-FILE-BY-EXCHANGE (RFE)	X		
REPLACE-SAVE-FILE-BY-RESTORE (RFR)	X		
RESTART-REQUESTS (RSR)	X		E
RESTORE-FILES (RSF)	Х		E

(part 2 of 3)

HSMS statement (alias)	HSMS administrator privilege	Subsystem management privilege	Nonprivileged user
RESTORE-LIBRARY-ELEMENTS (RLE)	Х		E
RESTORE-NODE-FILES (RNF)	Х		E
SELECT-FILE-NAMES (SFN)	Х		E
SELECT-JV-NAMES (SJN)	Х		E
SELECT-NODE-FILES (SNF)	Х		E
SHOW-ARCHIVE (SHA)	Х		E
SHOW-ARCHIVE-ATTRIBUTES (SAA)	Х		E
SHOW-HSMS-PARAMETERS (SHP)	Х		
SHOW-MANAGEMENT-CLASS (SMC)	Х		X
SHOW-NODE-PARAMETERS (SNP)	Х		
SHOW-PUBSET-PARAMETERS (SPP)	Х		
SHOW-PUBSET-USAGE (SPU)	Х		
SHOW-REQUESTS (SHR)	Х		E
SHOW-SM-PUBSET-PARAMETERS (SSP)	Х		
SHOW-TAPE-CONTROL (STC)	Х		
START-HSMS (STA)		Х	
STOP-HSMS (STO)		Х	
UPDATE-EXPORT-SAVE-FILE (UES)	Х		E

(part 3 of 3)

Key:

- X all the statement operands are available
- E some statement operands and operand values are not available

Strictly speaking, nonprivileged users have access to fewer operands than the HSMS administrator for virtually all statements. For example, they are generally restricted to objects under their own user ID.

Hierarchy of operands in HSMS

Overview of the operands for which either global or archive-specific default values exist; the default values can, however, be modified for individual requests, HSMS sessions, node S0s or pubsets.

Operands which are not included in this table are only specified at one location and have no place in any hierarchy.

HSMS statement	ANF ARF	BCF BNF	CNF CSF	CRA	MDA	RLE	MAA	MHP	MNP	MPP MSP	мтс	RMF MGF	RCR RFR	RNF RSF	STA
Operand			MSF												
BLOCKING-FACTOR		х	х	A			A								
COMMON-MEMORY- SIZE								Н							S
DESTROY-BY-DELETE		В	В	А			А								
(S2-)DEVICE-TYPE		х	х	А			А	Н							
EXPRESS-CONTROL								Н			А				
FILE-EXPIRATION- DATE	х			A	х		A								
LOCATION		х	х	A	А										
MULTIPLEXING		X ¹⁾		A	А										
NUMBER-OF- SUBTASKS								Н							S
OPERATIONAL- MODUS								Н							S
OPERATOR- INTERACTION			х	A		х	A						х	Х	
PARALLEL-RUNS		Х	х	A		Х	A						х	Х	
PRIMARY- ALLOCATION		Х	Х	A			A								
READ-CONTROL								Н			A				
RETENTION-PERIOD	х	Х	х	A	х		A								

(part 1 of 2)

HSMS statement Operand	ANF ARF	BCF BNF	CNF CSF MSF	CRA	MDA	RLE	MAA	МНР	MNP	MPP MSP	мтс	RMF MGF		RNF RSF	STA
SAVE-DATA		х		Α	А										
SAVE-PLAM-INFO		х		A	A										
SECONDARY- ALLOCATION		х	Х	A			A								
SHADOW-COPY	Х	х		Α	A										
SYSARCHIVE								Н		Р					
SYSBACKUP								н		Р					
SYSMIGRATE								Н		Р					
SYSNODEARCHIVE									N						
SYSNODEBACKUP									N						
S1-PUBSET-ID								н		Р					
UNLOAD-TAPE		х	x	А		х	A						x	Х	
WRITE-CHECK	_	В	В	A			Α								
WRITE-CHECK- POINTS	_	Х	В	A		В	A						Х	В	
WRITE-CONTROL								н			A				

(part 2 of 2)

Key:

- X the operand value is valid for the current request only. (if $X^{1)}$ only for BNF)
- A default values for the operand from the archive definition.
- B the operand is not valid for HSMS statements referring to nodes.
- H global HSMS default value for the operand.
- $N \ \ \, \mbox{the operand value is valid for the specified node S0 only.}$
- P the operand value is valid for the specified pubset only.
- S the operand value is valid for the current HSMS session only.

2.2 Statement formats and operand descriptions

This section provides information on statement formats and operand descriptions.

Statement formats

Statement formats are represented in the familiar SDF form. Numerous HSMS statements are available to both the HSMS administrator and – in restricted form – to nonprivileged users.

If a statement can also be used by nonprivileged users, privilieged operands and operand values are highlighted in gray in the syntax format. Privileged operands and operand values are marked accordingly in the operand description.

With the exception of START-HSMS and STOP-HSMS, the HSMS administrator may always use the complete format. Operands reserved for the HSMS administrator cannot be made available to other users, not even by modifying their syntax file using SDF-A.

Operand description

The operand description does not in all cases give a complete list and detailed explanation of each and every operand value. If the meaning of an operand value is already clear from its name and from the operand description, no further explanation is given. The default value is in most cases not listed and described separately.

Example from the HSMS statement BACKUP-FILES:

UNLOAD-TAPE = <u>*STD</u> / *NO / *YES

specifies whether or not tapes are to be unloaded after processing. The preset value from the archive definition applies unless otherwise specified.

The operand value *UNCHANGED is never explained in an operand description.

*UNCHANGED is used in MODIFY statements and has the following meaning: The operand value used up to now is not changed. Since *UNCHANGED is always the default value, MODIFY statements cause only those operands to be changed that are explicitly specified.

Please read the remarks concerning *UNCHANGED at the beginning of the format descriptions of the HSMS statements MODIFY-HSMS-PARAMETERS and MODIFY-PUBSET-PARAMETERS.

Example from the HSMS statement MODIFY-ARCHIVE-ATTRIBUTES:

UNLOAD-TAPE = <u>*UNCHANGED</u> / *NO / *YES

specifies whether or not tapes are to be unloaded after processing.

As the meaning of all the operand values is without further explanation, no further operand description is given.

Example from the HSMS statement CREATE-ARCHIVE:

WRITE-CHECK = <u>*NO</u> / *YES / *SAVE-FILES / *RESTORED-FILES

specifies whether a read-after-write check is to be performed after each write operation for error detection purposes. Note that read-after-write checking will result in longer execution times.

WRITE-CHECK = *SAVE-FILES

restricts read-after-write checks to saved files.

WRITE-CHECK = *RESTORED-FILES

restricts read-after-write checks to restored files.

Since the meaning of the operand values *NO and *YES is clear without further explanation, only the remaining values are explained.

Details of general SDF metasyntax and of how to enter commands or statements are provided in the "SDF Dialog Interface" [3] and "Commands" [5] manuals.

2.3 Description of the HSMS statements

This section lists all the HSMS statements in alphabetical order.

ARCHIVE-FILES Archive files and job variables

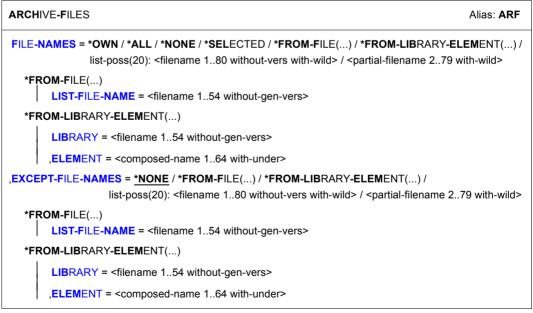
This statement archives files and job variables to a long-term archive. The files and job variables can be written to background level S2 or S1, to public discs or to Net-Storage volumes and can be deleted from processing level S0 after archival.

The following can be set for ARCHIVE-FILES requests using archive attributes:

- Saving of the metainformation of PLAM libraries
- Implicit deletion of obsolete backups
- Information on tape usage (TAPE-CONTROL)

This statement has different formats for nonprivileged users and HSMS administrators. Privileged operands or operand values are highlighted in gray.

Format



(part 1 of 3)

```
,ENVIRONMENT = *STD / *SINGLE-FEATURE / *SYSTEM-MANAGED(...)
  *SYSTEM-MANAGED(...)
       CATALOG-ID = <cat-id>
,SELECT-FILES = *ALL-FILES / *MIGRATED-FILES(...)
  *MIGRATED-FILES(...)
       MIGRATED-BEFORE = <date with-compl> / *LATEST-DATE / <integer -99999..0 days>
,SAVE-DIRECTORY = *NO / *YES(...)
,JV-NAMES = *NONE / *OWN / *ALL / *SELECTED / *FROM-FILE(...) / *FROM-LIBRARY-ELEMENT(...) /
             list-poss(20): <filename 1..80 without-gen-vers with-wild> / <partial-filename 2..79 with-wild>
  *FROM-FILE(...)
       LIST-FILE-NAME = <filename 1..54 without-gen-vers>
  *FROM-LIBRARY-ELEMENT(...)
       LIBRARY = <filename 1..54 without-gen-vers>
      .ELEMENT = <composed-name 1..64 with-under>
,EXCEPT-JV-NAMES = *NONE / *FROM-FILE(...) / *FROM-LIBRARY-ELEMENT(...) / list-poss(20):
                      <filename 1..80 without-gen-vers with-wild> / <partial-filename 2..79 with-wild>
  *FROM-FILE(...)
       LIST-FILE-NAME = <filename 1..54 without-gen-vers>
  *FROM-LIBRARY-ELEMENT(...)
       LIBRARY = <filename 1..54 without-gen-vers>
       ,ELEMENT = <composed-name 1..64 with-under>
,DELETE-FILES-AND-JV = *NO / *YES(...)
  *YES(...)
       PROTECTION-RESPECTED = *ALL / *PASSWORDS / *NONE
,ARCHIVE-NAME = *SYSARCHIVE / <filename 1..22 without-cat-gen-vers>
,SAVE-FILE = *STD / *NEW(...) / *CONTINUE(...)
  *NEW(...)
     RETENTION-PERIOD = *STD / <integer 0..16383 days>
  *CONTINUE(...)
       SAVE-FILE-ID = *LATEST / <composed-name 15..15>
,SAVE-VERSION-NAME = *STD / <name 1..8>
,DESCRIPTOR = *NONE / <c-string 1..10>
```

(part 2 of 3)

```
,USER-INFORMATION = *NONE / <c-string 1..720>
,FILE-EXPIRATION-DATE = *STD / <date with-compl> / <integer 0..99999 days>
,COMPRESS-FILES = *STD / *YES / *NO
,TO-STORAGE = *S2-STORAGE-LEVEL(...) / *S1-STORAGE-LEVEL /
              *PUBLIC-DISK(...) / *NET-STORAGE(...)
  *S2-STORAGE-LEVEL(...)
       VOLUMES = *FROM-POOL / *FROM-OPERATOR / list-poss(20): <vsn 1..6>
       ,DEVICE-TYPE = *STD / <device>
       ,LOCATION = *STD / *ANY / <alphanum-name 1..8>
  *PUBLIC-DISK(...)
       PUBSET-ID = <cat-id>
  *NET-STORAGE(...)
       VOLUMES = list-poss(16): <vsn 1..6>
.DIALOG-FILE-SELECT = *NO / *YES
,DIALOG-JV-SELECT = *NO / *YES
,OPERATION-CONTROL = *STD / *PARAMETERS(...)
  *PARAMETERS(...)
       REQUEST-NAME = *STD / <name 1..8>
       ,REQUEST-DESCRIPTOR = *NONE / <text 1..60>
      ,EXPRESS-REQUEST = *NO / *YES
       ,CONTROL-JV= *NONE / <filename 1..54 without-gen-vers>
       ,WAIT-FOR-COMPLETION = *NO / *YES
       ,SHADOW-COPY = *ALLOWED / *INHIBITED
       ,PERFORMANCE-ANALYSIS = *NO / *YES(...)
         *YES(...)
              SEPARATOR = ; / <c-string 1..1>
       ,REPORT = *SUMMARY / *FULL / *NONE
       ,OUTPUT = *PRINTER / *MAIL / *LIBRARY-ELEMENT(...) / <filename 1..54 without-gen-vers>
         *LIBRARY-ELEMENT(...)
              LIBRARY = <filename 1..54 without-gen-vers>
              ,ELEMENT = <composed-name 1..64 with-under>
```

(part 3 of 3)

FILE-NAMES =

Serves to specify the files to be archived. Specification of this operand is mandatory. The user can select individual files from the set of files specified here by means of the operands EXCEPT-FILE-NAMES and DIALOG-FILE-SELECT.

The files to be archived are not restricted to a specific environment.

If files from more than one pubset are specified and are to be saved to a default system archive, then the same default system archive must be assigned to all these pubsets. Otherwise, the HSMS statement will be rejected. To prevent this you should only specify files from one pubset for each archival request.

All nonprivileged users can also archive files belonging to other user IDs if they are co-owners of these files.

When PLAM libraries are archived the archive attribute SAVE-PLAM-INFO (see the operand of the same name in the CREATE-ARCHIVE statement on page 189) controls whether the information about the element structure is also saved. Only if this information is also saved can individual library elements be restored from the long-term archive. Otherwise a PLAM library can only be restored as a complete library file. For collector requests the archive attribute SAVE-PLAM-INFO is evaluated for the first request.

FILE-NAMES = *OWN

All files of the user's own ID residing on any imported pubset (except for shared SF pubsets for which the home computer is the slave) are to be archived.

FILE-NAMES = *ALL

All files residing on any imported pubset (except for shared SF pubsets for which the home computer is the slave) are to be archived.

Specified by any other user, this has the same effect as *OWN.

FILE-NAMES = *NONE

No files are to be archived.

FILE-NAMES = *SELECTED

The path names of the files to be archived are to be taken from a list that was compiled within the same HSMS run by means of the HSMS statement SELECT-FILE-NAMES.

FILE-NAMES = *FROM-FILE(...)

The path names of the files to be archived are to be taken from a file. The nonprivileged caller must be owner or co-owner of this file. This list file must be a SAM file with variable-length records containing one path name per record. Only upper-case characters may be used.

The list file can be created, for instance, by means of the HSMS statement SELECT-FILE-NAMES or the DMS command SHOW-FILE-ATTRIBUTES.

LIST-FILE-NAME = <filename 1..54 without-gen-vers>

Path name of the list file.

FILE-NAMES = *FROM-LIBRARY-ELEMENT(...)

The path names of the files which are to be archived are taken from a PLAM library element (type S). The library element consists of records of variable length and contains one path name per record. Only upper-case letters may be used.

LIBRARY = <filename 1..54 without-gen-vers>

Name of the PLAM library.

ELEMENT = <composed-name 1..64 with-under>

Name of the type-S element. The element of the highest existing version is used.

FILE-NAMES = list-poss(20): <filename 1..80 without-vers-with-wild> / <partial-filename 2..79 with-wild>

The path names of the files to be archived are specified directly. A list of up to 20 names may be specified.

The file names may be specified as fully or partially qualified names, with or without a catalog/user ID. If required, the file name is extended by the user ID of the request and the default catalog ID.

You can also use wildcard syntax to select the files.

In the case of shared pubsets, the replacement of wildcards for catalog IDs does not refer to SF pubsets for which the home computer is the slave.

The following applies to file generations: when specifying fully qualified file names, the specification of a generation number (version) is permissible. Only the specified generations will be archived.

If the files of a shared pubset imported in slave mode are specified, no other pubset of a different master may be specified.

EXCEPT-FILE-NAMES =

Serves to specify files that are to be excluded from archival.

EXCEPT-FILE-NAMES = <u>*NONE</u>

All files specified with the FILE-NAMES operand are to be archived.

EXCEPT-FILE-NAMES = *FROM-FILE(...)

The path names of the files to be excluded from archival are to be taken from a file. The nonprivileged caller must be owner or co-owner of this file. This list file must be a SAM file with variable-length records containing one path name per record. Only upper-case characters may be used.

The list file can be created, for instance, by means of the HSMS statement SELECT-FILE-NAMES or the DMS command SHOW-FILE-ATTRIBUTES.

LIST-FILE-NAME = <filename 1..54 without-gen-vers>

Path name of the list file.

EXCEPT-FILE-NAMES = *FROM-LIBRARY-ELEMENT(...)

The path names of the files which are not to be archived are taken from a PLAM library element (type S). The library element consists of records of variable length and contains one path name per record. Only upper-case letters may be used.

LIBRARY = <filename 1..54 without-gen-vers>

Name of the PLAM library.

ELEMENT = <composed-name 1..64 with-under>

Name of the type-S element. The element of the highest existing version is used.

EXCEPT-FILE-NAMES = list-poss(20): <filename 1..80 without-vers-with-wild> / <partial-filename 2..79 with-wild>

The path names of the files to be excluded from archival are specified directly. A list of up to 20 names may be specified.

The first character of the file names must not be a hyphen. The file names may be specified as fully or partially qualified names, with or without a catalog/user ID. If required, the file name is extended by the user ID of the request and the default catalog ID.

You can also use wildcard syntax to select the files.

The following applies to file generations: when specifying fully qualified file names, the specification of a generation number (version) is permissible. Only the specified generations will be excluded from archival.

ENVIRONMENT =

HSMS environment in which the statement is to be processed.

ENVIRONMENT = <u>*STD</u>

For privileged users: *STD is set to the value *SINGLE-FEATURE. *For nonprivileged users:* *STD is the environment that is associated with the user's default pubset (the default pubset is defined in the user catalog).

ENVIRONMENT = *SINGLE-FEATURE

The statement is valid in the SF environment.

Exception: An archive file which has been defined as a long-term archive in an SF environment can be used globally both for SF and SM pubsets.

In all statements which are issued for an archive file the same HSMS environment must be specified as in the definition of the archive file.

ENVIRONMENT = *SYSTEM-MANAGED(...)

The statement is valid in the specified SM pubset environment.

CATALOG-ID = <cat-id>

Catalog ID of the SM pubset for which the statement is valid.

SELECT-FILES =

This operand is only available to the HSMS administrator. Indicates whether all files specified in the FILE-NAMES operand are to be archived.

SELECT-FILES = <u>*ALL-FILES</u>

All the files specified in the FILE-NAMES operand are archived.

SELECT-FILES =*MIGRATED-FILES(...)

Only migrated files are archived.

MIGRATED-BEFORE = <date with-compl> / *LATEST-DATE / <integer -99999..0 days>

Only those files which were migrated prior to or on the date specified for S0 are archived.

SAVE-DIRECTORY = <u>*NO</u> / *YES(...)

Determines whether the archive directory used for this run is written to the backup volume as the last file in the run.

JV-NAMES =

You can specify the job variables that are to be archived.

All non-privileged users can also archive job variables which belong to other user IDs as long as they are the co-owner of these job variables.

JV-NAMES = <u>*NONE</u>

No job variables are archived.

JV-NAMES = *OWN

All job variables of your own user ID on all imported pubsets (except for shared SF pubsets for which the home computer is the slave) are archived.

JV-NAMES = *ALL

All job variables of the specified environment of all imported pubsets (except for shared SF pubsets for which the home computer is the slave) are archived.

JV-NAMES = *SELECTED

The path names of the job variables that are to be archived are taken from a list. This list is created in the same HSMS run using the HSMS statement SELECT-JV-NAMES.

JV-NAMES = *FROM-FILE(...)

The path names of the job variables that are to be archived are taken from a file. The nonprivileged caller must be owner or co-owner of this file. This file must be a SAM file with variable record lengths which contains a single path name per record. Only upper-case characters may be used.

The job variables to be processed must be available in the environment specified.

LIST-FILE-NAME = <filename 1..54 without-gen-vers>

Path name of the file.

JV-NAMES = *FROM-LIBRARY-ELEMENT(...)

The path names of the job variables which are to be archived are taken from a PLAM library element (type S). The library element consists of records of variable length and contains one path name per record. Only upper-case letters may be used.

LIBRARY = <filename 1..54 without-gen-vers>

Name of the PLAM library.

ELEMENT = <composed-name 1..64 with-under>

Name of the type-S element. The element of the highest existing version is used.

JV-NAMES = list-poss(20): <filename 1..80 without-gen-vers with-wild> / <partial-filename 2..79 with-wild>

The path name of the job variables that are to be archived are entered directly. You can enter a list containing a maximum of 20 names.

The files to be processed must be available in the specified environment. You can enter job variables using the wildcard syntax. When processing shared pubsets the resolution of the wildcard syntax using catalog IDs does not refer to SF pubsets for which the home computer is the slave.

If you specify job variables of an imported shared pubset that is in slave mode, you cannot specify a pubset belonging to a different master.

EXCEPT-JV-NAMES =

Specifies job variables that are not to be archived.

EXCEPT-JV-NAMES = <u>*NONE</u>

All job variables that are specified in the JV-NAMES operand are archived.

EXCEPT-JV-NAMES = *FROM-FILE(...)

The path names of the job variables that are not to be archived are taken from a file. The nonprivileged caller must be owner or co-owner of this file. This file must be a SAM file with variable record lengths which contains a single path name per record. Only upper-case characters may be used.

LIST-FILE-NAME = <filename 1..54 without-gen-vers>

Path name of the file.

EXEPT-JV-NAMES = *FROM-LIBRARY-ELEMENT(...)

The path names of the job variables which are not to be archived are taken from a PLAM library element (type S). The library element consists of records of variable length and contains one path name per record. Only upper-case letters may be used.

LIBRARY = <filename 1..54 without-gen-vers>

Name of the PLAM library.

ELEMENT = <composed-name 1..64 with-under>

Name of the type-S element. The element of the highest existing version is used.

EXCEPT-JV-NAMES = list-poss(20): <filename 1..80 without-gen-vers with-wild> / <partial-filename 2..79 with-wild>

The job variables' pathnames, which are not to be archived, are to be entered directly. You can enter up to 20 names in one list.

You can also select the job variables using wildcard syntax. When processing shared pubsets, the resolution of the wildcard syntax using catalog IDs only does not refer to SF pubsets for which the home computer is the slave.

DELETE-FILES-AND-JV = <u>*NO</u> / *YES(...)

Defines whether the archived files and job variables are to be deleted from the processing level after archival.

In the case of automatic duplication to a shadow archive, the files and job variables are not deleted until the duplication is completed.

DELETE-FILES-AND-JV = *YES(...)

The archived files and JV are to be deleted from S0. Files and job variables are excluded from deletion. Deletion can be restricted by specifying which file protection attributes are to be respected:

PROTECTION-RESPECTED = <u>*ALL</u>

Deletion is to be restricted to files and job variables without password protection, with write access and whose retention period has expired.

PROTECTION-RESPECTED = *PASSWORDS

Deletion is to be restricted to files and job variables without password protection.

PROTECTION-RESPECTED = *NONE

This operand value is only available to the HSMS administrator. All files and job variables are to be deleted, irrespective of their protection attributes.

ARCHIVE-NAME = <u>*SYSARCHIVE</u> / <filename 1..22 without-cat-gen-vers>

Name of the archive in the central HSMS parameters to which the files are to be saved. The specified archive must already exist and be available for use as a long-term archive.

If the archive directory is protected by a password, this password must be entered by means of the ADD-PASSWORD command prior to statement entry. This also applies to the HSMS administrator.

To enable the nonprivileged user to use another user's archive, either the archive must contain write access for foreign users (USER-ACCESS=*ALL-USERS and ACCESS=*WRITE) or he/she must be a co-owner of the directory of the archive. This does not apply to access by the HSMS administrator.

ARCHIVE-NAME = <u>*SYSARCHIVE</u>

The files and job variables are to be saved to the default long-term system archive (SYSARCHIVE).

SAVE-FILE =

Defines the save file to which the archived files are to be written.

SAVE-FILE = <u>*STD</u>

A standard save file is to be created or continued. The (physical) retention period valid for the save file is defined in the archive definition.

A standard save file is created only during archivals to S2 storage level. If the TO-STORAGE operand has another value than *S2-STORAGE-LEVEL, a new save file will be created on the specified storage. If a standard save file is created in periods according to the archive attributes, in succeeding runs with TO-STORAGE=*S2-STORAGE-LEVEL the existing standard save file will be continued.

SAVE-FILE = *NEW(...)

The user's archived files and job variables are to be written to a new save file. A retention period for this save file can be defined here.

RETENTION-PERIOD = <u>*STD</u> / <integer 0..16383 days>

(Physical) retention period in days. During this period, neither the save file nor the save volume may be modified or deleted. Unless otherwise specified, the preset value from the archive definition applies.

SAVE-FILE = *CONTINUE(...)

The specified save file is to be continued. It must reside on storage level S2.

In the case of automatic duplication to a shadow archive, HSMS attempts to continue in the shadow archive the save file which has the same SFID as the original save file. If this save file does not exist, the save file will not be duplicated and any deletion of files and job variables that was requested (with DELETE-FILES_AND-JV=*YES) will not be carried out.

SAVE-FILE-ID = <u>*LATEST</u>

The most recently created save file for this archive is to be continued.

SAVE-FILE-ID = <composed-name 15..15>

The specified save file is to be continued. The save file ID must be specified as follows: S.yymmdd.hhmmss

SAVE-VERSION-NAME = <u>*STD</u> / <name 1..8>

Name of the save version generated by the archival request. This name can be used to refer to the save version for restore operations or in the HSMS statement SHOW-ARCHIVE. The name is extended internally by a prefix derived from the user ID (or, in the case of the HSMS administrator, by SYSHSMS). Any save version can be uniquely identified by its name and an internal time stamp.

Unless otherwise specified, the save version is given the name "ARCHIVAL".

DESCRIPTOR = <u>*NONE</u> / <c-string 1..10>

Brief descriptive text of up to 10 characters which is output in the summary of save versions produced as a result of SHOW-ARCHIVE SELECT=*SAVE-VERSIONS,INFO=*SUMMARY. Unless otherwise specified, no description is written.

USER-INFORMATION = <u>*NONE</u> / <c-string 1..720>

Comment of up to 720 characters with information about the save version, which is output as a result of SHOW-ARCHIVE SELECT=*SAVE-VERSIONS,INFO=*USER-INFORMATION. Unless otherwise specified, no comment is written.

FILE-EXPIRATION-DATE = <u>*STD</u> / <date with-compl> / <integer 0..99999 days>

File expiration date for the archived files. The specified date must not lie outside the (physical) retention period for the save files or save volumes unless this is permitted by the archive definition.

Unless otherwise specified, the file expiration date coincides with the end of the (physical) retention period defined for the save file or save volume.

If the specified file expiration date is lower than the expiration date of a file or a job variable to be archived, a warning message will be issued.

COMPRESS-FILES = <u>*STD</u> / *YES / *NO

Determines whether or not data is to be compressed before being written to the volume. Unless otherwise specified, the default value in the archive definition is used.

TO-STORAGE =

Defines the storage level at which the files and job variables are to be archived. Pubsets, Net-Storage and S1 storage level are permitted in addition to S2 storage level. Only save files on S2 storage level can be continued. In this case the same device type as for their creation must be used.

TO-STORAGE = <u>*S2-STORAGE-LEVEL(...)</u>

The files are to be archived to storage level S2 of the specified environment. The volumes to be used can be specified. If more than one volume is specified, all volumes must be of the same device type.

VOLUMES = <u>*FROM-POOL</u>

The volumes are to be taken from the volume pool of the specified archive, i.e. the pool of the archive directory or the associated MAREN pool.

VOLUMES = *FROM-OPERATOR

The volumes are to be allocated by the operator on request.

VOLUMES = list-poss(20): <vsn 1..6>

List of volume serial numbers, which will be requested in the specified order.

DEVICE-TYPE = <u>*STD</u> / <device>

Device type of the requested volumes. The device type must belong to the class "TAPE". Only device types known in the system are accepted. In interactive mode, DEVICE-TYPE=? calls up a list of the available device types.

Unless otherwise specified, the preset value from the archive definition applies if a new save file is created (S2-DEVICE-TYPE). If an existing save file is continued, the device type specified when the save file was created is used.

LOCATION = <u>*STD</u> / *ANY / <alphanum-name 1..8>

Location used for requesting volumes. This location must be known to MAREN. If the location manager is in use, the location should be properly defined in MARENLM. Otherwise MAREN ignores the specified value.

If MAREN is not in use, you must specify for LOCATION the value *ANY, or *STD if *ANY is the default location of the archive.

LOCATION = <u>*STD</u>

The default location of the archive is used.

LOCATION = *ANY

No location is to be used.

TO-STORAGE = *S1-STORAGE-LEVEL

This value applies in an SF pubset environment, as well as in an SM pubset environment. In an SF pubset environment, the files are stored on an S1 pubset. All pubsets from which files are stored must have access to the same S1 pubset. In an SM pubset environment, the files are stored on the defined storage level S1 (S1 volume set).

TO-STORAGE = *PUBLIC-DISK(...)

This operand value is only available to the HSMS administrator. This value is only valid in an SF pubset environment. The files are archived to a pubset.

PUBSET-ID = <cat-id>

Catalog ID of the pubset.

TO-STORAGE = *NET-STORAGE(...)

The files are archived to Net-Storage.

VOLUMES = list-poss(16): <vsn 6..6>

Specifies the Net-Storage volume to which the files are archived. The specified volume must be accessible.

More than one Net-Storage volume can also be specified in a list (e.g. when there is more than one save task).

DIALOG-FILE-SELECT =

Defines whether the user wishes to conduct a dialog in order to select individual files from the set of files selected for archival by means of FILE-NAMES.

The operand is evaluated in interactive mode only, for batch tasks it is ignored.

DIALOG-FILE-SELECT = <u>*NO</u>

The specified set of files is not to be further reduced.

DIALOG-FILE-SELECT = *YES

The specified set of files is to be displayed in a screen mask (see "Dialog selection of files" on page 47). The user can then mark individual files from the set on display, thus selecting them for or excluding them from archival.

Migrated files are included in the selection list displayed.

DIALOG-JV-SELECT =

Determines whether the set of job variables, which was selected by JV-NAMES to be archived should be restricted in the dialog. The operand is only evaluated in the dialog and is ignored in batch tasks.

DIALOG-JV-SELECT = <u>*NO</u>

The selected set of job variables is not restricted.

DIALOG-JV-SELECT = *YES

The selected set of job variables is shown on the screen (see "Dialog selection of job variables" on page 48). You can confirm or delete job variables by selecting them individually.

OPERATION-CONTROL =

Enables the user to define certain parameters which are relevant to the execution of the archival run.

OPERATION-CONTROL = <u>*STD</u>

The default values of the operands described below apply.

OPERATION-CONTROL = *PARAMETERS(...)

The parameters controlling the archival run can be modified as follows:

REQUEST-NAME = <u>*STD</u> / <name 1..8>

Request name that can be used in the HSMS request management statements (DELETE-REQUESTS, RESTART-REQUESTS and SHOW-REQUESTS) to refer to this request. The name is extended internally by a prefix derived from the user ID (or, in the case of the HSMS administrator, by SYSHSMS) and a suffix in the form of a time stamp.

Unless otherwise specified, the request name is formed by the short code "ARF#" and the TSN of the calling user task yyyy as follows: ARF#yyyy.

REQUEST-DESCRIPTOR = <u>*NONE</u> / <text 1..60>

It is possible to enter any text that describes the request in more detail. This text is displayed at the operator console when the request is started. The text can be output using the HSMS statement SHOW-REQUESTS

EXPRESS-REQUEST = <u>*NO</u> / *YES

This operand is only available to the HSMS administrator. Determines whether tape access is to take place during the sessions defined for express requests.

CONTROL-JV = <u>*NONE</u> / <filename 1..54 without-gen-vers>

Specifies the name of a job variable that HSMS supplies with various values corresponding to important actions performed by HSMS/ARCHIVE during a complex processing operation, for example the processing of shadow archives.

The nonprivileged caller must be owner or co-owner of this job variable. The user issuing the request can query the job variable to obtain an overview of the current processing status. How to use the job variable is described in detail in the "HSMS Vol. 1" manual [1] in the section "Job variable for request monitoring".

WAIT-FOR-COMPLETION = <u>*NO</u> / *YES

Specifies whether the user wishes to wait until processing of his or her request has been completed (synchronous processing) or whether control is to be returned to the user after the validity of the HSMS statement has been checked (asynchronous processing). The maximum wait times for batch tasks and interactive tasks are different, and are determined by preset global HSMS parameters.

Interactive tasks are permitted to carry out synchronous statement processing during tape sessions only.

SHADOW-COPY =

Specifies whether the save version is to be automatically duplicated to a shadow archive which may have been assigned.

SHADOW-COPY = <u>*ALLOWED</u>

If the relevant long-term archive has been assigned a shadow archive, the save version is automatically duplicated to this shadow archive after the archival run.

Whether a save file is updated in the shadow archive, a new one is created like in the main archive or a new one is always created is specified by the SHADOW-CONTROL archive attribute of the main archive.

SHADOW-COPY = *INHIBITED

The save version is not automatically duplicated to a shadow archive which may have been assigned.

PERFORMANCE-ANALYSIS =

Specifies whether a statistics file is to be produced for each ARCHIVE subtask. ARCHIVE writes a new line to this statistics file:

- when it opens a save file ARCHIVE.SAVE.FILE.
- when it closes this save file.
- whenever it begins saving or restoring a new file.
- every 2 seconds while it is saving/restoring.

This gives a detailed overview of the ARCHIVE activities taking place during the save and restore operations.

PERFORMANCE-ANALYSIS = <u>*NO</u>

No statistics file is to be produced.

PERFORMANCE-ANALYSIS = *YES(...)

A statistics file is to be produced for each ARCHIVE subtask.

SEPARATOR = ; / <c-string 1..1>

Character that is inserted between the different fields in the statistics files. This enables programs such as EXCEL or LOTUS to differentiate the different fields. The default value is ";". This corresponds to the EXCEL default setting.

REPORT =

Serves to define whether a report is to be output for this archival request and to determine the scope of this report.

REPORT = <u>*SUMMARY</u>

A summary of the results of the archival request, including any error messages, is to be output.

REPORT = *FULL

A full report is to be output, including a list of all archived files.

REPORT = *NONE

No report is to be output.

OUTPUT =

Specifies where the report is to be output.

OUTPUT = <u>*PRINTER</u>

The report on this archival request is to be printed.

OUTPUT = *MAIL

The report for this archival request is sent as an email attachment to the address which is entered in the caller's user entry. If it is not possible to send the report by email, it is printed out.

OUTPUT = *LIBRARY-ELEMENT(...)

The report for this archival request is edited and output to the specified PLAM library element (type P). If this is not possible, the report is printed out.

LIBRARY = <filename 1..54 without-gen-vers>

Name of the PLAM library.

ELEMENT = <composed-name 1..64 with-under>

Name of the element. A type P element is created with a version which contains the user ID plus the date and time.

OUTPUT = <filename 1..54 without-gen-vers>

The report for this archival request is to be edited and written to the specified file. If the file already exists, the following applies:

- if it is a non-empty SAM file, it is continued
- if not, the report is printed.

For nonprivileged callers the report files must be under the user's own user ID. If not, co-ownership is a prerequisite.

Screen mask(s)

Dialog selection of files

//ARCHIVE-FILES ...,DIALOG-FILE-SELECT=*YES

М	FTI F-NAMF	UNUSED	#PAGES	ST	BC
	000000000000000000000000000000000000000	00000	0000000000	@@	@
_	000000000000000000000000000000000000000	00000	00000000000	@@	0
	00000000000000000000000000000000000000	00000	00000000000	@@	0
_	000000000000000000000000000000000000000	00000	00000000000	@@	0
_	000000000000000000000000000000000000000	@@@@@@	00000000000	@@	0
_	000000000000000000000000000000000000000	00000	00000000000	@@	0
_	000000000000000000000000000000000000000	00000	00000000000	@@	0
_	000000000000000000000000000000000000000	00000	00000000000	@@	0
_	000000000000000000000000000000000000000	00000	00000000000	@@	0
_	000000000000000000000000000000000000000	00000	00000000000	@@	0
_	000000000000000000000000000000000000000	00000	00000000000	@@	0
_	000000000000000000000000000000000000000	00000	00000000000	@@	0
_	000000000000000000000000000000000000000	00000	00000000000	@@	@
_	000000000000000000000000000000000000000	00000	00000000000	@@	@
_	000000000000000000000000000000000000000	00000	00000000000	00	0
-	000000000000000000000000000000000000000	00000	00000000000	00	0
-	000000000000000000000000000000000000000	00000	00000000000	00	0
-	000000000000000000000000000000000000000	00000	00000000000	@@	@
	XT-PAGE : (+++ E. 'STRING') MARK		(A: ALL, N:		


Key:

Column Values	Meaning
М	Mark column (mark character = file is selected, blank = file is not selected)
FILE-NAME	Path name of the file
UNUSED	Number of days since the file was last accessed
#PAGES	File size in PAM pages (last-page pointer)
ST S0/S1/S2	Storage level on which the file is resident Possible storage levels
BC A/B/C/D/E	Backup class of the file Possible backup classes

The procedure for selecting files is described in the "HSMS Vol. 1" manual [1].

Dialog selection of job variables

//ARCHIVE-FILES ..., DIALOG-JV-SELECT=*YES



Key:

Column Values	Meaning	
М	Mark column (mark character = job variable is selected, blank = job variable is not selected)	
JV-NAME	Pathname of the job variable	

Examples

A nonprivileged user archives his or her files using default values; the TSN is 1234

/ARCHIVE-FILES FILE-NAMES=*OWN

- All files of the user's own ID which have the default catalog ID are saved to the default long-term system archive.
- The files are saved to the standard save file of the archive, the save volumes are taken from the volume pool of the archive.
- The files are not deleted after archival.
- The request is given the name ARF#1234, the save version name is ARCHIVAL.

- The retention period is as specified in the archive definition, the file expiration date is identical with the volume expiration date.
- The request is processed asynchronously.
- A summary report is printed.

An HSMS administrator archives the files of user ID UID before deleting it

```
//ARCHIVE-FILES FILE-NAMES=:*:$uid., -
// SAVE-VERSION-NAME=arfuid, -
// DESCRIPTOR='severuid', -
// FILE-EXPIRATION-DATE=2001-12-31, -
// OPERATION-CONTROL=*PAR(REQUEST-NAME=uid, -
// EXPRESS-REQUEST=*YES, -
// REPORT=*FULL, -
// OUTPUT=uid.filelist)
```

- All files of user ID UID residing on any imported pubset are saved to the default long-term system archive. (As a prerequisite, the same long-term system archive must have been assigned to all pubsets on which files of this user reside.)
- The files are saved to the standard save file of the archive, the save volumes are taken from the volume pool of the archive.
- The files are not deleted after archival.
- The request is given the name UID, the save version name is ARFUID.
- The retention period is as specified in the archive definition, the file expiration date is 31.12.2001.
- The request is processed asynchronously as an express request.
- A full report is written to the file UID.FILELIST.

ARCHIVE-NODE-FILES Archive node files

This statement saves node files of a BS2000-UFS (POSIX) and if applicable mounted nodes S0 to a long-term archive. The node files are written to volumes of storage level S2. The files can optionally be deleted from processing level node S0 after archival. Information on tape usage (TAPE-CONTROL) and implicit deletion of obsolete backups can be set in the archive attribute.

Note

Some of the attributes of the processed files and directories will be modified by the ARCHIVE-NODE-FILES statement, as indicated in the table below:

Object	Attribute				
	Date of last access	Date of last modification	Date of last modification of the inode	Other attributes	
Files	unmodified	unmodified	modified	unmodified	
Directories	new	unmodified	unmodified	unmodified	

This statement has different formats for nonprivileged users and HSMS administrators. Privileged operands or operand values are highlighted in gray.

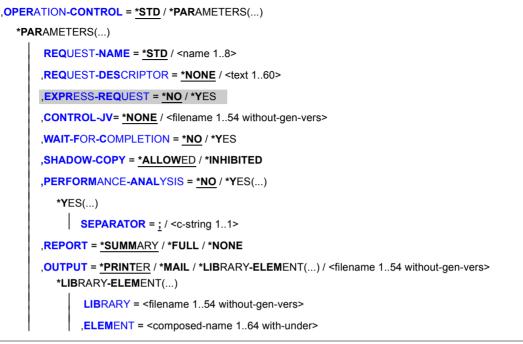
Format

ARCHIVE-NODE-FILES Alias: A	NF
PATH-NAMES = *OWN / *ALL / *SELECTED / *FROM-FILE() / *FROM-LIBRARY-ELEMENT() / *PATH-NAME()	
*FROM-FILE() LIST-FILE-NAME = <filename 154="" without-gen-vers=""></filename>	
*FROM-LIBRARY-ELEMENT() LIBRARY = <filename 154="" without-gen-vers=""></filename>	
,ELEMENT = <composed-name 164="" with-under=""></composed-name>	
*PATH-NAME() PATH = <posix-pathname 11023="" with-wild=""></posix-pathname>	
,NODE-ID = <u>*BS2000-UFS</u> / *ALL / <posix-filename 148="" with-wild=""></posix-filename>	

(part 1 of 3)

```
,EXCEPT-PATH-NAMES = *NONE / *FROM-FILE(...) / *FROM-LIBRARY-ELEMENT(...) / *PATH-NAME(...)
  *FROM-FILE(...)
       LIST-FILE-NAME = <filename 1..54 without-gen-vers>
  *FROM-LIBRARY-ELEMENT(...)
       LIBRARY = <filename 1..54 without-gen-vers>
       .ELEMENT = <composed-name 1..64 with-under>
  *PATH-NAME(...)
       PATH = <posix-pathname 1..1023 with-wild>
       ,NODE-ID = *BS2000-UFS / *ALL / <posix-filename 1..48 with-wild>
,ENVIRONMENT = *NODE-STD / *SINGLE-FEATURE / *SYSTEM-MANAGED(...)
  *SYSTEM-MANAGED(...)
       CATALOG-ID = <cat-id>
,SELECTION-BOUNDARY = *ALL-FILE-SYSTEMS / *SPECIFIED-PATHS / *CURRENT-FILE-SYSTEM /
                         *ALL-LOCAL-FILE-SYSTEMS
,DELETE-FILES = *NO / *YES(...)
  *YES(...)
       PROTECTION-RESPECTED = *ALL / *NONE
,ARCHIVE-NAME = *SYSNODEARCHIVE / <filename 1..22 without-cat-gen-vers>
,SAVE-FILE = *STD / *NEW(...) / *CONTINUE(...)
  *NEW(...)
       RETENTION-PERIOD = *STD / <integer 0..16383 davs>
  *CONTINUE(...)
       SAVE-FILE-ID = *LATEST / <composed-name 15..15>
,SAVE-VERSION-NAME = *STD / <name 1..8>
,DESCRIPTOR = *NONE / <c-string 1..10>
,USER-INFORMATION = *NONE / <c-string 1..720>
,FILE-EXPIRATION-DATE = *STD / <date with-compl> / <integer 0..99999 days>
```

(part 2 of 3)



(part 3 of 3)

PATH-NAMES =

Serves to specify the path names of the node files of a BS2000-UFS (POSIX) or node S0 to be archived. Specification of this operand is mandatory.

If node files from more than one node S0 are specified and are to be saved to a default system archive, then the same default system archive must be assigned to all these node S0s. Otherwise, the HSMS statement will be rejected. To prevent this you should only specify files from one node S0 for each archival request.

The option of archiving the node files of remote node S0s is restricted to the HSMS administrator.

PATH-NAMES = *OWN

*OWN is equivalent to " / " (root), subject to the restriction that the user must be the owner of all the files.

Meaning for the HSMS administrator:

The system is to archive all node files and directories of user ID *root* which reside on the branch on the central BS2000-UFS that corresponds to the specified environment.

Meaning for the nonprivileged user:

The system is to archive all node files and file directories belonging to the user which reside on the branch on the central BS2000-UFS that corresponds to the specified environment.

PATH-NAMES = *ALL

Meaning for the HSMS administrator:

All node files are to be archived that reside either locally on the central BS2000-UFS or on a connected node S0 and which are located in the specified environment. *ALL is equivalent to " / ".

Meaning for the nonprivileged user:

All node files are to be archived that reside on the central BS2000-UFS and are located in the specified environment and to which the user has read access.

*ALL is equivalent to "/" (root) subject to the restriction that the user must have read access to all the files.

PATH-NAMES = *SELECTED

The path names of the node files to be archived are to be taken from a list that was compiled within the same HSMS run by means of the HSMS statement SELECT-NODE-FILES. The path names to be processed must be contained in the specified environment.

PATH-NAMES = *FROM-FILE(...)

The path names of the node files to be archived are to be taken from a file. The nonprivileged caller must be owner or co-owner of this file. This list file must be a SAM file with variable-length records containing one path name per record.

The path names to be processed must be contained in the specified environment.

LIST-FILE-NAME = <filename 1..54 without-gen-vers>

Path name of the list file.

PATH-NAMES = *FROM-LIBRARY-ELEMENT(...)

The path names of the node files which are to be archived are taken from a PLAM library element (type S). The library element consists of records of variable length and contains one path name per record.

LIBRARY = <filename 1..54 without-gen-vers>

Name of the PLAM library.

ELEMENT = <composed-name 1..64 with-under>

Name of the type-S element. The element of the highest existing version is used.

PATH-NAMES = *PATH-NAME(...)

The path name of the node file to be archived is specified directly. The path name may contain wildcards.

PATH = <posix-pathname 1..1023 with-wild>

Path name of the node file.

NODE-ID =

This operand is only available to the HSMS administrator. Physical location of the node file to be archived.

NODE-ID = <u>*BS2000-UFS</u>

The node file resides on the central BS2000-UFS on the branch which corresponds to the specified environment.

NODE-ID = *ALL

The central BS2000-UFS and all decentral node S0s which are under HSMS control and reside in the specified environment are searched for the node file.

NODE-ID = <posix-filename 1..48 with-wild>

Name of the node S0 on which the node file resides. The node S0 which is defined with //MODIFY-NODE-PARAMETERS is mounted under the directory /HSMS/<node-id> in POSIX, and access takes place via NFS.

EXCEPT-PATH-NAMES =

Serves to specify node files that are to be excluded from archival.

EXCEPT-PATH-NAMES = <u>*NONE</u>

All node files specified with the PATH-NAMES operand are to be archived.

EXCEPT-PATH-NAMES = *FROM-FILE(...)

The path names of the node files which are to not be archived are to be taken from a file. The nonprivileged caller must be owner or co-owner of this file. This list file must be a SAM file with variable-length records containing one path name per record.

LIST-FILE-NAME = <filename 1..54 without-gen-vers>

Path name of the list file.

EXCEPT-PATH-NAMES = *FROM-LIBRARY-ELEMENT(...)

The path names of the node files which are to not be archived are taken from a PLAM library element (type S). The library element consists of records of variable length and contains one path name per record.

LIBRARY = <filename 1..54 without-gen-vers>

Name of the PLAM library.

ELEMENT = <composed-name 1..64 with-under>

Name of the type-S element. The element of the highest existing version is used.

EXCEPT-PATH-NAMES = *PATH-NAME(...)

The path name of the node file to be excluded from archival is specified directly.

The path name may contain wildcards. The first character of the path name must not be a hyphen.

PATH = <posix-pathname 1..1023 with-wild>

Path name of the node file.

NODE-ID =

This operand is only available to the HSMS administrator. Physical location of the node file to be excluded from archival.

NODE-ID = <u>*BS2000-UFS</u>

The node file resides on the central BS2000-UFS.

NODE-ID = *ALL

The central BS2000-UFS and all decentral node S0s which are under HSMS control and reside in the specified environment are searched for the node file.

NODE-ID = <posix-filename 1..48 with-wild>

This operand value only exists for compatibility reasons.

ENVIRONMENT =

HSMS environment in which the statement is to be processed.

ENVIRONMENT = <u>*NODE-STD</u>

The environment is derived from either:

- the operand PATH-NAMES=*PATH-NAME(NODE-ID) or
- the list of node IDs which are referenced in the file using the operand PATH-NAMES=*FROM-FILE(LIST-FILE-NAME) or in the library element with the operand PATH-NAMES=*FROM-LIBRARY-ELEMENT(LIBRARY,ELEMENT).

For a workstation, this is the environment in which the HSMS statement MODIFY-NODE-PARAMETERS is performed.

For a privileged user under BS2000-UFS it is the SINGLE-FEATURE environment; for a nonprivileged user *NODE-STD assumes the value of the environment in which the home directory of the user is defined.

If the affected node files are located in different environments the statement is rejected with message HSM0530.

ENVIRONMENT = *SINGLE-FEATURE

This statement is valid in the SF environment.

ENVIRONMENT = *SYSTEM-MANAGED(...)

The statement is valid in the specified SM pubset environment.

CATALOG-ID = <cat-id>

The catalog ID of the SM pubset for which the statement is valid.

SELECTION-BOUNDARY =

Defines which part of the node file tree is used for file name expansion.

SELECTION-BOUNDARY = <u>*ALL-FILE-SYSTEMS</u>

All node files and directories specified with the PATH-NAMES operand will be processed. Any node files and directories subordinated to a directory to be processed will be included in the selection.

Node files and directories will be selected from all levels of the file tree.

SELECTION-BOUNDARY = *SPECIFIED-PATHS

All node files and directories specified with the PATH-NAMES operand will be processed. For directories, only their inode will be included. Any node files and directories subordinated to a directory to be processed will be ignored.

SELECTION-BOUNDARY = *CURRENT-FILE-SYSTEM

All node files and directories specified with the PATH-NAMES operand will be processed. Any node files and directories subordinated to a directory to be processed will be included in the selection (for node files both the inode and the data will be included, for directories, only the inode).

The selection will be restricted to the current file system.

SELECTION-BOUNDARY = *ALL-LOCAL-FILE-SYSTEMS

All node files and directories are processed which are specified in the PATH-NAMES operand.

When one of the objects to be processed is a directory, the node files and directories which are located on the subordinate levels of the file tree will also be included.

The selection is limited to the UFS file system.

DELETE-FILES = <u>*NO</u> / *YES(...)

Defines whether the archived node files are to be deleted from the processing level after archival.

DELETE-FILES = *YES(...)

The archived node files are to be deleted from the node S0. The system administrator can restrict the deletion operation by specifying which file protection attributes of the node files are to be respected:

PROTECTION-RESPECTED = <u>*ALL</u>

Deletion is restricted to node files which are not write-protected. This value is automatically preset for nonprivileged users.

PROTECTION-RESPECTED = *NONE

This operand value is only available to the HSMS administrator. All node files which belong to the user or are not write-protected are to be deleted.

ARCHIVE-NAME = <u>*SYSNODEARCHIVE</u> / <filename 1..22 without-cat-gen-vers>

Name of the archive to which the node files are to be saved. The specified archive must already exist and be available for use as a long-term archive for node files.

If the archive directory is password-protected, you must enter the password beforehand via the ADD-PASSWORD command. This also applies to HSMS administrators.

To enable the nonprivileged user to use another user's archive, either the archive must contain write access for all other users (USER-ACCESS=*ALL-USERS and ACCESS=*WRITE) or he/she must be a co-owner of the directory of the archive.

ARCHIVE-NAME = <u>*SYSNODEARCHIVE</u>

The node files are to be saved to the default long-term system archive (SYSNODEARCHIVE).

SAVE-FILE =

Defines the save file to which the archived node files are to be written.

SAVE-FILE = <u>*STD</u>

A standard save file is to be created or continued. The (physical) retention period valid for the save file is defined in the archive definition.

SAVE-FILE = *NEW(...)

The user's archived node files are to be written to a new save file. A retention period for this save file can be defined here.

RETENTION-PERIOD = <u>*STD</u> / <integer 0..16383 days>

(Physical) retention period in days. During this period, neither the save file nor the save volume may be modified or deleted. Unless otherwise specified, the preset value from the archive definition applies.

SAVE-FILE = *CONTINUE(...)

The specified save file is to be continued. It must reside on storage level S2.

SAVE-FILE-ID = <u>*LATEST</u>

The most recently created save file for this archive is to be continued.

SAVE-FILE-ID = <composed-name 15..15>

The specified save file is to be continued. The save file ID must be specified as follows: S.yymmdd.hhmmss

SAVE-VERSION-NAME = <u>*STD</u> / <name 1..8>

Name of the save version generated by the archival request. This name can be used to refer to the save version for restore operations or in the HSMS statement SHOW-ARCHIVE. The name is extended internally by a prefix derived from the user ID (or, in the case of the HSMS administrator, by SYSHSMS). Any save version is uniquely identified by its name and an internal time stamp.

Unless otherwise specified, the save version is given the name "ARCHIVAL".

DESCRIPTOR = <u>*NONE</u> / <c-string 1..10>

Brief descriptive text of up to 10 characters which is output in the summary of save versions produced as a result of

SHOW-ARCHIVE SELECT=*SAVE-VERSIONS,INFO=*SUMMARY.

Unless otherwise specified, no description is written.

USER-INFORMATION = <u>*NONE</u> / <c-string 1..720>

Comment of up to 720 characters with information about the save version, which is output as a result of SHOW-ARCHIVE SELECT=*SAVE-VERSIONS,INF=*USER-INF. Unless otherwise specified, no comment is written.

FILE-EXPIRATION-DATE = <u>*STD</u> / <date with-compl> / <integer 0..99999 days>

File expiration date for the archived node files. The specified date must not lie outside the (physical) retention period for the save files or save volumes unless this is permitted by the archive definition.

Unless otherwise specified, the file expiration date coincides with the end of the (physical) retention period defined for the save file or save volume.

OPERATION-CONTROL =

Enables the user to define certain parameters which are relevant to the execution of the archival run.

OPERATION-CONTROL = <u>*STD</u>

The default values of the operands described below apply.

OPERATION-CONTROL = *PARAMETERS(...)

The operands controlling the archiving run can be modified as follows:

REQUEST-NAME = <u>*STD</u> / <name 1..8>

Request name that can be used in the HSMS request management statements (DELETE-REQUESTS, RESTART-REQUESTS and SHOW-REQUESTS) to refer to this request. The name is extended internally by a prefix derived from the user ID (or, in the case of the HSMS administrator, by SYSHSMS) and a suffix in the form of a time stamp.

Unless otherwise specified, the request name is formed by the short code "ANF#" and the TSN of the calling user task yyyy as follows: ANF#yyyy.

REQUEST-DESCRIPTOR = <u>*NONE</u> / <text 1..60>

It is possible to enter any text that describes the request in more detail.

This text is displayed at the operator console when the request is started. The text can be output using the HSMS statement SHOW-REQUESTS.

EXPRESS-REQUEST = <u>*NO</u> / *YES

This operand is only available to the HSMS administrator. Determines whether tape access is to take place during the sessions defined for express requests.

CONTROL-JV = <u>*NONE</u> / <filename 1..54 without-gen-vers>

Specifies the name of a job variable that HSMS supplies with various values corresponding to important actions performed by HSMS/ARCHIVE during a complex processing operation, such as the processing of shadow archives.

The nonprivileged caller must be owner or co-owner of this job variable.

The user issuing the request can query the job variable to obtain an overview of the current processing status. How to use the job variable is described in detail in the "HSMS Vol. 1" manual [1] in the section "Job variable for request monitoring".

WAIT-FOR-COMPLETION = <u>*NO</u> / *YES

Specifies whether the user wishes to wait until processing of his or her request has been completed (synchronous processing) or whether control is to be returned to the user after the validity of the HSMS statement has been checked (asynchronous processing). The maximum wait times for batch tasks and interactive tasks are different, and are determined by preset global HSMS parameters.

Interactive tasks are permitted to carry out synchronous statement processing during tape sessions only.

SHADOW-COPY =

Specifies whether the save version is to be automatically duplicated to a shadow archive which may have been assigned.

SHADOW-COPY = <u>*ALLOWED</u>

If the long-term archive in question has been assigned a shadow archive, the save version is automatically duplicated to this shadow archive after the archival run. Whether a save file is updated in the shadow archive, a new one is created like in the main archive or a new one is always created is specified by the SHADOW-CONTROL archive attribute of the main archive.

SHADOW-COPY = *INHIBITED

The save version is not automatically duplicated to a shadow archive which may have been assigned.

PERFORMANCE-ANALYSIS =

Specifies whether a statistics file is to be produced for each ARCHIVE subtask. ARCHIVE writes a new line to this statistics file:

- when it opens a save file ARCHIVE.SAVE.FILE.
- when it closes this save file.
- whenever it begins saving or restoring a new file.
- every 2 seconds while it is saving/restoring.

This gives a detailed overview of the ARCHIVE activities taking place during the save and restore operations.

PERFORMANCE-ANALYSIS = <u>*NO</u>

No statistics file is to be produced.

PERFORMANCE-ANALYSIS = *YES(...)

A statistics file is to be produced for each ARCHIVE subtask.

SEPARATOR = ; / <c-string 1..1>

Character that is inserted between the different fields in the statistics files. This enables programs such as EXCEL or LOTUS to differentiate the different fields. The default value is ";". This corresponds to the EXCEL default setting.

REPORT =

Serves to define whether a report is to be output for this archival request and to determine the scope of this report.

REPORT = <u>*SUMMARY</u>

A summary of the results of the archival request, including any error messages, is to be output.

REPORT = *FULL

A full report is to be output, including a list of all archived files.

REPORT = *NONE

No report is to be output.

OUTPUT =

Specifies where the report is to be output.

OUTPUT = <u>*PRINTER</u>

The report on this archival request is to be printed.

OUTPUT = *MAIL

The report for this archival request is sent as an email attachment to the address which is entered in the caller's user entry. If it is not possible to send the report by email, it is printed out.

OUTPUT = *LIBRARY-ELEMENT(...)

The report for this archival request is edited and output to the specified PLAM library element (type P). If this is not possible, the report is printed out.

LIBRARY = <filename 1..54 without-gen-vers>

Name of the PLAM library.

ELEMENT = <composed-name 1..64 with-under>

Name of the element. A type P element is created with a version which contains the user ID plus the date and time.

OUTPUT = <filename 1..54 without-gen-vers>

The report for this archival request is to be edited and written to the specified file. If the file already exists, the following applies:

- if it is a non-empty SAM file, it is continued
- if not, the report is printed.

For nonprivileged callers the report files must be under the user's own user ID. If not, co-ownership is a prerequisite.

In a SM pubset environment the environment catalog ID is added to the file names, if there is no environment catalog ID specified in the report file name.

Example

The HSMS administrator archives the file tree of a workstation.

Perform preparatory activities:

/STAR	RT-HSMS	
//CRE	ATE-ARCHIVE	(1)
//	ARCHIVE-NAME=ARCHIVAL, -	
//	ALLOWED-USAGE=*NODEARCHIVAL, -	
//	DIRECTORY-NAME=ARCHIVAL.DIR, -	
//	RETENTION-PERIOD=30	
//MOD	DIFY-ARCHIVE	(2)
//	ARCHIVE-NAME=ARCHIVAL, -	
//	<pre>VOLUMES=*ADD(VOLUMES=(VOLUM1,VOLUM2,))</pre>	
//MOD	DIFY-NODE-PARAMETERS	(3)
//	NODE-ID=WORKSTA1, -	
//	HSMS-CONTROL=*YES	
//END		

(1) Sets up the ARCHIVAL archive for the long-term archiving of node files. By default, only the owner of the archive has access to it. The directory file is named ARCHIVAL.DIR. The archived node files cannot be deleted for 30 days.

Note

In order for the directory file to be usable also by non-privileged users, it must be shareable (USER-ACCESS=*ALL-USERS).

- (2) Enters volumes in the pool of free volumes of the ARCHIVAL archive.
- (3) Brings the workstation WORKSTA1 under HSMS control.

Start archiving:

/START-HSMS

(4)

// PATH-NAMES=*PATH-NAME(PATH=/DIR,NODE-ID=WORKSTA1), -

```
// SELECTION-BOUNDARY=*ALL-FILE-SYSTEMS, -
```

```
// ARCHIVE-NAME=ARCHIVAL, -
```

//ARCHIVE-NODE-FILES - -

```
// OPERATION-CONTROL=*PARAMETERS(REPORT=*FULL,OUTPUT=ARCHLIST)
```

//END

Archives the directory /DIR of the workstation WORKSTA1. Also archives all the node files and directories located on the subordinate levels of the directory /DIR (SELECTION-BOUNDARY=*ALL-FILE-SYSTEMS). The files and directories are stored in the ARCHIVAL archive. Outputs a full report with a list of all archived node files. The report is written to the output file ARCHLIST.

BACKUP-FILES Save files and job variables

This statement is used for saving files and job variables to a backup archive. The user can choose between full backup, incremental backup and partial backup. For migrated files it can be specified that only the catalog entries or the catalog entries and the data are to be saved.

The backup class may be used as a criterion for deciding whether or not a file is to be backed up. Furthermore, the user can specify the storage media from and to which the data is to be written and whether the data is to be erased after backup.

An HSMS administrator can assign the files or job variables a different user ID or catalog ID.

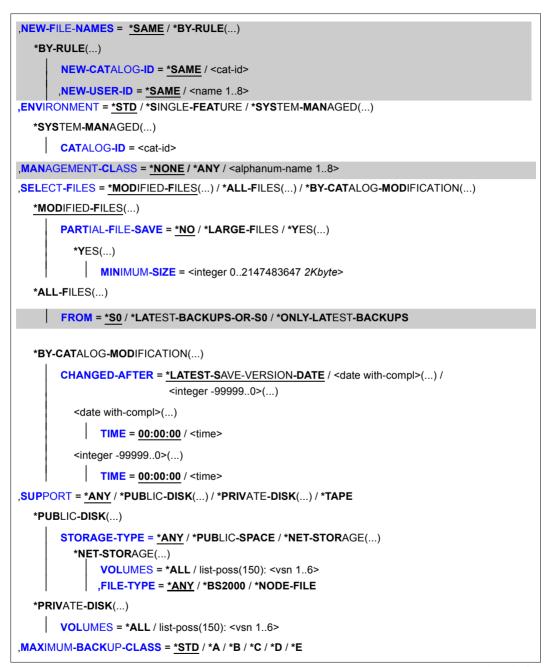
Archive attributes can be set for BACKUP-FILES requests which specify that obsolete backups are to be deleted implicitly.

This statement has different formats for nonprivileged users and HSMS administrators. Privileged operands or operand values are highlighted in gray.

Format

BACKUP-FILES Alias: BCF
FILE-NAMES = *OWN / *ALL / *NONE / *SELECTED / *FROM-FILE() / *FROM-LIBRARY-ELEMENT() / list-poss(20): <filename 180="" with-wild="" without-vers=""> / <partial-filename 279="" with-wild=""></partial-filename></filename>
*FROM-FILE() LIST-FILE-NAME = <filename 154="" without-gen-vers=""></filename>
*FROM-LIBRARY-ELEMENT() LIBRARY = <filename 154="" without-gen-vers=""></filename>
, ELEMENT = <composed-name 164="" with-under=""></composed-name>
,EXCEPT-FILE-NAMES = <u>*NONE</u> / *FROM-FILE() / *FROM-LIBRARY-ELEMENT() / list-poss(20): <filename 180="" with-wild="" without-vers=""> / <partial-filename 279="" with-wild=""></partial-filename></filename>
*FROM-FILE()
LIST-FILE-NAME = <filename 154="" without-gen-vers=""></filename>
*FROM-LIBRARY-ELEMENT()
LIBRARY = <filename 154="" without-gen-vers=""></filename>
,ELEMENT = <composed-name 164="" with-under=""></composed-name>
(nart 1 of 5

(part 1 of 5)



(part 2 of 5)

```
,SAVE-OPTIONS = *STD / *PARAMETERS(...)
   *PARAMETERS(...)
        SAVE-ACL = *YES / *NO
       ,SAVE-ONLINE-FILES = *NO / *YES
       ,SAVE-DIRECTORY = *NO / *YES
       ,SAVE-DATA = *STD / *S0 / *S1-S0 / *S2-S1-S0
       ,SAVE-PLAM-INFO = *STD / *NO / *YES
       ,SAVE-NET-STOR-DATA = *YES / *NO
.JV-NAMES = *NONE / *OWN / *ALL / *SELECTED / *FROM-FILE(...) / *FROM-LIBRARY-ELEMENT(...) /
             list-poss(20): <filename 1..80 without-gen-vers with-wild> / <partial-filename 2..79 with-wild>
  *FROM-FILE(...)
        LIST-FILE-NAME = <filename 1..54 without-gen-vers>
  *FROM-LIBRARY-ELEMENT(...)
        LIBRARY = <filename 1..54 without-gen-vers>
       ,ELEMENT = <composed-name 1..64 with-under>
.EXCEPT-JV-NAMES = *NONE / *FROM-FILE(...) / *FROM-LIBRARY-ELEMENT(...) / list-poss(20):
                      <filename 1..80 without-gen-vers with-wild> / <partial-filename 2..79 with-wild>
  *FROM-FILE(...)
       LIST-FILE-NAME = <filename 1..54 without-gen-vers>
  *FROM-LIBRARY-ELEMENT(...)
        LIBRARY = <filename 1..54 without-gen-vers>
       .ELEMENT = <composed-name 1..64 with-under>
,NEW-JV-NAMES = *SAME / *BY-RULE(...)
   *BY-RULE(...)
        NEW-CATALOG-ID = *SAME / <cat-id>
       ,NEW-USER-ID = *SAME / <name 1..8>
,DELETE-FILES-AND-JV = *NO / *YES(...)
   *YES(...)
       PROTECTION-RESPECTED = *ALL / *PASSWORDS / *NONE
,ARCHIVE-NAME = *SYSBACKUP / <filename 1..22 without-cat-gen-vers>
```

(part 3 of 5)

<pre>,SAVE-FILE = *NEW() / *CONTINUE() / *STD</pre>		
*NEW()		
RETENTION-PERIOD = *STD / <integer 016383="" days=""></integer>		
USER-ACCESS = <u>*OWNER-ONLY</u> / *ALL-USERS		
*CONTINUE()		
SAVE-FILE-ID = *LATEST / <composed-name 1515=""></composed-name>		
<pre>SAVE-VERSION-NAME = *NONE / <name 18=""></name></pre>		
,COMPRESS-FILES = *STD / *YES / *NO		
,TO-STORAGE = <u>*S2-STORAGE-LEVEL()</u> / *S1-STORAGE-LEVEL / *PRIVATE-DISK() / *PUBLIC-DISK() / *NET-STORAGE()		
*S2-STORAGE-LEVEL()		
VOLUMES = *FROM-POOL / *FROM-OPERATOR / list-poss(20): <vsn 16=""></vsn>		
, DEVICE-TYPE = <u>*STD</u> / <device></device>		
,LOCATION = *STD / *ANY / <alphanum-name 18=""></alphanum-name>		
*PRIVATE-DISK()		
VOLUMES = list-poss(150): <vsn 16=""></vsn>		
, DEVICE-TYPE = <u>STDDISK</u> / <device></device>		
*PUBLIC-DISK()		
PUBSET-ID = <cat-id></cat-id>		
*NET-STORAGE()		
VOLUMES = list-poss(16): <vsn 16=""></vsn>		
,CONCURRENT-COPY = <u>*NO</u> / *YES()		
* Y ES()		
WORK-FILE-NAME = <u>*STD</u> / *BY-ADDITIONAL-UNIT() / *BY-TARGET-CONTROLLER() / *FROM-SNAPSET() / <filename 154="" without-gen-vers=""></filename>		
*BY-ADDITIONAL-UNIT()		
DISCARD-COPY = <u>*YES</u> / *NO		
*BY-TARGET-CONTROLLER()		
SELECT = <u>*BY-</u> ADDITIONAL- <u>UNIT</u>		
*FROM-SNAPSET()		
PUB SET-ID = <cat-id></cat-id>		
,SNAPSET = <u>*LATEST</u> / <name 11="" with-low=""> / <integer -521=""></integer></name>		

(part 4 of 5)

```
,OPERATION-CONTROL = *STD / *PARAMETERS(...)
  *PARAMETERS(...)
       REQUEST-NAME = *STD / <name 1..8>
       ,REQUEST-DESCRIPTOR = *NONE / <text 1..60>
       .CONTROL-JV = *NONE / <filename 1..54 without-gen-vers>
       ,EXPRESS-REQUEST = *NO / *YES
       ,WAIT-FOR-COMPLETION = *NO / *YES
       ,PARALLEL-RUNS = *STD / <integer 1..16>
       ,WRITE-CHECKPOINTS = *STD / *YES / *NO
       ,SHADOW-COPY = *ALLOWED / *INHIBITED
       ,TAPE-CONTROL = *STD / *PARAMETERS(...)
         *PARAMETERS(...)
              BLOCKING-FACTOR = *STD / <integer 2..15 2Kbyte> / *MAX
              ,UNLOAD-TAPE = *STD / *YES / *NO
       ,DISK-CONTROL = *STD / *PARAMETERS(...)
         *PARAMETERS(...)
              PRIMARY-ALLOCATION = *STD / <integer 36..50331645 2Kbyte>
              ,SECONDARY-ALLOCATION = *STD / <integer 0..32767 2Kbyte>
              ,WRITE-CHECK = *STD / *YES / *NO
              ,DESTROY-BY-DELETE = *STD / *YES / *NO
       ,PERFORMANCE-ANALYSIS = *NO / *YES(...)
         *YES(...)
             SEPARATOR = ; / <c-string 1..1>
       ,REPORT = *SUMMARY / *SAVED-FILES / *FULL / *NONE
       ,OUTPUT = *PRINTER / *MAIL / *LIBRARY-ELEMENT( ... ) / <filename 1..54 without-gen-vers>
         *LIBRARY-ELEMENT(...)
              LIBRARY = <filename 1..54 without-gen-vers>
              ,ELEMENT = <composed-name 1..64 with-under>
```

(part 5 of 5)

FILE-NAMES =

Serves to specify the files to be backed up. Specification of this operand is mandatory. The user can further restrict the selection made here by means of the operands EXCEPT-FILE-NAMES, SUPPORT, SELECT-FILES and MAXIMUM-BACKUP-CLASS.

If files from more than one SF pubset are specified and are to be saved to a default system archive, then the same default system archive must be assigned to all these pubsets. Otherwise, the statement will be rejected. To prevent this you should only specify files from one pubset for each backup request.

All nonprivileged users can also archive files belonging to other user IDs if they are co-owners of these files. They can back up the files in one of their own archives or in an archive belonging to the file owner if they are also co-owners of the archive.

FILE-NAMES = *OWN

All files of the user's own ID residing on any imported pubset (except for shared SF pubsets for which the home computer is the slave) in the specified environment are to be backed up.

FILE-NAMES = *ALL

Meaning for an HSMS administrator:

In the specified environment, all files residing on any imported pubset (except for shared SF pubsets for which the home computer is the slave) are to be backed up.

Meaning for all other users:

*ALL has the same effect as *OWN.

FILE-NAMES = *NONE

No files are to be backed up.

FILE-NAMES = *SELECTED

The path names of the files to be backed up are to be taken from a list that was compiled within the same HSMS run by means of the HSMS statement SELECT-FILE-NAMES. The files to be processed must be available in the specified environment.

FILE-NAMES = *FROM-FILE(...)

The path names of the files to be backed up are to be taken from a file. The nonprivileged caller must be owner or co-owner of this file. This list file must be a SAM file with variable-length records containing one path name per record. Only upper-case characters may be used. The list file can be created, for instance, by means of the HSMS statement SELECT-FILE-NAMES or the DMS command SHOW-FILE-ATTRIBUTES.

The files to be processed must be available in the specified environment.

LIST-FILE-NAME = <filename 1..54 without-gen-vers>

Path name of the list file.

FILE-NAMES = *FROM-LIBRARY-ELEMENT(...)

The path names of the files which are to be backed up are taken from a PLAM library element (type S). The library element consists of records of variable length and contains one path name per record. Only upper-case letters may be used.

LIBRARY = <filename 1..54 without-gen-vers>

Name of the PLAM library.

ELEMENT = <composed-name 1..64 with-under>

Name of the type-S element. The element of the highest existing version is used.

FILE-NAMES = list-poss(20): <filename 1..80 without-vers-with-wild> / <partial-filename 2..79 with-wild>

The path names of the files to be backed up are specified directly. A list of up to 20 names may be specified.

The file names may be specified as fully or partially qualified names, with or without a catalog/user ID. If required, the file name is extended by the user ID of the request and the catalog ID which is taken either from the specified environment or from the default catalog ID of the user ID.

The files can alternatively be selected using wildcards. Note, however, that only the HSMS administrator may use wildcards for user ID specification because only the HSMS administrator is allowed to specify other user IDs. In the case of shared pubsets, the replacement of wildcards for catalog IDs does not refer to SF pubsets for which the home computer is the slave.

The following applies to file generations: when specifying fully qualified file names, the specification of a generation number (version) is permissible. Only the specified generations will be backed up.

EXCEPT-FILE-NAMES =

Serves to specify files that are to be excluded from backup.

EXCEPT-FILE-NAMES = <u>*NONE</u>

All files specified with the FILE-NAMES operand are to be backed up.

EXCEPT-FILE-NAMES = *FROM-FILE(...)

The path names of the files to be excluded from backup are to be taken from a file. The nonprivileged caller must be owner or co-owner of this file. This list file must be a SAM file with variable-length records containing one path name per record. File names must be in uppercase characters only. The list file can be created, for instance, by means of the SELECT-FILE-NAMES statement or the DMS command SHOW-FILE-ATTRIBUTES.

LIST-FILE-NAME = <filename 1..54 without-gen-vers>

Path name of the list file.

EXCEPT-FILE-NAMES = *FROM-LIBRARY-ELEMENT(...)

The path names of the files which are not to be backed up are taken from a PLAM library element (type S). The library element consists of records of variable length and contains one path name per record. Only upper-case letters may be used.

LIBRARY = <filename 1..54 without-gen-vers>

Name of the PLAM library.

ELEMENT = <composed-name 1..64 with-under>

Name of the type-S element. The element of the highest existing version is used.

EXCEPT-FILE-NAMES = list-poss(20): <filename 1..80 without-vers-with-wild> / <partial-filename 2..79 with-wild>

The path names of the files to be excluded from backup are specified directly. A list of up to 20 names may be specified.

The first character of the file names must not be a hyphen. The file names may be specified as fully or partially qualified names, with or without a catalog/user ID. If required, the file name is extended by the user ID of the request and the catalog ID, which is either taken from the specified environment or from the default catalog ID of the user ID.

You can also use wildcard syntax to select the files.

In the case of shared pubsets, the replacement of wildcards for catalog IDs does not refer to SF pubsets for which the home computer is the slave.

The following applies to file generations: when specifying fully qualified file names, the specification of a generation number (version) is permissible. Only the specified generations will be excluded from backup.

NEW-FILE-NAMES =

This operand is only available to the HSMS administrator.

The HSMS administrator can back up files, simultaneously assigning them a new name. This facilitates subsequent reorganization. The new file names have the following format: :<cat-id>:\$<user-id>.old-filename-without-cat-user

NEW-FILE-NAMES = <u>*SAME</u>

The files are backed up under their original file names.

NEW-FILE-NAMES = *BY-RULE(...)

The files are assigned new names according to a specific rule. This operand is valid only if SELECT-FILES=*ALL-FILES is specified.

NEW-CATALOG-ID =

Specifies whether the files are to be backed up under another catalog ID.

NEW-CATALOG-ID = <u>*SAME</u>

The files are backed up under their current catalog ID.

NEW-CATALOG-ID = <cat-id>

The files are backed up under the specified catalog ID. The specified catalog ID must agree with the backup environment. The catalog ID must be specified without colons. The user ID must be entered in this catalog.

NEW-USER-ID =

Specifies whether the files may be backed up under another user ID.

NEW-USER-ID = <u>*SAME</u>

The files are backed up under their current user ID.

NEW-USER-ID = <name 1..8>

The files are backed up under the specified user ID. The user ID must be specified without the leading dollar sign.

ENVIRONMENT =

Defines the HSMS environment in which the HSMS statement is to be processed.

ENVIRONMENT = <u>*STD</u>

Meaning for privileged users: *STD is set to the value *SINGLE-FEATURE. *Meaning for nonprivileged users:* *STD is the environment that is associated with the user's default pubset (the default pubset is defined in the user catalog).

ENVIRONMENT = *SINGLE-FEATURE

The HSMS statement is valid in the SF environment.

ENVIRONMENT = *SYSTEM-MANAGED(...)

The HSMS statement is valid in the specified SM pubset environment.

CATALOG-ID = <cat-id>

Catalog ID of the SM pubset for which the HSMS statement is valid.

MANAGEMENT-CLASS =

This operand is only available to the HSMS administrator. The objects to be processed are selected in accordance with the management class assigned to them.

MANAGEMENT-CLASS = <u>*NONE</u>

The HSMS statement is processed with all specified objects to which no management class is assigned.

MANAGEMENT-CLASS = *ANY

The HSMS statement is processed irrespective of whether the objects are assigned to a management class or not.

MANAGEMENT-CLASS = <alphanum-name 1..8>

The HSMS statement is processed with all the specified objects to which the specified management class is assigned.

SELECT-FILES =

Serves to define the scope of the backup. In addition to a full backup, an incremental backup or a partial backup, backup can also only be performed for files which were modified after a particular date.

SELECT-FILES = <u>*MODIFIED-FILES(...)</u>

An incremental backup is to be carried out, i.e. files will be backed up only if their current version is not yet present in the specified archive.

PARTIAL-FILE-SAVE =

The incremental backup can be further restricted to a partial backup, which means that of the files specified here only those blocks are to be saved which have been modified since the last full backup.

Up to 255 partial backups are permitted between any two full backups.

A partial backup cannot be performed to a save file containing more than one save version (SAVE-FILE-STRUCTURE=*SEVERAL-SVID).

PARTIAL-FILE-SAVE = <u>*NO</u>

No partial backup is to be performed.

PARTIAL-FILE-SAVE = *LARGE-FILES

The files specified as LARGE in the catalog are to be partially saved. All other files are fully saved.

PARTIAL-FILE-SAVE = *YES (MINIMUM-SIZE=<integer 0..2147483647 2Kbyte>)

The files which have at least the specified size are to be partially saved. All other files are fully saved.

SELECT-FILES = *ALL-FILES(...)

A full backup is to be performed, i.e. all files are to be completely saved. *The subordinate operand FROM is only available to the HSMS administrator.*

FROM = <u>*S0</u>

All files on storage level S0 are to be backed up, i.e. the entire backup is performed online.

This is the preset value for nonprivileged users.

Specification of this operand value is mandatory if the HSMS administrator is renaming files/job variables (NEW-FILE-NAMES/NEW-JV-NAMES operand).

FROM = *LATEST-BACKUPS-OR-S0

Modified files are to be backed up from storage level S0.

Files that have not been modified are to be backed up from their last full or incremental backup in the current archive.

FROM = *ONLY-LATEST-BACKUPS

All files which refer to the latest save version are to be backed up from their last full or incremental backup in the current archive.

SELECT-FILES = *BY-CATALOG-MODIFICATION(...)

An incremental backup is only performed on the basis of the catalog entries: only those files are backed up whose catalog entry was modified after a certain date.

As archive entries are not taken into account, this backup takes place independently of previous backups. Note that files that have been modified before the specified date and since then have not been backed up are not backed up.

Job variables, group entries of file generation groups and - as far as possible - open files are saved regardless of the modification date.

For save versions created with this setting, the backup scope is displayed in the output of the SHOW-ARCHIVE statement with "CAT-F". The save version contains only "fully saved" files and job variables; catalog entries for files that are not saved (save type CNS) are not included. Consequently the recovery of large data volumes should not only be restricted to one save version, but all save versions since the last full backup should be specified.

CHANGED-AFTER =

All files are taken into account which have been modified since the specified date. With explicit date specification the modification time can be defined more precisely by specifying the time.

CHANGED-AFTER = <u>*LATEST-SAVE-VERSION-DATE</u>

Date and time of the last save are used, in other words all files are taken into account whose catalog entries have been modified since this save. This setting can be used if saves to this archive always incorporate the same file set and the last save was completed successfully.

CHANGED-AFTER = <date with-compl>(...)

Explicit specification of the modification date.

TIME = 00:00:00 / <time>

Time that determines the modification time specifically. For files and private disks any explicit time specification is ignored and the default TIME=00:00:00 assumed.

CHANGED-AFTER = <integer -99999..0 days>(...)

Explicit specification of the modification date in days relative to the current date.

TIME = 00:00:00 / <time>

Time that determines the modification time specifically. For files and private disks any explicit time specification is ignored and the default TIME=00:00:00 assumed.

SUPPORT =

The files to be saved are selected via the type of volume (public disk, private disk or tape) on which they reside.

SUPPORT = <u>*ANY</u>

The type of volume on which the files reside is not a selection criterion.

SUPPORT = *PUBLIC-DISK(...)

Restricts backup to files residing on the disks of a pubset or on the assigned Net-Storage.

STORAGE-TYPE =

Selects the storage type for public volumes.

STORAGE-TYPE = <u>*ANY</u>

The files are saved irrespective of the storage type. They can reside on the disks of a pubset or on Net-Storage.

STORAGE-TYPE = *PUBLIC-SPACE

Only files which reside on the disks of a pubset are saved. Files on Net-Storage are ignored.

STORAGE-TYPE = *NET-STORAGE(...)

Only files which reside on Net-Storage volumes are saved.

VOLUMES = *ALL / list-poss(150): <vsn 1..6>

Specifies the Net-Storage volume on which the files to be saved reside. If more than one Net-Storage is assigned to the pubset, the Net-Storage volumes from which files are to be saved can be specified in a list. *ALL selects all Net-Storage volumes which are assigned to the specified pubsets.

FILE-TYPE =

Selects the file type of Net-Storage files that will be saved.

FILE-TYPE = <u>*ANY</u>

The Net-Storage files are selected irrespective of the file type.

FILE-TYPE = *BS2000

Only Net-Storage files of the type BS2000 are selected.

FILE-TYPE = *NODE-FILE

Only Net-Storage files of the type node file are selected.

SUPPORT = *PRIVATE-DISK(...)

Restricts backup to files which reside on private disks and which have been imported, i.e. recorded in the catalog of a pubset.

VOLUMES = *ALL

All files located on private disks are saved.

VOLUMES = list-poss(150): <vsn 1..6>

Volume serial numbers of private disks. All files having at least one extent on the specified disks are backed up.

SUPPORT = *TAPE

Only the catalog entries of tape files are backed up.

MAXIMUM-BACKUP-CLASS = <u>*STD</u> / *A / *B / *C / *D / *E

Only the files whose backup class is equal or inferior to the backup class specified here are to be backed up. *E saves files of all backup classes.

Meaning of *STD:

- If a new save file is created, the default value set for ARCHIVE is used (see the "ARCHIVE" manual [2], SAVE statement).
- If a save file is continued, it is continued with the same backup class with which it was created.

Save files which can only contain one save version (SINGLE-SVID) can only be continued with the same backup class with which they were created.

SAVE-OPTIONS =

Save options can be defined during the course of this backup run.

SAVE-OPTIONS = <u>*STD</u>

The default values specified for each operand described below apply to the following save options.

SAVE-OPTIONS = *PARAMETERS(...)

The following save options can be modified:

SAVE-DATA =

Specifies whether just the catalog entry of migrated files (and possibly the ACL entry) or both the catalog entry and the data are to be saved.

SAVE-DATA = <u>*STD</u>

The archive's standard setting applies.

SAVE-DATA = *S0

Data is to be saved only for files on S0. For migrated files, only the metadata is saved.

SAVE-DATA = *S1-S0

Data is to be saved only for files on S0 and files migrated to S1. For files migrated to S2, only the metadata is saved.

SAVE-DATA = *S2-S1-S0

Data is to be saved for all files, regardless of whether they have been migrated or not. Specification of this operand value is mandatory if the HSMS administrator is renaming files/job variables (NEW-FILE-NAMES/NEW-JV-NAMES operand).

SAVE-ACL = <u>*YES</u> / *NO

This operand only exists for compatibility reasons and is not evaluated.

SAVE-ONLINE-FILES = <u>*NO</u> / *YES

Determines whether or not appropriately marked database files are to be backed up even when open (online).

SAVE-DIRECTORY = <u>*NO</u> / *YES

Determines whether the archive directory used for this run is written to the backup volume as the last file in the run.

If the archive directory is included in the backup, its name remains unchanged even if files are renamed during backup (NEW-FILE-NAMES operand).

The VSN of the volume to which the archive directory was saved is listed in the report, also in a summary report (REPORT=*SUMMARY).

SAVE-PLAM-INFO = <u>*STD</u> / *NO / *YES

Determines whether information about the element structure should also be written to the save volume when PLAM library files are saved. Only with this additional information can elements of a library file be restored with the RESTORE-LIBRARY-ELEMENTS statement. If this information is not contained on the save volume, a library can only be restored as a complete library file.

The library files saved with the element structure are listed in the full report (REPORT=*FULL) of the save type FULB or FULP (see also SHOW-ARCHIVE output in section "SHOW-ARCHIVE Show archive directory" on page 515).

Note

The element structure of migrated PLAM libraries cannot be saved.

SAVE-PLAM-INFO = <u>*STD</u>

The default setting for the archive applies.

SAVE-NET-STOR-DATA = <u>*YES</u> / *NO

Determines whether Net-Storage files of BS2000 file type are to be saved in their entirety (data and catalog entries).

When *NO is specified, only their catalog entries are saved. The save type in this case is CATL.

Note

Net-Storage files of the type node file are always saved in their entirety (data and catalog entries).

JV-NAMES =

Serves to specify the job variables to be backed up.

If job variables from more than one SF pubset are specified and are to be saved to a default system archive, the same default system archive must be assigned to all these pubsets. Otherwise, the statement will be rejected. To prevent this you should only specify job variables from one pubset for each backup request.

All nonprivileged users can also archive job variables belonging to other user IDs if they are co-owners of these job variables. They can back up the job variables in one of their own archives or in an archive belonging to owner of the job variables.

JV-NAMES = <u>*NONE</u>

No job variables are to be backed up.

JV-NAMES = *OWN

In the specified environment, all job variables of the user's own ID residing on any imported pubset (except for shared SF pubsets for which the home computer is the slave) are to be backed up.

JV-NAMES = *ALL

All job variables residing on all imported pubsets (except for shared SF pubsets for which the home computer is the slave) in the specified environment are to be backed up.

JV-NAMES = *SELECTED

The path names of the job variables to be backed up are taken from a list which is created in the same HSMS run with the HSMS statement SELECT-JV-NAMES.

JV-NAMES = *FROM-FILE(...)

The path names of the job variables to be backed up are to be taken from a file. The nonprivileged caller must be owner or co-owner of this file. This list file must be a SAM file with variable-length records containing one path name per record. Only upper-case characters may be used.

The job variables to be processed must be available in the specified environment.

LIST-FILE-NAME = <filename 1..54 without-gen-vers>

Path name of the list file.

JV-NAMES = *FROM-LIBRARY-ELEMENT(...)

The path names of the job variables which are to be backed up are taken from a PLAM library element (type S). The library element consists of records of variable length and contains one path name per record. Only upper-case letters may be used.

LIBRARY = <filename 1..54 without-gen-vers>

Name of the PLAM library.

ELEMENT = <composed-name 1..64 with-under>

Name of the type-S element. The element of the highest existing version is used.

JV-NAMES = list-poss(20): <filename 1..80 without-vers-with-wild> / <partial-filename 2..79 with-wild>

The path names of the job variables to be backed up are specified directly. A list of up to 20 names may be specified.

The job variables to be processed must be available in the specified environment. The job variables can alternatively be selected using wildcards. In the case of shared pubsets, the replacement of wildcards for catalog IDs does not refer to SF pubsets for which the home computer is the slave.

If job variables of a shared pubset imported in slave mode are specified, no other public volume set of a different master may be specified.

EXCEPT-JV-NAMES =

Serves to specify job variables that are to be excluded from backup.

EXCEPT-JV-NAMES = <u>*NONE</u>

All job variables specified in the JV-NAMES operand are to be backed up.

EXCEPT-JV-NAMES = *FROM-FILE(...)

The path names of the job variables to be excluded from backup are to be taken from a file. The nonprivileged caller must be owner or co-owner of this file. This list file must be a SAM file with variable-length records containing one path name per record. Only upper-case characters may be used.

LIST-FILE-NAME = <filename 1..54 without-gen-vers>

Path name of the list file.

EXCEPT-JV-NAMES = *FROM-LIBRARY-ELEMENT(...)

The path names of the job variables which are not to be backed up are taken from a PLAM library element (type S). The library element consists of records of variable length and contains one path name per record. Only upper-case letters may be used.

LIBRARY = <filename 1..54 without-gen-vers>

Name of the PLAM library.

ELEMENT = <composed-name 1..64 with-under>

Name of the type-S element. The element of the highest existing version is used.

EXCEPT-JV-NAMES = list-poss(20): <filename 1..80 without-vers-with-wild> / <partial-filename 2..79 with-wild>

The path names of the job variables to be excluded from backup are specified directly. A list of up to 20 names may be specified.

The first character of the job variable names must not be a hyphen.

The job variables can alternatively be selected using wildcards. In the case of shared pubsets, the replacement of wildcards for catalog IDs does not refer to SF pubsets for which the home computer is the slave.

NEW-JV-NAMES =

This operand is only available to the HSMS administrator.

The HSMS administrator can back up job variables, simultaneously assigning them a new name. This facilitates subsequent reorganization. The new job variable names have the following format:

:<cat-id>:\$<user-id>.old-jvname-without-cat-user

NEW-JV-NAMES = <u>*SAME</u>

The job variables are backed up retaining their original names.

NEW-JV-NAMES = *BY-RULE(...)

The job variables are backed up under new names. This operand is valid only if SELECT-FILES=*ALL-FILES is specified.

NEW-CATALOG-ID =

The job variables may be backed up under another catalog ID.

NEW-CATALOG-ID = <u>*SAME</u>

The job variables are backed up under their current catalog ID.

NEW-CATALOG-ID = <cat-id>

The job variables are backed up under the specified catalog ID. The specified catalog ID must agree with the backup environment. The catalog ID must be specified without colons.

The user ID must have an entry in this catalog.

NEW-USER-ID =

The job variables may be backed up under another user ID.

NEW-USER-ID = <u>*SAME</u>

The job variables are backed up under their current user ID.

NEW-USER-ID = <name 1..8>

The job variables are backed up under the specified user ID. The user ID must be specified without the leading dollar sign.

DELETE-FILES-AND-JV = <u>*NO</u> / *YES(...)

Defines whether the backed up files and job variables are to be deleted from processing level S0 once they have been written to the archive.

In the case of automatic duplication to a shadow archive, the files are not deleted until the duplication is completed.

DELETE-FILES-AND-JV = *YES(...)

The backed up files and job variables are to be deleted from S0.

Exception

Files and job variables of the SYSHSMS ID are excluded from deletion.

Deletion can be restricted by specifying which file and job variable protection attributes are to be respected:

PROTECTION-RESPECTED = <u>*ALL</u>

Deletion is to be restricted to files and job variables without password protection, with write access and whose retention period has expired.

PROTECTION-RESPECTED = *PASSWORDS

Deletion is to be restricted to files and job variables without password protection.

PROTECTION-RESPECTED = *NONE

This operand value is only available to the HSMS administrator. All files and job variables are to be deleted, irrespective of their protection attributes.

ARCHIVE-NAME = *SYSBACKUP / <filename 1..22 without-cat-gen-vers>

Name of the archive to which the files and job variables are to be saved. The specified archive must already exist in the specified environment and be available for use as a backup archive.

If the archive directory is protected by a password, this password must be entered by means of the ADD-PASSWORD command prior to statement entry. This also applies to HSMS administrators.

Specification of *SYSBACKUP as the archive name is restricted to the HSMS administrator.

SAVE-FILE =

Defines the save file to which the backed up files are to be written.

SAVE-FILE = <u>*NEW(...)</u>

The backed up files are to be written to a new save file. Specification of this operand value is mandatory if the HSMS administrator is renaming files/job variables (NEW-FILE-NAMES/NEW-JV-NAMES operand).

The following attributes for this save file can be defined here:

RETENTION-PERIOD = <u>*STD</u> / <integer 0..16383 days>

(Physical) retention period in days. During this period, neither the save file nor the save volume may be modified or deleted.

If the HSMS statement is used with a management class, *STD means that the operand value is taken from the corresponding attribute of the management class.

If the HSMS statement is used without a management class, *STD means that the value is taken from the archive definition.

USER-ACCESS = <u>*OWNER-ONLY</u>

The save file is to be created as non-shareable. This implicitly protects the save file against access by other users who are working without HSMS.

USER-ACCESS = *ALL-USERS

The save file is to be created as shareable, in other words other users can also access it.

If the corresponding archive directory is shareable and resides under TSOS, each user is simultaneously enabled to restore his or her files using ARCHIVE.

SAVE-FILE = *CONTINUE(...)

If the archive definition permits no more than one save version per save file (see the HSMS statement CREATE-ARCHIVE, SAVE-FILE-STRUCTURE=*SINGLE-SVID), the specified save file is to be extended by a disjunct set of files. Continuation of the save file of such backup archives implies extension of the save version it contains.

If such a save file is to be continued, the operands MAXIMUM-BACKUP-CLASS and SELECT-FILES must have the same values as when the save file was created.

Furthermore, the save file must be continued using the same storage level and the same device type.

If the archive definition permits more than one save version per save file (SAVE-FILE-STRUCTURE=*SEVERAL-SVID), a new save version is added to the specified save file.

Note

Even if the archive definition permits several save versions for each save file, only save files on storage level S2 can contain more than one save version.

A save file created as *SINGLE-SVID cannot be continued once the archive is changed from *SINGLE-SVID to *SEVERAL-SVID.

Save file continuation is prohibited if files are to be selected with SELECT-FILES= *ALL-FILES(FROM=*LATEST-BACKUPS-OR-S0).

SAVE-FILE-ID = <u>*LATEST</u>

The most recently created save file for this archive is to be continued.

SAVE-FILE-ID = <composed-name 15..15>

The specified save file is to be continued. The save file ID must be specified as follows: S.yymmdd.hhmmss

If this specification is made for an archive with *SEVERAL-SVID structure, only the last save file in the archive can be processed.

SAVE-FILE = *STD

A standard save file is to be created or continued. The (physical) retention period valid for the save file is defined in the archive definition.

This operand value may be specified only for archives that permit more than one save version per save file (see the HSMS statement CREATE-ARCHIVE, SAVE-FILE-STRUCTURE=*SEVERAL-SVID).

SAVE-VERSION-NAME = <u>*NONE</u> / <name 1..8>

Name of the save version generated by the backup request. This name can be used to refer to the save version for restore operations or in the HSMS statement SHOW-ARCHIVE. The name is extended internally by a prefix derived from the user ID (or, in the case of the HSMS administrator, by SYSHSMS). Any save version is uniquely identified by its name and an internal time stamp.

If the archive definition permits no more than one save version per save file (SAVE-FILE-STRUCTURE=*SINGLE-SVID), any save version name specified for save file continuation will be ignored. Unless otherwise specified, no save version name is assigned.

COMPRESS-FILES = <u>*STD</u> / *YES / *NO

Determines whether or not data is compressed before being written to the volume. Unless otherwise specified, the default value in the archive definition is used.

TO-STORAGE =

Defines the storage level at which the files and job variables are to be backed up. Private disks and pubsets are permitted in addition to levels S1 and S2. Save files must be continued using the same storage level and the same device type as for their creation.

TO-STORAGE = <u>*S2-STORAGE-LEVEL(...)</u>

The files are to be backed up to storage level S2 of the specified environment. The volumes to be used can be specified. If more than one volume is specified, all volumes must be of the same device type.

VOLUMES = <u>*FROM-POOL</u>

The volumes are to be taken from the volume pool of the specified archive, i.e. the pool of the archive directory or the associated MAREN pool.

VOLUMES = *FROM-OPERATOR

The volumes are to be allocated by the operator on request.

VOLUMES = list-poss(20): <vsn 1..6>

List of volume serial numbers, which will be requested in the specified order.

DEVICE-TYPE = <u>*STD</u> / <device>

Device type of the requested volumes. The device type must belong to the class "TAPE". Only device types known in the system are accepted. In interactive mode, DEVICE-TYPE=? calls up a list of the available device types.

Unless otherwise specified, the preset value from the archive definition applies if a new save file is created (S2-DEVICE-TYPE). If an existing save file is continued, the device type specified when the save file was created is used.

LOCATION = <u>*STD</u> / *ANY / <alphanum-name 1..8>

Location used for requesting volumes. This location must be known to MAREN. If the location manager is in use, the location should be properly defined in MARENLM. Otherwise MAREN ignores the specified value.

If MAREN is not in use, you must specify for LOCATION the value *ANY, or *STD if *ANY is the default location of the archive.

LOCATION = <u>*STD</u>

The default location of the archive is used.

LOCATION = *ANY

No location is to be used.

TO-STORAGE = *S1-STORAGE-LEVEL

This value applies in an SF pubset environment, as well as in an SM pubset environment. In an SF pubset environment, the files are stored on an S1 pubset. If the global HSMS parameter SAVE-FILE-PROCESSING is set to *HSMS-V10-COMPATIBLE this may also be an S1-SM-pubset. All pubsets from which files are stored must have access to the same S1 pubset. In an SM pubset environment, the files are stored on the S1 volume set.

TO-STORAGE = *PRIVATE-DISK(...)

This value is only valid in an SF pubset environment.

The files are to be backed up to private disk. The private disks to be used can be specified. If more than one private disk is specified, all of them must be of the same device type. At least one private disk must be specified for each parallel run, i.e. the number of specified archive numbers must be greater than or equal to the number of parallel runs.

VOLUMES = list-poss(150): <vsn 1..6>

List of volume serial numbers of the disks to which the files are to be backed up.

DEVICE-TYPE = <u>STDDISK</u> / <device>

Device type of the private disks. The default setting STDDISK specifies that the default device type is to be used. Only device types known in the system are accepted. In interactive mode, DEVICE-TYPE=? calls up a list of the available device types.

TO-STORAGE = *PUBLIC-DISK(...)

This operand value is only available to the HSMS administrator. This value is only valid in an SF pubset environment. The files are backed up to a pubset.

PUBSET-ID = <cat-id>

Catalog ID of the pubset.

TO-STORAGE = *NET-STORAGE(...)

The files are backed up to Net-Storage.

VOLUMES = list-poss(16): <vsn 1..6>

Specifies the Net-Storage volume to which the files are backed up. The specified volume must be accessible.

More than one Net-Storage volume can also be specified in a list (e.g. when there is more than one save task).

CONCURRENT-COPY =

Specifies whether this function is to be activated, i.e. whether modifications can be made to files during the backup (following initialization of the Concurrent Copy session).

CONCURRENT-COPY = <u>*NO</u>

The Concurrent Copy function is not to be activated.

CONCURRENT-COPY = *YES(...)

The Concurrent Copy function is activated. Concurrent Copy requests are only accepted, however, if they can be processed without delay as a result of tape accesses:

- If no tape processing times are defined, there are no restrictions.
- If tape processing times are defined, Concurrent Copy requests are only accepted within the period in which tape accesses are possible.

All work files required for this function will be deleted prior to termination. If they cannot be deleted immediately for any reason (e.g. due to a system crash), they will be deleted automatically during IMPORT-PUBSET processing.

With shared pubsets, work files with the system ID of the host on which IMPORT-PUBSET is executed are deleted.

In shared pubset environment the backup job with CONCURRENT-COPY=*YES is always handled either on the local system or on the master system. The backup server settings are ignored if applicable.

WORK-FILE-NAME =

The user can specify whether the Concurrent Copy function is to be used to back up constantly changing resources (e.g. applications)4, to back up a pubset copy created using SHC-OSD, or to back up a Snapset. In the former case, WORK-FILE-NAME specifies the name of the work file that is to be created. This work file is used during processing to save the original contents of any files modified while backup is being performed.

If the backup process is sent to the master of a shared pubset, the work file must be accessible from the master and the slave.

WORK-FILE-NAME = <u>*STD</u>

The work file is assigned the following standard name: S.DCH.<sysid>.<CC.session-id>.DATA

The work file is created on the user's default pubset (the default pubset is defined in the user catalog).

If the ENVIRONMENT operand is set to *SYSTEM-MANAGED(...), the work file is not created on the SM pubset.

WORK-FILE-NAME = <filename 1..54 without-gen-vers>

The work file is assigned the specified name. It is not created until backup is initiated. The work file should preferably be created on an accessible pubset with, for example, a very powerful cache system.

If an existing file is to be used as the work file, its original contents are overwritten by the Concurrent Copy processing.

When files of a shared pubset are backed up, the work file must be on a pubset that the master managing the request can access.

When files of an SM pubset are backed up, the work file should be created on the SM pubset itself. A volume set that possesses the correct attributes can be selected prior to the HSMS statement BACKUP-FILES using a CREATE-FILE command.

A further work file is created in addition to the work file containing the modified data. The additional one contains meta data and has an internally selected name. Both work files are deleted before the end of the save run. If the files cannot be deleted, e.g. because of a system failure, they will be deleted automatically later when importing.

WORK-FILE-NAME = *BY-ADDITIONAL-UNIT(...)

This operand value is only available to the HSMS administrator.

This specification applies only for backing up a pubset copy which was created in a disk storage system using SHC-OSD. To perform the backup, mirroring of the pubset volumes is interrupted and the assigned units (additional mirror or clone units, depending on the mirroring function) are detached.

The complete SF or SM pubset is taken into account. After a pubset crash it is possible to reconstruct the complete SF or SM pubset from the mirrored data volumes of the original pubset and the backed up files.

In shared-pubset operation the pubset copy is always backed up locally as the catalog accesses take place locally on the mirror units, and moving them to the master side would not enhance the performance of the catalog accesses.

DISCARD-COPY = <u>*YES</u> / *NO

Specifies whether the pubset copy is to be discarded after the backup. If the pubset copy is discarded, its units are available for another backup: mirroring is continued with these units, or in the case of clone units the assignment to the original disks is retained.

WORK-FILE-NAME = *BY-TARGET-CONTROLLER(...)

This operand value is only available to the HSMS administrator.

In the case of remote mirroring the target controller's mirror units are used for saving. You disconnect the mirror units from the original volumes on the target controller in the same manner as the source controller's mirror units (WORK-FILE-NAME=*BY-ADDITIONAL-UNIT).

In a shared pubset environment the backup job with operand value *BY-TARGET-CONTROLLER is always handled locally, i.e. it is not sent to the master or a backup server if applicable.

SELECT = <u>*BY-ADDITIONAL-UNIT</u>

The target controller's mirror units are used as redundant volumes for the save.

WORK-FILE-NAME = *FROM-SNAPSET(...)

Files and job variables are transferred to a backup archive from a disk copy of the pubset which was created as a Snapset. A Snapset is identified unambiguously by the pubset specification and a letter identifier/the historical sequence number. When a backup takes place from a Snapset a new save version is generated with the creation date of the Snapset as the save time of the files.

If a newer save version is contained in the save file to be updated, SAVE-FILE=*NEW must be specified.

In a shared pubset environment the backup job with operand value *FROM-SNAPSET is always handled on the master system regardless of the BACKUP-SERVER-USAGE parameter.

The following restrictions apply for a backup from a Snapset:

- Only the value *S0 is permitted in the SAVE-DATA operand. *STD is possible if S0 is preset in the archive attribute.
- Only the value *PUBLIC-DISK(STORAGE-TYPE= *ANY) or *PUBLIC-DISK(STORAGE-TYPE=*PUBLIC-SPACE) is permitted in the SUPPORT operand.
- Only the default value *NO is permitted in the PARTIAL-FILES operand (no partial backup in the event of a transfer from Snapsets).
- Only the *ALL-FILES=*S0 suboperand (default value) is permitted for the operand value SELECT-FILES=*ALL-FILES (full backup).
- The DELETE-FILES-AND-JV operand is only permitted with the default value *NO (no transfer from the Snapset with deletion on the current pubset).

PUBSET-ID = <cat-id>

Catalog ID of the pubset.

SNAPSET = <u>*LATEST</u> / <name 1..1 with-low> / <integer -52..-1>

The copy of the pubset is identified either by an associated letter (case-sensitive) or by the historical sequence number (here -1 corresponds to the latest Snapset). The latest Snapset is preset with *LATEST (corresponds to -1).

OPERATION-CONTROL =

Enables the user to define certain parameters which are relevant to the execution of the backup run.

OPERATION-CONTROL = <u>*STD</u>

The default values of the operands described below apply.

OPERATION-CONTROL = *PARAMETERS(...)

The operands controlling the backup run can be modified as follows:

REQUEST-NAME = <u>*STD</u> / <name 1..8>

Request name that can be used in the HSMS request management statements (DELETE-REQUESTS, RESTART-REQUESTS and SHOW-REQUESTS) to refer to this request. The name is extended internally by a prefix derived from the user ID (or SYSHSMS for the HSMS administrator) and a suffix in the form of a time stamp. Unless otherwise specified, the request name is formed by the short code "BCF#" and the TSN of the calling user task yyyy as follows: BCF#yyyy.

REQUEST-DESCRIPTOR = <u>*NONE</u> / <text 1..60>

It is possible to enter any text that describes the request in more detail. This text is displayed at the operator console when the request is started. The text can be output using the HSMS statement SHOW-REQUESTS.

CONTROL-JV = *NONE / <filename 1..80 without-gen-vers>

Specifies the name of a job variable that HSMS supplies with various values corresponding to important actions performed by HSMS/ARCHIVE during a complex processing operation, for this version of HSMS this only applies to complex operations, for example the processing of shadow archives.

The nonprivileged caller must be owner or co-owner of this job variable. The user issuing the request can query the job variable to obtain an overview of the current processing status. How to use the job variable is described in detail in the "HSMS Vol. 1" manual [1] in the section "Job variable for request monitoring".

EXPRESS-REQUEST = <u>*NO</u> / *YES

This operand is only available to the HSMS administrator.

Determines whether tape access is to take place during the sessions defined for express requests.

WAIT-FOR-COMPLETION = <u>*NO</u> / *YES

Specifies whether the user wishes to wait until processing of his or her request has been completed (synchronous processing) or whether control is to be returned to the user after the validity of the HSMS statement has been checked (asynchronous processing). The maximum wait times for batch tasks and interactive tasks are different and are determined by preset global HSMS parameters.

Interactive tasks are permitted to carry out synchronous statement processing during tape sessions only.

PARALLEL-RUNS = <u>*STD</u> / <integer 1..16>

This operand is only significant if you are working at storage level S2. It specifies the number of save tasks (ARCHIVE subtasks) running in parallel.

PARALLEL-RUNS = <u>*STD</u>

The preset value from the archive definition applies if a new save file is created.

PARALLEL-RUNS = <integer 1..16>

Number of save tasks (ARCHIVE subtasks) running simultaneously.

There must be one tape device available for each task.

In the case of automatic duplication to a shadow archive, two tape devices must be available for each task.

WRITE-CHECKPOINTS = <u>*STD</u> / *YES / *NO

Defines whether any checkpoints are to be written to the ARCHIVE checkpoint file during processing; these checkpoints permit a request to be restarted following an interruption (state INTERRUPTED).

Unless otherwise specified, the preset value from the archive definition applies.

SHADOW-COPY =

Specifies whether the save version is to be automatically duplicated to a shadow archive which may have been assigned.

SHADOW-COPY = <u>*ALLOWED</u>

If the files and job variables on storage level S2 are backed up and the relevant backup archive has been assigned a shadow archive, the save version is automatically duplicated to this shadow archive after the backup run.

Whether a save file is updated in the shadow archive, a new one is created like in the main archive or a new one is always created is specified by the SHADOW-CONTROL archive attribute of the main archive.

SHADOW-COPY = *INHIBITED

The save version is not automatically duplicated to a shadow archive which may have been assigned.

TAPE-CONTROL =

Defines the parameters which are relevant for backup to tape.

TAPE-CONTROL = <u>*STD</u>

The preset values from the definition of the archive to be used for backup apply.

TAPE-CONTROL = *PARAMETERS(...)

The operands relevant for backup to tape can be modified as follows:

BLOCKING-FACTOR = <u>*STD</u> / <integer 2..15 2Kbyte> / *MAX

Blocking factor to be used for writing the save file to tape, specified as the number of 2-Kbyte blocks (PAM pages) written to tape in a single input/output operation. As the higher blocking factor means that the occupancy level of the volume and the tape processing performance improve, values below 15 should not be selected. The default value *STD selects the blocking factor from the archive definition. If this also contains the default value, the default values of the ARCHIVE parameters apply (BLOCK-SIZE-TAPE for tapes, BLOCK-SIZE-T-C for magnetic tape cartridges).

*MAX selects the maximum blocking factor possible in the current BS2000 version. Currently this is the value 128.

UNLOAD-TAPE = <u>*STD</u> / *NO / *YES

Specifies whether or not tapes are to be unloaded after processing. The preset value from the archive definition applies unless otherwise specified.

It is possible that HSMS will ignore the value of this operand in order to avoid irrational tape processing, for example to avoid unloading a tape several times while rewinding it.

DISK-CONTROL =

Defines the parameters which are relevant for backup to disk.

DISK-CONTROL = <u>*STD</u>

The preset values from the definition of the archive to be used for backup apply.

DISK-CONTROL = *PARAMETERS(...)

The operands relevant for backup to disk can be modified as follows:

PRIMARY-ALLOCATION = <u>*STD</u> / <integer 36..50331645 2Kbyte>

Size in PAM pages of the primary allocation for save file creation on disk (see the description of the CREATE-FILE command in the "Commands" manual [5]). Unless otherwise specified, the preset value from the archive definition applies.

SECONDARY-ALLOCATION = <u>*STD</u> / <integer 0..32767 2Kbyte>

Size in PAM pages of the secondary allocation for save file extension on disk (see the description of the CREATE-FILE command in the "Commands" manual [5]).

Unless otherwise specified (*STD), the preset value from the archive definition applies.

Values from 1 through 35 are not permitted.

WRITE-CHECK = <u>*STD</u> / *NO / *YES

Specifies whether a read-after-write check is to be performed after each write operation for error detection purposes. Note that read-after-write checking will result in longer execution times.

Unless otherwise specified, the preset value from the archive definition applies.

DESTROY-BY-DELETE = <u>*STD</u> / *NO / *YES

Specifies whether the storage space released by save file deletion is to be erased by overwriting it with binary zeros for data privacy reasons. Note that erasure by overwriting will result in longer execution times for save file deletion. Unless otherwise specified, the preset value from the archive definition applies.

PERFORMANCE-ANALYSIS =

Specifies whether a statistics file is to be produced for each ARCHIVE subtask. ARCHIVE writes a new line to this statistics file:

- when it opens a save file ARCHIVE.SAVE.FILE.
- when it closes this save file.
- whenever it begins saving or restoring a new file.
- every 2 seconds while it is saving/restoring.

This gives a detailed overview of the ARCHIVE activities taking place during the save and restore operations.

PERFORMANCE-ANALYSIS = <u>*NO</u>

No statistics file is to be produced.

PERFORMANCE-ANALYSIS = *YES(...)

A statistics file is to be produced for each ARCHIVE subtask.

SEPARATOR = ; / <c-string 1..1>

Character that is inserted between the different fields in the statistics files. This enables programs such as EXCEL or LOTUS to differentiate the different fields. The default value is ";". This corresponds to the EXCEL default setting.

REPORT =

Serves to define whether a report is to be output for this backup request and to determine the scope of this report.

REPORT = <u>*SUMMARY</u>

A summary of the results of the backup request, including any error messages, is to be output.

REPORT = *SAVED-FILES

A full report is to be output, including a list of the files actually saved, i.e. files of save type CNS are not output.

REPORT = *FULL

A full report is to be output, including a list of all backed up files, i.e. including the files which were cataloged but not saved (save type CNS).

REPORT = *NONE

No report is to be output.

OUTPUT =

Specifies where the report is to be output.

OUTPUT = <u>*PRINTER</u>

The report for this backup request is to be printed.

OUTPUT = *MAIL

The report for this backup request is sent as an email attachment to the address which is entered in the caller's user entry. If it is not possible to send the report by email, it is printed out.

OUTPUT = *LIBRARY-ELEMENT(...)

The report for this backup request is edited and output to the specified PLAM library element (type P). If this is not possible, the report is printed out.

LIBRARY = <filename 1..54 without-gen-vers>

Name of the PLAM library.

ELEMENT = <composed-name 1..64 with-under>

Name of the element. A type P element is created with a version which contains the user ID plus the date and time.

OUTPUT = <filename 1..54 without-gen-vers>

The report for this backup request is to be edited and written to the specified file. If the file already exists, the following applies:

- if it is a non-empty SAM file, it is continued
- if not, the report is printed.

For nonprivileged callers the report files must be under the user's own user ID. If not, co-ownership is a prerequisite.

Notes

- Specification of the value *S1-STORAGE-LEVEL for the TO-STORAGE operand is
 permitted to the HSMS administrator and nonprivileged users. However, it is not
 possible to check whether storage is saturated or to restrict storage space for the S1
 storage level. Uncontrolled creation of save files can saturate the disks assigned to the
 S1 storage level.
- A single backup run started with a BACKUP-FILES statement can process the following:
 - files on a pubset which was declared as an S0 pubset for HSMS with the HSMS statement MODIFY-PUBSET-PARAMETERS
 - files on a pubset which was not declared for HSMS

The files on the undeclared pubset are processed in exactly the same way as the files on the S0 pubset. This means that

- if a symbolic archive name is used, the archive assigned to the S0 pubset is used;
- if a backup is being run at storage level S1, the S1 pubset assigned to the S0 pubset is used.
- If CONCURRENT-COPY=*YES is specified, the following operands and operand values of the BACKUP-FILES statement are not supported:
 - FILE-NAMES=*OWN
 - FILE-NAMES=*ALL
 - SUPPORT=*PUBLIC-DISK(STORAGE-TYPE=*NET-STORAGE) / *PRIVATE-DISK(...) / *TAPE (Although the value *ANY is accepted, processing is halted as soon as a file is found that resides on a private disk and corresponds to the wildcards – even if the file or the catalog ID of the private disk is specified in EXCEPT-FILE-NAMES. To avoid problems with private disks, SUPPORT=*PUBLIC should always be specified.)
 - DELETE-FILES-AND-JV=*YES
 - SELECT-FILES=*ALL-FILES(FROM=*LATEST-BACKUPS-OR-S0)

For compatibility reasons the value of the WRITE-CHECKPOINTS suboperand of the OPERATION-CONTROL operand is automatically set to *NO.

HSMS supports checkpoints for CCOPY backups which use SHC-OSD mirroring functions. This means that subsequent restarts are possible. When a restart takes place, it is necessary to specify OPERATION-CONTROL=*PAR(WRITE-CHECKPOINTS=*YES). (A restart is also possible if WRITE-CHECKPOINTS=*STD is set and WRITE-CHECKPOINTS has the value *YES in the specified archive.)

Example

The HSMS administrator saves data of user ID UID before inhibiting it

```
//BACKUP-FILES FILE-NAMES=:*:$uid., JV-NAMES=:*:$uid.,-
                                                                     (1)
   DFLFTF-FILFS-AND-JV=*YFS(PROTECTION-RESPECTED=*NONE). -
                                                         _____
                                                                     (2)
11
   SAVE-FILE=*NEW(RETENTION-PERIOD=365), -
11
                                                                     (3)
11
   SAVE-VERSION-NAME=bcfuid. -
                                                                     (4)
   TO-STORAGE=*S2-STOR(VOLUMES=(tape01,tape02,tape03), -
11
                                                                     (5)
11
     DEVICE-TYPE='tape-c4'). -
// OPERATION-CONTROL=*PAR(REQUEST-NAME=uid, - -----
                                                                     (6)
11
     EXPRESS-REQUEST=*YES, -
                                                                     (7)
     REPORT=*FULL, OUTPUT=uid.filelist)
11
                                                                     (8)
```

- (1) All files and job variables of user ID UID from all catalog IDs are saved to the default system backup archive. (As a prerequisite, the same system backup archive must have been assigned to all pubsets on which files of this user reside.)
- (2) All files and job variables that are to be backed up in full are deleted after backup, regardless of any passwords or protecting attributes.
- (3) The retention period of the save file is 1 year (365 days).
- (4) The save version is given the name BCFUID.
- (5) The files are saved to magnetic tape cartridges of the type TAPE-C4 at storage level S2 whose VSNs are TAPE01, TAPE02 and TAPE03.
- (6) The request is given the name UID.
- (7) The request is processed asynchronously as an express request.
- (8) A full report is written to the file UID.FILELIST.

BACKUP-NODE-FILES Save node files of the BS2000-UFS

This statement is used for saving node files of a BS2000-UFS (POSIX) and if applicable mounted nodes S0 to a backup archive. You can choose between full backup and incremental backup. Furthermore, you can specify the storage media from and to which the data is to be written and whether the data is to be erased after backup.

In contrast to the BACKUP-FILES statement, the BACKUP-NODE-FILES statement does not offer the SAVE-DIRECTORY operand since the archive directory cannot be stored in the same save file as the node files. This is why users have to handle the backing up of the archive directory themselves, immediately following the backup of the node files, either by backing up the archive directory separately, or by initiating a BS2000 system backup.

Implicit deletion of obsolete backups can be set for BACKUP-NODE-FILES requests using archive attributes.

Note

Some of the attributes of the files and directories will be modified by the BACKUP-NODE-FILES statement, as indicated in the table below:

Object	Attribute			
	Date of last access	Date of last modification	Date of last modification of the inode	Other attributes
Files	unmodified	unmodified	modified	unmodified
Directories	new	unmodified	unmodified	unmodified

This statement has different formats for nonprivileged users and HSMS administrators. Privileged operands or operand values are highlighted in gray.

Format

BACKUP-NODE-FILES Alias: BNF
PATH-NAMES = *OWN / *ALL / *SELECTED / *FROM-FILE() / *FROM-LIBRARY-ELEMENT() / *PATH-NAME()
*FROM-FILE() LIST-FILE-NAME = <filename 154="" without-gen-vers=""></filename>
*FROM-LIBRARY-ELEMENT()
LIBRARY = <filename 154="" without-gen-vers=""></filename>
,ELEMENT = <composed-name 164="" with-under=""></composed-name>
*PATH-NAME()
PATH = <posix-pathname 11023="" with-wild=""></posix-pathname>
,NODE-ID = <u>*BS2000-UFS</u> / *ALL / <posix-filename 148="" with-wild=""></posix-filename>
,EXCEPT-PATH-NAMES = <u>*NONE</u> / *FROM-FILE() / *FROM-LIBRARY-ELEMENT() / *PATH-NAME()
*FROM-FILE()
LIST-FILE-NAME = <filename 154="" without-gen-vers=""></filename>
*FROM-LIBRARY-ELEMENT()
LIBRARY = <filename 154="" without-gen-vers=""></filename>
,ELEMENT = <composed-name 164="" with-under=""></composed-name>
*PATH-NAME()
PATH = <posix-pathname 11023="" with-wild=""></posix-pathname>
,NODE-ID = <u>*BS2000-UFS</u> / *ALL / <posix-filename 148="" with-wild=""></posix-filename>
, ENV IRONMENT = <u>*NODE-STD</u> / *SINGLE-FEATURE / *SYSTEM-MANAGED()
*SYSTEM-MANAGED() CATALOG-ID = <cat-id></cat-id>
,SELECTION-BOUNDARY = <u>*ALL-FILE-SYSTEMS</u> / *SPECIFIED-PATHS / *CURRENT-FILE-SYSTEM / *ALL-LOCAL-FILE-SYSTEMS

(part 1 of 3)

```
,SELECT-FILES = *MODIFIED-FILES / *ALL-FILES(...) / *BY-CATALOG-MODIFICATION(...)
  *ALL-FILES(...)
       FROM = *S0 / *LATEST-BACKUPS-OR-S0 / *ONLY-LATEST-BACKUPS
  *BY-CATALOG-MODIFICATION(...)
       CHANGED-AFTER = *LATEST-SAVE-VERSION-DATE / <date with-compl>(...) /
                           <integer -99999..0 days>(...)
          <date with-compl>(...)
              TIME = 00:00:00 / <time>
          <integer -99999..0 davs>(...)
             TIME = 00:00:00 / <time>
,DELETE-FILES = *NO / *YES(...)
  *YES(...)
       PROTECTION-RESPECTED = *ALL / *NONE
ARCHIVE-NAME = *SYSNODEBACKUP / <filename 1..22 without-cat-gen-vers>
,SAVE-FILE = *NEW(...) / *CONTINUE / *STD
  *NEW(...)
       RETENTION-PERIOD = *STD / <integer 0..16383 days>
,SAVE-VERSION-NAME = *NONE / <name 1..8>
,TO-STORAGE = *S2-STORAGE-LEVEL(...) / *PUBLIC-DISK(...)
  *S2-STORAGE-LEVEL(...)
       VOLUMES = *FROM-POOL / *FROM-OPERATOR / list-poss(20): <vsn 1..6>
       ,DEVICE-TYPE = *STD / <device>
       ,LOCATION = *STD / *ANY / <alphanum-name 1..8>
  *PUBLIC-DISK(...)
       PUBSET-ID = <cat-id>
, OPERATION-CONTROL = *STD / *PARAMETERS(...)
  *PARAMETERS(...)
       REQUEST-NAME = *STD / <name 1..8>
       ,REQUEST-DESCRIPTOR = *NONE / <text 1..60>
       ,EXPRESS-REQUEST = *NO / *YES
       ,CONTROL-JV= *NONE / <filename 1..54 without-gen-vers>
```

(part 2 of 3)



```
(part 3 of 3)
```

PATH-NAMES =

Serves to specify the path names of the node files of a BS2000-UFS (POSIX) and node S0 to be backed up. Specification of this operand is mandatory.

If node files from more than one node S0 are specified and are to be saved to a default system archive, then the same default system archive must be assigned to all these node S0s. Otherwise, the HSMS statement will be rejected. To prevent this you should therefore only specify files from one node S0 for each backup request.

Only the HSMS administrator can back up node files belonging to other users. Node files on remote node S0s can also only be backed up by the HSMS administrator

More information about path names can be found in the "HSMS Vol. 1" manual [1].

PATH-NAMES = *OWN

*OWN is equivalent to " / " (*root*), subject to the restriction that the user must be the owner of all the files.

Meaning for the HSMS administrator:

The system is to archive all node files and directories belonging to the user ID *root* which reside on that branch on the central BS2000-UFS which corresponds to the specified environment.

Meaning for nonprivileged users:

The system is to archive all node files belonging to the user's own ID which reside on that branch on the central BS2000-UFS which corresponds to the specified environment.

PATH-NAMES = *ALL

This operand value is only available to the HSMS administrator.

All node files are to be backed up that reside either on the central BS2000-UFS or on a connected node S0 and which are located in the specified environment. *ALL is equivalent to " / ".

PATH-NAMES = *SELECTED

The path names of the node files to be backed up are to be taken from a list that was compiled within the same HSMS run by means of the HSMS statement SELECT-NODE-FILES.

The path names to be processed must be in the specified environment.

PATH-NAMES = *FROM-FILE(...)

The path names of the node files to be backed up are to be taken from a file. The nonprivileged caller must be owner or co-owner of this file. This list file must be a SAM file with variable-length records containing one path name per record.

The path names to be processed must be in the specified environment.

LIST-FILE-NAME = <filename 1..54 without-gen-vers>

Path name of the list file.

PATH-NAMES = *FROM-LIBRARY-ELEMENT(...)

The path names of the node files which are to be backed up are taken from a PLAM library element (type S). The library element consists of records of variable length and contains one path name per record.

LIBRARY = <filename 1..54 without-gen-vers>

Name of the PLAM library.

ELEMENT = <composed-name 1..64 with-under>

Name of the type-S element. The element of the highest existing version is used.

PATH-NAMES = *PATH-NAME(...)

The path name of the node file to be backed up is specified directly. The node files can also be selected using wildcards.

The option of backing up the node files of other users or node files of remote node S0s is restricted to the HSMS administrator.

PATH = <posix-pathname 1..1023 with-wild>

Path name of the node file.

NODE-ID =

This operand value is only available to the HSMS administrator. Physical location of the node file to be backed up.

NODE-ID = <u>*BS2000-UFS</u>

The node file resides on the local BS2000-UFS.

NODE-ID = *ALL

The local BS2000-UFS and all node S0s under HSMS management are searched for the node file.

NODE-ID = <posix-filename 1..48 with-wild>

This operand value only exists for compatibility reasons.

EXCEPT-PATH-NAMES =

Serves to specify node files that are to be excluded from backup.

EXCEPT-PATH-NAMES = <u>*NONE</u>

All node files specified with the PATH-NAMES operand are to be backed up. This specification is required if the restriction file is to be evaluated on the workstation.

EXCEPT-PATH-NAMES = *FROM-FILE(...)

The path names of the node files to be excluded from backup are to be taken from a file. The nonprivileged caller must be owner or co-owner of this file. This list file must be a SAM file with variable-length records containing one path name per record.

LIST-FILE-NAME = <filename 1..54 without-gen-vers>

Path name of the list file.

EXCEPT-PATH-NAMES = *FROM-LIBRARY-ELEMENT(...)

The path names of the node files which are not to be backed up are taken from a PLAM library element (type S). The library element consists of records of variable length and contains one path name per record.

LIBRARY = <filename 1..54 without-gen-vers>

Name of the PLAM library.

ELEMENT = <composed-name 1..64 with-under>

Name of the type-S element. The element of the highest existing version is used.

EXCEPT-PATH-NAMES = *PATH-NAME(...)

The path name of the node files to be excluded from backup is specified directly. The first character of the path name must not be a hyphen.

The node files can also be selected using wildcards.

PATH = <posix-pathname 1..1023 with-wild>

Path name of the node file.

NODE-ID =

This operand value is only available to the HSMS administrator. Physical location of the node file to be excluded from backup.

NODE-ID = <u>*BS2000-UFS</u>

The node file resides on the local BS2000-UFS.

NODE-ID = *ALL

The system searches the local BS2000-UFS and all decentral node S0s under HSMS control and reside in the specified environment for the node file.

NODE-ID = <posix-filename 1..48 with-wild>

This operand value only exists for compatibility reasons.

ENVIRONMENT =

HSMS environment in which the statement is to be processed.

ENVIRONMENT = <u>*NODE-STD</u>

The environment is derived from either:

- the operand PATH-NAMES=*PATH-NAME(NODE-ID) or
- the list of node IDs which are referenced in the file using the operand PATH-NAMES=*FROM-FILE(LIST-FILE-NAME) or in the library element with the operand PATH-NAMES=*FROM-LIBRARY-ELEMENT(LIBRARY,ELEMENT).

For a workstation, this is the environment in which the HSMS statement MODIFY-NODE-PARAMETERS is performed.

For a privileged user under BS2000-UFS it is the SINGLE-FEATURE environment; for a nonprivileged user *NODE-STD assumes the value of the environment in which the home directory of the user is defined.

If the affected node files are located in different environments the statement is rejected with message HSM0530.

ENVIRONMENT = *SINGLE-FEATURE

This statement is valid in the SF environment.

ENVIRONMENT = *SYSTEM-MANAGED(...)

This statement is valid in the specified SM pubset environment.

CATALOG-ID = <cat-id>

The catalog ID of the SM pubset for which the statement is valid.

SELECTION-BOUNDARY =

Defines which part of the node file tree is used for file name expansion.

SELECTION-BOUNDARY = <u>*ALL-FILE-SYSTEMS</u>

All node files and directories specified with the PATH-NAMES operand will be processed. Any node files and directories subordinated to a directory to be processed will be included in the selection.

Node files and directories will be selected from all levels of the file tree.

SELECTION-BOUNDARY = *SPECIFIED-PATHS

All node files and directories specified with the PATH-NAMES operand will be processed. For directories, only their inodes will be included. Any node files and directories subordinated to a directory to be processed will be ignored.

SELECTION-BOUNDARY = *CURRENT-FILE-SYSTEM

All node files and directories specified with the PATH-NAMES operand will be processed. Any node files and directories subordinated to a directory to be processed will be included in the selection (for node files both the inode and the data will be included, for directories only the inode).

The selection will be restricted to the current file system.

SELECTION-BOUNDARY = *ALL-LOCAL-FILE-SYSTEMS

All node files and directories specified with the PATH-NAMES operand will be processed. If one of the objects to be processed is a directory, the node files and directories which reside on the subordinate levels of the file tree are also included. The selection is restricted to the UFS file system.

SELECT-FILES =

Serves to define the scope of the backup. In addition to a full backup or an incremental backup, backup can only be performed for files which were modified after a particular date.

SELECT-FILES = <u>*MODIFIED-FILES</u>

An incremental backup is to be carried out, i.e. node files will be backed up only if their current version is not yet present in the specified archive.

SELECT-FILES = *ALL-FILES(...)

A full backup is to be performed, i.e. all node files are to be completely saved. Further specifications in the FROM operand can only be made by the HSMS administrator.

FROM = <u>*S0</u>

All node files on storage level S0 are to be backed up, i.e. the entire backup is performed online.

This is the preset value for nonprivileged users.

FROM = *LATEST-BACKUPS-OR-S0

Modified files are to be backed up from storage level S0.

Node files that have not been modified are to be backed up from their last full or incremental backup in the current archive.

FROM = *ONLY-LATEST-BACKUPS

All files which refer to the last save version are to be backed up from their last full or incremental backup in the current archive.

SELECT-FILES = *BY-CATALOG-MODIFICATION(...)

An incremental backup is only performed on the basis of the catalog entries: only those files are backed up whose catalog entry was modified after a certain date.

As archive entries are not taken into account, this backup takes place independently of previous backups. Note that files that had not been saved before the specified date are not backed up.

For save versions created with this setting, the backup scope is displayed in the output of the SHOW-ARCHIVE statement with "CAT-F". The save version contains only "fully saved" files and job variables; catalog entries for files that are not saved (save type CNS) are not included. Consequently the recovery of large data volumes should not be restricted to one save version, but all save versions since the last full backup should be specified.

CHANGED-AFTER =

All files are taken into account which have been modified since the specified date. With explicit date specification the modification time can be defined more precisely by specifying the time.

CHANGED-AFTER = <u>*LATEST-SAVE-VERSION-DATE</u>

Date and time of the last save are used, in other words all files are taken into account whose catalog entries have been modified since this save. This setting can be used if saves to this archive always incorporate the same file set and the last save was completed successfully.

CHANGED-AFTER = <date with-compl>(...)

Explicit specification of the modification date.

TIME = 00:00:00 / <time>

Time that determines the modification time specifically.

CHANGED-AFTER = <integer -99999..0 days>(...)

Explicit specification of the modification date in days relative to the current date.

TIME = <u>00:00:00</u> / <time>

Time that determines the modification time specifically.

DELETE-FILES = <u>*NO</u> / *YES(...)

Defines whether the backed up node files are to be deleted from the processing level after backup.

DELETE-FILES = *YES(...)

The archived node files – with the exception of the CNS files – are to be deleted from the node S0. The system administrator can restrict the deletion operation by specifying which file protection attributes of the node files are to be respected:

PROTECTION-RESPECTED = <u>*ALL</u>

Deletion is restricted to node files which are not write-protected. This operand value is set automatically if a nonprivileged user specifies DELETE-FILES=*YES.

PROTECTION-RESPECTED = *NONE

This operand value is only available to the HSMS administrator. All node files are to be deleted, irrespective of their protection attributes.

ARCHIVE-NAME = *SYSNODEBACKUP / <filename 1..22 without-cat-gen-vers>

Name of the archive to which the node files are to be saved. The specified archive must already exist and be available for use as a backup archive for node files.

If the archive directory is protected by a password, this password must be entered by means of the ADD-PASSWORD command prior to statement entry. This also applies to HSMS administrators.

Specification of *SYSNODEBACKUP is restricted to the HSMS administrator. Nonprivileged users can access only their own archives.

SAVE-FILE =

Defines the save file to which the backed up node files are to be written.

SAVE-FILE = <u>*NEW(...)</u>

The backed up node files are to be written to a new save file. The following attributes for this save file can be defined here:

RETENTION-PERIOD = <u>*STD</u> / <integer 0..16383 days>

(Physical) retention period in days. During this period, neither the save file nor the save volume may be modified or deleted.

Unless otherwise specified, the preset value from the archive definition applies.

SAVE-FILE = *CONTINUE

The last save file created in the archive is to be continued with the current backup. It must be continued using the same storage level and the same device type.

A multiplexed save file cannot be continued with a normal (non-multiplexed) save version and vice versa since the formats of the save files are different.

SAVE-FILE = *STD

A standard save file is to be created or continued. The (physical) retention period valid for the save file is defined in the archive definition.

SAVE-VERSION-NAME = <u>*NONE</u> / <name 1..8>

Name of the save version generated by the backup request. This name can be used to refer to the save version for restore operations or in the HSMS statements RESTORE-NODE-FILES and SHOW-ARCHIVE. The name is extended internally by a prefix derived from the user ID (or, in the case of the HSMS administrator, by SYSHSMS). Any save version is uniquely identified by its name and an internal time stamp. Unless otherwise specified, no save version name is assigned.

TO-STORAGE =

Defines the storage level at which the node files are to be backed up. Save files must be continued using the same storage level and the same device type as for their creation.

TO-STORAGE = <u>*S2-STORAGE-LEVEL(...)</u>

The node files are to be backed up to storage level S2. The volumes to be used can be specified. If more than one volume is specified, all volumes must be of the same device type.

VOLUMES = <u>*FROM-POOL</u>

The volumes are to be taken from the volume pool of the specified archive, i.e. the pool of the archive directory or the associated MAREN pool.

VOLUMES = *FROM-OPERATOR

The volumes are to be allocated by the operator on request.

VOLUMES = list-poss(20): <vsn 1..6>

List of volume serial numbers, which will be requested in the specified order.

DEVICE-TYPE = <u>*STD</u> / <device>

Device type of the requested volumes. The device type must belong to the class "TAPE". Only device types known in the system are accepted. In interactive mode, DEVICE-TYPE=? calls up a list of the available device types.

Unless otherwise specified, the preset value from the archive definition applies if a new save file is created. If an existing save file is continued, the device type specified when the save file was created is used.

LOCATION = <u>*STD</u> / *ANY / <alphanum-name 1..8>

Location used for requesting volumes. This location must be known to MAREN. If the location manager is in use, the location should be properly defined in MARENLM. Otherwise MAREN ignores the specified value.

If MAREN is not in use, you must specify for LOCATION the value *ANY, or *STD if *ANY is the default location of the archive.

LOCATION = <u>*STD</u>

The default location of the archive is used.

LOCATION = *ANY

No location is to be used.

TO-STORAGE = *PUBLIC-DISK(...)

This operand value is only available to the HSMS administrator. The files are backed up to a pubset. In an SM pubset environment, the catalog ID must be an SM pubset.

PUBSET-ID = <cat-id>

Catalog ID of the pubset.

OPERATION-CONTROL =

Enables the user to define certain parameters which are relevant to the execution of the backup run.

OPERATION-CONTROL = <u>*STD</u>

The default values of the operands described below apply.

OPERATION-CONTROL = *PARAMETERS(...)

The parameters controlling the backup run can be modified as follows:

REQUEST-NAME = <u>*STD</u> / <name 1..8>

Request name that can be used in the HSMS request management statements (DELETE-REQUESTS, RESTART-REQUESTS and SHOW-REQUESTS) to refer to this request. The name is extended internally by a prefix derived from the user ID (or, in the case of the HSMS administrator, from SYSHSMS) and a suffix in the form of a time stamp.

Unless otherwise specified, the request name is formed by the short code "BNF#" and the TSN of the calling user task yyyy as follows: BNF#yyyy.

REQUEST-DESCRIPTOR = <u>*NONE</u> / <text 1..60>

It is possible to enter any text that describes the request in more detail.

This text is displayed at the operator console when the request is started. The text can be output using the HSMS statement SHOW-REQUESTS.

EXPRESS-REQUEST = <u>*NO</u> / *YES

This operand is only available to the HSMS administrator. Determines whether tape access is to take place during the sessions defined for express requests.

CONTROL-JV = <u>*NONE</u> / <filename 1..54 without-gen-vers>

Specifies the name of a job variable that HSMS supplies with various values corresponding to important actions performed by HSMS/ARCHIVE during a complex processing operation, e.g. one involving shadow archives.

The nonprivileged caller must be owner or co-owner of this job variable. The user issuing the request can query the job variable to obtain an overview of the current processing status. How to use the job variable is described in detail in the "HSMS Vol. 1" manual [1] in the section "Job variable for request monitoring".

WAIT-FOR-COMPLETION = <u>*NO</u> / *YES

Specifies whether the user wishes to wait until processing of his or her request has been completed (synchronous processing) or whether control is to be returned to the user after the validity of the HSMS statement has been checked (asynchronous processing). The maximum wait times for batch tasks and interactive tasks are different, and are determined by preset global HSMS parameters.

Interactive tasks are permitted to carry out synchronous statement processing during tape sessions only.

PARALLEL-RUNS =

Number of simultaneously active backup tasks (ARCHIVE subtasks) used for this backup run.

PARALLEL-RUNS = <u>*STD</u>

The preset value from the archive definition applies by default if a new save file is created. If an existing save file is continued, the value specified when the save file was created is used.

PARALLEL-RUNS = <integer 1..16>

Number of simultaneously active backup tasks (ARCHIVE subtasks).

For backups, a tape device must be available for each task.

In the case of automatic duplication to a shadow archive, two tape devices must be available for each task.

No multiplexing is performed.

PARALLEL-RUNS = *MULTIPLEXING(...)

This operand value is only available to the HSMS administrator.

This operand is only relevant for operations at the S2 storage level.

Multiplexing operation is enabled in order to achieve improved performance. In this case, multiple ARCHIVE subtasks share the same device.

NUMBER-OF-DEVICES = 1 / <integer 1..16>

Number of devices available for the backup run.

MULTIPLEXING-FACTOR = <u>*AUTOMATIC</u> / <integer 2..4>

Specifies a multiplexing factor for each device, i.e. the number of archive subtasks that are generated for each device.

If *AUTOMATIC is specified, ARCHIVE calculates the multiplexing factor itself, i.e. ARCHIVE distributes the specified paths to the devices (the result of this division is the multiplexing factor for each device).

For more information on parallel processing, refer to the "HSMS Vol. 1" manual [1].

PRE-POST-PROCESSING =

Indicates whether preprocessing or postprocessing is to be activated on a remote workstation.

PRE-POST-PROCESSING = <u>*NO</u>

No preprocessing or postprocessing is to be activated on a remote workstation, even if this is actually defined on the workstation.

PRE-POST-PROCESSING = *YES

Preprocessing or postprocessing is to be activated on a remote workstation if this is actually defined on the workstation.

WRITE-CHECKPOINTS = <u>*STD</u> / *NO / *YES

Defines whether any checkpoints are to be written to the ARCHIVE checkpoint file during processing; these checkpoints permit a request to be restarted following an interruption (state INTERRUPTED).

Unless otherwise specified, the preset value from the archive definition applies.

The operand value *YES causes checkpoints to be written at file tree levels only.

SHADOW-COPY =

Specifies whether the save version is to be automatically duplicated to a shadow archive which may have been assigned.

SHADOW-COPY = <u>*ALLOWED</u>

If the long-term archive in question has been assigned a shadow archive, the save version is automatically duplicated to this shadow archive after the backup run. Whether a save file is updated in the shadow archive, a new one is created like in the main archive or a new one is always created is specified by the SHADOW-CONTROL archive attribute of the main archive.

SHADOW-COPY = *INHIBITED

The save version is not automatically duplicated to a shadow archive which may have been assigned.

TAPE-CONTROL =

Defines the parameters which are relevant for backup to tape.

TAPE-CONTROL = <u>*STD</u>

The preset values from the definition of the archive to be used for backup apply.

TAPE-CONTROL = *PARAMETERS(...)

The operands relevant for backup to tape can be modified as follows:

BLOCKING-FACTOR = <u>*STD</u> / <integer 2..15 2Kbyte> / *MAX

Blocking factor to be used for writing the save file to tape, specified as the number of 2-Kbyte blocks (PAM pages) written to tape in a single input/output operation. As the higher blocking factor means that the occupancy level of the volume and the tape processing performance improve, values below 15 should not be selected. The default value *STD selects the blocking factor from the archive definition. If this also contains the default value, the default values of the ARCHIVE parameters apply (BLOCK-SIZE-TAPE for tapes, BLOCK-SIZE-T-C for magnetic tape cartridges).

*MAX selects the maximum blocking factor possible in the current BS2000 version. Currently this is the value 128.

UNLOAD-TAPE = <u>*STD</u> / *NO / *YES

Specifies whether or not tapes are to be unloaded after processing. The preset value from the archive definition applies unless otherwise specified.

It is possible that HSMS will ignore the value of this operand in order to avoid irrational tape processing, for example to avoid unloading a tape several times while rewinding it.

PERFORMANCE-ANALYSIS =

Specifies whether a statistics file is to be produced for each ARCHIVE subtask. ARCHIVE writes a new line to this statistics file:

- when it opens a save file ARCHIVE.SAVE.FILE.
- when it closes this save file.
- whenever it begins saving or restoring a new file.
- every 2 seconds while it is saving/restoring.

This gives a detailed overview of the ARCHIVE activities taking place during the save and restore operations.

PERFORMANCE-ANALYSIS = <u>*NO</u>

No statistics file is to be produced.

PERFORMANCE-ANALYSIS = *YES(...)

A statistics file is to be produced for each ARCHIVE subtask.

SEPARATOR = ; / <c-string 1..1>

Character that is inserted between the different fields in the statistics files. This enables programs such as EXCEL or LOTUS to differentiate the different fields. The default value is ";". This corresponds to the EXCEL default setting.

REPORT =

Serves to define whether a report is to be output for this backup request and to determine the scope of this report.

REPORT = <u>*SUMMARY</u>

A summary of the results of the backup request, including any error messages, is to be output.

REPORT = *SAVED-FILES

A full report is to be output, including a list of the node files actually saved, i.e. node files of save type CNS are not output.

REPORT = *FULL

A full report is to be output, including a list of all backed up node files, i.e. including the node files which were cataloged but not saved (save type CNS).

REPORT = *NONE

No report is to be output.

OUTPUT =

Specifies where the report is to be output.

OUTPUT = <u>*PRINTER</u>

The report on this backup request is to be printed.

OUTPUT = *MAIL

The report for this backup request is sent as an email attachment to the address which is entered in the caller's user entry. If it is not possible to send the report by email, it is printed out.

OUTPUT = *LIBRARY-ELEMENT(...)

The report for this backup request is edited and output to the specified PLAM library element (type P). If this is not possible, the report is printed out.

LIBRARY = <filename 1..54 without-gen-vers>

Name of the PLAM library.

ELEMENT = <composed-name 1..64 with-under>

Name of the element. A type P element is created with a version which contains the user ID plus the date and time.

OUTPUT = <filename 1..54 without-gen-vers>

The report for this backup request is to be edited and written to the specified file. If the file already exists, the following applies:

- if it is a non-empty SAM file, it is continued
- if not, the report is printed.

For nonprivileged callers the report files must be under the user's own user ID. If not, co-ownership is a prerequisite.

In a SM pubset environment the environment catalog ID is added to the file names if there is no environment catalog ID specified in the report file name.

Example 1

The HSMS administrator performs a central full backup of the local BS2000-UFS.

Perform preparatory activities:

/START-HSMS //MODIFY-NODE-PARAMETERS	(1)
// HSMS-CONTROL=*YES(SYSNODEBACKUP=*STD)	
//CREATE-ARCHIVE	(2)
// ARCHIVE-NAME=CENTRAL, -	
// ALLOWED-USAGE=*NODEBACKUP, -	
// USER-ACCESS=*ALL-USERS, -	
// DIRECTORY-NAME=NODEBACKUP.CENTRAL.DIR, -	
// RETENTION-PERIOD=150, -	
// S2-DEVICE-TYPE='TAPE-C1', -	
<pre>// OPERATION-CONTROL=*PARAMETERS(PARALLEL-RUNS=2)</pre>	
//MODIFY-ARCHIVE	(3)
// ARCHIVE-NAME=CENTRAL, -	
<pre>// VOLUMES=*ADD(VOLUMES=(VOLUM1,VOLUM2,))</pre>	
//MODIFY-HSMS-PARAMETERS	(4)
// VALID-PERIOD=*PERMANENT, -	
<pre>// DEFAULT-HSMS-STORAGE=*PARAMETERS(SYSNODEBACKUP=CENTRAL)</pre>	
//END	

- (1) The local BS2000-UFS is placed under HSMS management. The default system archive SYSNODEBACKUP is assigned to this local UFS.
- (2) The archive CENTRAL is set up as a public archive for backing up node files with read privilege.

The node files which are backed up cannot be deleted for 150 days. Magnetic tape cartridges are specified as the target volumes in order to use a robotic archive connected to the system.

Two backup tasks are to execute simultaneously.

Note

In order for nonprivileged users to use the directory file, it must be shareable (USER-ACCESS=*ALL-USERS).

- (3) Magnetic tape cartridges are added to the pool of free volumes of the CENTRAL archive.
- (4) The CENTRAL archive is defined as the global default system archive for backing up node files of a BS2000-UFS (POSIX) or if applicable remote nodes S0.

Create a list of the path names which are to be backed up:

```
Contents of SAM file "PATH.LIST": (5)
<bs2000-ufs path-name1>
<bs2000-ufs path-name2>
<bs2000-ufs ...>
```

(5) Since only a single path name can be specified in the BACKUP-NODE-FILES statement, the HSMS administrator creates the SAM file PATH.LIST, which contains the path names of the node files to be backed up.

Start full backup:

```
/START-HSMS
//BACKUP-NODE-FILES - (6)
// PATH-NAMES=*FROM-FILE(LIST-FILE-NAME=PATH.LIST), -
// ARCHIVE-NAME=*SYSNODEBACKUP, -
// SELECT-FILES=*ALL-FILES(FROM=*LATEST-BACKUPS-OR-S0), - (7)
// OPERATION-CONTROL=*PARAMETERS(REPORT=*FULL,OUTPUT=FULL.BACKUP)
//END
```

- (6) The path names of the node files which are to be backed up are read from the PATH.LIST file. A full backup is made to the default system archive *SYSNODEBACKUP.
- (7) For performance reasons, the operand LATEST-BACKUPS-OR-S0 is specified for the backup. Node files which have been modified since the last backup are backed up from the node S0; unmodified node files are copied from their last backup in the same archive.

The operand LATEST-BACKUPS-OR-S0 must not be specified for the very first full backup since it is first necessary to create the backup environment.

Example 2

The HSMS administrator performs a central incremental backup of the local BS2000-UFS.

Perform preparatory activities:

The preparations are the same as those in Example 1.

Start incremental backup:

```
/START-HSMS
//BACKUP-NODE-FILES - (1)
// PATH-NAMES=*FROM-FILE(LIST-FILE-NAME=PATH.LIST), -
// SELECT-FILES=*MODIFIED-FILES, -
// ARCHIVE-NAME=*SYSNODEBACKUP, -
// SAVE-FILE=*NEW(RETENTION-PERIOD=14), - (2)
// OPERATION-CONTROL=*PARAMETERS(REPORT=*FULL,OUTPUT=INCREMENTAL.BACKUP)
//END
```

- (1) The path names of the node files which are to be backed up are read from the PATH.LIST file. All the node files which have been modified since the last backup are backed up to the default system archive *SYSNODEBACKUP.
- (2) A new save file is created; this file is protected against overwriting for 14 days. A retention period of 14 days is adequate if a full backup is made every week.

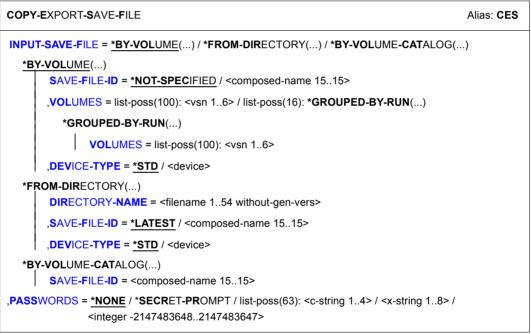
COPY-EXPORT-SAVE-FILE Copy save file

This statement is used to copy save files created with the HSMS statement EXPORT-FILES or the EXPORT statement of the software product ARCHIVE.

In addition a special function is offered which converts export backups without directory to backups with directory and Several-SVID format for an HSMS long-term archive in the case of a switchover from ARCHIVE to HSMS operation.

This statement has different formats for nonprivileged users and HSMS administrators. Privileged operands or operand values are highlighted in gray.

Format



(part 1 of 4)

```
,SELECT-FILES = *ALL / *NONE / *SELECTED / *FROM-FILE(...) / *FROM-LIBRARY-ELEMENT(...) /
                 list-poss(20): <filename 1..80 without-vers with-wild> / <partial-filename 2..79 with-wild>
  *FROM-FILE(...)
     LIST-FILE-NAME = <filename 1..54 without-gen-vers>
  *FROM-LIBRARY-ELEMENT(...)
        LIBRARY = <filename 1..54 without-gen-vers>
       ,ELEMENT = <composed-name 1..64 with-under>
,EXCEPT-FILES = *NONE / *FROM-FILE(...) / *FROM-LIBRARY-ELEMENT(...) /
                 list-poss(20):<filename 1..80 without-vers with-wild> / <partial-filename 2..79 with-wild>
   *FROM-FILE(...)
        LIST-FILE-NAME = <filename 1..54 without-gen-vers>
  *FROM-LIBRARY-ELEMENT(...)
        LIBRARY = <filename 1..54 without-gen-vers>
       .ELEMENT = <composed-name 1..64 with-under>
SELECT-JV = *NONE / *ALL / *FROM-FILE(...) / *FROM-LIBRARY-ELEMENT(...) /
              list-poss(20): <filename 1..80 without-gen-vers with-wild> / <partial-filename 2..79 with-wild>
   *FROM-FILE(...)
        LIST-FILE-NAME = <filename 1..54 without-gen-vers>
   *FROM-LIBRARY-ELEMENT(...)
        LIBRARY = <filename 1..54 without-gen-vers>
       ,ELEMENT = <composed-name 1..64 with-under>
,EXCEPT-JV = *NONE / *FROM-FILE(...) / *FROM-LIBRARY-ELEMENT(...) /
              list-poss(20): <filename 1..80 without-gen-vers with-wild> / <partial-filename 2..79 with-wild>
  *FROM-FILE(...)
        LIST-FILE-NAME = <filename 1..54 without-gen-vers>
  *FROM-LIBRARY-ELEMENT(...)
        LIBRARY = <filename 1..54 without-gen-vers>
       ,ELEMENT = <composed-name 1..64 with-under>
,OUTPUT-DIRECTORY = *NONE / <filename 1..54 without-gen-vers>
```

(part 2 of 4)

```
,OUTPUT-SAVE-FILE = *NEW(...) / *CONTINUE(...)
  *NEW(...)
       RETENTION-PERIOD = 0 / <integer 0..16383 days>
       ,USER-ACCESS = *ALL-USERS / *OWNER-ONLY
       .SAVE-FILE-PASSWORD = *NONE / *SECRET-PROMPT / <c-string 1..4> / <x-string 1..8> /
                                <integer -2147483648..2147483647>
  *CONTINUE(...)
       SAVE-FILE-ID = *NOT-SPECIFIED / *LATEST / <composed-name 15..15>
       .VOLUMES = *NOT-SPECIFIED / list-poss(16): <vsn 1..6>
,COMPRESS-FILES = *NO / *YES
,SAVE-DIRECTORY = *NO / *YES
,TO-STORAGE = *TAPE(...)
  *TAPE(...)
       VOLUMES = *FROM-POOL / *FROM-OPERATOR / list-poss(100): <vsn 1..6>
       ,DEVICE-TYPE = *STD / <device>
      ,LOCATION = *ANY / <alphanum-name 1..8>
,OPERATION-CONTROL = *STD / *PARAMETERS(...)
  *PARAMETERS(...)
       REQUEST-NAME = *STD / <name 1..8>
       ,REQUEST-DESCRIPTOR = *NONE / <text 1..60>
       ,EXPRESS-REQUEST = *NO / *YES
       ,CONTROL-JV= *NONE / <filename 1..54 without-gen-vers>
       ,WAIT-FOR-COMPLETION = *NO / *YES
       ,CATALOG-ID-MODE = *YES / *NO
       ,PARALLEL-RUNS = 1 / <integer 1..16>
       ,WRITE-CHECKPOINTS = *YES / *NO
       ,OPERATOR-INTERACTION = *NOT-ALLOWED / *ALLOWED
```

(part 3 of 4)

,TAPE-CONTROL = <u>*STD</u> / *PARAMETERS(...)
 *PARAMETERS(...)
 BLOCKING-FACTOR = <u>*STD</u> / «integer 2..15 2Kbyte» / *MAX
 ,UNLOAD-TAPE = <u>*NO</u> / *YES
,PERFORMANCE-ANALYSIS = <u>*NO</u> / *YES(...)
 *YES(...)
 SEPARATOR = <u>;</u> / «c-string 1..1»
,REPORT = <u>*SUMMARY</u> / *FULL / *NONE
,OUTPUT = <u>*PRINTER</u> / *MAIL / *LIBRARY-ELEMENT(...) / «filename 1..54 without-gen-vers»
 *LIBRARY-ELEMENT(...)
 LIBRARY = «filename 1..54 without-gen-vers»
 ,ELEMENT = «composed-name 1..64 with-under»

```
(part 4 of 4)
```

INPUT-SAVE-FILE =

Defines the save file from which the files to be imported are to be retrieved.

INPUT-SAVE-FILE = <u>*BY-VOLUME(...)</u>

The save file from which the files are to be imported is defined by the volume on which they reside.

SAVE-FILE-ID = <u>*NOT-SPECIFIED</u>

The save files on the specified volumes are selected irrespective of their save file ID.

SAVE-FILE-ID = <composed-name 15..15>

The files are imported only from the specified save file. The save file ID must be specified as follows: S.yymmdd.hhmmss

VOLUMES = list-poss(100): <vsn 1..6>

Volume serial number of the volumes containing the save files with the files to be imported.

VOLUMES = *list-poss(16): GROUPED-BY-RUN(...)

Only for exporting in more than one parallel run: A separate *GROUPED-BY-RUN specification must be made for each parallel run. Up to 16 entries can be made.

VOLUMES = list-poss(100): <vsn 1..6>

Volume serial number of the volumes in the individual parallel runs.

DEVICE-TYPE = <u>*STD</u> / <device>

Device type of the backup volumes. Only device types known in the system are accepted. In interactive mode, DEVICE-TYPE=? calls up a list of the available device types.

The default value is the value defined with the S2-DEVICE-TYPE operand of the MODIFY-HSMS-PARAMETERS statement.

INPUT-SAVE-FILE = *FROM-DIRECTORY(...)

The save file from which the files are to be imported is selected from a directory. The nonprivileged caller must be owner or co-owner of this directory.

DIRECTORY-NAME = <filename 1..54 without-gen-vers>

Directory written to the volume during the export run and previously imported in a separate run.

SAVE-FILE-ID = <u>*LATEST</u>

The data is imported from the last save file in the specified directory.

SAVE-FILE-ID = <composed-name 15..15>

The data is imported from the specified save file. The save file ID must be specified as follows: S.yymmdd.hhmmss

DEVICE-TYPE = <u>*STD</u> / <device>

Device type of the volume on which the save version resides. This need be specified only if the save version was created in an ARCHIVE version < V2.6B. In higher ARCHIVE versions, the device type used for backup is indicated in the directory. Only device types known in the system are accepted. In interactive mode, DEVICE-TYPE=? calls up a list of the available device types.

The default value is the value defined with the S2-DEVICE-TYPE operand of the MODIFY-HSMS-PARAMETERS statement.

INPUT-SAVE-FILE = *BY-VOLUME-CATALOG(...)

MAREN V12.0 is required to use this operand.

The input save file is specified with its exact name, and the associated volumes are determined by MAREN. This makes sense for export save files with no directory.

SAVE-FILE-ID = <composed-name 15..15>

Exact name of the input save file in the format: S.yymmdd.hhmmss

PASSWORDS = <u>*NONE</u> / *SECRET-PROMPT / list-poss(63): <c-string 1..4> / <x-string 1..8> / <integer -2147483648..2147483647>

If a password was specified for the save file during an export run (SAVE-FILE-PASSWORD or SVPASS in ARCHIVE), that password must be specified here.

The password must also be specified here if a save file which is password-protected is to be continued.

The PASSWORDS operand has the following special characteristics:

- The password entered is not logged.
- The input field is automatically blanked out in an interactive dialog.
- In unguided dialog and foreground procedures, the entry *SECRET or ^ permits concealed input of the password.

SELECT-FILES =

Serves to specify the files to be copied from the save file.

The file selection made here applies to all save versions of the save file that are to be copied. For nonprivileged callers, all files (also of foreign IDs) are also copied. The selection can be restricted by means of the EXCEPT-FILES operand.

SELECT-FILES = <u>*ALL</u>

All files are to be copied from the save file.

SELECT-FILES = *NONE

No files are to be copied from the save file.

SELECT-FILES = *SELECTED

The path names of the files to be copied are to be taken from a list that was compiled within the same HSMS run by means of the HSMS statement SELECT-FILE-NAMES.

SELECT-FILES = *FROM-FILE(...)

The path names of the files to be copied are to be taken from a file. The nonprivileged caller must be owner or co-owner of this file. This list file must be a SAM file with variable-length records containing one path name per record. The list file can be created, for instance, by means of the HSMS statement SELECT-FILE-NAMES or the BS2000 command SHOW-FILE-ATTRIBUTES.

LIST-FILE-NAME = <filename 1..54 without-gen-vers>

Path name of the list file.

SELECT-FILES = *FROM-LIBRARY-ELEMENT(...)

The path names of the files which are to be copied are taken from a PLAM library element (type S). The library element consists of records of variable length and contains one path name per record. Only upper-case letters may be used.

LIBRARY = <filename 1..54 without-gen-vers>

Name of the PLAM library.

ELEMENT = <composed-name 1..64 with-under>

Name of the type-S element. The element of the highest existing version is used.

SELECT-FILES = list-poss(20): <filename 1..80 without-vers-with-wild> / <partial-filename 2..79 with-wild>

The path names of the files to be copied are specified directly. A list of up to 20 names may be specified.

The file names may be specified as fully or partially qualified names, with or without a catalog/user ID. If required, the file name is extended by the user ID of the request and the default catalog ID of the user ID.

The files can alternatively be selected using wildcards. Note, however, that only the HSMS administrator may use wildcards for user ID specification. The wildcards are replaced in accordance with the file names listed in the archive directory.

EXCEPT-FILES =

Serves to specify files that are to be excluded from copying. The selection specified here applies to all save versions of the save file that are to be copied.

EXCEPT-FILES = <u>*NONE</u>

No files are to be excluded from copying.

EXCEPT-FILES = *FROM-FILE(...)

The path names of the files to be excluded from copying are to be taken from a file. The nonprivileged caller must be owner or co-owner of this file. This list file must be a SAM file with variable-length records containing one path name per record. The list file can be created, for instance, by means of the BS2000 command SHOW-FILE-ATTRIBUTES.

LIST-FILE-NAME = <filename 1..54 without-gen-vers>

Path name of the list file.

EXCEPT-FILES = *FROM-LIBRARY-ELEMENT(...)

The path names of the files which are not to be copied are taken from a PLAM library element (type S). The library element consists of records of variable length and contains one path name per record. Only upper-case letters may be used.

LIBRARY = <filename 1..54 without-gen-vers>

Name of the PLAM library.

ELEMENT = <composed-name 1..64 with-under>

Name of the type-S element. The element of the highest existing version is used.

EXCEPT-FILES = list-poss(20): <filename 1..80 without-vers-with-wild> / <partial-filename 2..79 with-wild>

The path names of the files to be excluded from backup are specified directly. A list of up to 20 names may be specified.

The first character of the file names must not be a hyphen. The file names may be specified as fully or partially qualified names, with or without a catalog/user ID. If required, the file name is extended by the user ID of the request and the default catalog ID.

The files can alternatively be selected using wildcards. Note, however, that only the HSMS administrator may use wildcards for user ID specification because only he/she is allowed to specify other user IDs. Wildcards are replaced using the file names contained in the archive directory.

SELECT-JV =

Serves to specify the job variables to be copied from the save file. The selection made here applies to all save versions of the save file that are to be copied. With nonprivileged callers, too, all job variables (also from foreign IDs) are copied.

SELECT-JV = <u>*NONE</u>

No job variables are to be copied from the save file.

SELECT-JV = *ALL

All job variables are to be copied from the save file.

SELECT-JV = *FROM-FILE(...)

The path names of the files to be copied are to be taken from a file. The nonprivileged caller must be owner or co-owner of this file. This list file must be a SAM file with variable-length records containing one path name per record.

LIST-FILE-NAME = <filename 1..54 without-gen-vers>

Path name of the list file.

SELECT-JV = *FROM-LIBRARY-ELEMENT(...)

The path names of the job variables which are to be copied are taken from a PLAM library element (type S). The library element consists of records of variable length and contains one path name per record. Only upper-case letters may be used.

LIBRARY = <filename 1..54 without-gen-vers>

Name of the PLAM library.

ELEMENT = <composed-name 1..64 with-under>

Name of the type-S element. The element of the highest existing version is used.

SELECT-JV = list-poss(20): <filename 1..80 without-vers-with-wild> / <partial-filename 2..79 with-wild>

The path names of the job variables to be copied are specified directly. A list of up to 20 names may be specified.

The job variables can alternatively be selected using wildcards.

EXCEPT-JV =

Serves to specify job variables that are to be excluded from copying. The selection specified here applies to all save versions of the save file that are to be copied. This operand is meaningful only for copying from a backup archive. Other types of archive do not contain job variables.

EXCEPT-JV = <u>*NONE</u>

All job variables specified in the SELECT-JV operand are to be copied.

EXCEPT-JV = *FROM-FILE(...)

The path names of the job variables to be excluded from copying are to be taken from a file. The nonprivileged caller must be owner or co-owner of this file. This list file must be a SAM file with variable-length records containing one path name per record.

LIST-FILE-NAME = <filename 1..54 without-gen-vers>

Path name of the list file.

EXCEPT-JV = *FROM-LIBRARY-ELEMENT(...)

The path names of the job variables which are not to be copied are taken from a PLAM library element (type S). The library element consists of records of variable length and contains one path name per record. Only upper-case letters may be used.

LIBRARY = <filename 1..54 without-gen-vers>

Name of the PLAM library.

ELEMENT = <composed-name 1..64 with-under>

Name of the type-S element. The element of the highest existing version is used.

EXCEPT-JV = list-poss(20): <filename 1..80 without-vers-with-wild> / <partial-filename 2..79 with-wild>

The path names of the job variables to be excluded from copying are specified directly. A list of up to 20 names may be specified. The first character of the job variable names must not be a hyphen.

The job variables can alternatively be selected using wildcards.

OUTPUT-DIRECTORY =

This operand is only available to the HSMS administrator.

Specifies whether an output directory is to be used when the save files are copied. Specifying an output directory enables the HSMS administrator to copy export backups without directory to backups with directory and Several-SVID format for a long-term archive in one step. This function facilitates the switchover from ARCHIVE to HSMS operation.

OUTPUT-DIRECTORY = <u>*NONE</u>

No output directory is specified. Processing is performed without the special copy function being used.

OUTPUT-DIRECTORY = <filename 1..54 without-gen-vers>

The directory of a long-term archive to which the files and job variables exported to the volume are to be saved is specified. The associated long-term archive must be defined in an SF environment.

To specify an output directory the save file from which the files to be imported are to be fetched must be specified via the volume (see the INPUT-SAVE-FILE=*BY-VOLUME(...) operand).

When a save file is updated with OUTPUT-SAVE-FILE=*CONTINUE either the last (*LATEST specification) save file or one specially specified can be updated in the specified directory of the long-term archive. When updating takes place SAVE-FILE-ID=*NOT-SPECIFIED is treated like *LATEST. Volumes specified under *CONTINUE are ignored.

The output directory must always work with CATALOG-ID-MODE=*YES. Specification of CATALOG-ID-MODE=*NO is therefore rejected. If the input save file does not contain a catalog ID (from an export run with CATID-MODE=*NO), the copy operation is rejected with ARC0254. In this case the destination ID can be predefined by a special REP, and the copy operation can be executed without being rejected (more detailed information can be obtained from the field engineer responsible).

As this special copy function converts export tapes without directory to save files of a longterm archive with Several-SVID format files and job variables cannot be selected here using path names. Only the following specifications are permitted: SELECT-FILE=*ALL/*NONE, SELECT-JV=*NONE/*ALL, EXCEPT-FILE=*NONE and EXCEPT-JV=*NONE.

OUTPUT-SAVE-FILE =

Defines the save file to which the exported files are to be written.

OUTPUT-SAVE-FILE = <u>*NEW(...)</u>

The exported files are to be written to a new save file. The following attributes for this save file can be defined here:

RETENTION-PERIOD = 0 / <integer 0..16383 days>

Physical retention period in days. During this period, neither the save file nor the save volume may be modified or deleted.

USER-ACCESS = <u>*ALL-USERS</u>

The save file is created as a shareable file . The data can be imported under a different user ID.

USER-ACCESS = *OWNER-ONLY

The save file is created as a non-shareable file. The data can be imported only under the same user ID.

SAVE-FILE-PASSWORD = <u>*NONE</u> / *SECRET-PROMPT / list-poss(1000): <c-string 1..4> / <x-string 1..8> / <integer -2147483648..2147483647>

The save file to be created can be assigned a password which must be entered when the file is continued or imported.

The SAVE-FILE-PASSWORD operand has the following special characteristics:

- The password entered is not logged.
- The input field is automatically blanked out in an interactive dialog.
- In unguided dialog and foreground procedures, the entry *SECRET or ^ permits concealed input of the password.

OUTPUT-SAVE-FILE = *CONTINUE(...)

The save file, which can subsequently be defined in greater detail, is continued.

SAVE-FILE-ID = <u>*NOT-SPECIFIED</u>

The save file to be continued is not defined by the SFID but rather by the volume on which it resides.

SAVE-FILE-ID = *LATEST

Only if a directory is used: the most recently created save file is continued.

SAVE-FILE-ID = <composed-name 15..15>

The specified save file is continued. The save file ID must be specified as follows: S.yymmdd.hhmmss

VOLUMES = *NOT-SPECIFIED

Only if a directory is used: the volume is taken from the directory.

VOLUMES = list-poss(16): <vsn 1..6>

The most recently written volume is specified.

When creating the save file, a separate volume can be specified for each parallel run.

COMPRESS-FILES = <u>*NO</u> / *YES

Determines whether or not data is compressed before being written to the output volume.

SAVE-DIRECTORY = <u>*NO</u> / *YES

*Only relevant for INPUT-SAVE-FILE=*FROM-DIRECTORY.* Determines whether the directory specified with DIRECTORY-NAME is to be written to the output volume as the last file.

TO-STORAGE = <u>*TAPE(...)</u>

The files are exported to tape. The volumes can be defined in greater detail; if several volumes are specified, they all must be of the same device type.

VOLUMES = <u>*FROM-POOL</u>

Only if a directory is used: the volumes are taken from the volume pool of the specified archive or the associated MAREN pool.

VOLUMES = *FROM-OPERATOR

The volumes are to be allocated by the operator on request.

VOLUMES = list-poss(100): <vsn 1..6>

List of volume serial numbers, which will be requested in the specified order.

DEVICE-TYPE = <u>*STD</u> / <device>

Device type of the requested volumes. The device type must belong to the class "TAPE". Only device types known in the system are accepted. In interactive mode, DEVICE-TYPE=? calls up a list of the available device types.

The default value is the value defined with the S2-DEVICE-TYPE operand of the MODIFY-HSMS-PARAMETERS statement if OUTPUT-SAVE-FILE=NEW(...) or the device type of the device previously used if OUTPUT-SAVE-FILE=CONTINUE(...).

LOCATION = <u>*ANY</u> / <alphanum-name 1..8>

Location used for requesting volumes. This location must be known to MAREN. If the location manager is in use, the location should be properly defined in MARENLM. Otherwise MAREN ignores the specified value.

If MAREN is not in use, you must specify the value *ANY for LOCATION.

LOCATION = <u>*ANY</u>

No location is to be used.

OPERATION-CONTROL =

Enables you to define certain parameters which are relevant to the execution of the backup run.

OPERATION-CONTROL = <u>*STD</u>

The default values of the operands described below apply.

OPERATION-CONTROL = *PARAMETERS(...)

The following parameters which control the backup run can be modified:

REQUEST-NAME = <u>*STD</u> / <name 1..8>

Request name that can be used in the HSMS request management statements (DELETE-REQUESTS, RESTART-REQUESTS and SHOW-REQUESTS) to refer to this request. The name is extended internally by a prefix derived from the user ID (or SYSHSMS for the HSMS administrator) and a suffix in the form of a time stamp. Unless otherwise specified, the request name is formed of the short code "EXF#" and the TSN of the calling user task yyyy as follows: EXF#yyyy.

REQUEST-DESCRIPTOR = <u>*NONE</u> / <text 1..60>

It is possible to enter any text that describes the request in more detail. This text is displayed at the operator console when the request is started. The text can be output using the HSMS statement SHOW-REQUESTS.

EXPRESS-REQUEST = <u>*NO</u> / *YES

This operand is only available to the HSMS administrator. Determines whether tape access is to take place during the sessions defined for express requests.

CONTROL-JV = <u>*NONE</u> / <filename 1..54 without-gen-vers>

Specifies the name of a job variable that HSMS supplies with various values corresponding to important actions performed by HSMS/ARCHIVE.

The nonprivileged caller must be owner or co-owner of this job variable. The user issuing the request can query the job variable to obtain an overview of the current processing status. How to use the job variable is described in detail in the "HSMS Vol. 1" manual [1] in the section "Job variable for request monitoring".

WAIT-FOR-COMPLETION = <u>*NO</u> / *YES

Specifies whether the user wishes to wait until processing of his or her request has been completed (synchronous processing) or whether control is to be returned to the user after the validity of the HSMS statement has been checked (asynchronous processing). The maximum wait times for batch tasks and interactive tasks are different and are determined by preset global HSMS parameters.

Interactive tasks are permitted to carry out synchronous HSMS statement processing during tape sessions only.

CATALOG-ID-MODE = <u>*YES</u> / *NO

Determines whether the data is written to the save file with or without a catalog ID (corresponds to CATID operand in ARCHIVE).

PARALLEL-RUNS = 1 / <integer 1..16>

Number of save tasks (ARCHIVE subtasks) running in parallel. There must be two tape devices available for each task. Unless otherwise specified, only one save task is running.

For further information on parallel processing see the "HSMS Vol. 1" manual [1].

WRITE-CHECKPOINTS = <u>*YES</u> / *NO

Defines whether any checkpoints are to be written to the ARCHIVE checkpoint file during processing; these checkpoints permit a request to be restarted following an interruption (state INTERRUPTED).

Unless otherwise specified, the preset value from the archive definition applies.

OPERATOR-INTERACTION = <u>*NOT-ALLOWED</u> / *ALLOWED

Determines whether messages requiring an operator response are to be output at the console (*ALLOWED) or not (*NOT-ALLOWED). If *NOT-ALLOWED applies, HSMS performs default handling (see the description of the PARAM statement in the "ARCHIVE" manual [2]).

TAPE-CONTROL =

Defines the parameters which are relevant for export to tape.

TAPE-CONTROL = <u>*STD</u>

The default values described for the operand apply.

TAPE-CONTROL = *PARAMETERS(...)

You can modify the following operands relevant for export to tape:

BLOCKING-FACTOR = <u>*STD</u> / <integer 2..15 2Kbyte> / *MAX

Blocking factor to be used for writing the save file to tape, specified as the number of 2-Kbyte blocks (PAM pages) written to tape in a single input/output operation. As the higher blocking factor means that the occupancy level of the volume and the tape processing performance improve, values below 15 should not be selected. When the default value *STD is selected, the default values of the ARCHIVE parameters apply (BLOCK-SIZE-TAPE for tapes, BLOCK-SIZE-T-C for magnetic tape cartridges).

*MAX selects the maximum blocking factor possible in the current BS2000 version. Currently this is the value 128.

UNLOAD-TAPE = <u>*NO</u> / *YES

Specifies whether or not tapes are to be unloaded after processing.

PERFORMANCE-ANALYSIS =

Specifies whether a statistics file is to be produced for each ARCHIVE subtask. ARCHIVE writes a new line to this statistics file:

- when it opens a save file ARCHIVE.SAVE.FILE.
- when it closes this save file.
- whenever it begins saving or restoring a new file.
- every 2 seconds while it is saving/restoring.

This gives a detailed overview of the ARCHIVE activities taking place during the save and restore operations.

PERFORMANCE-ANALYSIS = <u>*NO</u>

No statistics file is to be produced.

PERFORMANCE-ANALYSIS = *YES(...)

A statistics file is to be produced for each ARCHIVE subtask.

SEPARATOR = ; / <c-string 1..1>

Character that is inserted between the different fields in the statistics files. This enables programs such as EXCEL or LOTUS to differentiate the different fields. The default value is ";". This corresponds to the EXCEL default setting.

REPORT =

Serves to define whether a report is to be output for this export request and to determine the scope of this report.

REPORT = *SUMMARY

A summary of the results of the export request, including any error messages, is to be output.

REPORT = *FULL

A full report is to be output, including a list of all exported files.

REPORT = *NONE

No report is to be output.

OUTPUT =

Specifies where the report is to be output.

OUTPUT = <u>*PRINTER</u>

The report for this copy request is to be printed.

OUTPUT = *MAIL

The report for this copy request is sent as an email attachment to the address which is entered in the caller's user entry. If it is not possible to send the report by email, it is printed out.

OUTPUT = *LIBRARY-ELEMENT(...)

The report for this copy request is edited and output to the specified PLAM library element (type P). If this is not possible, the report is printed out.

LIBRARY = <filename 1..54 without-gen-vers>

Name of the PLAM library.

ELEMENT = <composed-name 1..64 with-under>

Name of the element. A type P element is created with a version which contains the user ID plus the date and time.

OUTPUT = <filename 1..54 without-gen-vers>

The report for this export request is to be prepared for printing and written to the specified file.

If the file already exists, the following applies:

- if it is a non-empty SAM file, it is continued
- if not, the report is printed.

For nonprivileged callers the report files must be under the user's own user ID. If not, co-ownership is a prerequisite.

COPY-NODE-SAVE-FILE Copy node save file

This statement is used for copying a node save file and the save versions of a BS2000-UFS or node S0 save run from a HSMS archive, either within the same archive or to another HSMS archive. Copying of node save files is restricted to the archive owner and the HSMS administrator.

The user can select individual node files and save versions for copying and exclude save versions whose expiration date has been reached.

The new save file created by copying and the save versions managed in it receive a new time stamp. Exception: when a save version is copied from one backup archive to another, the copy receives the same time stamp as the original.


When copying save versions, the original save date is recorded in the archive directory. It can be interrogated by means of SHOW-ARCHIVE..., SELECT=*SAVE-VERSIONS, INFORMATION=*USER-INFORMATION.

When copying without file selection (SELECT-PATHS=*ALL) in the same archive or to the shadow archive **all** files are copied, regardless of the ID and privilege of the caller. In this case the scope of the report is reduced to REPORT=*SUMMARY.

Implicit deletion of obsolete backups can be set in the archive attribute.

This statement has different formats for nonprivileged users and HSMS administrators. Privileged operands or operand values are highlighted in gray.

Format



(part 1 of 3)



(part 2 of 3)

```
,SAVE-FILE = *NEW(...) / *CONTINUE(...)
  *NEW(...)
    RETENTION-PERIOD = *STD / <integer 0..16383 days> / *FROM-ORIGINAL-SAVE-FILE
  *CONTINUE(...)
       SAVE-FILE-ID = *LATEST / <composed-name 15..15>
,TO-STORAGE = *S2-STORAGE-LEVEL(...)
  *S2-STORAGE-LEVEL(...)
       VOLUMES = *FROM-POOL / *FROM-OPERATOR / list-poss(10): <vsn 1..6>
       ,DEVICE-TYPE = *STD / <device>
       ,LOCATION = *STD / *ANY / <alphanum-name 1..8>
,OPERATION-CONTROL = *STD / *PARAMETERS(...)
  *PARAMETERS(...)
       REQUEST-NAME = *STD / <name 1..8>
       ,REQUEST-DESCRIPTOR = *NONE / <text 1..60>
       ,EXPRESS-REQUEST = *NO / *YES
       ,CONTROL-JV= *NONE / <filename 1..54 without-gen-vers>
       ,WAIT-FOR-COMPLETION = *NO / *YES
       ,PARALLEL-RUNS = *MAXIMUM / <integer 1..16>
       ,OPERATOR-INTERACTION = *STD / *NOT-ALLOWED / *ALLOWED
       ,TAPE-CONTROL = *STD / *PARAMETERS(...)
         *PARAMETERS(...)
              BLOCKING-FACTOR = *STD / <integer 2..15 2Kbyte> / *MAX
              ,UNLOAD-TAPE = *STD / *YES / *NO
       ,PERFORMANCE-ANALYSIS = *NO / *YES(...)
         *YES(...)
           SEPARATOR = ; / <c-string 1..1>
       ,REPORT = *SUMMARY / *FULL / *NONE
       ,OUTPUT = *PRINTER / *MAIL / *LIBRARY-ELEMENT(...) / <filename 1..54 without-gen-vers>
         *LIBRARY-ELEMENT(...)
              LIBRARY = <filename 1..54 without-gen-vers>
              ,ELEMENT = <composed-name 1..64 with-under>
```

(part 3 of 3)

SAVE-FILE-ID =

Save file which is to be copied.

When copying within the same backup archive, only the latest save file can be copied (SAVE-FILE-ID=*LATEST). This serves to ensure that the sequence of the save versions reflects the chronological order of the save runs.

When copying from one backup archive to another, the SFID of the save file copy must be higher than the highest SVID of the target archive.

SAVE-FILE-ID = <u>*LATEST</u>

The most recently created save file of the archive is to be copied.

SAVE-FILE-ID = <composed-name 15..15>

The specified save file is to be copied. The save file ID must be specified in the following format: S.yymmdd.hhmmss

SELECT-SAVE-VERSIONS =

Serves to select individual save versions from the save file.

If copying takes place within the same backup archive, you can only copy the last save version (SELECT-SAVE-VERSIONS=*BY-ATTRIBUTES(SAVE-VERSION-DATE= *LATEST-DATE)). This ensures that the sequence of the save versions corresponds to the save sequence.

SELECT-SAVE-VERSIONS = <u>*ALL</u>

All save versions are to be copied.

SELECT-SAVE-VERSIONS = *BY-ATTRIBUTES(...)

Specification of criteria for selecting save versions:

SAVE-VERSION-NAME =

Specifies the names of save versions which can be copied.

SAVE-VERSION-NAME = <u>*ANY</u>

There are no restrictions on the save versions which can be selected.

SAVE-VERSION-NAME = <name 1..8>

Specifies the name of the save version to be copied.

Nonprivileged users can only select save versions they have created themselves. The save version name specified here is supplemented with the LOGON user ID to define the permitted save versions, or with SYSHSMS to specify HSMS administrator requests.

EXPIRATION-AFTER = <u>*EARLIEST-DATE</u> / <date with compl> / <integer -99999..99999 *days*>

Only save versions whose retention period expires after the date specified are selected. *EARLIEST-DATE means that the expiration date is not used to select save versions.

This operand is meaningful only when copying a save file from a long-term archive that permits a number of save versions ("user requests") with different logical expiration dates per save file.

SAVE-VERSION-DATE =

Restricts the creation date of the save versions which may be copied.

SAVE-VERSION-DATE = <u>*INTERVAL(...)</u>

The save versions which may be copied can be selected by defining the period within which they have to have been created.

The default setting is that all save versions may be copied.

CREATED-BEFORE = <u>*LATEST-DATE</u> / <date with compl> /

<integer -99999..0 *days*>(...)

Only save versions created on or prior to the date specified are selected. An additional time field allows you to make a more precise selection.

TIME = 23:59:59 / <time>

Time specification in the form hh:mm:ss

CREATED-AFTER = <u>*EARLIEST-DATE</u> / <date with compl> / <integer -99999..0 *days*>

Only save versions created on or after the date specified are selected. This operand permits successive duplication of a save file which is continued for a number of days. Each day, only the new save versions are duplicated.

SAVE-VERSION-DATE = *LATEST-DATE

Only the latest save version in the archive (with the specified save version name) is copied.

SAVE-VERSION-DATE = <date with-compl>(...)

The save version from the specified date and time (with the specified save version name) is copied.

A two-digit year number yy is changed to 20yy if $yy \le 59$. It is changed to 19yy if yy > 59.

TIME = 23:59:59 / <time>

Time specification in the form hh:mm:ss

ORIGINAL-DATE =

This operand only applies to save versions from a migration archive or long-term archive. It specifies the save version to be copied by indicating the date of the original migration or archival. Details of the original date are maintained in the copy. With the original save the original date is the same as the date of the save version.

ORIGINAL-DATE = <u>*INTERVAL(...)</u>

The save versions which may be copied can be selected by defining a period in which their original dates must lie.

The default setting is that all save versions may be copied.

BEFORE = <u>*LATEST-DATE</u> / <date with compl> / <integer -99999..0 days>

Only save versions whose original date coincides with or precedes the date specified are selected.

AFTER = <u>*EARLIEST-DATE</u> / <date with compl> / <integer -99999..0 *days*> Only save versions whose original date coincides with or succeeds the date specified are selected.

ORIGINAL-DATE = <date with-compl>(...)

The save version whose original date matches the date and time specified is copied. A two-digit year number yy is changed to 20yy if $yy \le 59$. It is changed to 19yy if yy > 59.

TIME = 23:59:59 / <time>

Time specification in the form hh:mm:ss

SELECT-PATHS =

Serves to specify the node files to be copied from the save file. The file selection made here applies to all save versions of the save file that are to be copied.

SELECT-PATHS = <u>*ALL</u>

All node files are to be copied.

SELECT-PATHS = *SELECTED

The path names of the node files to be copied are to be taken from a list that was compiled within the same HSMS run by means of the HSMS statement SELECT-NODE-FILES.

SELECT-FILES = *FROM-FILE(...)

The path names of the node files to be copied are to be taken from a file. The nonprivileged caller must be owner or co-owner of this file. This list file must be a SAM file with variable-length records containing one path name per record.

LIST-FILE-NAME = <filename 1..54 without-gen-vers>

Path name of the list file.

SELECT-PATHS = *FROM-LIBRARY-ELEMENT(...)

The path names of the node files which are to be copied are taken from a PLAM library element (type S). The library element consists of records of variable length and contains one path name per record.

LIBRARY = <filename 1..54 without-gen-vers>

Name of the PLAM library.

ELEMENT = <composed-name 1..64 with-under>

Name of the type-S element. The element of the highest existing version is used.

SELECT-PATHS = *PATH-NAME(...)

The path name of the node file to be copied is specified directly.

PATH = <posix-pathname 1..1023 with-wild>

Path name of the node file.

NODE-ID =

This operand is only available to the HSMS administrator. Physical location of the node file to be copied.

NODE-ID = <u>*BS2000-UFS</u>

The node file resides on the local BS2000-UFS.

NODE-ID = *ALL

The local BS2000-UFS and all existing node S0s are searched for the node file.

NODE-ID = <posix-filename 1..48 with-wild>

Name of the node S0 on which the node file resides. The node S0 which is defined with //MODIFY-NODE-PARAMETERS is mounted under the directory /HSMS/<node-id> in POSIX, and access takes place via NFS.

EXCEPT-PATHS =

Serves to specify node files that are to be excluded from copying. The selection specified here applies to all save versions of the save file that are to be copied.

EXCEPT-PATHS = <u>*NONE</u>

No node files are to be excluded from copying.

EXCEPT-PATHS = *FROM-FILE(...)

The path names of the node files to be excluded from copying are to be taken from a file. The nonprivileged caller must be owner or co-owner of this file. This list file must be a SAM file with variable-length records containing one path name per record.

LIST-FILE-NAME = <filename 1..54 without-gen-vers>

Path name of the list file.

EXCEPT-PATHS = *FROM-LIBRARY-ELEMENT(...)

The path names of the files which are not to be copied are taken from a PLAM library element (type S). The library element consists of records of variable length and contains one path name per record.

LIBRARY = <filename 1..54 without-gen-vers>

Name of the PLAM library.

ELEMENT = <composed-name 1..64 with-under>

Name of the type-S element. The element of the highest existing version is used.

EXCEPT-PATHS = *PATH-NAME(...)

The path name of the node file to be excluded from copying is specified directly.

PATH = <posix-pathname 1..1023 with-wild>

Path name of the node file.

NODE-ID =

This operand is only available to the HSMS administrator. Physical location of the node file to be excluded from copying.

NODE-ID = <u>*BS2000-UFS</u>

The node file resides on the local BS2000-UFS.

NODE-ID = *ALL

The local BS2000-UFS and all existing node S0s are searched for the node file.

NODE-ID = <posix-filename 1..48 with-wild>

Name of the node S0 on which the node file resides. The node S0 which is defined with //MODIFY-NODE-PARAMETERS is mounted under the directory /HSMS/<node-id> in POSIX, and access takes place via NFS.

SELECTION-BOUNDARY =

Defines which part of the node file tree is used for file name expansion.

SELECTION-BOUNDARY = <u>*ALL-FILE-SYSTEMS</u>

All node files and directories specified with the PATH-NAMES operand will be processed. Any node files and directories subordinated to a directory to be processed will be included in the selection.

Node files and directories will be selected from all levels of the file tree.

SELECTION-BOUNDARY = *SPECIFIED-PATHS

All node files and directories specified with the PATH-NAMES operand will be processed. For directories, only their inodes will be included. Any node files and directories subordinated to a directory to be processed will be ignored.

NEW-PATH-NAMES =

This operand is only available to the HSMS administrator.

The HSMS administrator can copy the node files under another node S0. When renaming in node backup archives you must bear in mind that when renaming incremental backups it is also necessary to rename the underlying full backups to ensure that the incremental backup procedure functions correctly when implementing a restore.

NEW-PATH-NAMES = <u>*SAME</u>

The node files are copied using the original node S0.

NEW-PATH-NAMES = *BY-RULE(...)

Node files are renamed using a standard rule.

NEW-NODE-ID = <u>*SAME</u> / *BS2000-UFS / <posix-filename 1..48 without-wild>

You can copy the node files under another node S0.

Unless otherwise specified node files are copied to their original node S0. The explicit specification of a new node S0 is only possible if the original node S0 was specified in thee SELECT-PATHS operand (specification not equal to *ALL or *PATH-NAME(...,NODE-ID=*ALL).

ARCHIVE-NAME = <filename 1..22 without-cat-gen-vers>(...)

Name of the archive from which the save file is to be copied. The specified archive must already exist. In the event of a nonprivileged call, the caller must be an owner or, via the directory, co-owner of the archive, or the archive must provide access for all users (USER-ACCESS=*ALL-USERS, ACCESS=*READ).

If the archive directory is protected by a password, this password must be entered by means of the ADD-PASSWORD command prior to statement entry. This also applies to HSMS administrators.

ENVIRONMENT =

HSMS environment in which the original archive is defined.

ENVIRONMENT = <u>*NODE-STD</u>

The environment is derived from either:

- the operand SELECT-PATHS=*PATH-NAME(NODE-ID) or
- the list of node IDs which are referenced in the file in the operand SELECT-PATHS=*FROM-FILE(LIST-FILE-NAME) or in the library element of the operand PATH-NAMES=*FROM-LIBRARY-ELEMENT(LIBRARY, ELEMENT).

For a workstation, this is the environment in which the HSMS statement MODIFY-NODE-PARAMETERS is performed.

For a privileged user under BS2000-UFS, it is the SINGLE-FEATURE environment; for a nonprivileged user *NODE-STD assumes the value of the environment in which the home directory of the user is defined.

If the affected node files are located in different environments the statement is rejected with message HSM0530.

ENVIRONMENT = *SINGLE-FEATURE

This archive is valid in the SF environment.

ENVIRONMENT = *SYSTEM-MANAGED(...)

This statement is valid in the specified SM pubset environment.

CATALOG-ID = <cat-id>

The catalog ID of the SM pubset for which the statement is valid.

TO-ARCHIVE-NAME =

Determines the archive to which the save file is to be copied.

TO-ARCHIVE-NAME = <u>*SAME</u>

The save file is copied to the archive specified in the ARCHIVE-NAME operand.

TO-ARCHIVE-NAME = <filename 1..22 without-cat-gen-vers>(...)

The save file is copied to the archive specified. The specified archive must already exist. In the event of a nonprivileged call, the caller must be an owner, via the directory, co-owner of the archive, or the archive must provide access for all users (USER-ACCESS=*ALL-USERS, ACCESS=*READ).

ENVIRONMENT =

HSMS environment in which the destination archive is defined.

ENVIRONMENT = <u>*SAME</u>

The archive is defined in the same environment as the original archive.

ENVIRONMENT = *SINGLE-FEATURE

The archive is defined in the SF environment.

ENVIRONMENT = *SYSTEM-MANAGED(...)

The archive is defined in the specified SM pubset environment.

CATALOG-ID = <cat-id>

Catalog ID of the SM pubset environment.

SAVE-FILE =

Defines the save file to which the save file copy is to be written.

SAVE-FILE = <u>*NEW(</u>...)

The copy of the save file is to be written to a new save file. The following attributes of this save file can be defined here:

RETENTION-PERIOD = <u>*STD</u> / <integer 0..16383 *days*> / *FROM-ORIGINAL-SAVE-FILE

(Physical) retention period in days. During this period, neither the save file nor the save volume may be modified or deleted.

Unless otherwise specified, the preset value from the archive definition applies.

RETENTION-PERIOD = *FROM-ORIGINAL-SAVE-FILE

The new save file is assigned the retention period of the original save file.

SAVE-FILE = *CONTINUE(...)

The specified save file is to be continued.

If copying is performed within the same archive, input and output save file must not be identical.

SAVE-FILE-ID = <u>*LATEST</u>

The most recently created save file for this archive is to be continued.

SAVE-FILE-ID = <composed-name 15..15>

The specified save file is to be continued. The save file ID must be specified in the following format: S.yymmdd.hhmmss

TO-STORAGE =

Defines the storage level to which the save file is to be copied.

Save files from long-term and migration archives must be copied to S2. Save files from backup archives may be copied to S2, S1 and to private disk.

TO-STORAGE = <u>*S2-STORAGE-LEVEL(...</u>)

The save file is to be copied to storage level S2. The volumes to be used can be specified. If more than one volume is specified, all volumes must be of the same device type.

VOLUMES = <u>*FROM-POOL</u>

The volumes are to be taken from the volume pool of the specified archive, i.e. the pool of the directory or the associated MAREN pool.

VOLUMES = *FROM-OPERATOR

The volumes are to be allocated by the operator on request.

VOLUMES = list-poss(10): <vsn 1..6>

List of volume serial numbers, which will be requested in the specified order.

DEVICE-TYPE = <u>*STD</u> / <device>

Device type of the requested volumes. The device type must belong to the class "TAPE". Only device types known in the system are accepted. In interactive mode, DEVICE-TYPE=? calls up a list of the available device types.

Unless otherwise specified, the preset value from the archive definition applies (S2-DEVICE-TYPE operand).

LOCATION = <u>*STD</u> / *ANY / <alphanum-name 1..8>

Location used for requesting volumes. This location must be known to MAREN. If the location manager is in use, the location should be properly defined in MARENLM. Otherwise MAREN ignores the specified value.

If MAREN is not in use, you must specify for LOCATION the value *ANY, or *STD if *ANY is the default location of the archive.

LOCATION = <u>*STD</u>

The default location of the archive is used.

LOCATION = *ANY

No location is to be used.

OPERATION-CONTROL =

Enables the user to define certain parameters which are relevant for the execution of the copy run.

OPERATION-CONTROL = <u>*STD</u>

The default values of the operands described below apply.

OPERATION-CONTROL = *PARAMETERS(...)

The operands controlling the copy run can be modified as follows:

REQUEST-NAME = <u>*STD</u> / <name 1..8>

Request name that can be used in the HSMS request management statements (DELETE-REQUESTS, RESTART-REQUESTS and SHOW-REQUESTS) to refer to this request. The name is extended internally by a prefix derived from the user ID (or SYSHSMS for the HSMS administrator) and a suffix in the form of a time stamp. Unless otherwise specified, the request name is formed by the short code "CNF#" and the TSN of the calling user task yyyy as follows: CNF#yyyy.

REQUEST-DESCRIPTOR = <u>*NONE</u> / <text 1..60>

It is possible to enter any text that describes the request in more detail. This text is displayed at the operator console when the request is started. The text can be output using the HSMS statement SHOW-REQUESTS.

EXPRESS-REQUEST = <u>*NO</u> / *YES

This operand is only available to the HSMS administrator. Determines whether tape access is to take place during the sessions defined for express requests.

CONTROL-JV = <u>*NONE</u> / <filename 1..54 without-gen-vers>

Specifies the name of a job variable that HSMS supplies with various values corresponding to important actions performed by HSMS/ARCHIVE.

The nonprivileged caller must be owner or co-owner of this job variable. The user issuing the request can query the job variable to obtain an overview of the current processing status. How to use the job variable is described in detail in the "HSMS Vol. 1" manual [1] in the section "Job variable for request monitoring".

WAIT-FOR-COMPLETION = <u>*NO</u> / *YES

Specifies whether the user wishes to wait until processing of his or her request has been completed (synchronous processing) or whether control is to be returned to the user after the validity of the HSMS statement has been checked (asynchronous processing). The maximum wait times for batch tasks and interactive tasks are different and are determined by preset global HSMS parameters.

Interactive tasks are permitted to carry out synchronous statement processing during tape sessions only.

PARALLEL-RUNS = <u>*MAXIMUM</u> / <integer 1..16>

This operand is only significant if you are working at storage level S2. It specifies the number of save tasks (ARCHIVE subtasks) running in parallel.

There must be two tape devices available for each task.

The default value (*MAXIMUM) implies that the value specified when creating the save file to be copied applies.

For further information on parallel processing, see the "HSMS Vol. 1" manual [1].

OPERATOR-INTERACTION = <u>*STD</u> / *NOT-ALLOWED / *ALLOWED

Determines whether messages requiring an operator response are to be output at the console (*ALLOWED) or not (*NOT-ALLOWED). If *NOT-ALLOWED applies, HSMS performs default handling (see the description of the PARAM statement in the "ARCHIVE" manual [2]).

Unless otherwise specified, the default value from the archive definition applies.

TAPE-CONTROL =

Defines the parameters which are relevant for copying to tape.

TAPE-CONTROL = <u>*STD</u>

The preset values from the definition of the archive within which copying is to take place apply.

TAPE-CONTROL = *PARAMETERS(...)

The following operands for copying to tape can be modified:

BLOCKING-FACTOR = <u>*STD</u> / <integer 2..15 2Kbyte> / *MAX

Blocking factor to be used for writing the save file to tape, specified as the number of 2-Kbyte blocks (PAM pages) written to tape in a single input/ output operation. As the higher blocking factor means that the occupancy level of the volume and the tape processing performance improve, values below 15 should not be selected. The default value *STD selects the blocking factor from the archive definition. If this also contains the default value, the default values of the ARCHIVE parameters apply (BLOCK-SIZE-TAPE for tapes, BLOCK-SIZE-T-C for magnetic tape cartridges).

*MAX selects the maximum blocking factor possible in the current BS2000 version. Currently this is the value 128.

UNLOAD-TAPE = <u>*STD</u> / *YES / *NO

Specifies whether or not tapes are to be unloaded after processing. This applies to both input and output tapes. The default value is taken from the archive definition of the target archive.

It is possible that HSMS will ignore the value of this operand in order to avoid irrational tape processing, for example to avoid unloading a tape several times while rewinding it.

PERFORMANCE-ANALYSIS =

Specifies whether a statistics file is to be produced for each ARCHIVE subtask. ARCHIVE writes a new line to this statistics file:

- when it opens a save file ARCHIVE.SAVE.FILE.
- when it closes this save file.
- whenever it begins saving or restoring a new file.
- every 2 seconds while it is saving/restoring.

This gives a detailed overview of the ARCHIVE activities taking place during the save and restore operations.

PERFORMANCE-ANALYSIS = <u>*NO</u>

No statistics file is to be produced.

PERFORMANCE-ANALYSIS = *YES(...)

A statistics file is to be produced for each ARCHIVE subtask.

SEPARATOR = ; / <c-string 1..1>

Character that is inserted between the different fields in the statistics files. This enables programs such as EXCEL or LOTUS to differentiate the different fields. The default value is ";". This corresponds to the EXCEL default setting.

REPORT =

Serves to define whether a report is to be output for this copy request and to determine the scope of this report.

REPORT = <u>*SUMMARY</u>

A summary of the results of the copy request, including any error messages, is to be output.

REPORT = *FULL

A full report is to be output, including a list of all files cataloged but not saved because they have not been modified since the last save run. When copying without file specification in the same archive or to the shadow archive, the specification is converted to REPORT=*SUMMARY.

REPORT = *NONE

No report is to be output.

OUTPUT =

Specifies where the report is to be output.

OUTPUT = <u>*PRINTER</u>

The report for this copy request is to be printed.

OUTPUT = *MAIL

The report for this copy request is sent as an email attachment to the address which is entered in the caller's user entry. If it is not possible to send the report by email, it is printed out.

OUTPUT = *LIBRARY-ELEMENT(...)

The report for this copy request is edited and output to the specified PLAM library element (type P). If this is not possible, the report is printed out.

LIBRARY = <filename 1..54 without-gen-vers>

Name of the PLAM library.

ELEMENT = <composed-name 1..64 with-under>

Name of the element. A type P element is created with a version which contains the user ID plus the date and time.

OUTPUT = <filename 1..54 without-gen-vers>

The report for this copy request is to be edited and written to the specified file. If the file already exists, the following applies:

- if it is a non-empty SAM file, it is continued
- If not, the report is printed.

For nonprivileged callers the report files must be under the user's own user ID. If not, co-ownership is a prerequisite.

In an SM pubset environment the environment catalog ID is added to the file names if there is no catalog ID specified in the report file name.

Example

The HSMS administrator copies the last save version of a node backup archive containing node files to storage level S2.

//COPY-NODE-SAVE-FILE ARCHIVE-NAME=NODE.BACKUP, // SELECT-SAVE-VERSIONS=*BY-ATTRIBUTES(SAVE-VERSION-DATE=*DATE)

- If copying takes place within a backup archive, only the last save version can be copied.
- All node files in the latest save file of the archive NODE.BACKUP are copied to a new save file on storage level S2. Backup takes place to volumes from the archive's volume pool.
- A comprehensive report is printed out.

COPY-SAVE-FILE Copy save file

This statement is used for copying a save file and the save versions of a predefined HSMS archive either within the same archive or to another archive. The user can select individual files and save versions for copying and exclude save versions whose expiration date has been reached.

The new save file created by copying and the save versions managed in it receive a new time stamp, except in the following cases: The time stamp remains unchanged if

 copying is performed from an original archive to an assigned shadow archive or vice versa.

• copying is performed from any type of archive to a backup archive (except when copying takes place within a backup archive).

When copying into a migration archive, only a single save version is created in the destination save file, even if the original save file contains multiple save versions. As a result, the size of the directory file which is assigned to the migration archive is reduced, as is the subsequent processing time.

When copying within a migration archive, the copy becomes the current carrier of the migrated data (implicit EXCHANGE function). When copying from one migration archive to another, or from a long-term archive to a migration archive, no implicit EXCHANGE takes place.

When copying incremental backups within a backup archive, the CNS entries are also copied to the new save file. The result is that a RESTORE FILES statement with SAVE-VERSIONS=*LATEST ... produces the same result on the destination archive as on the original archive.

When copying a save version, the time the original save version was created is recorded in its entry in the archive directory. It can be interrogated by means of //SHOW-ARCHIVE..., SELECT=*SAVE-VERSIONS, INFORMATION=*USER-INFORMATION.

When copying without file selection and renaming in the same archive or to the shadow archive **all** files are copied, regardless of the ID and privilege of the caller. In this case the scope of the report is reduced to REPORT=*SUMMARY. Otherwise a nonprivileged caller can only copy their own files or files of a foreign ID if co-ownership exists.

If the backup archive to which the save file to be copied belongs permits more than one save version per save file (SAVE-FILE-STRUCTURE=*SEVERAL-SVID), the save file copy can be created within the same backup archive. Here only the last save version of the original save file can be copied. This save version must be specified completely in the SAVE-VERSION-DATE with date and time and it must be stored in a new save file.

If copying is from a backup or long-term archive to the assigned shadow archive or from a shadow archive to the associated backup or long-term archive, two cases can be distinguished:

- The SFID of the copied save file is not present in the target archive. In this case a new save file is created in the target archive with the same SFID as that of the copied save file in order to accommodate the duplicated save versions. All duplicated save versions have the same SVID in the target archive as in the original archive.
- An existing save file is to be continued in the target archive; this is only permitted for save files which can contain several save versions (SAVE-FILE-STRUCTURE=*SEVERAL-SVID).

In this case, the SFID of the output save file must be the same as the SFID of the input save file. In addition, all duplicated save versions must be more recent than all the save versions already contained in the output save file.

The COPY-SAVE-FILE requests are entered in the request file of the destination environment. To output the COPY-SAVE-FILE requests, users assigned to another environment must explicitly specify this environment when they issue a SHOW-REQUEST statement.

Implicit deletion of obsolete backups can be set in the archive attribute.

This statement has different formats for nonprivileged users and HSMS administrators. Privileged operands or operand values are highlighted in gray.

Format



(part 1 of 4)

```
,EXCEPT-FILES = *NONE / *FROM-FILE(...) / *FROM-LIBRARY-ELEMENT(...) /
                 list-poss(20): <filename 1..80 without-vers with-wild> / <partial-filename 2..79 with-wild>
  *FROM-FILE(...)
       LIST-FILE-NAME = <filename 1..54 without-gen-vers>
  *FROM-LIBRARY-ELEMENT(...)
        LIBRARY = <filename 1..54 without-gen-vers>
       ,ELEMENT = <composed-name 1..64 with-under>
.NEW-FILE-NAMES = *BY-RULE(...) / *SAME
  *BY-RULE(...)
        NEW-CATALOG-ID = *STD / <cat-id>
       ,NEW-USER-ID = *SAME / <name 1..8>
       ,PREFIX = *NONE / <filename 1..8 without-cat-user-gen-vers>
       .SUFFIX = *NONE / <composed-name 1..8>
,MIGRATION-STATE = *ANY / *MIGRATED-FILE
.SELECT-JV = *ALL / *NONE / *FROM-FILE(...) / *FROM-LIBRARY-ELEMENT(...) /
             list-poss(20): <filename 1..80 without-gen-vers with-wild> / <partial-filename 2..79 with-wild>
  *FROM-FILE(...)
        LIST-FILE-NAME = <filename 1..54 without-gen-vers>
  *FROM-LIBRARY-ELEMENT(...)
        LIBRARY = <filename 1..54 without-gen-vers>
       ,ELEMENT = <composed-name 1..64 with-under>
,EXCEPT-JV = *NONE / *FROM-FILE(...) / *FROM-LIBRARY-ELEMENT(...) /
             list-poss(20): <filename 1..80 without-gen-vers with-wild> / <partial-filename 2..79 with-wild>
  *FROM-FILE(...)
       LIST-FILE-NAME = <filename 1..54 without-gen-vers>
  *FROM-LIBRARY-ELEMENT(...)
        LIBRARY = <filename 1..54 without-gen-vers>
       .ELEMENT = <composed-name 1..64 with-under>
,NEW-JV-NAMES = *BY-RULE(...) / *SAME
  *BY-RULE(...)
        NEW-CATALOG-ID = *STD / <cat-id>
       ,NEW-USER-ID = *SAME / <name 1..8>
       ,PREFIX = *NONE / <filename 1..8 without-cat-user-gen-vers>
       ,SUFFIX = *NONE / <composed-name 1..8>
```

,**ARCHIVE-NAME =** <filename 1..22 without-cat-gen-vers>(...) <filename 1..22 without-cat-gen-vers>(...) ENVIRONMENT = *STD / *SINGLE-FEATURE / *SYSTEM-MANAGED(...) *SYSTEM-MANAGED(...) CATALOG-ID = <cat-id> ,TO-ARCHIVE-NAME = *SAME / <filename 1..22 without-cat-gen-vers> (...) <filename 1..22 without-cat-gen-vers>(... ENVIRONMENT = *SAME / *STD / *SINGLE-FEATURE / *SYSTEM-MANAGED(...) *SYSTEM-MANAGED(...) CATALOG-ID = <cat-id> ,SAVE-DIRECTORY = *NO / *YES ,DEVICE-TYPE = *STD / <c-string 1..8> ,SAVE-FILE = *NEW(...) / *CONTINUE(...) *NEW(...) RETENTION-PERIOD = *STD / <integer 0..16383 days> / *FROM-ORIGINAL-SAVE-FILE ,USER-ACCESS = *OWNER-ONLY / *ALL-USERS *CONTINUE(...) SAVE-FILE-ID = *LATEST / <composed-name 15..15> .TO-STORAGE = *S2-STORAGE-LEVEL(...) / *S1-STORAGE-LEVEL / *PRIVATE-DISK(...) / *PUBLIC-DISK(...) / *NET-STORAGE(...) *S2-STORAGE-LEVEL(...) VOLUMES = *FROM-POOL / *FROM-OPERATOR / list-poss(10): <vsn 1..6> ,DEVICE-TYPE = *STD / <device> ,LOCATION = *STD / *ANY / <alphanum-name 1..8> *PRIVATE-DISK(...) VOLUMES = list-poss(150): <vsn 1..6> ,DEVICE-TYPE = STDDISK / <device> *PUBLIC-DISK(...) PUBSET-ID = <cat-id> *NET-STORAGE(...) VOLUMES = list-poss(16): <vsn 1..6>

(part 3 of 4)

```
,OPERATION-CONTROL = *STD / *PARAMETERS(...)
  *PARAMETERS(...)
       REQUEST-NAME = *STD / <name 1..8>
       ,REQUEST-DESCRIPTOR = *NONE / <text 1..60>
      ,EXPRESS-REQUEST = *NO / *YES
       ,CONTROL-JV= *NONE / <filename 1..54 without-gen-vers>
      ,WAIT-FOR-COMPLETION = *NO / *YES
      ,PARALLEL-RUNS = *MAXIMUM / <integer 1..16>
      WRITE-CHECKPOINTS = *STD / *YES / *NO
      , OPERATOR-INTERACTION = *STD / *NOT-ALLOWED / *ALLOWED
       ,TAPE-CONTROL = *STD / *PARAMETERS(...)
         *PARAMETERS(...)
              BLOCKING-FACTOR = *STD / <integer 2..15 2Kbyte> / *MAX
             ,UNLOAD-TAPE = *STD / *YES / *NO
       ,DISK-CONTROL = *STD / *PARAMETERS(...)
         *PARAMETERS(...)
              PRIMARY-ALLOCATION = *STD / <integer 36..50331645 2Kbyte>
              ,SECONDARY-ALLOCATION = *STD / <integer 0..32767 2Kbyte>
              ,WRITE-CHECK = *STD / *YES / *NO
              ,DESTROY-BY-DELETE = *STD / *YES / *NO
       ,PERFORMANCE-ANALYSIS = *NO / *YES(...)
         *YES(...)
             SEPARATOR = ; / <c-string 1..1>
       ,REPORT = *SUMMARY / *FULL / *NONE
       ,OUTPUT = *PRINTER / *MAIL / *LIBRARY-ELEMENT(...) / <filename 1..54 without-gen-vers>
         *LIBRARY-ELEMENT(...)
              LIBRARY = <filename 1..54 without-gen-vers>
              ,ELEMENT = <composed-name 1..64 with-under>
```

(part 4 of 4)

SAVE-FILE-ID =

Save file which is to be copied.

Only the latest save file in a backup archive can be copied within that archive (SAVE-FILE-ID=*LATEST). This serves to ensure that the sequence of the save versions reflects the chronological order of the save runs.

When copying from any type of archive to a backup archive, the SFID of the save file copy must be higher than the highest SVID of the target archive (in order to keep the backup consistent).

When copying between a backup archive and the assigned shadow archive, the SFID of the copied save file does not need to be the latest SFID of one of the two archives. The copying is rejected if the target archive already contains a save file with the same SFID, unless the output save file is to be continued.

SAVE-FILE-ID = <u>*LATEST</u>

The most recently created save file of the archive is to be copied.

SAVE-FILE-ID = <composed-name 15..15>

The specified save file is to be copied. The save file ID must be specified in the following format: S.yymmdd.hhmmss

SELECT-SAVE-VERSIONS =

Serves to select individual save versions from the save file.

SELECT-SAVE-VERSIONS = <u>*ALL</u>

All save versions are to be copied.

SELECT-SAVE-VERSIONS = *BY-ATTRIBUTES(...)

Specification of criteria for selecting save versions:

SAVE-VERSION-NAME =

Specifies the names of the save versions to be copied.

SAVE-VERSION-NAME = <u>*ANY</u>

There are no restrictions on the save versions which can be selected.

SAVE-VERSION-NAME = <name 1..8>

Specifies the name of the save version to be copied.

Users can only select save versions they have created themselves. The save version name specified here is supplemented with the LOGON user ID to define the permitted save versions, or with SYSHSMS to specify HSMS administrator requests.

EXPIRATION-AFTER = *EARLIEST-DATE / <date with compl> / <integer -99999..99999 days>

Only save versions whose retention period expires after the date specified are selected. *EARLIEST-DATE means that the expiration date is not used to select save versions.

This operand should only be used when copying a long-term archive's save file which might possibly contain a number of save versions ("user requests") with different logical expiration dates.

SAVE-VERSION-DATE =

Restricts the creation date of the save versions which may be copied.

SAVE-VERSION-DATE = <u>*INTERVAL(...)</u>

The save versions which may be copied can be selected by defining the period within which they have to have been created.

Unless otherwise specified, all save versions may be copied.

CREATED-BEFORE = <u>*LATEST-DATE</u> / <date with-compl>(...) /

<integer -99999..0 *days*>(...)

Only save versions created on or prior to the date specified are selected. An additional time field allows you to specify a more precise selection.

CREATED-BEFORE = <date with-compl>(...)

Date as absolute specification.

TIME = 23:59:59 / <time>

Time specification in the form hh:mm:ss

CREATED-BEFORE = <integer -99999..0 days>(...)

Date as relative specification with regard to the current date.

TIME = 23:59:59 / <time>

Time specification in the form hh:mm:ss

CREATED-AFTER = <u>*EARLIEST-DATE</u> / <date with compl> / <integer -99999..0 *days*>

Only save versions created on or after the date specified are selected. This operand permits successive duplication of a save file which is continued for a number of days. Each day, only the new save versions are duplicated.

SAVE-VERSION-DATE = *LATEST-DATE

Only the latest save version in the archive (with the specified save version name) is copied.

SAVE-VERSION-DATE = <date with-compl>(...)

The save version from the specified date and time (with the specified save version name) is copied.

A two-digit year number yy is changed to 20yy if $yy \le 59$. It is changed to 19yy if yy > 59.

TIME = 23:59:59 / <time>

Time specification in the form hh:mm:ss

ORIGINAL-DATE =

This operand only applies to save versions from a migration archive or long-term archive being copied into a long-term archive. It specifies the save version to be copied by indicating the date of the original migration or archival. Details of the original date are maintained in the copy. In the original backup the original date is the same as the date of the save version.

ORIGINAL-DATE = <u>*INTERVAL(...)</u>

The save versions which may be copied can be selected by defining a period in which their original dates must lie.

Unless otherwise specified, all save versions may be copied.

BEFORE = <u>*LATEST-DATE</u> / <date with compl> / <integer -99999..0 days>

Only save versions whose original date coincides with or precedes the date specified are selected.

AFTER = <u>*EARLIEST-DATE</u> / <date with compl> / <integer -99999..0 days>

Only save versions whose original date coincides with or succeeds the date specified are selected.

ORIGINAL-DATE = <date with-compl>(...)

The save version whose original date matches the date and time specified is copied. A two-digit year number yy is changed to 20yy if $yy \le 59$. It is changed to 19yy if yy > 59.

TIME = 23:59:59 / <time>

Time specification in the form hh:mm:ss

SELECT-FILES =

Serves to specify the files to be copied from the save file. The file selection made here applies to all save versions of the save file that are to be copied.

The selection can be further restricted by means of the EXCEPT-FILES operand. In BS2000 migration archives, the selection can be further restricted by means of the MIGRATION-STATE operand.

When copying without file selection and renaming in the same archive or to the shadow archive all files (also from foreign IDs) are copied, also for nonprivileged callers. Otherwise nonprivileged callers can only copy their own files or - from explicitly specified foreign IDs - files of which they are co-owners.

SELECT-FILES = <u>*ALL</u>

All files are to be copied.

SELECT-FILES = *NONE

No files are copied.

SELECT-FILES = *SELECTED

The path names of the files to be copied are to be taken from a list that was compiled within the same HSMS run by means of the HSMS statement SELECT-FILE-NAMES.

SELECT-FILES = *FROM-FILE(...)

The path names of the files to be copied are to be taken from a file. The nonprivileged caller must be owner or co-owner of this file. This list file must be a SAM file with variable-length records containing one path name per record. Either BS2000 files or node files may be specified in any one list file, but not both types.

LIST-FILE-NAME = <filename 1..54 without-gen-vers>

Path name of the list file.

SELECT-NAMES = *FROM-LIBRARY-ELEMENT(...)

The path names of the files which are to be copied are taken from a PLAM library element (type S). The library element consists of records of variable length and contains one path name per record. Only upper-case letters may be used.

LIBRARY = <filename 1..54 without-gen-vers>

Name of the PLAM library.

ELEMENT = <composed-name 1..64 with-under>

Name of the type-S element. The element of the highest existing version is used.

SELECT-FILES = list-poss(20): <filename 1..80 without-vers-with-wild> / <partial-filename 2..79 with-wild>

This option is restricted to BS2000 files.

The path names of the files to be copied are specified directly. A list of up to 20 names may be specified.

The file names may be specified as fully or partially qualified names, with or without a catalog/user ID. If required, the file name is extended by the user ID of the request and the catalog ID which is either taken from the specified environment or from the default catalog ID of the user ID.

The files can alternatively be selected using wildcards. Note, however, that only the HSMS administrator may use wildcards for user ID specification. The wildcards are replaced in accordance with the file names listed in the archive directory.

EXCEPT-FILES =

Serves to specify files that are to be excluded from copying. The selection specified here applies to all save versions of the save file that are to be copied. In migration archives, the selection can be further restricted by means of the MIGRATION-STATE operand.

If a shadow archive is used for an input or output, you cannot change the contents of the save version. In this case you can only specify the operand value *NONE for EXCEPT-FILES.

EXCEPT-FILES = <u>*NONE</u>

No files are to be excluded from copying.

EXCEPT-FILES = *FROM-FILE(...)

The path names of the files to be excluded from copying are to be taken from a file. The nonprivileged caller must be owner or co-owner of this file. This list file must be a SAM file with variable-length records containing one path name per record. The list file can be created, for instance, by means of the BS2000 command SHOW-FILE-ATTRIBUTES.

LIST-FILE-NAME = <filename 1..54 without-gen-vers>

Path name of the list file.

EXCEPT-FILE-NAMES = *FROM-LIBRARY-ELEMENT(...)

The path names of the files which are not to be copied are taken from a PLAM library element (type S). The library element consists of records of variable length and contains one path name per record. Only upper-case letters may be used.

LIBRARY = <filename 1..54 without-gen-vers>

Name of the PLAM library.

ELEMENT = <composed-name 1..64 with-under>

Name of the type-S element. The element of the highest existing version is used.

EXCEPT-FILES = list-poss(20): <filename 1..80 without-vers-with-wild> / <partial-filename 2..79 with-wild>

This option is restricted to BS2000 files.

The path names of the files to be excluded from copying are specified directly. A list of up to 20 names may be specified.

The first character of the file names must not be a hyphen. The file names may be specified as fully or partially qualified names, with or without a catalog/user ID. If required, the file name is extended by the user ID of the request and the catalog ID which is either taken from the specified environment or from the default catalog ID of the user ID.

The files can alternatively be selected using wildcards. Note, however, that only the HSMS administrator may use wildcards for user ID specification because only the HSMS administrator is allowed to specify other user IDs. Wildcards are replaced using the file names contained in the archive directory.

NEW-FILE-NAMES =

The files can be renamed while the save files are being copied. The user must ensure that the new path name complies with the BS2000 conventions. It must not be longer than 54 characters in total, i.e. the file name without user and catalog ID should only be 38 characters (because of the extension of the catalog ID). The new file name is made up as follows:

:<cat-id>:\$<user-id>.old-filename-without-cat-user.<suffix>

When renaming in backup archives, you must ensure that renaming of incremental backups also necessitates the renaming of the underlying full backups so that the incremental backup procedure functions correctly for restore. A renamed full backup can be produced with //BACKUP-FILES. ...,NEW-FILE-NAMES=...,FROM=*LATEST-BACKUPS-OR-S0.

If a shadow archive is used for an input or output, you cannot change the contents of the save version. In this case you can only specify the operand value *SAME.

NEW-FILE-NAMES = <u>*BY-RULE(...)</u>

The files are to be copied in accordance with a uniform rule.

NEW-CATALOG-ID = <u>*STD</u> / <cat-id>

Copies the files to another catalog ID. The catalog ID must be specified without colons. The user ID must be entered in this catalog.

To keep the contents of the backup and migration archive consistent, the new catalog ID must agree with the destination environment. Depending on the original and destination environment, *STD is set to a value which takes the above rule into account. For more detailed information, please refer to the end of the operand description of this statement.

NEW-USER-ID = <u>*SAME</u> / <name 1..8>

This operand is only available to the HSMS administrator.

Copies the files to another user ID. The user ID must be specified without a leading \$ character.

The files are copied under the original user ID by default.

PREFIX = <u>*NONE</u> / <filename 1..8 without-cat-user-gen-vers>

A prefix of up to 8 characters can be added to the file name. It is automatically separated from the file name by a period (partial qualification). Only characters that are also allowed in a file name are permitted.

Unless otherwise specified, files are not given a prefix.

SUFFIX = <u>*NONE</u> / <composed-name 1..8>

A suffix of up to 8 characters can be added to the file name. It is automatically separated from the file name by a period (partial qualification). Only characters that are also allowed in a file name are permitted.

Unless otherwise specified, files are not given a suffix.

NEW-FILE-NAMES = *SAME

The files are copied without being renamed.

MIGRATION-STATE = <u>*ANY</u> / *MIGRATED-FILE

Only those files which are still present in the "migrated" state on S0 are copied, i.e. files which are still valid.

The entry is used to reorganized migration archives.

Unless otherwise specified, all files are copied, regardless of whether they are valid migrated files.

The entry *ANY is ignored if a save file is being copied within the same migration archive.

SELECT-JV =

Serves to specify the job variables to be copied from the save file. The selection made here applies to all save versions of the save file that are to be copied.

When copying without JV selection and renaming in the same archive or to the shadow archive all job variables (also from foreign IDs) are copied, also for nonprivileged callers. Otherwise nonprivileged callers can only copy their own files or - from explicitly specified foreign IDs - files of which they are co-owners.

SELECT-JV = <u>*ALL</u>

All job variables are to be copied.

SELECT-JV = *NONE

No job variables are to be copied.

SELECT-JV = *FROM-FILE(...)

The path names of the job variables to be copied are to be taken from a file. The nonprivileged caller must be owner or co-owner of this file. This list file must be a SAM file with variable-length records containing one path name per record.

LIST-FILE-NAME = <filename 1..54 without-gen-vers>

Path name of the file.

SELECT-JV = *FROM-LIBRARY-ELEMENT(...)

The path names of the job variables which are to be copied are taken from a PLAM library element (type S). The library element consists of records of variable length and contains one path name per record. Only upper-case letters may be used.

LIBRARY = <filename 1..54 without-gen-vers>

Name of the PLAM library.

ELEMENT = <composed-name 1..64 with-under>

Name of the type-S element. The element of the highest existing version is used.

SELECT-JV = list-poss(20): <filename 1..80 without-vers-with-wild> / <partial-filename 2..79 with-wild>

The path names of the job variables to be copied are specified directly. A list of up to 20 names may be specified.

The job variables can alternatively be selected using wildcards.

NEW-JV-NAMES =

The job variables can be renamed while the save files are being copied.

The user must ensure that the new path name complies with the BS2000 conventions. It must not be longer than 54 characters in total, i.e. the job variable name without user ID and catalog ID should only be 38 characters (because of the extension of the catalog ID). The new job variable name is formed as follows:

:<cat-id>:\$<user-id>.<prefix>.old-jvname-without-cat-user.<suffix>

If a shadow archive is used for an input or output, you cannot change the contents of the save version. In this case you can only specify the operand value *SAME.

NEW-JV-NAMES = *SAME

The job variables are copied without being renamed.

NEW-JV-NAMES = <u>*BY-RULE(...)</u>

The job variables are to be copied in accordance with a uniform rule.

NEW-CATALOG-ID = <u>*STD</u> / <cat-id

Copies the job variables to another catalog ID. The catalog ID must be specified without colons. The user ID must be entered in this catalog.

To keep the contents of the backup and migration archive consistent, the new catalog ID must agree with the destination environment. Depending on the original and destination environment, *STD is set to a value which takes the above rule into account. For more detailed information, please refer to the end of the operand description of this statement.

NEW-USER-ID = <u>*SAME</u> / <name 1..8>

This operand is only available to the HSMS administrator.

Copies the job variables to another user ID. The user ID must be specified without a leading \$ character.

The job variables are copied under the original user ID by default.

PREFIX = <u>*NONE</u> / <filename 1..8 without-cat-user-gen-vers>

A prefix of up to 8 characters can be added to the job variable name. It is automatically separated from the job variable name by a period (partial qualification). Only characters that are also allowed in a job variable name are permitted.

Unless otherwise specified, job variables are not given a prefix.

SUFFIX = <u>*NONE</u> / <composed-name 1..8>

A suffix of up to 8 characters can be added to the job variable name. It is automatically separated from the job variable name by a period (partial qualification). Only characters that are also allowed in a job variable name are permitted.

Unless otherwise specified, job variables are not given a suffix.

EXCEPT-JV =

Serves to specify job variables that are to be excluded from copying. The selection specified here applies to all save versions of the save file that are not to be copied.

If a shadow archive is used for an input or output, you cannot change the contents of the save version. In this case you can only specify the operand value *NONE for EXCEPT-JV.

EXCEPT-JV = <u>*NONE</u>

No job variable is to be excluded from copying.

EXCEPT-JV = *FROM-FILE(...)

The path names of the job variables to be excluded from copying are to be taken from a file. The nonprivileged caller must be owner or co-owner of this file. This list file must be a SAM file with variable-length records containing one path name per record.

LIST-FILE-NAME = <filename 1..54 without-gen-vers>

Path name of the list file.

EXCEPT-JV = *FROM-LIBRARY-ELEMENT(...)

The path names of the job variables which are not to be copied are taken from a PLAM library element (type S). The library element consists of records of variable length and contains one path name per record. Only upper-case letters may be used.

LIBRARY = <filename 1..54 without-gen-vers>

Name of the PLAM library.

ELEMENT = <composed-name 1..64 with-under>

Name of the type-S element. The element of the highest existing version is used.

EXCEPT-JV = list-poss(20): <filename 1..80 without-vers-with-wild> / <partial-filename 2..79 with-wild>

The path names of the job variables to be excluded from copying are specified directly. A list of up to 20 names may be specified. The names must not begin with a hyphen.

The job variables can alternatively be selected by using wildcard syntax.

ARCHIVE-NAME = <filename 1..22 without-cat-gen-vers>

Name of the archive from which the save file is to be copied.

The specified archive must already exist. In the event of a nonprivileged call, the caller must be an owner or, via the directory, co-owner of the archive, or the archive must provide access for all users (USER-ACCESS=*ALL-USERS, ACCESS=*READ).

If the archive directory is protected by a password, this password must be entered by means of the ADD-PASSWORD command prior to statement entry. This also applies to HSMS administrators.

ENVIRONMENT =

Determines the HSMS environment in which the original archive is defined.

ENVIRONMENT = <u>*STD</u>

Meaning for privileged users: *STD is set to the value *SINGLE-FEATURE.

Meaning for nonprivileged users:

*STD is the environment that is associated with the user's default pubset (the default pubset is defined in the user catalog).

ENVIRONMENT = *SINGLE-FEATURE

The archive is defined in the SF environment.

ENVIRONMENT = *SYSTEM-MANAGED(...)

The archive is defined in the specified SM pubset environment.

CATALOG-ID = <cat-id>

Catalog ID of the SM pubset environment

TO-ARCHIVE-NAME =

Name of the archive to which the save file is to be copied. Copy operations can only be carried out

- from one backup archive that permits only one save version per save file (*SINGLE-SVID) to another (also *SINGLE-SVID)
- from one backup archive that permits more than one save version per save file (*SEVERAL-SVID) to another (also *SEVERAL-SVID)
- from one long-term archive to another
- from one migration archive to another
- from a migration archive to a long-term archive
- from a long-term archive to a migration archive
- from a backup archive that permits more than one save version per save file (*SEVERAL-SVID) to a long-term archive
- from a backup archive that permits more than one save version per save file (*SEVERAL-SVID) to a migration archive
- from a long-term archive to a backup archive that permits more than one save version per save file (*SEVERAL-SVID)
- from a migration archive to a backup archive that permits more than one save version per save file (*SEVERAL-SVID)
- from a backup or long-term archive to the assigned shadow archive
- from a shadow archive to the associated backup or long-term archive

TO-ARCHIVE-NAME = <u>*SAME</u>

The copy operation is carried out within the archive specified in the ARCHIVE-NAME operand.

If the copy operation is performed within a migration archive, the identifying information in the catalog entry is updated for migrated files. This is a prerequisite if a subsequent recall is to succeed in extracting the data from the copy.

TO-ARCHIVE-NAME = <filename 1..22 without-cat-gen-vers>

The file is copied to the specified archive. In the event of a nonprivileged call, the caller must be an owner or, via the directory, co-owner of the archive, or the archive must provide access for all users (USER-ACCESS=*ALL-USERS, ACCESS=*READ).

ENVIRONMENT =

Determines the HSMS environment in which the target archive is defined.

ENVIRONMENT = <u>*SAME</u>

The archive is defined in the same environment as the original archive.

ENVIRONMENT = *STD

Meaning for privileged users: *STD is set to the value *SINGLE-FEATURE. *Meaning for nonprivileged users:* *STD is the environment that is associated with the user's default pubset (the default pubset is defined in the user catalog).

ENVIRONMENT = *SINGLE-FEATURE

The archive is defined in the SF pubset environment.

ENVIRONMENT = *SYSTEM-MANAGED(...)

The archive is defined in the specified SM pubset environment.

CATALOG-ID = <cat-id>

Catalog ID of the SM pubset environment

SAVE-DIRECTORY = <u>*NO</u> / *YES

Determines whether the directory file of the output archive used for this run is also to be written to the output volume as the last file of the run.

If the copied files are renamed during the run (specification in NEW-FILE-NAMES operand), the name of the directory file is not changed.

DEVICE-TYPE = <u>*STD</u> / <c-string 1..8>

Device type of the volume on which the save file to be copied is resident. This operand need not be specified unless the save file was created in an ARCHIVE version < V2.6B. In later ARCHIVE versions, the device type used for saving is recorded in the directory. Unless otherwise specified, the preset value from the archive definition applies.

Note

When tape volumes are copied "offline" from an old device type to a new one with the same VSN without adjusting the directory, an optional REP can be used to ensure that the device type specified explicitly has priority over the device type specified in the directory file and consequently that a device type which differs from the directory file is accepted.

SAVE-FILE =

Defines the save file to which the save file copy is to be written.

SAVE-FILE = <u>*NEW(</u>...)

The save file copy is to be written to a new save file. The following attributes of this save file can be defined here:

RETENTION-PERIOD = <u>*STD</u> / <integer 0..16383 *days*> / *FROM-ORIGINAL-SAVE-FILE

(Physical) retention period in days. During this period, neither the save file nor the save volume may be modified or deleted.

Unless otherwise specified, the preset value from the archive definition applies.

RETENTION-PERIOD = *FROM-ORIGINAL-SAVE-FILE

The new save file is assigned the expiration date of the original save file.

USER-ACCESS = <u>*OWNER-ONLY</u>

Access to the save file is to be restricted to the archive owner. This implicitly protects the save file against access by other users working without HSMS.

USER-ACCESS = *ALL-USERS

Access to the save file is to be granted to other users as well. If the corresponding directory is shareable and resides under TSOS, each user is simultaneously enabled to restore his or her files using ARCHIVE.

SAVE-FILE = *CONTINUE(...)

The specified save file is to be continued.

With migration and long-term archives, continuation of a save file is permissible only for save files residing on storage level S2.

With backup archives that permit no more than one save version per save file (SAVE-FILE-STRUCTURE=*SINGLE-SVID), continuation of a save file is prohibited.

If copying is performed within the same archive, the input and output save files must not be identical.

If copying is performed within the same backup archive, continuation of the save file is prohibited.

If copying is performed between a backup or long-term archive and the assigned shadow archive (or vice versa), you can only continue a save file if

- the archives can contain several save versions per save file (SAVE-FILE-STRUCTURE=*SEVERAL-SVID).
- the SFID of the output save file is the same as the SFID of the input save file.
- all SVIDs to be duplicated are later than all SVIDs already contained in the output save file.

SAVE-FILE-ID = <u>*LATEST</u>

The most recently created save file for this archive is to be continued.

SAVE-FILE-ID = <composed-name 15..15>

The specified save file is to be continued. The save file ID must be specified in the following format: S.yymmdd.hhmmss

TO-STORAGE =

Defines the storage level to which the save file is to be copied. The target location depends on the original archive type.

TO-STORAGE = <u>*S2-STORAGE-LEVEL(...)</u>

The save file is to be copied to storage level S2. The volumes to be used can be specified. If more than one volume is specified, all volumes must be of the same device type.

VOLUMES = <u>*FROM-POOL</u>

The volumes are to be taken from the volume pool of the specified archive, i.e. the pool of the directory or the associated MAREN pool.

VOLUMES = *FROM-OPERATOR

The volumes are to be allocated by the operator on request.

VOLUMES = list-poss(10): <vsn 1..6>

List of volume serial numbers, which will be requested in the specified order.

DEVICE-TYPE = <u>*STD</u> / <device>

Device type of the requested volumes. The device type must belong to the class "TAPE". Only device types known in the system are accepted. In interactive mode, DEVICE-TYPE=? calls up a list of the available device types.

Unless otherwise specified, the preset value from the archive definition applies (S2-DEVICE-TYPE operand).

LOCATION = <u>*STD</u> / *ANY / <alphanum-name 1..8>

Location used for requesting volumes. This location must be known to MAREN. If the location manager is in use, the location should be properly defined in MARENLM. Otherwise MAREN ignores the specified value.

If MAREN is not in use, you must specify for LOCATION the value *ANY, or *STD if *ANY is the default location of the archive.

LOCATION = <u>*STD</u>

The default location of the archive is used.

LOCATION = *ANY

No location is to be used.

TO-STORAGE = *S1-STORAGE-LEVEL

Only for backup archives and long-term archives:

The save file is to be copied to the global S1 pubset or special S1 volume set, which must have been defined earlier.

TO-STORAGE = *PRIVATE-DISK(...)

Only for backup archives:

The save file is to be copied to private disk. The private disks to be used can be specified. If more than one private disk is specified, all of them must be of the same device type.

VOLUMES = list-poss(150): <vsn 1..6>

List of volume serial numbers of the disks which will be used in this order for copying the save file.

DEVICE-TYPE = STDDISK / <device>

Device type of the private disks. The default setting STDDISK selects the default device type. Only device types known in the system are accepted. In interactive mode, DEVICE-TYPE=? calls up a list of the available device types.

TO-STORAGE = *PUBLIC-DISK(...)

This operand value is only available to the HSMS administrator and only for backup archives and long-term archives and only in an SF pubset environment. The save file is to be copied to a pubset.

PUBSET-ID = <cat-id>

Catalog ID of the pubset.

TO-STORAGE = *NET-STORAGE(...)

Only for backup archives and long-term archives: The save file is to be copied to a Net-Storage.

VOLUMES = list-poss(16): <vsn 1..6>

Specifies the Net-Storage volume to which the files are to be copied. The volume specified must be accessible.

More than one Net-Storage volume can also be specified in a list (e.g. when there is more than one save task).

OPERATION-CONTROL =

Defines parameters for the execution of the copy run.

OPERATION-CONTROL = <u>*STD</u>

The default values of the operands described below apply.

OPERATION-CONTROL = *PARAMETERS(...)

The operands controlling the copy run can be modified as follows:

REQUEST-NAME = <u>*STD</u> / <name 1..8>

Request name that can be used in the HSMS request management statements (DELETE-REQUESTS, RESTART-REQUESTS and SHOW-REQUESTS) to refer to this request.

The name is extended internally by a prefix derived from the user ID (or SYSHSMS for the HSMS administrator) and a suffix in the form of a time stamp.

Unless otherwise specified, the request name is formed by the short code "CSF#" and the TSN of the calling user task yyyy as follows: CSF#yyyy.

REQUEST-DESCRIPTOR = <u>*NONE</u> / <text 1..60>

It is possible to enter any text that describes the request in more detail. This text is displayed at the operator console when the request is started. The text can be output using the HSMS statement SHOW-REQUESTS.

EXPRESS-REQUEST = <u>*NO</u> / *YES

This operand is only available to the HSMS administrator. Determines whether tape access is to take place during the sessions defined for express requests.

CONTROL-JV = <u>*NONE</u> / <filename 1..54 without-gen-vers>

Specifies the name of a job variable that HSMS supplies with various values corresponding to important actions performed by HSMS/ARCHIVE.

The nonprivileged caller must be owner or co-owner of this job variable. The user issuing the request can query the job variable to obtain an overview of the current processing status. How to use the job variable is described in the "HSMS Vol. 1" manual [1] in the section "Job variable for request monitoring".

WAIT-FOR-COMPLETION = <u>*NO</u> / *YES

Specifies whether the user wishes to wait until processing of his or her request has been completed (synchronous processing) or whether control is to be returned to the user after the validity of the HSMS statement has been checked (asynchronous processing). The maximum wait times for batch tasks and interactive tasks are different and are determined by preset global HSMS parameters.

Interactive tasks are permitted to carry out synchronous statement processing during tape sessions only.

PARALLEL-RUNS = <u>*MAXIMUM</u> / <integer 1..16>

This operand is only significant if you are working at storage level S2. It specifies the number of save tasks (ARCHIVE subtasks) running in parallel.

There must be two tape devices available for each task.

The default value (*MAXIMUM) implies that the value specified when creating the save file to be copied applies.

For further information on parallel processing, see the "HSMS Vol. 1" manual [1].

WRITE-CHECKPOINTS = <u>*STD</u> / *YES / *NO

Defines whether any checkpoints are to be written to the ARCHIVE checkpoint file during processing; these checkpoints permit a request to be restarted following an interrupt (INTERRUPTED state).

Unless otherwise specified, the preset value from the archive definition applies.

OPERATOR-INTERACTION = <u>*STD</u> / *NOT-ALLOWED / *ALLOWED

Determines whether messages requiring an operator response are to be output at the console (*ALLOWED) or not (*NOT-ALLOWED). If *NOT-ALLOWED applies, HSMS performs default handling (see the description of the PARAM statement in the "ARCHIVE" manual [2]).

Unless otherwise specified, the default value from the archive definition applies.

TAPE-CONTROL = <u>*STD</u> / *PARAMETERS(...)

Defines the parameters which are relevant for copying to tape.

TAPE-CONTROL = <u>*STD</u>

The preset values from the definition of the archive within which copying is to take place apply.

TAPE-CONTROL = *PARAMETERS(...)

The operands relevant for copying to tape can be modified as follows:

BLOCKING-FACTOR = <u>*STD</u> / <integer 2..15 2Kbyte> / *MAX

Blocking factor to be used for writing the save file to tape, specified as the number of 2-Kbyte blocks (PAM pages) written to tape in a single input/ output operation. As the higher blocking factor means that the occupancy level of the volume and the tape processing performance improve, values below 15 should not be selected. The default value *STD selects the blocking factor from the archive definition. If this also contains the default value, the default values of the ARCHIVE parameters apply (BLOCK-SIZE-TAPE for tapes, BLOCK-SIZE-T-C for magnetic tape cartridges).

*MAX selects the maximum blocking factor possible in the current BS2000 version. Currently this is the value 128.

UNLOAD-TAPE = <u>*STD</u> / *YES / *NO

Specifies whether or not tapes are to be unloaded after processing. This applies to both input and output tapes. The default value is taken from the archive definition of the target archive.

It is possible that HSMS ignores the value of this operand in order to avoid irrational tape processing, for example to avoid unloading a tape several times when rewinding it.

DISK-CONTROL =

Defines the parameters which are relevant for copying to disk.

DISK-CONTROL = <u>*STD</u>

The preset values from the definition of the archive within which copying is to take place apply.

DISK-CONTROL = *PARAMETERS(...)

The operands relevant for copying to disk can be modified as follows:

PRIMARY-ALLOCATION = <u>*STD</u> / <integer 36..50331645 2Kbyte>

Size in PAM pages of the primary allocation for save file creation on disk (see the description of the CREATE-FILE command in the manual "Commands" [5]). Unless otherwise specified, the preset value from the archive definition applies.

SECONDARY-ALLOCATION = <u>*STD</u> / <integer 0..32767 2Kbyte>

Size in PAM pages of the secondary allocation for save file extension on disk (see the description of the CREATE-FILE command in the manual "Commands" [5]). Unless otherwise specified (*STD), the preset value from the archive definition applies.

Values from 1 through 35 are not permitted.

WRITE-CHECK = <u>*STD</u> / *YES / *NO

Specifies whether a read-after-write check is to be performed after each write operation for error detection purposes. Note that read-after-write checking will result in longer execution times.

Unless otherwise specified, the preset value from the archive definition applies.

DESTROY-BY-DELETE = <u>*STD</u> / *YES / *NO

Specifies whether the storage space released by save file deletion is to be erased by overwriting it with binary zero for data privacy reasons. Note that erasure by overwriting will result in longer execution times for save file deletion.

Unless otherwise specified, the preset value from the archive definition applies.

PERFORMANCE-ANALYSIS =

Specifies whether a statistics file is to be produced for each ARCHIVE subtask. ARCHIVE writes a new line to this statistics file:

- when it opens a save file ARCHIVE.SAVE.FILE.
- when it closes this save file.
- whenever it begins saving or restoring a new file.
- every 2 seconds while it is saving/restoring.

This gives a detailed overview of the ARCHIVE activities taking place during the save and restore operations.

PERFORMANCE-ANALYSIS = <u>*NO</u>

No statistics file is to be produced.

PERFORMANCE-ANALYSIS = *YES(...)

A statistics file is to be produced for each ARCHIVE subtask.

SEPARATOR = ; / <c-string 1..1>

Character that is inserted between the different fields in the statistics files. This enables programs such as EXCEL or LOTUS to differentiate the different fields. The default value is ";". This corresponds to the EXCEL default setting.

REPORT =

Serves to define whether a report is to be output for this copy request and to determine the scope of this report.

REPORT = <u>*SUMMARY</u>

A summary of the results of the copy request, including any error messages, is to be output.

REPORT = *FULL

A full report is to be output, including a list of all files cataloged but not saved because they have not been modified since the last save run. When copying without file specification in the same archive or to the shadow archive, the specification is converted to REPORT=*SUMMARY.

REPORT = *NONE

No report is to be output.

OUTPUT =

Specifies where the report is to be output.

OUTPUT = <u>*PRINTER</u>

The report for this copy request is to be printed.

OUTPUT = *MAIL

The report for this copy request is sent as an email attachment to the address which is entered in the caller's user entry. If it is not possible to send the report by email, it is printed out.

OUTPUT = *LIBRARY-ELEMENT(...)

The report for this copy request is edited and output to the specified PLAM library element (type P). If this is not possible, the report is printed out.

LIBRARY = <filename 1..54 without-gen-vers>

Name of the PLAM library.

ELEMENT = <composed-name 1..64 with-under>

Name of the element. A type P element is created with a version which contains the user ID plus the date and time.

OUTPUT = <filename 1..54 without-gen-vers>

The report for this copy request is to be edited and written to the specified file. If the file already exists, the following applies:

- if it is a non-empty SAM file, it is continued
- if not, the report is printed.

For nonprivileged callers the report files must be under the user's own user ID. If not, co-ownership is a prerequisite.

Notes

- For backup and migration archives, the following rules must be observed:
 - The NEW-CATALOG-ID suboperand must agree with the destination environment to which the save files are copied. This means that the specification NEW-CATALOG-ID=*STD has the following meaning depending on the source and destination environment:

	SF	SMy
SF	*STD means: *SAME	*STD means: NEW-CATALOG-ID = y
SMx	The statement is rejected because no SF pubset may be selected. The catalog ID of an SF pubset must be explicitly specified.	*STD means: NEW-CATALOG-ID = y

SF: single-feature environment SMx: SM pubset with catalog ID x SMy: SM pubset with catalog ID y

- The ARCHIVE-NAME operand must designate an archive that is defined in the same environment as the selected files/job variable, i.e.
 - if the catalog ID which was taken from the SELECT-FILES/SELECT-JV operand, is the ID of an SM pubset, the source archive must be defined in that SM pubset; otherwise the HSMS statement is rejected.
 - if the catalog IDs which were taken from the SELECT-FILES/SELECT-JV operand, are the IDs of SF pubsets, the source archive must be defined in the SF pubset environment; otherwise the HSMS statement is rejected. This catalog ID can be specified explicitly in the SELECT-FILES/SELECT-JV operand or taken from the default values of the user ID. If the HSMS administrator specifies *ALL in these operands, the specification is changed to *ALL-SF-PUBSET and the archive must be defined in the SF pubset environment.

- For long-term archives, the specification NEW-CATALOG-ID=*STD equates to *SAME.
- A nonprivileged user is not permitted to copy the files/job variables of another user ID with the COPY-SAVE-FILE statement.
 Only the system administrator is allowed to use the NEW-USER-ID suboperand.
- It is always the request and ARCHIVE checkpoint file of the destination environment that is accessed because
 - only in that environment are the default values for the selection of the output volume valid.
 - this enables write access only to files of the destination environment (the directory, checkpoint and request files are not updated in the source environment).

Example

The HSMS administrator copies a save file to S2; the TSN is 5678

```
//COPY-SAVE-FILE ARCHIVE-NAME=sys.arc.backup, -
// OPERATION-CONTROL=*PAR(EXPRESS-REQUEST=*YES)
```

- All files and job variables of the last save file from the specified backup archive are copied to a new save file on S2 (e.g. in a save run to an S1 pubset not performed during the tape session).
- The file is saved to volumes from the volume pool of the archive and to the standard save file of the archive. The save file is given a new time stamp.
- The request receives the name CSF#5678.
- The request is processed synchronously as an express request.
- A summary report is printed out.

CREATE-ARCHIVE Create archive

This statement is used for creating an HSMS archive and defining its attributes. CREATE-ARCHIVE defines the archive type and optionally the protection attributes, if any. In addition, default values can be defined for the processing of requests referring to this archive and for writing to storage levels S1 and S2.

This statement has different formats for nonprivileged users and HSMS administrators. Privileged operands or operand values are highlighted in gray.

Format

CREATE-ARCHIVE	Alias: CRA		
ARCHIVE-NAME = <filename 122="" without-cat-gen-vers=""></filename>			
, ENV IRONMENT = <u>*STD</u> / *NODE-STD / *SINGLE-FEATURE / *SYSTEM-MANAGED()			
*SYSTEM-MANAGED()			
CAT ALOG -ID = <cat-id></cat-id>			
, OWNER-FIELD = <u>*NONE</u> / <c-string 154=""></c-string>			
,ALLOWED-USAGE = *BACKUP() / *ARCHIVAL / *NODEBACKUP / *NODEARCHIVAL / *MIGRATION / *SHADOW()			
*BACKUP()			
SAVE-FILE-STRUCTURE = <u>*SEVERAL-SVID</u> / *SINGLE-SVID			
*SHADOW()			
ORIGINAL-ARCHIVE = <filename 122="" without-cat-gen-vers=""></filename>			
,USER-ACCESS = <u>*OWNER-ONLY</u> / *ALL-USERS()			
*ALL-USERS()			
ACCESS = <u>*READ</u> / *WRITE			
,ACCESS-FROM-NODE = <u>*STD</u> / *NONE / *PARAMETERS()			
*PARAMETERS()			
NORMAL-USER = <u>*NONE</u> / *READ / *WRITE / *SAME			
,ADMINISTRATOR = <u>*NONE</u> / *READ / *WRITE / *SAME			

(part 1 of 3)



(part 2 of 3)



(part 3 of 3)

ARCHIVE-NAME = <filename 1..22 without-cat-gen-vers>

Name of the archive to be created in the specified environment.

The same format is used as for file names without a catalog ID. Note, however, that the name without the owner ID must not exceed a length of 12 characters.

The default owner ID is either identical with the user ID of the archive owner creating the archive or, for the HSMS administrator, SYSHSMS. The option of specifying an owner ID other than one's own is restricted to the HSMS administrator.

ENVIRONMENT =

Defines the HSMS environment in which the archive is to be defined. This HSMS environment must be used in all HSMS statements for this archive. (Two archives in different environments can have the same name.)

ENVIRONMENT = <u>*STD</u>

The archive is to be defined in the default environment for DMS archives:

- For privileged users: *STD is set to the value *SINGLE-FEATURE.
- For nonprivileged users: *STD is the environment that is associated with the user's default pubset (the default pubset is defined in the user catalog).

ENVIRONMENT = *NODE-STD

The archive is to be defined in the default environment for node files:

- For privileged users: *NODE-STD is set to the value *SINGLE-FEATURE.
- For nonprivileged users: *NODE-STD is set to the value of the environment in which the home directory of the user is defined.

ENVIRONMENT = *SINGLE-FEATURE

The archive is defined in the SF pubset environment.

ENVIRONMENT = *SYSTEM-MANAGED(...)

The archive is defined in the specified SM pubset environment.

CATALOG-ID = <cat-id>

Catalog ID of the SM pubset to which the HSMS statement applies.

OWNER-FIELD = <u>*NONE</u> / <c-string 1..54>

Field to which the user may write a remark concerning the archive to be created. The remark is output in response to the HSMS statement SHOW-ARCHIVE-ATTRIBUTES INFORMATION=*ALL.

Unless otherwise specified, no remark is written.

ALLOWED-USAGE =

Defines the archive type, i.e. the basic HSMS function for which the archive is to be used.

ALLOWED-USAGE = *BACKUP(...)

The archive is to be used exclusively as a backup archive for BS2000 files. Use as an archive of any other type is prohibited.

SAVE-FILE-STRUCTURE = <u>*SEVERAL-SVID</u>

Each save file of this archive at storage level S0 may contain more than one save version and can therefore be updated with a further backup.

SAVE-FILE-STRUCTURE = *SINGLE-SVID

Each save file of this archive may contain no more than one save version and can therefore be updated with a new save version.

ALLOWED-USAGE = *ARCHIVAL

The archive is to be used exclusively as a long-term archive for BS2000 files. Use as an archive of any other type is prohibited.

ALLOWED-USAGE = *NODEBACKUP

The archive is to be used exclusively as a backup archive for node files of a BS2000-UFS (POSIX) or node S0.

Use as an archive of any other type is prohibited.

ALLOWED-USAGE = *NODEARCHIVAL

The archive is to be used exclusively as a long-term archive for node files of a BS2000-UFS (POSIX) or node S0.

Use as an archive of any other type is prohibited.

ALLOWED-USAGE = *MIGRATION

This operand value is only available to the HSMS administrator. The archive is to be used exclusively as a migration archive for BS2000 files. Use as an archive of any other type is prohibited.

ALLOWED-USAGE = *SHADOW(...)

This operand value is only available to the HSMS administrator. The archive is to be used exclusively as a shadow archive for a backup or long-term archive.

ORIGINAL-ARCHIVE = <filename 1..22 without-cat-gen-vers>

Name of the archive to be linked with this shadow archive. The archive must be an existing backup or long-term archive. It must not be already linked with a shadow archive and must belong to the owner of the shadow archive to be created.

USER-ACCESS =

Regulates access to the archive.

For a shadow archive this operand only regulates direct access to the shadow archive. The permission for automatic duplication to a shadow archive depends entirely on the access permission to the associated backup or long-term archive.

In addition, co-owners can use (not manage) the archive at the archive directory like the archive owner.

USER-ACCESS = <u>*OWNER-ONLY</u>

Access is to be restricted to the archive owner. Other users who have co-ownership of the archive or of the directory also have access.

USER-ACCESS = *ALL-USERS(...)

Access is to be granted to other users as well. The access mode can be specified more precisely.

ACCESS = <u>*READ</u>

Other users are to be granted read access to the archive. In other words: the archive is assigned the protection attribute "read access".

ACCESS = *WRITE

Other users are to be granted read and write access to the archive. TIn other words: the archive is assigned the protection attribute "write access".

ACCESS-FROM-NODE =

This operand is only available to the HSMS administrator and is supported for compatibility reasons only.

Controls archive access for remote node calls.

This operand is only of relevance for node archives which are assigned to a remote node as a system archive for archival or backup (see the HSMS statement MODIFY-NODE-PARAMETERS on page 328).

ACCESS-FROM-NODE = <u>*STD</u>

Same meaning as NORMAL-USER=*SAME and ADMINISTRATOR=*WRITE. This default value guarantees compatibility with earlier HSMS versions (HSMS versions< 4.0A).

ACCESS-FROM-NODE = *NONE

Remote access is not possible. Neither remote users nor administrators of remote nodes are permitted to back up their files in archive or to restore or list them.

ACCESS-FROM-NODE = *PARAMETERS(...)

Access is permitted as defined in the following operands:

NORMAL-USER = <u>*NONE</u> / *READ / *WRITE / *SAME

Defines archive access for remote node users.

*SAME means that normal BS2000 user access is permitted (see also the USER-ACCESS operand and associated ACCESS suboperand in this statement).

ADMINISTRATOR = <u>*NONE</u> / *READ / *WRITE / *SAME

Defines additional access permissions for administrators of remote nodes.

*SAME means that normal BS2000 user access is permitted (see also the USER-ACCESS operand and associated ACCESS suboperand in this statement).

A node administrator possesses at least the same access permissions as a nonprivileged user (ACCESS operand). Consequently, this operand cannot be used to restrict or cancel a node administrator's access permissions.

The definition of "administrator" depends on the operating system running at the node.

DIRECTORY-NAME = <filename 1..54 without-gen-vers>(...)

Path name of the archive directory. If no user ID is specified, the name is extended by the user ID of the caller. The option of specifying a user ID other than one's own is restricted to the HSMS administrator.

If the archive is to be defined in an SM pubset environment

- and no catalog ID is specified, the path name is extended by the catalog ID of the corresponding SM pubset.
- the name of the archive directory must similarly be located on the SM pubset.

If the archive is to be defined in an SF pubset environment

- and no catalog ID is specified, the path name is extended by the default catalog ID of the user (the default catalog ID is defined in the user catalog).
- the archive directory must be located on an SF pubset for the nonprivileged user.

NEW-DIRECTORY = <u>*YES</u>

HSMS is to create a new archive directory.

If an archive is created in an SM pubset environment, the directory file is created on the SM pubset.

NEW-DIRECTORY = *NO(...)

An existing directory (e.g. an ARCHIVE directory file) is to be placed under HSMS management.

An ARCHIVE directory file cannot be placed under HSMS management unless it supports catalog IDs (see the note at the end of the operand description of this statement).

It is not possible to use an archive directory for BS2000 files and job variables instead of an archive directory for node files, and vice versa.

If an existing archive directory is used for an archive that was declared on an SM pubset, HSMS checks whether

- the archive directory refers only to files and job variables located on this pubset.
- backup was made to any disks that do not belong to this pubset.

This check is pointless for node archives.

If the archive directory was previously used by another archive, that archive must first be deleted.

RECONSTRUCT-ARCHIVE = <u>*NO</u>

The attributes for the archive to be created are taken from the CREATE-ARCHIVE statement.

RECONSTRUCT-ARCHIVE = *YES

Restoration of an archive together with its attributes is performed from a directory that has already been used. For this purpose as of HSMS V8.0 the archive attributes for //CREATE-ARCHIVE or //MODIFY-ARCHIVE-ATTRIBUTES are also saved in the directory.

Only the archive name and the HSMS environment are transferred from the specifiecations in the CREATE-ARCHIVE statement. The other specifications are ignored and instead the attributes from the directory are used. If the directory can be restored from backup tapes in the event of a disk failure the associated archive can now also be restored from this.

When the archive attributes are restored from a directoy that was used in a shadow archive the ALLOWED-USAGE attribute from an earlier main archive is used (i.e. not *SHADOW).

RETENTION-PERIOD = *FROM-ORIGINAL-SAVE-FILE / <integer 0..16383 days>

(Physical) retention period in days which applies to the save files of the archive unless otherwise specified.

The expiration date derived from the specified retention period is recorded both on the volume and in the archive directory. The expiration date for standard save files (NEW-STD-SAVE-FILE) is calculated as follows:

expiration date = creation date + retention period [+ continuation period] Once the expiration date has been reached, the save file and the save volumes are assigned the state "OBSOLETE".

RETENTION-PERIOD = *FROM-ORIGINAL-SAVE-FILE

A save file which is copied into a shadow archive or another archive is assigned the retention period of the original save file. This setting is used both for automatic duplication during a backup or archival request and for explicit duplication with the HSMS statement COPY-SAVE-FILE.

FILE-EXPIRATION-DATE =

This operand is only available to the HSMS administrator.

For long-term archives only:

Defines whether or not the file expiration date which the user can specify in an archival request for the files to be archived must lie within the (physical) retention period defined for the save file or save volume.

For shadow archives which are connected to a long-term archive the specified value is ignored and FILE-EXPIRATION-DATE=*UNRESTRICTED is always assumed.

FILE-EXPIRATION-DATE = <u>*RESTRICTED</u>

The file expiration date of the files to be archived must lie within the retention period defined for the save file or save volume.

FILE-EXPIRATION-DATE = *UNRESTRICTED(...)

No restriction on the file expiration date is defined. In this case, it is the archive owner's responsibility to take appropriate administrative measures to protect the volumes against overwriting once the physical retention period has expired.

SAVE-FILE-RETPD-UPD = <u>*NO</u> / *YES

Specifies whether the expiration date of the save file is to be changed automatically.

For shadow archives which are connected to a long-term archive the specified value is ignored and SAVE-FILE-RETPD-UPDATE=*YES is always assumed.

SAVE-FILE-RETPD-UPD = <u>*NO</u>

The expiration date of the save file is not to be changed automatically.

SAVE-FILE-RETPD-UPD = *YES

If a new save file or a save file to be continued contains a save version whose expiration date is later than that of the associated save file, the save file is automatically given the same expiration date as the save version.

If the expiration date of a save version becomes later than that of the associated save file, the retention period of the save file is automatically increased.

COMPRESS-FILES = *NO / *YES / *S1-ONLY

Determines whether or not data is compressed before being written to the output volume.

This operand is ignored for backups to S2 and the compression in the MTC drive is always used.

This operand is ignored for shadow archives. Instead, the value defined for the original archive is used.

This operand is ignored for node archives. The value *NO is used by default.

COMPRESS-FILES = *S1-ONLY

The data is compressed by the software only when written to storage level S1.

S2-DEVICE-TYPE = <u>*STD</u> / <c-string 1..8>

Default device type to be used for saving to this archive at storage level S2. The tape device type must belong to the class "TAPE".

Unless otherwise specified, the value is taken from the HSMS control file.

LOCATION = <u>*ANY</u> / <alphanum-name 1..8>

Default location used for selecting the volumes for saving to this archive at storage level S2. The specified location must be known to MAREN. If the location manager is in use, the location should be properly defined in MARENLM. Otherwise MAREN ignores the specified value.

If MAREN is not used, you must specify the value *ANY for LOCATION.

LOCATION = <u>*ANY</u>

No location is used to select the volumes.

BACKUP-SERVER-USAGE =

Specifies whether the backup server can be used to process requests.

BACKUP-SERVER-USAGE = <u>*NO</u>

No backup server will be used.

BACKUP-SERVER-USAGE = *STD

The system (local or backup server) that will process the request is selected according to the specification in the BACKUP-SERVER operand of the MODIFY-HSMS-PARAMETERS statement.

MONITORING =

Controls the monitoring in an SE Server environment. If monitoring is enabled, HSMS reports every creation, deletion or update of a request to the Management Unit.

MONITORING = *NO

No requests concerning the archive will be monitored unless MONITORING=*ALL is set with the MODIFY-HSMS-PARAMETERS statement or unless the user is SYSHSMS and MONITORING=*SYSHSMS-ONLY is set with MODIFY-HSMS-PARAMETERS.

MONITORING = *STD

The requests concerning the archive will be monitored according to the MONITORING operand of the MODIFY-HSMS-PARAMETERS statement.

SAVE-OPTIONS =

Only for long-term and backup archives. This operand defines the possible save options.

SAVE-OPTIONS = <u>*STD</u>

Specifies that the standard save options are to be used.

SAVE-OPTIONS = *PARAMETERS(...)

The following non-standard save options can be selected:

SAVE-DATA =

Specifies whether just the catalog entries of migrated BS2000 files (and possibly the ACL entries) or the catalog entries and the data are to be saved.

This operand is ignored for shadow archives. Instead, the value defined for the original archive is used.

SAVE-DATA = <u>*S0</u>

Only the files on S0 are to be saved with their data. For migrated BS2000 files, only the metadata is to be saved.

SAVE-DATA = *S1-S0

Only the files on S0 and BS2000 files migrated to S1 are to be saved with their data. For BS2000 files migrated to S2, only the metadata is to be saved.

SAVE-DATA = *S2-S1-S0

All BS2000 files are saved with their data, regardless of whether or not they have been migrated.

SAVE-PLAM-INFO = <u>*NO</u> / *YES

*This operand is only valid for long-term and backup archives of BS2000 files (see the ALLOWED-USAGE=*ARCHIVAL/*BACKUP operand).*

Determines whether information on the element structure should also be written to the save volume when PLAM library files are saved. Only with this additional information can individual elements of a library file be restored with the RESTORE-LIBRARY-ELEMENTS statement. If this information is not on the save volume, a library can only be restored as a complete library file.

OPERATION-CONTROL =

A number of parameters which are relevant to HSMS operation can be defined and preset by the archive definition.

OPERATION-CONTROL = <u>*STD</u>

The default values of the operands described below apply.

OPERATION-CONTROL = *PARAMETERS(...)

The parameters controlling HSMS operation can be modified as follows:

PARALLEL-RUNS =

Number of simultaneously active backup tasks (ARCHIVE subtasks) used for this backup run.

PARALLEL-RUNS = 1 / <integer 1..16>

Number of simultaneously active backup tasks (ARCHIVE subtasks). When performing backups, a tape device must be available for each task. In the case of duplication automatic duplication to a shadow archive, two tape devices must be available for each task.

No multiplexing is performed.

PARALLEL-RUNS = *MULTIPLEXING(...)

This operand value is only available to the HSMS administrator. This specification is only relevant for operations at the S2 storage level. Multiplexing operation is enabled in order to achieve improved performance. In this case, multiple ARCHIVE subtasks share the same device.

NUMBER-OF-DEVICES = 1 / <integer 1..16>

Number of devices available for the backup run.

MULTIPLEXING-FACTOR = <u>*AUTOMATIC</u> / <integer 2..4>

Specifies a multiplexing factor for each device, i.e. the number of archive subtasks that are generated for each device.

If *AUTOMATIC is specified, ARCHIVE calculates the multiplexing factor itself, i.e. ARCHIVE distributes the specified paths to the drives (the result of this division is the multiplexing factor for each drive).

For more information on parallel processing, refer to the "HSMS Vol. 1" manual.

WRITE-CHECKPOINTS = <u>*YES</u> / *NO

Defines whether any checkpoints are to be written to the ARCHIVE checkpoint file during processing; these checkpoints permit a request to be restarted following an interrupt (state INTERRUPTED).

When archiving nodes, specification of *YES causes checkpoints to be written at file tree levels only.

OPERATOR-INTERACTION = <u>*NOT-ALLOWED</u> / *ALLOWED

Determines whether messages requiring an operator response are to be output at the console (*ALLOWED) or not (*NOT-ALLOWED). If *NOT-ALLOWED applies, HSMS performs default handling (see the description of the PARAM statement in the "ARCHIVE" manual [2]).

AUTOMATIC-DELETION = <u>*NO</u> / *OBSOLETE-SAVE-FILES / *OBSOLETE-SAVE-VERSIONS

Only for long-term and backup archives.

When backing up or copying determines whether save files or save versions are to be released automatically after their retention period has expired. The release of the volume is also connected with the automatic release. A prerequisite here is that a retention period is assigned.

AUTOMATIC-DELETION = <u>*NO</u>

Save files or save versions can only be deleted explicitly (see MODIFY-ARCHIVE).

AUTOMATIC-DELETION = *OBSOLETE-SAVE-FILES

Obsolete save files are deleted and the associated volumes are released implicitly before a backup of a copy operation is executed by the archive owner. The standard save file is not deleted implicitly. The volumes released when deletion takes place can be used again immediately for backup.

AUTOMATIC-DELETION = *OBSOLETE-SAVE-VERSIONS

In the event of backups or copy operations by the archive owner obsolete save versions are deleted beforehand and the volumes which are then no longer needed are released. In the event of backups or copy operations with update the latest save version of the save file to be updated is always retained.

TAPE-CONTROL =

The parameters which are relevant for writing to tape can be defined and preset by the archive definition.

TAPE-CONTROL = <u>*STD</u>

The default values of the operands described below apply.

TAPE-CONTROL = *PARAMETERS(...)

The operands relevant for writing to tape can be modified as follows:

NEW-STD-SAVE-FILE =

Defines when a new standard save file is to be started for the archive. This operand is irrelevant for backup archives that permit no more than one save version per save file (SAVE-FILE-STRUCTURE=*SINGLE-SVID).

Requests for migration to S2 always write to the standard save file. *Archival requests* write to the standard save file only if no other save file is specified. *Backup requests* do not write to the standard save file unless it is explicitly specified.

The standard save file is defined by the operands NEW-STD-SAVE-FILE, S2-DEVICE-TYPE and RETENTION-PERIOD.

This operand is ignored for shadow archives. Instead, the value defined for the original archive is used.

NEW-STD-SAVE-FILE = <u>*AT-EACH-REQUEST</u>

A new standard save file is to be started with each new save version. This means that each save version is written to a separate save file.

NEW-STD-SAVE-FILE = *EACH-TAPE-SESSION

A new standard save file is to be started at the beginning of each tape session. It is updated ("continued") until the end of the tape session.

This means that, during a tape session, all save versions are written to the same save file unless otherwise specified.

NEW-STD-SAVE-FILE = *IN-PERIODS(...)

The standard save file is changed at the beginning of each continuation period. It is updated ("continued") until the end of the continuation period.

All save versions are written to this save file during this period unless otherwise specified.

CONTINUATION-PERIOD = <integer 1..32767 days>

Continuation period in days.

NEW-STD-SAVE-FILE = *PUBLIC-DISK(...)

This operand value is only possible for backup node archives and is only available to the HSMS administrator.

A //BACKUP-NODE-FILE with SAVE-FILE=*STD specified is modified using the archive attributes to SAVE-FILE=*NEW and TO-STORAGE=*PUBLIC-DISK with the pubset specification corresponding to the archive attribute. In this way requests for disk backups on disk can be issued by specifying the standard save file.

PUBSET-ID = <cat-id>

Catalog ID of the pubset.

BLOCKING-FACTOR = <u>*STD</u> / <integer 2..15 2Kbyte> / *MAX

Blocking factor to be used for writing the save file to tape, specified as the number of 2-Kbyte blocks (PAM pages) written to tape in a single input/output operation. As the higher blocking factor means that the occupancy level of the volume and the tape processing performance improve, values below 15 should not be selected. When the default value *STD is selected, the default values of the ARCHIVE parameters apply (BLOCK-SIZE-TAPE for tapes, BLOCK-SIZE-T-C for magnetic tape cartridges).

*MAX selects the maximum blocking factor possible in the current BS2000 version. Currently this is the value 128.

UNLOAD-TAPE = <u>*NO</u> / *YES

Specifies whether or not tapes are to be unloaded after processing.

It is possible that HSMS will ignore the value of this operand in order to avoid irrational tape processing, for example to avoid unloading the tape several times while rewinding the tape.

DISK-CONTROL =

The parameters which are relevant for writing to disk can be defined and preset by the archive definition.

This operand is meaningful for backup and migration archives for BS2000 files only, since backups of node files, the archival function, and duplication to shadow archives are only possible on storage level S2.

DISK-CONTROL = <u>*STD</u>

The default values of the operands described below apply.

DISK-CONTROL = *PARAMETERS(...)

The operands relevant for writing to disk can be modified as follows:

PRIMARY-ALLOCATION = <u>*STD</u> / <integer 36..50331645 2Kbyte>

Size in PAM pages of the primary allocation for save file creation on disk (see the description of the CREATE-FILE command in the "Commands" manual [5]). Unless otherwise specified, the ARCHIVE default value applies.

SECONDARY-ALLOCATION = <u>*STD</u> / <integer 0..32767 2Kbyte>

Size in PAM pages of the secondary allocation for save file creation on disk (see the description of the CREATE-FILE command in the "Commands" manual [5]).

Unless otherwise specified (*STD), the ARCHIVE default value applies. Values from 1 through 35 are not permitted.

WRITE-CHECK = <u>*NO</u> / *YES / *SAVE-FILES / *RESTORED-FILES

Specifies whether a read-after-write check is to be performed after each write operation for error detection purposes. Note that read-after-write checking will result in longer execution times.

WRITE-CHECK = *SAVE-FILES

Restricts read-after-write checks to saved files.

WRITE-CHECK = *RESTORED-FILES

Restricts read-after-write checks to restored files.

DESTROY-BY-DELETE = <u>*STD</u> / *NO / *YES

Specifies whether the storage space released by save file deletion is to be erased by overwriting it with binary zeros for data privacy reasons. Note that erasure by overwriting will result in longer execution times for save file deletion.

In an SM pubset environment, *STD means that when deleting, the value is taken from the definition of the SM pubset.

In an SF pubset environment, *STD has the same meaning as *NO.

REQUEST-PRIORITIES = <u>*STD</u> / *PARAMETERS(...)

This operand is only available to the HSMS administrator.

Determines the processing priority of read and write requests which are issued for the specified archive.

REQUEST-PRIORITIES = <u>*STD</u>

The default values of the operands described below are used.

REQUEST-PRIORITIES = *PARAMETERS(...)

Determines the processing priority of requests which are issued for the specified archive.

READ =

Determines the processing priority of read requests.

READ = <u>*STD</u>

The default value for read requests in this archive type is used.

READ = <integer 1..255>

A different priority is assigned, with 1 having the highest priority.

WRITE =

Determines the processing priority of write requests.

WRITE= <u>*STD</u>

The default value for write requests in this archive type is used.

WRITE = <integer 1..255>

A different priority is assigned, with 1 having the highest priority.

Notes

- 1. Transfer of ARCHIVE directory files
 - An ARCHIVE directory file cannot be retained in HSMS unless it supports catalog IDs, i.e. was created with PARAM CATID=*YES or converted to a directory file that supports catalog IDs by means of the DIRCONV routine that is included in the ARCHIVE scope of supply.
 - The following restrictions apply to ARCHIVE directory files which are retained in HSMS and assigned to a migration or long-term archive.
 Once HSMS has performed the first write operation:
 - the directory files can no longer be processed by ARCHIVE versions < V2.6B.
 - the directory files can still be processed by ARCHIVE versions ≥ V2.6B, but only with the ARCHIVE statements IMPORT, DIMPORT, EXPORT and DEXPORT. Within HSMS they are available for archival or migration only.
- 2. For system archives, the directory file should be created on the control volume set of the SM pubset. This means that if a volume set of the SM pubset fails, it is still possible to restore files. If the directory file is located on the failed volume set, however, no files can be restored.
- 3. As of HSMS V7, new directories of node archives are created in a new high-performance format which is not supported in earlier HSMS versions. Use of this format is particularly recommended when long path names are used.

CREATE-MANAGEMENT-CLASS Define management class

This statement is for the use of the HSMS administrator only. It defines a management class in an SM pubset that is under HSMS control.

Format (only for HSMS administrators)



ENVIRONMENT = *SYSTEM-MANAGED(...)

Defines the HSMS environment in which the management class is defined. Only the system-managed environment is permissible.

CATALOG-ID = <cat-id>

Catalog ID of the SM pubset on which the management class is defined. It must be specified explicitly. The SM pubset must be imported locally.

MANAGEMENT-CLASS = <alphanum-name 1..8>

The name of the management class is specified explicitly.

MIGRATION-ATTRIBUTES = <u>*PARAMETERS(...)</u>

Defines the attributes of a management class for migration.

*FROM-S0 = <u>*PARAMETERS(...)</u>

Defines the attributes of a management class for migration from the S0 level.

UNUSED-DAYS = <integer 0..9999 days>

Minimum number of days that a file must remain unused before it can be migrated to a background level.

MINIMUM-SIZE = *NONE / <integer 1..2147483647 2Kbyte>

Minimum size in PAM pages that an object must have to be eligible for migration to a background level. Only files of at least the specified size are migrated. The default setting is that files are migrated irrespective of their size.

MAXIMUM-SIZE = *NONE / <integer 1..2147483647 2Kbyte>

Maximum size in PAM pages that a file must have to be eligible for migration to a background level. Only files of at most the specified size are migrated. The default setting is that files are migrated irrespective of their size.

MINIMUM-EXTENTS = 1 / <integer 1..99999>

Minimum number of extents a file must have to be eligible for migration to a background level.

TO-STORAGE = <u>*S2-STORAGE-LEVEL</u> / *S1-STORAGE-LEVEL

Background level to which the files are to be migrated from the S0 level.

*FROM-S1 = <u>*PARAMETERS(...)</u>

Defines the attributes of a management class for migration from the S1 level.

MINIMUM-DAYS-ON-S1 = 0 / <integer 0..9999 days>

Minimum number of days a save file must be on S1 before it can be migrated to a background level.

MAXIMUM-DAYS-ON-S1 = 9999 / <integer 1..9999 days>

Maximum number of days a save file is allowed to be on S1 before it can be migrated to a background level.

MINIMUM-SIZE = *NONE / <integer 1..2147483647 2Kbyte>

Minimum number of PAM pages a save file must have to be eligible for migration to a background level. Only save files of at least the specified size are migrated. The default setting is that save files are migrated irrespective of their size.

TO-STORAGE = <u>*S2-STORAGE-LEVEL</u> / *S1-STORAGE-LEVEL

Background level to which the save files are to be migrated from the S1 level.

BACKUP-ATTRIBUTES = <u>*PARAMETERS(...)</u>

Defines the attributes of a management class for the backup.

RETENTION-PERIOD = <integer 0..16383 days>

(Physical) retention period in days. During this time neither the save file nor the save volume may be modified or deleted.

PROTECTION = <u>*NONE</u> / *BY-GUARDS(...)

Protection attributes for management class access. Unless otherwise specified, no protection attributes are defined.

GUARD-NAME = <filename 1..24 without-gen-vers>

Name of the guard profile that protects accesses to the management class. The guard profile must have been created with the software product GUARDS (see the "SECOS" manual [7]).

The same environment must be used for the management class as for the guard profile.

Note

If a management class is protected by a guard profile that is not available, access to the management class is rejected.

USER-INFORMATION =

User information about the management class.

USER-INFORMATION = <u>*NONE</u>

The user information is reset.

USER-INFORMATION = <c-string 1..80 with-lower-case>

The user information is set to the specified value.

CREATE-SM-PUBSET-PARAMETERS Convert SM pubset

This statement is for use by HSMS administrators only. It places an SM pubset under HSMS control.

The statement checks the status of an SM pubset and activates the attribute "under HSMS control" for that SM pubset. This action is irreversible.

The statement creates the control and request files of the SM pubsets and opens the generic catalog facility of the SM pubset.

The HSMS administrator can specify all the parameters of the SM pubset. The system archives for the SM pubset can also be defined. It should be borne in mind that only a subset of the archive parameters can be specified for creating the backup and migration archives.

Existing archive directories can be assigned to the system archives. A long-term archive that is defined in the global HSMS parameters, can be assigned to the SM pubset; but it is not created automatically (same procedure as for SF pubsets).

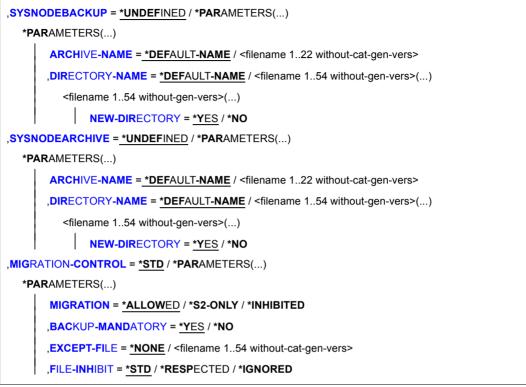
Note

If there is no control file on the control volume set of the SM pubset when the pubset is converted, a control file is created. If a control file does exist, it is overwritten.

Format (only for HSMS administrators)

CREATE-SM-PUBSET-PARAMETERS	Alias: CS
SM-PUBSET-ID = <cat-id></cat-id>	
, GLOBAL-PAR AMETERS = <u>*STD</u> / * PAR AMETERS()	
* PAR AMETERS()	
DESTROY-BY-DELETE = <u>*NO</u> / *YES	
, S1-DEFINITION = <u>*STD</u> / *PAR AMETERS()	
* PAR AMETERS()	
S1-VOLUME-SET = <u>*UNDEFINED</u> / <cat-id></cat-id>	
<pre>S2-DEVICE-TYPE = <u>*STD</u> / *UNDEFINED / <device></device></pre>	
SYSBACKUP = <u>*UNDEFINED</u> / *PARAMETERS()	
* PAR AMETERS()	
ARCHIVE-NAME = *DEF AULT-NAME / <filename 122="" without-cat-gen-vers=""></filename>	
, DIR ECTORY-NAME = <u>*DEFAULT-NAME</u> / <filename 154="" without-gen-vers="">()</filename>	
<filename 154="" without-gen-vers="">()</filename>	
NEW-DIRECTORY = <u>*YES</u> / *NO	
<pre>SYSARCHIVE = <u>*STD</u> / *UNDEFINED / *PARAMETERS()</pre>	
* PAR AMETERS()	
ENVIRONMENT = <u>*SINGLE-FEATURE</u> / *SYSTEM-MANAGED	
,ARCHIVE-NAME = *DEFAULT-NAME / <filename 122="" without-cat-gen-vers=""></filename>	
,DIRECTORY-NAME = <u>*DEFAULT-NAME</u> / <filename 154="" without-gen-vers="">()</filename>	
<filename 154="" without-gen-vers="">()</filename>	
NEW-DIRECTORY = <u>*YES</u> / *NO	
, <mark>sysmigrate = <u>*Undefined</u> / *parameters()</mark>	
* PAR AMETERS()	
ARCHIVE-NAME = <u>*DEFAULT-NAME</u> / <filename 122="" without-cat-gen-vers=""></filename>	
, DIRECTORY-NAME = <u>*DEFAULT-NAME</u> / <filename 154="" without-gen-vers="">()</filename>	
<filename 154="" without-gen-vers="">()</filename>	
NEW-DIRECTORY = *YES / *NO	

(part 1 of 2)



(part 2 of 2)

SM-PUBSET-ID = <cat-id>

The catalog ID of the pubset to be converted must be specified explicitly. The specified SM pubset must be imported locally before the conversion and the SYSHSMS user ID created on the pubset.

GLOBAL-PARAMETERS =

Defines the parameters for an SM pubset under HSMS control.

GLOBAL-PARAMETERS = <u>*STD</u>

All default values are used.

GLOBAL-PARAMETERS = *PARAMETERS(...)

The parameters for an SM pubset are defined.

DESTROY-BY-DELETE =

Determines whether, during deletion, the save file of the released storage space is to be overwritten with binary zeros for data protection reasons.

DESTROY-BY-DELETE = <u>*NO</u>

When the save file is deleted, the released storage space is not overwritten with binary zeros.

DESTROY-BY-DELETE = *YES

When the save file is deleted, the released storage space is overwritten with binary zeros for data protection reasons. Subsequent deletion of the save file therefore involves a longer run time.

S1-DEFINITION =

Defines the S1 level of the SM pubset.

S1-DEFINITION = <u>*STD</u>

All the default values are used.

S1-DEFINITION = *PARAMETERS(...)

The S1 level of the SM pubset is specified.

S1-VOLUME-SET = <u>*UNDEFINED</u>

No S1 level is defined for the SM pubset.

S1-VOLUME-SET = <cat-id>

The catalog ID of the volume set that is to serve as the S1 level is specified explicitly. This S1 volume set must be selected from the volume set of the SM pubset reserved by HSMS. If an incorrect S1 volume set is specified, the statement is rejected.

S2-DEVICE-TYPE = <u>*STD</u> / *UNDEFINED / <device>

Default device type with which the objects of the SM pubsets are to be saved to the S2 level. The device type must belong to the class "TAPE". Only device types known in the system are accepted. In interactive mode, DEVICE-TYPE=? calls up a list of the available device types.

S2-DEVICE-TYPE = <u>*STD</u>

The value *STD is stored in the specific parameters of the SM pubset. In this case, the value is taken from the HSMS-specific parameters of the SF pubset environment.

SYSBACKUP =

Defines the default backup archive for the SM pubset. The default backup archive is created with the following attributes:

USER-ACCESS=*ALL-USERS(ACCESS=*READ),RETENTION-PERIOD=32, SAVE-FILE-STRUCTURE=*SEVERAL-SVID.

If these presettings are unsuitable for your purposes, you can:

- change them with the MODIFY-ARCHIVE-ATTRIBUTES statement or
- later create an archive using the CREATE-ARCHIVE statement and assign it the system backup archive of the SM pubset with MODIFY-SM-PUBSET-PARAMETERS.

If an error occurs during creation of the archive, a warning is output although the processing is continued.

SYSBACKUP = <u>*UNDEFINED</u>

No default backup archive is defined for the SM pubset.

SYSBACKUP = *PARAMETERS(...)

Defines the parameters for the default backup archive. The default backup archive is created with the attribute USER-ACCESS=*ALL-USERS(ACCESS=*READ) during conversion of the SM pubset.

ARCHIVE-NAME =

Defines the name of the archive.

ARCHIVE-NAME = <u>*DEFAULT-NAME</u>

The backup archive is created with the default attribute values. It is given the default name :cat-id:HSMS.STD.BA.

ARCHIVE-NAME = <filename 1..22 without-cat-gen-vers>

The default archive is given an explicit name which is local for the SM pubset.

DIRECTORY-NAME =

The name of the archive directory is defined for the specified archive.

DIRECTORY-NAME = <u>*DEFAULT-NAME</u>

A default archive directory is assigned with the name :cat-id:HSMS.DIR.BA.

DIRECTORY-NAME = <filename 1..54 without-gen-vers>(...)

The archive directory is given an explicit name. The specified file may be cataloged, but must be empty. The catalog ID of the archive directory name must be the SM pubset ID.

NEW-DIRECTORY = <u>*YES</u>

The specified archive directory is created for the definition of the archive.

NEW-DIRECTORY = *NO

An existing archive directory is used for the definition of the archive.

SYSARCHIVE =

Defines the default long-term archive for the SM pubset.

If the long-term archive is defined in the SF pubset environment, it must already exist.

For an SM pubset environment the default long-term archive is created with the following attributes:

USER-ACCESS=*ALL-USERS(ACCESS=*READ),RETENTION-PERIOD=32, SAVE-FILE-STRUCTURE=*SEVERAL-SVID.

If these presettings are unsuitable for your purposes, you can:

- change them with the MODIFY-ARCHIVE-ATTRIBUTES statement or
- later create an archive using the CREATE-ARCHIVE statement and assign it to the system long-term archive of the SM pubset with MODIFY-SM-PUBSET-PARAMETERS.

If an error occurs during creation of the archive, a warning is output although the processing is continued.

SYSARCHIVE = <u>*STD</u>

Points to the system archive that is defined in the global HSMS parameters.

SYSARCHIVE = *UNDEFINED

No default long-term archive is defined for the SM pubset.

SYSARCHIVE = *PARAMETERS(...)

Defines the parameters for the default long-term archive. This long-term archive can be a global SF archive or a local SM archive.

ENVIRONMENT =

Defines the environment type.

ENVIRONMENT = <u>*SINGLE-FEATURE</u>

The default long-term archive must already exist in the SF pubset environment.

ENVIRONMENT = *SYSTEM-MANAGED

The long-term archive is created during conversion of the SM pubset.

ARCHIVE-NAME =

Defines the name of the archive.

ARCHIVE-NAME = <u>*DEFAULT-NAME</u>

The long-term archive is given the default name :environment cat-id:HSMS.STD.AR.

ARCHIVE-NAME = <filename 1..22 without-cat-gen-vers>

The default archive is given an explicit name.

DIRECTORY-NAME =

Defines the name of the archive directory. This operand is pointless:

- in an SF pubset environment, because the archive must already exist.
- in an SM pubset environment, if the specified archive already exists.

DIRECTORY-NAME = <u>*DEFAULT-NAME</u>

With an SM pubset a default archive directory called :environment cat-id:HSMS.DIR.AR is assigned.

With an SF pubset this value represents the archive directory that is already assigned to the archive.

DIRECTORY-NAME = <filename 1..54 without-gen-vers>(...)

With an SF pubset this value is ignored.

With an SM pubset the archive directory assigned to the archive is given an explicit name. The specified file may be cataloged, but must be empty. The catalog ID of the archive directory name must be the SM pubset ID.

NEW-DIRECTORY = ***YES**

The specified archive directory is created for the definition of the archive.

NEW-DIRECTORY = *NO

An existing archive directory is used for the definition of the archive.

SYSMIGRATE =

The default migration archive is defined for the SM pubset.

SYSMIGRATE = <u>*UNDEFINED</u>

No default migration archive is defined for the SM pubset.

SYSMIGRATE = *PARAMETERS(...)

Defines the parameters for the default migration archive which is created with the following attributes:

USER-ACCESS=*ALL-USERS(ACCESS=*READ),RETENTION-PERIOD=32, SAVE-FILE-STRUCTURE=*SEVERAL-SVID.

If these presettings are unsuitable for your purposes, you can:

- change them with the MODIFY-ARCHIVE-ATTRIBUTES statement or
- later create an archive using the CREATE-ARCHIVE statement and assign it the system backup archive of the SM pubset with MODIFY-SM-PUBSET-PARAMETERS.

If an error occurs during creation of the archive, a warning is output although the processing is continued.

ARCHIVE-NAME =

Defines the archive name.

ARCHIVE-NAME = <u>*DEFAULT-NAME</u>

A migration archive is created with the default attribute values. It is given the default name :cat-id:HSMS.STD.MI.

ARCHIVE-NAME = <filename 1..22 without-cat-gen-vers>

The default archive is given an explicit name which is local for the SM pubset.

DIRECTORY-NAME =

The name of the archive directory is defined for the specified archive.

DIRECTORY-NAME = <u>*DEFAULT-NAME</u>

A default archive directory is assigned with the name :cat-id:HSMS.DIR.MI.

DIRECTORY-NAME = <filename 1..54 without-gen-vers>(...)

The archive directory is given an explicit name. The specified file may be cataloged, but must be empty. The catalog ID of the archive directory name must be the SM pubset ID.

NEW-DIRECTORY = <u>*YES</u>

The specified archive directory is created for the definition of the archive.

NEW-DIRECTORY = *NO

An existing archive directory is used for the definition of the archive.

SYSNODEBACKUP =

Defines the default archive for node backup of a BS2000-UFS (POSIX) or node S0 for the SM pubset. It is created with the following attributes:

USER-ACCESS=*ALL-USERS(ACCESS=*READ),RETENTION-PERIOD=32,

SAVE-FILE-STRUCTURE=*SEVERAL-SVID.

If these presettings are unsuitable for your purposes, you can:

- change them using the MODIFY-ARCHIVE-ATTRIBUTES statement or
- later create an archive using the CREATE-ARCHIVE statement and assign this archive to the system archive for node backup of SM pubsets using the MODIFY-SM-PUBSET-PARAMETERS.

If an error occurs during creation of the archive, a warning is output but the processing is continued.

SYSNODEBACKUP = <u>*UNDEFINED</u>

No default archive for node backup of a BS2000-UFS (POSIX) or node S0 is defined for the SM pubset.

SYSNODEBACKUP = *PARAMETERS(...)

Defines the parameters for the default archive for node backup of a BS2000-UFS (POSIX) or node S0. It is created with the attributes USER-ACCESS=*ALL-USERS(ACCESS=*READ) during conversion of the SM pubset.

ARCHIVE-NAME =

Defines the name of the archive.

ARCHIVE-NAME = <u>*DEFAULT-NAME</u>

The node backup archive is created with the default attribute values. It is given the default name :cat-id:HSMS.STD.NB.

ARCHIVE-NAME = <filename 1..22 without-cat-gen-vers>

The default archive is given an explicit name which is local for the SM pubset.

DIRECTORY-NAME =

The name of the archive directory is defined for the specified archive.

DIRECTORY-NAME = <u>*DEFAULT-NAME</u>

A default archive directory with the name :cat-id:HSMS.DIR.NB is assigned.

DIRECTORY-NAME = <filename 1..54 without-gen-vers>(...)

The archive directory is given an explicit name. The specified file may be cataloged, but must be empty. The catalog ID of the archive directory name must be the SM pubset ID.

NEW-DIRECTORY = <u>*YES</u>

The specified archive directory is created for the definition of the archive.

NEW-DIRECTORY = *NO

An existing archive directory is used to define the archive.

SYSNODEARCHIVE =

Defines the default long-term archive for node archival of a BS2000-UFS (POSIX) or node S0 for the SM pubset. It is created with the following attributes:

USER-ACCESS=*ALL-USERS(ACCESS=*READ),RETENTION-PERIOD=32,

SAVE-FILE-STRUCTURE=*SEVERAL-SVID.

If these presettings are unsuitable for your purposes, you can:

- change them using the MODIFY-ARCHIVE-ATTRIBUTES statement or
- later create an archive using the CREATE-ARCHIVE statement and assign it the system long-term archive for nodes of the SM pubset using MODIFY-SM-PUBSET-PARAMETERS.

If an error occurs during creation of the archive, a warning will be output, but processing is continued.

SYSNODEARCHIVE = *UNDEFINED

No default long-term archive for node archival of a BS2000-UFS (POSIX) or node S0 is defined for the SM pubset.

SYSNODEARCHIVE = *PARAMETERS(...)

Defines the parameters for the default long-term archive for node archival of a BS2000-UFS (POSIX) or node S0. It is created during the conversion of the SM pubset with the following attributes: USER-ACCESS=*ALL-USERS(ACCESS=*READ).

ARCHIVE-NAME =

Defines the name of the archive.

ARCHIVE-NAME = <u>*DEFAULT-NAME</u>

The long-term archive for nodes is created with the default attribute values. It is given the default name :cat-id:HSMS.STD.NA.

ARCHIVE-NAME = <filename 1..22 without-cat-gen-vers>

The default archive is given an explicit name which is local for the SM pubset.

DIRECTORY-NAME =

The name of the archive directory is defined for the specified archive.

DIRECTORY-NAME = <u>*DEFAULT-NAME</u>

A default archive directory is assigned with the name :cat-id:HSMS.DIR.NA.

DIRECTORY-NAME = <filename 1..54 without-gen-vers>(...)

The archive directory is given an explicit name. The specified archive directory may be cataloged, but must be empty. The catalog ID of the archive directory must be the SM pubset ID.

NEW-DIRECTORY = <u>*YES</u>

The specified archive directory is created to define the archive.

NEW-DIRECTORY = *NO

An existing archive directory is used for to define the archive.

MIGRATION-CONTROL =

The parameters are defined for the migration control.

MIGRATION-CONTROL = <u>*STD</u>

All the default values are used.

MIGRATION-CONTROL = *PARAMETERS(...)

MIGRATION =

Defines whether and to which extent nonprivileged users may migrate files from this pubset.

MIGRATION = <u>*ALLOWED</u>

Nonprivileged users can migrate files from this pubset without restrictions.

MIGRATION = *S2-ONLY

Nonprivileged users may migrate files from S0 to S2 only.

MIGRATION = *INHIBITED

Only the HSMS administrator may migrate files from this pubset. Migration is not permitted for any other user.

BACKUP-MANDATORY = <u>*YES</u> / *NO

*YES prohibits the migration of files, which have not yet been saved (apart from those in backup class E). *NO allows it.

EXCEPT-FILE = <u>*NONE</u> / <filename 1..54 without-cat-gen-vers>

An except file can be specified which contains in records the names of files to be excluded from the migration. The except file may also contain partially qualified file names and names with wildcards. The file names must be written in uppercase. The except file must be a SAM file with variable-length records which contains a path name in each record. It can be created, for example, using the HSMS statement SELECT-FILE-NAMES or the BS2000 command SHOW-FILE-ATTRIBUTES. The except file must be on the SM pubset.

FILE-INHIBIT =

Defines whether the migration inhibits that have been set by the user are respected. The user can declare migration inhibits with BS2000 commands CREATE-FILE and MODIFY-FILE-ATTRIBUTES.

FILE-INHIBIT = <u>*STD</u>

The value *STD is stored in the specific parameters of the SM pubset. In this case, the value is taken from the HSMS-specific parameters of the SF environment.

FILE-INHIBIT = *RESPECTED

Migration inhibits set by the user are respected. The files concerned are not migrated.

FILE-INHIBIT = *IGNORED

Migration inhibits set by the user are ignored. The files concerned are migrated.

DELETE-ARCHIVE Delete archive definition

This statement is used for deleting an archive definition from the HSMS control file. Only the archive definition is deleted; the archive directory and the save files managed in the archive are retained.

Only the HSMS administrator and the archive owner are authorized to delete a record.

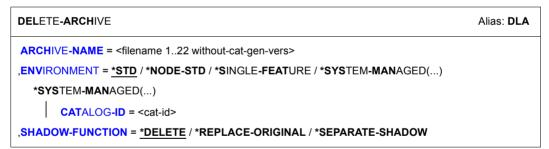
If an archive linked with the shadow archive is deleted, the shadow archive is also deleted.

If the statement is issued for a shadow archive, the following functions are available (SHADOW-FUNCTION operand):

- Default: The shadow archive is deleted and the connection between the shadow archive and the associated backup or long-term archive is cancelled.
- The shadow archive is deleted and the archive directory of the shadow archive replaces the archive directory of the associated backup or long-term archive.
- Only the connection to the associated backup or long-term archive is cancelled and the shadow archive becomes an independent archive.

This statement has the same format for nonprivileged users and HSMS administrators.

Format



ARCHIVE-NAME = <filename 1..22 without-cat-gen-vers>

Name of the archive to be deleted. The archive is only deleted if all the requests in the request file in the same environment have been completed.

Note

If references still exist to a deleted archive for migrated files or in SM pubset parameters (SYSARCHIVE, SYSBACKUP, SYSMIGRATE, etc.), inconsistencies may occur. It is therefore essential to remove such references.

ENVIRONMENT =

Determines the HSMS environment in which the specified archive is located.

ENVIRONMENT = <u>*STD</u>

The archive is located in the default environment for the DMS archive:

- *For privileged users:* *STD is set to the value *SINGLE-FEATURE.
- *For nonprivileged users:* *STD is the environment that is associated with the user's default pubset (the default pubset is defined in the user catalog).

ENVIRONMENT = *NODE-STD

The archive is located in the default archive for node archives:

- For privileged users: *NODE-STD is set to the value *SINGLE-FEATURE.
- For nonprivileged users: *NODE-STD is set to the value of the environment in which the home directory of the user is defined.

ENVIRONMENT = *SINGLE-FEATURE

The archive is located in the SF environment.

ENVIRONMENT = *SYSTEM-MANAGED(...)

The archive is located in the specified SM pubset environment.

CATALOG-ID = <cat-id>

Catalog ID of the SM pubset for which the HSMS statement is valid.

SHADOW-FUNCTION =

For shadow archives, provides further functions in addition to deleting.

SHADOW-FUNCTION = <u>*DELETE</u>

The shadow archive is deleted and the connection between the shadow archive and the associated backup or long-term archive is cancelled.

SHADOW-FUNCTION = *REPLACE-ORIGINAL

The shadow archive is deleted and the archive directory of the shadow directory replaces the archive directory of the associated backup or long-term archive.

SHADOW-FUNCTION = *SEPARATE-SHADOW

Only the connection to the associated backup or long-term archive is cancelled and the shadow archive becomes an independent archive.

DELETE-MANAGEMENT-CLASS Delete management class

This statement is for the use of the HSMS administrator only. It deletes a management class that was defined for an SM pubset under HSMS control.

Format (only for HSMS administrators)

```
DELETE-MANAGEMENT-CLASS
```

Alias: DMC

```
ENVIRONMENT = *SYSTEM-MANAGED(...)
```

*SYSTEM-MANAGED(...)

CATALOG-ID = <cat-id>

,MANAGEMENT-CLASS = *ALL / <alphanum-name 1..8>

ENVIRONMENT =

Determines the HSMS environment in which the management class is located.

ENVIRONMENT = *SYSTEM-MANAGED(...)

A management class can only be located in a system-managed environment.

CATALOG-ID = <cat-id>

Catalog ID of the SM pubset in which the management class is defined. This SM pubset must be imported locally.

MANAGEMENT-CLASS =

The management classes to be deleted can be specified.

MANAGEMENT-CLASS = *ALL

All management classes of the specified environment are deleted.

MANAGEMENT-CLASS = <alphanum-name 1..8>

Explicit name of the management class to be deleted in the specified environment.

DELETE-REQUESTS Delete requests

This statement deletes terminated or interrupted requests from the request file of an SF or SM pubset environment. All users can also delete requests which have the status "STARTED". Requests can also be deleted from the display of the SHOW-REQUESTS statement.

The following applies to an SF pubset environment:

You can only delete requests from the compouter on which they originated. Requests in a master's request file which were created through the processing of a slave request on the master and have the status INTERRUPTED can only be deleted from the slave. This involves deleting the corresponding request in the slave's request file.

This statement has different formats for nonprivileged users and HSMS administrators. Privileged operands or operand values are highlighted in gray.

Format

DELETE-REQUESTS	Alias: DLR
REQUEST-NAME = <u>*ANY</u> / <name 18=""> ,ENVIRONMENT = *STD / *NODE-STD / *SINGLE-FEATURE / *SYSTEM-MANAGED()</name>	
*SYSTEM-MANAGED() CATALOG-ID = <cat-id></cat-id>	
,REQUEST-DATE = <u>*LATEST</u> / *INTERVAL() / <date 810="" with-compl="">()</date>	
*INTERVAL() CREATED-BEFORE = <u>*LATEST-DATE</u> / <date with-compl=""> / <integer -999990="" <i="">days></integer></date>	,
,CREATED-AFTER = <u>*EARLIEST-DATE</u> / <date with-compl=""> / <integer -999990="" days<="" td=""><td>></td></integer></date>	>
<date with-compl="">() TIME = <time></time></date>	
,REQUEST-ORIGIN = <u>*BS2000()</u> / *NODE-CL()	
<u>*BS2000(</u>)	
USER-ID = <u>*OWN</u> / *ALL / <name 18=""></name>	
*NODE-CL()	
NODE-ID = <u>*ALL</u> / <posix-filename 148="" without-wild=""></posix-filename>	
,REQUEST-STATE = <u>*COMPLETED</u> / *INTERRUPTED / *ACCEPTED / *CANCELLED / *STAF	RTED / *ANY
,ARCHIVE-NAME = <u>*ALL</u> / <filename 122="" without-cat-gen-vers=""></filename>	

REQUEST-NAME =

You can select the requests that are to be deleted via their request names. The default name specified via the action statement or assigned by HSMS is extended internally by a prefix formed by the user ID and a suffix in the form of a time stamp. Since the name by itself need not be unique, the request name can be used to refer to more than one request at a time.

REQUEST-NAME = <u>*ANY</u>

The requests to be deleted are to be selected irrespective of their names.

REQUEST-NAME = <name 1..8>

Restricts deletion to requests with the specified name.

ENVIRONMENT =

Determines the HSMS environment where the request file to be processed is located.

ENVIRONMENT = <u>*STD</u>

The HSMS statement affects the default environment for DMS requests:

- For privileged users: *STD is set to the value *SINGLE-FEATURE.
- *For nonprivileged users:* *STD is the environment that is associated with the user's default pubset (the default pubset is defined in the user catalog).

ENVIRONMENT = *NODE-STD

The archive is located in the default environment for node requests:

- For privileged users: *NODE-STD is set to the value *SINGLE-FEATURE.
- For nonprivileged users: *NODE-STD is set to the value of the environment in which the home directory of the user is defined.

ENVIRONMENT = *SINGLE-FEATURE

The HSMS statement only affects the request file of the SF environment.

ENVIRONMENT = *SYSTEM-MANAGED(...)

The HSMS statement only affects the request file of the specified SM pubset environment.

CATALOG-ID = <cat-id>

Catalog ID of the SM pubset to which the HSMS statement applies.

REQUEST-DATE =

Serves to select the requests to be deleted using the creation date as the selection criterion. The date is output by SHOW-REQUESTS.

REQUEST-DATE = <u>*LATEST</u>

Restricts deletion to the most recently created requests.

REQUEST-DATE = *INTERVAL(...)

Serves to select the requests to be deleted using a time interval as the selection criterion. The interval includes all requests created between CREATED-AFTER and CREATED-BEFORE.

Unless otherwise specified, all requests starting with the one created first (*EARLIEST-DATE) up to the one created last (*LATEST-DATE) are selected.

CREATED-BEFORE = <u>*LATEST-DATE</u>

The requests are to be deleted irrespective of whether they were created before a specific date.

CREATED-BEFORE = <date with-compl> / <integer -99999..0 days>

Restricts deletion to requests created on or before the specified date.

CREATED-AFTER = <u>*EARLIEST-DATE</u>

The requests are to be deleted irrespective of whether they were created after a specific date.

CREATED-AFTER = <date with-compl> / <integer -99999..0 days>

Restricts deletion to requests created on or after the specified date.

REQUEST-DATE = <date with-compl> (...)

The requests to be deleted are selected using the date and time of their creation as the selection criterion.

TIME = <time>

Time specification in the form hh:mm:ss

REQUEST-ORIGIN =

This operand is only available to the HSMS administrator.

The requests are selected on the basis of their origin: this is the central BS2000 host (DMS and node requests).

REQUEST-ORIGIN = <u>*BS2000(...)</u>

The requests were issued by a BS2000 user at a BS2000 host.

USER-ID =

You can select the requests for deletion via the user ID under which they were created.

USER-ID = <u>*OWN</u>

Only those requests that are running under your own user ID are deleted (SYSHSMS for HSMS administrators).

USER-ID = *ALL

The requests of all users are deleted.

USER-ID = <name 1..8>

Only the requests of the specified user ID are deleted.

REQUEST-ORIGIN = *NODE-CL(...)

This operand only exists for compatibility reasons.

REQUEST-STATE =

Serves to select the requests to be deleted using their current processing state as the selection criterion.

REQUEST-STATE = <u>*COMPLETED</u>

Only completed requests are to be deleted from the request file. This permits completed requests to be deleted from the request file before the end of the HSMS session.

REQUEST-STATE = *INTERRUPTED

Only requests whose processed was interrupted are to be deleted from the request file.

REQUEST-STATE = *ACCEPTED

Only accepted requests are deleted from the request file.

REQUEST-STATE = *CANCELLED

Only cancelled requests are deleted from the request file.

REQUEST-STATE = *STARTED

Only started requests are aborted and deleted from the request file.

Started requests are not deleted immediately. Before a started request is deleted, a deletion message is sent to the HSMS server task that is processing the request. The HSMS server task checks the deletion message and aborts once it has been read. However, since the deletion message does not have any priority, it cannot be read if the HSMS server task, for example, is locked in a security queue. As a result, the started request is not deleted immediately but only after a few minutes.

The following restrictions apply:

- Activities which have already been performed for a started request which is due to be deleted are not reset. As a result, HSMS structures which have already been modified retain their modified status.
- The deletion of requests with the status "STARTED COLLECTED" is not supported.
- It is not possible to delete requests while the copy on the master is in the status "STARTED".

It is not possible to restart the request following deletion since it has been removed from the request file.

REQUEST-STATE = *ANY

Completed, interrupted, cancelled and accepted requests are deleted from the request file.

ARCHIVE-NAME =

Only for archive owners:

The requests to be deleted can be selected via the archive for which they were created.

ARCHIVE-NAME = <u>*ALL</u>

The requests to be deleted are selected in the specified environment irrespective of the archive.

ARCHIVE-NAME = <filename 1..22 without-cat-gen-vers>

Only requests referring to the archive in the specified environment are deleted.

END Terminate HSMS run

This standard SDF statement is used for terminating the HSMS run.

This statement has the same format for nonprivileged users and HSMS administrators.

Format

END

This statement has no operands.

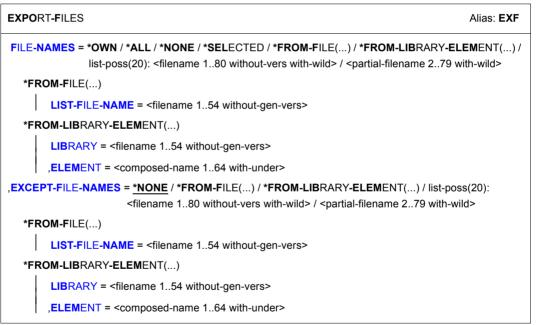
EXPORT-FILES Export files and job variables

This statement is used for exporting files and job variables to a different BS2000 system or a different user ID. The files and job variables are written to magnetic tape cartridge and can then be imported to the other BS2000 system or the other user ID using IMPORT-FILES. For files on private volumes there is the option of saving the catalog entries only. A directory of the export run can be created and written to the backup volume.

EXPORT-FILES requests are entered in the HSMS global request file.

This statement has different formats for nonprivileged users and HSMS administrators. Privileged operands or operand values are highlighted in gray.

Format

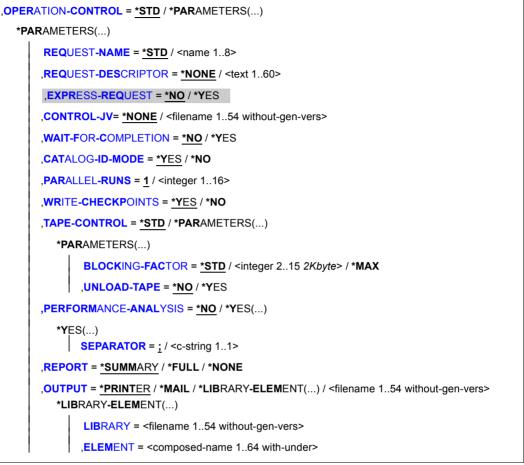


(part 1 of 4)

```
,NEW-FILE-NAMES = *SAME / *BY-RULE(...)
  *BY-RULE(...)
       NEW-CATALOG-ID = *SAME / <cat-id>
       ,NEW-USER-ID = *SAME / <name 1..8>
       ,PREFIX = *NONE / <name 1..8>
       ,SUFFIX = *NONE / <composed-name 1..8>
,SUPPORT = *ANY / *PUBLIC-DISK(...) / *PRIVATE-DISK(...) / *TAPE
  *PUBLIC-DISK(...)
        STORAGE-TYPE = *ANY / *PUBLIC-SPACE / *NET-STORAGE(...)
          *NET-STORAGE(...)
               VOLUMES = *ALL / list-poss(150): <vsn 1..6>
              ,FILE-TYPE = <u>*ANY</u> / *BS2000 / *NODE-FILE
  *PRIVATE-DISK(...)
        VOLUMES = *ALL / list-poss(150): <vsn 1..6>
       ,CATALOG-ENTRIES-ONLY = *NO / *YES
,JV-NAMES = *NONE / *OWN / *ALL / *FROM-FILE(...) / *FROM-LIBRARY-ELEMENT(...) / list-poss(20):
             <filename 1..80 without-gen-vers with-wild> / <partial-filename 2..79 with-wild>
  *FROM-FILE(...)
       LIST-FILE-NAME = <filename 1..54 without-gen-vers>
  *FROM-LIBRARY-ELEMENT(...)
        LIBRARY = <filename 1..54 without-gen-vers>
       .ELEMENT = <composed-name 1..64 with-under>
,EXCEPT-JV-NAMES = *NONE / *FROM-FILE( ... ) / *FROM-LIBRARY-ELEMENT( ... ) / list-poss(20):
                      <filename 1..80 without-gen-vers with-wild> / <partial-filename 2..79 with-wild>
  *FROM-FILE(...)
       LIST-FILE-NAME = <filename 1..54 without-gen-vers>
  *FROM-LIBRARY-ELEMENT(...)
        LIBRARY = <filename 1..54 without-gen-vers>
       ,ELEMENT = <composed-name 1..64 with-under>
.NEW-JV-NAMES = *SAME / *BY-RULE(...)
  *BY-RULE(...)
        NEW-CATALOG-ID = *SAME / <cat-id>
       ,NEW-USER-ID = *SAME / <name 1..8>
       ,PREFIX = *NONE / <name 1..8>
       ,SUFFIX = *NONE / <composed-name 1..8>
```

```
,EXPORTED-ENVIRONMENT = *KEEP / *PARAMETERS(...)
  *PARAMETERS(...)
       FILE-ATTRIBUTES = *KEEP / *RESET-TO-STD
       ,CAT-AND-USER-ID = *KEEP / *IGNORE
       .CATALOG-FORMAT = *KEEP / *BEFORE-OSD-V1
,DELETE-FILES-AND-JV = *NO / *YES(...)
  *YES(...)
       PROTECTION-RESPECTED = *ALL / *PASSWORDS / *NONE
.PASSWORDS = *NONE / *SECRET-PROMPT / list-poss(63): <c-string 1..4> / <x-string 1..8> /
              <integer -2147483648..2147483647>
,DIRECTORY-NAME = *NONE / <filename 1..54 without-gen-vers>(...)
  <filename 1..54 without-gen-vers>(...)
       NEW-DIRECTORY = *NO / *YES
      ,SAVE-DIRECTORY = *NO / *YES
,SAVE-FILE = *NEW(...) / *CONTINUE(...)
  *NEW(...)
       RETENTION-PERIOD = 0 / <integer 0..16383 days>
       ,USER-ACCESS = *ALL-USERS / *OWNER-ONLY
       ,SAVE-FILE-PASSWORD = *NONE / *SECRET-PROMPT / <c-string 1..4> / <x-string 1..8> /
                              <integer -2147483648..2147483647>
  *CONTINUE(...)
       SAVE-FILE-ID = *NOT-SPECIFIED / *LATEST / <composed-name 15..15>
       ,VOLUMES = *NOT-SPECIFIED / list-poss(16): <vsn 1..6>
,COMPRESS-FILES = *NO / *YES
,TO-STORAGE = *TAPE(...)
  *TAPE(...)
       VOLUMES = *FROM-POOL / *FROM-OPERATOR / list-poss(100): <vsn 1..6>
      ,DEVICE-TYPE = *STD / <device>
       ,LOCATION = *ANY / <alphanum-name 1..8>
```

(part 3 of 4)



(part 4 of 4)

FILE-NAMES =

Serves to specify the files to be exported. The specification is mandatory The selection can be restricted via the operands EXCEPT-FILE-NAMES and SUPPORT.

Nonprivileged users may export other users' files. This requires specifying the user ID explicitly and that FILE-ATTRIBUTES=*RESET-TO-STD applies. The foreign files are also exported if they are readable for the caller, either through shareability or co-ownership.

FILE-NAMES = *OWN

All files of the user's own ID residing on any imported pubset (except for shared SF pubsets for which the home computer is the slave) are exported.

FILE-NAMES = *ALL

All files residing on all imported pubsets (except for shared SF pubsets for which the home computer is the slave) are exported.

FILE-NAMES = *NONE

No files are exported.

FILE-NAMES = *SELECTED

The path names of the files to be exported are to be taken from a list that was compiled within the same HSMS run by means of the HSMS statement SELECT-FILE-NAMES.

FILE-NAMES = *FROM-FILE(...)

The path names of the files to be exported are to be taken from a file. The nonprivileged caller must be owner or co-owner of this file. This list file must be a SAM file with variable-length records containing one path name per record. Only upper-case characters may be used. The list file can be created, for instance, by means of the HSMS statement SELECT-FILE-NAMES or the BS2000 command SHOW-FILE-ATTRIBUTES.

LIST-FILE-NAME = <filename 1..54 without-gen-vers>

Path name of the list file.

FILE-NAMES = *FROM-LIBRARY-ELEMENT(...)

The path names of the files which are to be exported are taken from a PLAM library element (type S). The library element consists of records of variable length and contains one path name per record. Only upper-case letters may be used.

LIBRARY = <filename 1..54 without-gen-vers>

Name of the PLAM library.

ELEMENT = <composed-name 1..64 with-under>

Name of the type-S element. The element of the highest existing version is used.

FILE-NAMES = list-poss(20): <filename 1..80 without-vers-with-wild> / <partial-filename 2..79 with-wild>

The path names of the files to be exported are specified directly. A list of up to 20 names may be specified.

The file names may be specified as fully or partially qualified names, with or without a catalog/user ID. If required, the file name is extended by the user ID of the request and the default catalog ID of the user ID.

The files can alternatively be selected using wildcards. Note, however, that only the HSMS administrator may use wildcards for user ID specification. In the case of shared pubsets, the replacement of wildcards for catalog IDs does not refer to SF pubsets for which the home computer is the slave.

The following applies to file generations:

When specifying fully qualified file names, the specification of a generation number (version) is permissible. Only the specified generations will be exported.

EXCEPT-FILE-NAMES =

Serves to specify files that are to be excluded from export.

EXCEPT-FILE-NAMES = <u>*NONE</u>

All files specified with the FILE-NAMES operand are to be exported.

EXCEPT-FILE-NAMES = *FROM-FILE(...)

The path names of the files to be excluded from export are to be taken from a file. The nonprivileged caller must be owner or co-owner of this file. This list file must be a SAM file with variable-length records containing one path name per record. Only upper-case characters may be used. The list file can be created, for instance, by means of the BS2000 command SHOW-FILE-ATTRIBUTES.

LIST-FILE-NAME = <filename 1..54 without-gen-vers>

Path name of the list file.

EXCEPT-FILE-NAMES = *FROM-LIBRARY-ELEMENT(...)

The path names of the files which are not to be exported are taken from a PLAM library element (type S). The library element consists of records of variable length and contains one path name per record. Only upper-case letters may be used.

LIBRARY = <filename 1..54 without-gen-vers>

Name of the PLAM library.

ELEMENT = <composed-name 1..64 with-under>

Name of the type-S element. The element of the highest existing version is used.

EXCEPT-FILE-NAMES = list-poss(20): <filename 1..80 without-vers-with-wild> / <partial-filename 2..79 with-wild>

The path names of the files to be excluded from export are specified directly. A list of up to 20 names may be specified.

The first character of the file names must not be a hyphen. The file names may be specified as fully or partially qualified names, with or without a catalog/user ID. If required, the file name is extended by the user ID of the request and the default catalog ID.

The files can alternatively be selected using wildcards. Note, however, that only the HSMS administrator may use wildcards for user ID specification because only the HSMS administrator is allowed to specify other user IDs. In the case of shared pubsets, the replacement of wildcards for catalog IDs does not refer to SF pubsets for which the home computer is the slave.

The following applies to file generations:

When specifying fully qualified file names, the specification of a generation number (version) is permissible. Only the specified generations will be excluded from export.

NEW-FILE-NAMES =

Allows files to be exported under a new name. Files can only be renamed during export without a directory file.

The user must ensure that the new path name conforms to the BS2000 conventions governing names. The total length must not exceed 54 characters; i.e. the file name without user ID and catalog ID should not exceed 38 characters (to allow for its extension by the catalog ID). The new file name is formed as follows:

:<cat-id>:\$<user-id>.old-filename-without-cat-user.<suffix>

All users are allowed to specify a user ID other than their own.

NEW-FILE-NAMES = <u>*SAME</u>

The files are to be exported under their original names.

NEW-FILE-NAMES = *BY-RULE(...)

The files are to be renamed using a common rule.

NEW-CATALOG-ID = <u>*SAME</u> / <cat-id>

The files may be exported under a different catalog ID. The catalog ID must be specified without colons. The user ID must have a JOIN entry for this catalog. Unless otherwise specified, the files are exported under their original catalog ID.

NEW-USER-ID = <u>*SAME</u> / <name 1..8>

The files may be exported under a different user ID. The user ID must be specified without a leading "\$" character.

Unless otherwise specified, the files are exported under their original user ID.

PREFIX = <u>*NONE</u> / <name 1..8>

A prefix of up to 8 characters may be added to the file name, automatically separated from the file name by a period (partial qualification).

The prefix must not contain any characters that are prohibited for file names. Unless otherwise specified, no prefix is added to the file names.

SUFFIX = <u>*NONE</u> / <composed-name 1..8>

A suffix of up to 8 characters may be added to the file name, automatically separated from the file name by a period (partial qualification).

The suffix must not contain any characters that are prohibited for file names. Unless otherwise specified, no suffix is added to the file names.

SUPPORT =

The files to be exported can be selected according to the type of volume (public disk, private disk or tape) on which they reside.

SUPPORT = <u>*ANY</u>

The type of volume on which the files reside is not a selection criterion.

SUPPORT = *PUBLIC-DISK(...)

Restricts export to files residing on the disks of a pubset or on the assigned Net-Storage.

STORAGE-TYPE =

Selects the storage type for public volumes.

STORAGE-TYPE = <u>*ANY</u>

The files are exported irrespective of the storage type. They can reside on the disks of a pubset or on a Net-Storage.

STORAGE-TYPE = *PUBLIC-SPACE

Only files which reside on the disks of a pubset are exported. Files on a Net-Storage are ignored.

STORAGE-TYPE = *NET-STORAGE(...)

Only files which reside on a Net-Storage are exported.

VOLUMES = *ALL / list-poss(150): <vsn 1..6>

Specifies the Net-Storage volume on which the files to be exported reside. If more than one Net-Storage is assigned to the pubset, the Net-Storage volumes from which files are to be exported can be specified in a list. *ALL selects all Net-Storage volumes which are assigned to the specified pubsets.

FILE-TYPE =

Selects the file type of Net-Storage files that will be exported.

FILE-TYPE = <u>*ANY</u>

The Net-Storage files are selected irrespective of the file type.

FILE-TYPE = *BS2000

Only Net-Storage files of the type BS2000 are selected.

FILE-TYPE = *NODE-FILE

Only Net-Storage files of the type node file are selected.

SUPPORT = *PRIVATE-DISK(...)

Restricts export to files which reside on private disks and which have been imported, i.e. recorded in the catalog of a pubset.

VOLUMES = *ALL

Files on all (imported) private disks are exported.

VOLUMES = list-poss(150): <vsn 1..6>

Volume serial numbers of private disks. All files having at least one extent on the specified disks are exported.

CATALOG-ENTRIES-ONLY = <u>*NO</u> / *YES

Determines whether or not only the catalog entries of the specified files on private disk are exported.

SUPPORT = *TAPE

Only the catalog entries of tape files are exported.

JV-NAMES =

Serves to specify the job variables to be exported.

The nonprivileged user can also export other users' job variables by explicitly specifying the user ID. A prerequisite here is that FILE-ATTRIBUTES=*RESET-TO-STD is used. The foreign job variables are also exported if they are readable for the caller, either through shareability or co-ownership.

JV-NAMES = <u>*NONE</u>

No job variables are exported.

JV-NAMES = *OWN

All job variables of the user's own ID residing on any imported pubset (except for shared SF pubsets for which the home computer is the slave) are exported.

JV-NAMES = *ALL

All job variables residing on all imported pubsets (except for shared SF pubsets for which the home computer is the slave) are exported.

JV-NAMES = *FROM-FILE(...)

The path names of the job variables to be exported are taken from a file. The nonprivileged caller must be owner or co-owner of this file. This list file must be a SAM file with variable-length records containing one path name per record. Only upper-case characters may be used.

LIST-FILE-NAME = <filename 1..54 without-gen-vers>

Path name of the list file.

JV-NAMES = *FROM-LIBRARY-ELEMENT(...)

The path names of the job variables which are to be exported are taken from a PLAM library element (type S). The library element consists of records of variable length and contains one path name per record. Only upper-case letters may be used.

LIBRARY = <filename 1..54 without-gen-vers>

Name of the PLAM library.

ELEMENT = <composed-name 1..64 with-under>

Name of the type-S element. The element of the highest existing version is used.

JV-NAMES = list-poss(20): <filename 1..80 without-vers-with-wild> / <partial-filename 2..79 with-wild>

The path names of the job variables to be exported are specified directly. A list of up to 20 names may be specified.

The job variables can alternatively be selected using wildcards. In the case of shared pubsets, the replacement of wildcards for catalog IDs does not refer to SF pubsets for which the home computer is the slave.

EXCEPT-JV-NAMES =

Serves to specify job variables that are to be excluded from export.

EXCEPT-JV-NAMES = <u>*NONE</u>

All job variables specified with the JV-NAMES operand are to be exported.

EXCEPT-JV-NAMES = *FROM-FILE(...)

The path names of the job variables to be excluded from export are to be taken from a file. The nonprivileged caller must be owner or co-owner of this file. This list file must be a SAM file with variable-length records containing one path name per record. Only upper-case characters may be used.

LIST-FILE-NAME = <filename 1..54 without-gen-vers>

Path name of the list file.

EXCEPT-JV-NAMES = *FROM-LIBRARY-ELEMENT(...)

The path names of the job variables which are not to be exported are taken from a PLAM library element (type S). The library element consists of records of variable length and contains one path name per record. Only upper-case letters may be used.

LIBRARY = <filename 1..54 without-gen-vers>

Name of the PLAM library.

ELEMENT = <composed-name 1..64 with-under>

Name of the type-S element. The element of the highest existing version is used.

EXCEPT-JV-NAMES = list-poss(20): <filename 1..80 without-vers-with-wild> / <partial-filename 2..79 with-wild>

The path names of the job variables to be excluded from export are specified directly. A list of up to 20 names may be specified. The first character of the job variable names must not be a hyphen.

The job variables can alternatively be selected using wildcards. In the case of shared pubsets, the replacement of wildcards for catalog IDs does not refer to SF pubsets for which the home computer is the slave.

NEW-JV-NAMES =

This operand allows job variables to be exported under new names. Job variables can only be renamed during export without a directory file.

The user must ensure that the new path name conforms to the BS2000 naming conventions. The total length must not exceed 54 characters; this implies that the job variable name without user ID and catalog ID should not exceed 38 characters (to allow for the catalog ID extension). The new job variable name is formed as follows: :<cat-id>:\$<user-id>.old-jvname-without-cat-user.<suffix>

NEW-JV-NAMES = <u>*SAME</u>

The job variables are exported under their original names.

NEW-JV-NAMES = *BY-RULE(...)

The job variables are to be renamed using a common rule.

NEW-CATALOG-ID = <u>*SAME</u> / <cat-id>

The job variables may be exported under a different catalog ID. The catalog ID must be specified without colons. The user ID must have a JOIN entry for this catalog. Unless otherwise specified, the job variables are exported under their original catalog ID.

NEW-USER-ID = <u>*SAME</u> / <name 1..8>

The job variables may be exported under a different user ID. The user ID must be specified without a leading "\$" character.

Unless otherwise specified, the job variables are exported under their original user ID.

PREFIX = <u>*NONE</u> / <name 1..8>

A prefix of up to 8 characters may be added to the job variable name, automatically separated from the job variable name by a period (partial qualification). The prefix must not contain any characters that are prohibited for job variable names. Unless otherwise specified, no prefix is added to the job variable names.

SUFFIX = <u>*NONE</u> / <composed-name 1..8>

A suffix of up to 8 characters may be added to the job variable name, automatically separated from the job variable name by a period (partial qualification). The suffix must not contain any characters that are prohibited for job variable names. Unless otherwise specified, no suffix is added to the job variable names.

EXPORTED-ENVIRONMENT =

Specifies the file / job variable attributes to be retained in the save file.

EXPORTED-ENVIRONMENT = <u>*KEEP</u>

All attributes are retained.

EXPORTED-ENVIRONMENT = *PARAMETERS(...)

Detailed specification of the attributes to be modified.

FILE-ATTRIBUTES = <u>*KEEP</u> / *RESET-TO-STD

Specifies whether the password and access protection attributes are to be retained or set to the default value.

CAT-AND-USER-ID = <u>*KEEP</u> / *IGNORE

Specifies whether or not the catalog ID and user ID are to be retained. If the catalog ID and user ID are not transcribed to the save file, the files or job variables can be imported without knowledge of the exporting catalog/user ID. If files were exported with the specification CAT-AND-USER-ID=*IGNORE, the catalog and user ID cannot be renamed when imported (HSMS statement IMPORT-FILES).

CATALOG-FORMAT = <u>*KEEP</u> / *BEFORE-OSD-V1

Specifies whether the catalog format is to be retained or converted to the format of the BS2000 versions preceding BS2000/OSD-BC V1.0.

DELETE-FILES-AND-JV = <u>*NO</u> / *YES(...)

Defines whether the exported files and job variables are to be deleted after being written to the export volumes.

DELETE-FILES-AND-JV = *YES(...)

The exported files and job variables are deleted.

Exception

Files and job variables of the SYSHSMS ID are excluded from deletion.

Deletion can be restricted by specifying which file and job variable protection attributes are to be respected:

PROTECTION-RESPECTED = *ALL

Deletion is to be restricted to files and job variables without password protection, with write access and whose retention period has expired.

PROTECTION-RESPECTED = *PASSWORDS

Deletion is to be restricted to files and job variables without password protection.

PROTECTION-RESPECTED = *NONE

This operand value is only available to the HSMS administrator. All files and job variables are to be deleted, irrespective of their protection attributes.

PASSWORDS = <u>*NONE</u> / *SECRET-PROMPT / list-poss(63): <c-string 1..4> / <x-string 1..8> / <integer -2147483648..2147483647>

If the files or job variables to be exported are protected by a password, the passwords must be specified here.

The PASSWORDS operand has the following special characteristics:

- The password entered is not logged.
- The input field is automatically blanked out in an interactive dialog.
- In unguided dialog and foreground procedures, the entry *SECRET or ^ permits concealed input of the password.

DIRECTORY-NAME =

Determines whether a directory is used for the export run.

DIRECTORY-NAME = *<u>NONE</u>

A directory is not used for the export run.

DIRECTORY-NAME = <filename 1..54 without-gen-vers>(...)

The specified directory is used for the export run. The nonprivileged caller must be owner or co-owner of this directory.

If the name of an SM directory is specified, the request is rejected.

NEW-DIRECTORY = <u>*NO</u> / *YES

Determines whether or not the specified directory is created.

SAVE-DIRECTORY = <u>*NO</u> / *YES

Determines whether or not the directory is written to the export volume as the last file in the export run.

SAVE-FILE =

Defines the save file to which the exported files are to be written.

SAVE-FILE = *NEW(...)

The exported files are to be written to a new save file. The following attributes for this save file can be defined here:

RETENTION-PERIOD = 0 / <integer 0..16383 days>

Physical retention period in days. During this period, neither the save file nor the save volume may be modified or deleted.

USER-ACCESS = <u>*ALL-USERS</u>

The save file is created as a shareable file. The data can be imported under a different user ID.

USER-ACCESS = *OWNER-ONLY

The save file is created as a non-shareable file. The data can be imported only under the same user ID.

SAVE-FILE-PASSWORD = <u>*NONE</u> / *SECRET-PROMPT /

<c-string 1..4> / <x-string 1..8> / <integer -2147483648..2147483647>

The save file to be created can be assigned a password which must be entered when the file is continued or imported.

The SAVE-FILE-PASSWORD operand has the following special characteristics:

- The password entered is not logged.
- The input field is automatically blanked out in an interactive dialog.
- In unguided dialog and foreground procedures, the entry *SECRET or ^ permits concealed input of the password.

SAVE-FILE = *CONTINUE(...)

The save file, which can subsequently be defined in greater detail, is continued. Continuation is subject to the same restrictions as the CONTINUE operand of the EXPORT statement in the software product ARCHIVE (see the EXPORT statement in the "ARCHIVE" manual [2]).

SAVE-FILE-ID = <u>*NOT-SPECIFIED</u>

The save file to be continued is not defined by the SFID but rather by the volume on which it resides.

SAVE-FILE-ID = *LATEST

Only if a directory is used: the most recently created save file is continued.

SAVE-FILE-ID = <composed-name 15..15>

The specified save file is continued. The save file ID must be specified in the following format: S.yymmdd.hhmmss

VOLUMES = <u>*NOT-SPECIFIED</u>

Only if a directory is used: the volume is taken from the directory.

VOLUMES = list-poss(16): <vsn 1..6>

The most recently written volume is specified.

When creating the save file, a separate volume can be specified for each parallel run.

COMPRESS-FILES = <u>*NO</u> / *YES

Determines whether or not data is compressed before being written to the output volume.

TO-STORAGE = <u>*TAPE(...)</u>

The files are exported to tape. The volumes can be defined in greater detail; if two or more volumes are specified, they all must be of the same device type.

VOLUMES = <u>*FROM-POOL</u>

Only if a directory is used:

the volumes are taken from the volume pool of the specified archive or the associated MAREN pool.

VOLUMES = *FROM-OPERATOR

The volumes are to be allocated by the operator on request.

VOLUMES = list-poss(100): <vsn 1..6>

List of volume serial numbers, which will be requested in the specified order.

DEVICE-TYPE = <u>*STD</u> / <device>

Device type of the requested volumes. The device type must belong to the class "TAPE". Only device types known in the system are accepted. In interactive mode, DEVICE-TYPE=? calls up a list of the available device types.

The default is the value set by the S2-DEVICE-TYPE operand of the HSMS statement MODIFY-HSMS-PARAMETERS.

LOCATION = <u>*ANY</u> / <alphanum-name 1..8>

Location used for requesting volumes. This location must be known to MAREN. If the location manager is in use, the location should be properly defined in MARENLM. Otherwise MAREN ignores the specified value.

If MAREN is not in use, you must specify the value *ANY for LOCATION.

LOCATION = <u>*ANY</u>

No location is used.

OPERATION-CONTROL =

Allows you to define parameters for the execution of the export run.

OPERATION-CONTROL = <u>*STD</u>

The default values of the operands described below apply.

OPERATION-CONTROL = *PARAMETERS(...)

The following operands which control the export run can be modified:

REQUEST-NAME = <u>*STD</u> / <name 1..8>

Request name that can be used in the HSMS request management statements (DELETE-REQUESTS, RESTART-REQUESTS and SHOW-REQUESTS) to refer to this request. The name is extended internally by a prefix derived from the user ID (or SYSHSMS for the HSMS administrator) and a suffix in the form of a time stamp. Unless otherwise specified, the request name is formed by the short code "EXF#" and the TSN of the calling user task yyyy as follows: EXF#yyyy.

REQUEST-DESCRIPTOR = <u>*NONE</u> / <text 1..60>

It is possible to enter any text that describes the request in more detail. This text is displayed at the operator console when the request is started. The text can be output using the HSMS statement SHOW-REQUESTS.

EXPRESS-REQUEST = <u>*NO</u> / *YES

This operand is only available to the HSMS administrator. Determines whether tape access is to take place during the sessions defined for express requests.

CONTROL-JV = <u>*NONE</u> / <filename 1..54 without-gen-vers>

Specifies the name of a job variable that HSMS supplies with various values corresponding to important actions performed by HSMS/ARCHIVE. The nonprivileged caller must be owner or co-owner of this job variable. The user issuing the request can query the job variable to obtain an overview of the current

processing status. How to use the job variable is described in the "HSMS Vol. 1" manual [1] in the section "Job variable for request monitoring".

WAIT-FOR-COMPLETION = <u>*NO</u> / *YES

Specifies whether the user wishes to wait until processing of his or her request has been completed (synchronous processing) or whether control is to be returned to the user after the validity of the statement has been checked (asynchronous processing). The maximum wait times for batch tasks and interactive tasks are different and are determined by preset global HSMS parameters.

Interactive tasks are permitted to carry out synchronous statement processing during tape sessions only.

CATALOG-ID-MODE = <u>*YES</u> / *NO

Determines whether the data is written to the save file with or without a catalog ID (corresponds to the CATID operand in ARCHIVE).

PARALLEL-RUNS = 1 / <integer 1..16>

Number of simultaneously active backup tasks (ARCHIVE subtasks). For backups, a tape device must be available for each task. Unless otherwise specified, only one save task is running.

For further information on parallel processing see the "HSMS Vol. 1" manual [1].

WRITE-CHECKPOINTS = <u>*YES</u> / *NO

Defines whether any checkpoints are to be written to the ARCHIVE checkpoint file during processing; these checkpoints permit a request to be restarted following an interruption (state INTERRUPTED).

TAPE-CONTROL =

Defines the parameters which are relevant for export to tape.

TAPE-CONTROL = <u>*STD</u>

The default values of the operands described below apply.

TAPE-CONTROL = *PARAMETERS(...)

The operands relevant for export to tape can be modified as follows:

BLOCKING-FACTOR = <u>*STD</u> / <integer 2..15 2Kbyte> / *MAX

Blocking factor to be used for writing the save file to tape, specified as the number of 2-Kbyte blocks (PAM pages) written to tape in a single input/output operation. As the higher blocking factor means that the occupancy level of the volume and the tape processing performance improve, values below 15 should not be selected. When the default value *STD is selected, the default values of the ARCHIVE parameters apply (BLOCK-SIZE-TAPE for tapes, BLOCK-SIZE-T-C for magnetic tape cartridges).

*MAX selects the maximum blocking factor possible in the current BS2000 version. Currently this is the value 128.

UNLOAD-TAPE = <u>*NO</u> / *YES

Specifies whether or not tapes are to be unloaded after processing.

PERFORMANCE-ANALYSIS =

Specifies whether a statistics file is to be produced for each ARCHIVE subtask. ARCHIVE writes a new line to this statistics file:

- when it opens a save file ARCHIVE.SAVE.FILE.
- when it closes this save file.
- whenever it begins saving or restoring a new file.
- every 2 seconds while it is saving/restoring.

This gives a detailed overview of the ARCHIVE activities taking place during the save and restore operations.

PERFORMANCE-ANALYSIS = <u>*NO</u>

No statistics file is to be produced.

PERFORMANCE-ANALYSIS = *YES(...)

A statistics file is to be produced for each ARCHIVE subtask.

SEPARATOR = ; / <c-string 1..1>

Character that is inserted between the different fields in the statistics files. This enables programs such as EXCEL or LOTUS to differentiate the different fields. The default value is ";". This corresponds to the EXCEL default setting.

REPORT =

Determines whether a report is to be output for this export request and to determine the scope of this report.

REPORT = <u>*SUMMARY</u>

A summary of the results of the export request, including any error messages, is to be output.

REPORT = *FULL

A full report is to be output, including a list of all exported files.

REPORT = *NONE

No report is to be output.

OUTPUT =

Specifies where the report is to be output.

OUTPUT = <u>*PRINTER</u>

The report for this export request is to be printed.

OUTPUT = *MAIL

The report for this export request is sent as an email attachment to the address which is entered in the caller's user entry. If it is not possible to send the report by email, it is printed out.

OUTPUT = *LIBRARY-ELEMENT(...)

The report for this export request is edited and output to the specified PLAM library element (type P). If this is not possible, the report is printed out.

LIBRARY = <filename 1..54 without-gen-vers>

Name of the PLAM library.

ELEMENT = <composed-name 1..64 with-under>

Name of the element. A type P element is created with a version which contains the user ID plus the date and time.

OUTPUT = <filename 1..54 without-gen-vers>

The report for this export request is to be prepared for printing and written to the specified file.

If the file already exists, the following applies:

- if it is a non-empty SAM file, it is continued
- if not, the report is printed.

For nonprivileged callers the report files must be under the user's own user ID. If not, co-ownership is a prerequisite.

Example

A nonprivileged user exports files using mainly default values, but specifies the volume; his TSN is 1234

//EXPORT-FILES FILE-NAMES=*OWN, // TO-STOR=*TAPE(VOLUMES=tape01,DEVICE-TYPE='t6250')

- All files under his user ID are exported from all imported pubsets; job variables are not exported.
- The data is written to tape, using the tape with VSN 'TAPE01' and a recording density of 6250 bpi.
- The files are not deleted after export.
- The request is given the name EXF#1234.
- The retention period is 0 days.
- The request is processed asynchronously.
- A summary report is output to the printer.

IMPORT-FILES Import files and job variables

This statement is the counterpart of EXPORT-FILES. It is used for importing files and job variables from an EXPORT backup to a BS2000 system.

Files and job variables can on the one hand be transferred from exported backup volumes and renamed using the SINGLE-SVID structure. On the other hand, files and job variables can be transferred from exported backup volumes and renamed using the SEVERAL-SVID structure if the SVIDs are known and are specified as values under the SAVE-FILE-ID suboperand.

A directory created during the export run can be used but must be imported in a separate import run.

A directory which was saved to the save file with SAVE-DIRECTORY=*YES (with BACKUP-, ARCHIVE- or EXPORT-FILES) can be restored from the relevant volume or pubset with IMPORT-FILES with FILE-NAMES=*DIRECTORY.

IMPORT-FILES requests are entered in the HSMS global request file. In order to be able to output IMPORT-FILES jobs, users with an SM pubset as their default pubset must specify SHOW-REQUESTS ENVIRONMENT=*SINGLE-FEATURE.

This statement has different formats for nonprivileged users and HSMS administrators. Privileged operands or operand values are highlighted in gray.


Format

IMPORT-FILES	Alias: IMF
FILE-NAMES = *OWN / *ALL / *NONE / *DIRECTORY / *SELECTED /	
*FROM-FILE() / *FROM-LIBRARY-ELEMENT() /	
list-poss(20): <filename 180="" with-wild="" without-vers=""> / <partial-filenar< td=""><td>me 279 with-wild></td></partial-filenar<></filename>	me 279 with-wild>
*FROM-FILE()	
LIST-FILE-NAME = <filename 154="" without-gen-vers=""></filename>	
*FROM-LIBRARY-ELEMENT()	
LIBRARY = <filename 154="" without-gen-vers=""></filename>	
,ELEMENT = <composed-name 164="" with-under=""></composed-name>	
,EXCEPT-FILE-NAMES = <u>*NONE</u> / *FROM-FILE() / *FROM-LIBRARY-ELEMENT(.) /
list-poss(20): <filename 180="" with-wild="" without-vers=""> / <partial-file< td=""><td>ename 279 with-wild></td></partial-file<></filename>	ename 279 with-wild>
*FROM-FILE()	
LIST-FILE-NAME = <filename 154="" without-gen-vers=""></filename>	
*FROM-LIBRARY-ELEMENT()	
LIBRARY = <filename 154="" without-gen-vers=""></filename>	
,ELEMENT = <composed-name 164="" with-under=""></composed-name>	
,NEW-FILE-NAMES = <u>*SAME</u> / *BY-RULE()	
*BY-RULE()	
NEW-CATALOG-ID = <u>*SAME</u> / <cat-id></cat-id>	
,NEW-USER-ID = <u>*SAME</u> / <name 18=""></name>	
, PREFIX = <u>*NONE</u> / <name 18=""></name>	
,SUFFIX = <u>*NONE</u> / <composed-name 18=""></composed-name>	
,ORIGINAL-SUPPORT = <u>*ANY</u> / *PUBLIC-DISK() / *PRIVATE-DISK()	
*PUBLIC-DISK()	
STORAGE-TYPE = *ANY / * PUB LIC- SPACE / * NET-STOR AGE()	
*NET-STORAGE()	
VOLUMES = *ALL / list-poss(150): <vsn 16=""></vsn>	
,FILE-TYPE = <u>*ANY</u> / *BS2000 / *NODE-FILE	
*PRIVATE-DISK()	
VOLUMES = list-poss(150): <vsn 16=""></vsn>	

(part 1 of 4)

```
,NEW-SUPPORT = *PUBLIC-DISK(...) / *PRIVATE-DISK(...)
  *PUBLIC-DISK(...)
       STORAGE-TYPE = *STD / *PUBLIC-SPACE / *NET-STORAGE(...)
          *NET-STORAGE(...)
            VOLUME = <vsn 1..6>
  *PRIVATE-DISK(...)
       VOLUMES = list-poss(150): <vsn 1..6>
       ,DEVICE-TYPE = STDDISK / <device>
,JV-NAMES = *NONE / *OWN / *ALL / *SELECTED / *FROM-FILE(...) / *FROM-LIBRARY-ELEMENT(...) /
             list-poss(20): <filename 1..80 without-gen-vers with-wild> / <partial-filename 2..79 with-wild>
  *FROM-FILE(...)
       LIST-FILE-NAME = <filename 1..54 without-gen-vers>
  *FROM-LIBRARY-ELEMENT(...)
       LIBRARY = <filename 1..54 without-gen-vers>
       .ELEMENT = <composed-name 1..64 with-under>
.EXCEPT-JV-NAMES = *NONE / *FROM-FILE(...) / *FROM-LIBRARY-ELEMENT(...) /
               list-poss(20): <filename 1..80 without-gen-vers with-wild> / <partial-filename 2..79 with-wild>
  *FROM-FILE(...)
       LIST-FILE-NAME = <filename 1..54 without-gen-vers>
  *FROM-LIBRARY-ELEMENT(...)
       LIBRARY = <filename 1..54 without-gen-vers>
       ,ELEMENT = <composed-name 1..64 with-under>
,NEW-JV-NAMES = *SAME / *BY-RULE(...)
  *BY-RULE(...)
       NEW-CATALOG-ID = *SAME / <cat-id>
       ,NEW-USER-ID = *SAME / <name 1..8>
       ,PREFIX = *NONE / <name 1..8>
       ,SUFFIX = *NONE / <composed-name 1..8>
,PASSWORDS = *NONE / *SECRET-PROMPT / list-poss(63): <c-string 1..4> / <x-string 1..8> /
               <integer -2147483648..2147483647>
,RELEASE-UNUSED-SPACE = *YES / *NO
,FILE-CONVERSION = *STD / *NO / *CONV-FORMAT
```

(part 2 of 4)



(part 3 of 4)



(part 4 of 4)

FILE-NAMES =

Specifies the files to be imported. Specification of this operand is mandatory. The user can further restrict the selection made here by means of the operands EXCEPT-FILE-NAMES and ORIGINAL-SUPPORT (restricted to the HSMS administrator).

A file cannot be imported unless the pubset to which it is to be imported is available and the user ID involved has a JOIN entry for this pubset. Otherwise, the user ID must be renamed via NEW-FILE-NAMES (see page 249).



You can change this behavior as follows using an optional REP:

When a user ID is missing on the available pubset, it is automatically entered in the pubset's user catalog, and the files can thus be created. A message indicates that a new user ID has been created.

FILE-NAMES = *OWN

All files under the user's own ID in the save file are imported.

FILE-NAMES = *ALL

All files in the save file are imported. For nonprivileged users *ALL has the same effect as *OWN.

FILE-NAMES = *DIRECTORY

The directory that was saved on the specified volume with SAVE-DIRECTORY=*YES is restored under the same name. In the event of multiple backups the last directory saved is imported.

FILE-NAMES = *NONE

No files are imported.

FILE-NAMES = *SELECTED

The path names of the files to be imported are to be taken from a list that was compiled within the same HSMS run by means of the HSMS statement SELECT-FILE-NAMES.

FILE-NAMES = *FROM-FILE(...)

The path names of the files to be imported are to be taken from a file. The nonprivileged caller must be owner or co-owner of this file. This list file must be a SAM file with variable-length records containing one path name per record. Only upper-case characters may be used. The list file can be created, for instance, by means of the HSMS statement SELECT-FILE-NAMES or the BS2000 command SHOW-FILE-ATTRIBUTES.

LIST-FILE-NAME = <filename 1..54 without-gen-vers>

Path name of the list file.

FILE-NAMES = *FROM-LIBRARY-ELEMENT(...)

The path names of the files which are to be imported are taken from a PLAM library element (type S). The library element consists of records of variable length and contains one path name per record. Only upper-case letters may be used.

LIBRARY = <filename 1..54 without-gen-vers>

Name of the PLAM library.

ELEMENT = <composed-name 1..64 with-under>

Name of the type-S element. The element of the highest existing version is used.

FILE-NAMES = list-poss(20): <filename 1..80 without-vers-with-wild> / <partial-filename 2..79 with-wild>

The path names of the files to be imported are specified directly. A list of up to 20 names may be specified.

The file names may be specified as fully or partially qualified names, with or without a catalog/user ID. If required, the file name is extended by the user ID of the request and the default catalog ID of the user ID.

The files can alternatively be selected using wildcards. Note, however, that only the HSMS administrator may use wildcards for user ID specification. The wildcards are replaced in accordance with the file names listed in the save file.

The following applies to file generations: when specifying fully qualified file names, the specification of a generation number (version) is permissible. Only the specified generations will be imported.

EXCEPT-FILE-NAMES =

Serves to specify files that are to be excluded from import.

EXCEPT-FILE-NAMES = <u>*NONE</u>

All files specified with the FILE-NAMES operand are to be imported.

EXCEPT-FILE-NAMES = *FROM-FILE(...)

The path names of the files to be excluded from import are to be taken from a file. The nonprivileged caller must be owner or co-owner of this file. Only upper-case characters may be used. This list file must be a SAM file with variable-length records containing one path name per record. The list file can be created, for instance, by means of the BS2000 command SHOW-FILE-ATTRIBUTES.

LIST-FILE-NAME = <filename 1..54 without-gen-vers>

Path name of the list file.

EXCEPT-FILE-NAMES = *FROM-LIBRARY-ELEMENT(...)

The path names of the files which are not to be imported are taken from a PLAM library element (type S). The library element consists of records of variable length and contains one path name per record. Only upper-case letters may be used.

LIBRARY = <filename 1..54 without-gen-vers>

Name of the PLAM library.

ELEMENT = <composed-name 1..64 with-under>

Name of the type-S element. The element of the highest existing version is used.

EXCEPT-FILE-NAMES = list-poss(20): <filename 1..80 without-vers-with-wild> / <partial-filename 2..79 with-wild>

The path names of the files to be excluded from import are specified directly. A list of up to 20 names may be specified.

The first character of the file names must not be a hyphen. The file names may be specified as fully or partially qualified names, with or without a catalog/user ID. If required, the file name is extended by the user ID of the request and the default catalog ID.

The files can alternatively be selected using wildcards. Note, however, that only the HSMS administrator may use wildcards for user ID specification because only the HSMS administrator is allowed to specify other user IDs. Wildcards are replaced using the file names contained in the directory file.

The following applies to file generations: when specifying fully qualified file names, the specification of a generation number (version) is permissible. Only the specified generations will be excluded from import.

NEW-FILE-NAMES =

The files can be renamed before being imported. The user must ensure that the new path name conforms to the BS2000 conventions governing names. The total length must not exceed 54 characters; this implies that the file name without user ID and catalog ID should not exceed 38 characters (to allow for its extension by the catalog ID). The new file name is formed as follows:

:<cat-id>:\$<user-id>.<prefix>.old-filename-without-cat-user.<suffix>

NEW-FILE-NAMES = <u>*SAME</u>

The files are to be restored under their original names.

NEW-FILE-NAMES = *BY-RULE(...)

The files are to be renamed using a common rule.

NEW-CATALOG-ID = <u>*SAME</u> / <cat-id>

The files may be imported under a different catalog ID. The catalog ID must be specified without a colon. The user ID must have a JOIN entry for this catalog. Unless otherwise specified, the files are imported under their original catalog ID.

NEW-USER-ID = <u>*SAME</u> / <name 1..8>

The files may be imported under a different user ID. The user ID must be specified without a leading " \$ " character.

Unless otherwise specified, the files are imported under their original user ID.

Nonprivileged users have only one opportunity to rename the user ID: only the user's own ID can be specified for the imported files. The user's own LOGON ID must be specified in the NEW-USER-ID operand.

PREFIX = <u>*NONE</u> / <name 1..8>

A prefix of up to 8 characters may be added to the file name and is automatically separated from the file name by a period (partial qualification). The prefix must not contain any letters that are prohibited for file names.

Unless otherwise specified, no prefix is added to the file names.

SUFFIX = <u>*NONE</u> / <composed-name 1..8>

A suffix of up to 8 characters may be added to the file name and is automatically separated from the file name by a period (partial qualification). The suffix must not contain any letters that are prohibited for file names.

Unless otherwise specified, no suffix is added to the file names.

ORIGINAL-SUPPORT =

The files to be imported can be selected according to the type of volume (public disk, private disk or tape) on which they resided before they were exported.

ORIGINAL-SUPPORT = <u>*ANY</u>

The type of volume from which the files originate is not a selection criterion.

ORIGINAL-SUPPORT = *PUBLIC-DISK(...)

Only files originating from from the disks of a pubset or of an assigned Net-Storage volume are imported.

STORAGE-TYPE =

Selects the storage type for the public volume from which the files originate.

STORAGE-TYPE = <u>*ANY</u>

The files are imported irrespective of the storage type. They can come from the disks of a pubset or a Net-Storage volume.

STORAGE-TYPE = *PUBLIC-SPACE

Only files which come from the disks of a pubset are imported. Files from a Net-Storage volume are ignored.

STORAGE-TYPE = *NET-STORAGE(...)

Only files which come from a Net-Storage are imported.

VOLUME = *ALL / list-poss(150): <vsn 1..6>

Specifies the VSN of one or more Net-Storage volumes from which the files are imported. *ALL selects all Net-Storage volumes.

FILE-TYPE =

Selects the file type of Net-Storage files that will be imported.

FILE-TYPE = <u>*ANY</u>

The Net-Storage files are selected irrespective of the file type.

FILE-TYPE = *BS2000

Only Net-Storage files of the type BS2000 are selected.

FILE-TYPE = *NODE-FILE

Only Net-Storage files of the type node file are selected.

ORIGINAL-SUPPORT = *PRIVATE-DISK(...)

Only files originating from private disks can be imported.

VOLUMES = list-poss(150): <vsn 1..6>

Volume serial numbers of the private disks.

NEW-SUPPORT =

Defines the volumes to which the files to be imported are to be written.

NEW-SUPPORT = <u>*PUBLIC-DISK(...)</u>

The files are written to the disks of the pubset concerned or to assigned Net-Storage volumes.

STORAGE-TYPE =

Selects the storage type for public volumes.

STORAGE-TYPE = <u>*STD</u>

The files are written to public volumes. The standard storage type set for the pubset concerned is selected (see the SHOW-PUBSET-ATTRIBUTES command).

STORAGE-TYPE = *PUBLIC-SPACE

The files are only written to disks of the pubset concerned.

STORAGE-TYPE = *NET-STORAGE(...)

The files are only written to the Net-Storage which is assigned to the pubset concerned.

VOLUME = <vsn 1..6>

Specifies the VSN of the Net-Storage volume to which the files are written.

NEW-SUPPORT = *PRIVATE-DISK(...)

The files are to be written to private disks. All disks must be of the same device type.

VOLUMES = list-poss(150): <vsn 1..6>

Volume serial numbers of the private disks.

DEVICE-TYPE = STDDISK / <device>

Device type of the private disks. The default setting STDDISK selects the default device type. Only device types known in the system are accepted. In interactive mode, DEVICE-TYPE=? calls up a list of the available device types.

JV-NAMES =

Specifies the job variables to be imported.

A job variable cannot be imported unless the pubset to which it is to be imported is available and the user ID involved has a JOIN entry for this pubset. If this is not the case, the user ID must be renamed (see the NEW-JV-NAMES operand).

The nonprivileged caller can restore job variables on foreign IDs provided write access rights and co-ownership are given.

JV-NAMES = <u>*NONE</u>

No job variables are to be imported.

JV-NAMES = *OWN

All job variables of the user's own ID in the save file to be imported.

JV-NAMES = *ALL

All job variables in the save file are to be imported.

However, unless imported by the HSMS administrator, job variables under other user IDs must be renamed to the user's own ID (see the NEW-JV-NAMES operand).

JV-NAMES = *SELECTED

The path names of the job variables to be imported are taken from a list that is created in the same HSMS run with the HSMS statement SELECT-JV-NAMES.

JV-NAMES = *FROM-FILE(...)

The path names of the job variables to be restored are taken from a file. The nonprivileged caller must be owner or co-owner of this file. This list file must be a SAM file with variable-length records containing one path name per record. Only upper-case characters may be used.

LIST-FILE-NAME = <filename 1..54 without-gen-vers>

Path name of the list file.

JV-NAMES = *FROM-LIBRARY-ELEMENT(...)

The path names of the job variables which are to be imported are taken from a PLAM library element (type S). The library element consists of records of variable length and contains one path name per record. Only upper-case letters may be used.

LIBRARY = <filename 1..54 without-gen-vers>

Name of the PLAM library.

ELEMENT = <composed-name 1..64 with-under>

Name of the type-S element. The element of the highest existing version is used.

JV-NAMES = list-poss(20): <filename 1..80 without-gen-vers-with-wild> / <partial-filename 2..79 with-wild>

The path names of the job variables to be imported are specified directly. A list of up to 20 names may be specified.

The job variables can alternatively be selected using wildcards. Note, however, that only the HSMS administrator may use wildcards for user ID specification.

The wildcards are replaced in accordance with the job variable names listed in the save file.

EXCEPT-JV-NAMES =

Serves to specify job variables that are to be excluded from import.

EXCEPT-JV-NAMES = <u>*NONE</u>

All job variable specified in the JV-NAMES operand are imported.

EXCEPT-JV-NAMES = *FROM-FILE(...)

The path names of the job variables to be excluded from import are to be taken from a file. The nonprivileged caller must be owner or co-owner of this file. This list file must be a SAM file with variable-length records containing one path name per record. Only upper-case characters may be used.

LIST-FILE-NAME = <filename 1..54 without-gen-vers>

Path name of the list file.

EXCEPT-JV-NAMES = *FROM-LIBRARY-ELEMENT(...)

The path names of the job variables which are not to be imported are taken from a PLAM library element (type S). The library element consists of records of variable length and contains one path name per record. Only upper-case letters may be used.

LIBRARY = <filename 1..54 without-gen-vers>

Name of the PLAM library.

ELEMENT = <composed-name 1..64 with-under>

Name of the type-S element. The element of the highest existing version is used.

EXCEPT-JV-NAMES = list-poss(20): <filename 1..80 without-vers-with-wild> / <partial-filename 2..79 with-wild>

The path names of the job variables to be excluded from import are specified directly. A list of up to 20 names may be specified. The first character of the job variable names must not be a hyphen.

The job variables can alternatively be selected using wildcards. Wildcards are replaced using the job variable names contained in the save file.

NEW-JV-NAMES = <u>*SAME</u> / *BY-RULE(...)

If the NEW-USER-ID operand and the LOGON use ID are the same, all users can specify a user ID which differs from that of the save run.

The job variables can be renamed with NEW-JV-NAMES=*BY-RULE(...) before being imported. The suboperands and options available are the same as for files (see NEW-FILE-NAMES=*BY-RULE(...) on page 249).

PASSWORDS = *NONE / *SECRET-PROMPT / list-poss(63): <c-string 1..4> / <x-string 1..8> / <integer -2147483648..2147483647>

If files or job variables to be imported are protected by a read password, or if the save file was assigned a password, the passwords must be specified here. The HSMS administrator does not need to specify a password.

If a directory file is used and it is protected by passwords, all users must specify the read password and the write password.

The PASSWORDS operand has the following special characteristics:

- The password entered is not logged.
- The input field is automatically blanked out in an interactive dialog.
- In unguided dialog and foreground procedures, the entry *SECRET or ^ permits concealed input of the password.

RELEASE-UNUSED-SPACE = <u>*YES</u> / *NO

Determines whether or not unused storage space (difference between the last-page pointer and the file size) is to be released after files are imported.

FILE-CONVERSION =

Determines whether files whose PAM key format is different from that of the output volume are to be converted when imported. This operand is ignored for job variables.

If *STD or *CONV-FORMAT is specified, the PAMINT routine in \$TSOS.SYSLNK.PAMINT must be used.

If a converted file to be imported already exists, it is always reorganized and RELEASE-UNUSED-SPACE is ignored.

FILE-CONVERSION = <u>*STD</u>

During an import run to an NK disk, files with a PAM key are converted by PAMINT according to the following rules:

- K-ISAM files to NK-ISAM files (BLOCK-CONTROL-INFO=*WITHIN-DATA-BLOCK)
- K-SAM files to NK-SAM files (BLOCK-CONTROL-INFO=*WITHIN-DATA-BLOCK)
- K-UPAM files to NK-UPAM files (BLOCK-CONTROL-INFO=*NO)
 PAM files whose structure is known (load modules, libraries) are converted accordingly; if the structure of PAM files is unknown, the PAM key information is lost. A message is displayed if the PAM key contained information.

FILE-CONVERSION = *NO

Files with a PAM key are not converted when imported to an NK disk, which means they are not imported.

FILE-CONVERSION = *CONV-FORMAT

During an import run to an NK disk, files with a PAM key are converted by PAMINT to "CONV format". The imported file contains all PAM keys at the end of the file in separate blocks.

REPLACE-FILES-AND-JV = <u>*NO</u> / *YES(...)

Determines whether already existing files and job variables are to be overwritten when the file is imported.

REPLACE-FILES-AND-JV = *YES(...)

Existing files and job variables are to be overwritten. In addition, the user can specify if and to what extent the file protection attributes, if any, are to be respected:

PROTECTION-RESPECTED = <u>*ALL</u>

Restricts overwriting to files and job variables that are not protected by a password, that permit write access, and whose retention period has expired.

PROTECTION-RESPECTED = *PASSWORDS

Restricts overwriting to files and job variables that are not protected by a password.

PROTECTION-RESPECTED = *NONE

This operand value is only available to the HSMS administrator. All files and job variables are to be overwritten, irrespective of their protection attributes.

REORGANIZE-SPACE = <u>*YES</u> / *NO

Determines whether the existing files are to be erased before the import operation or whether the file is to continue to occupy the same extents on the disk. The operand is evaluated with existing files only.

SAVE-FILE =

Defines the save file from which the files to be imported are to be retrieved.

Although the operand is called "SAVE-FILE", when working in a SEVERAL-SVID environment "SAVE-FILE" actually refers to a save *version*.

SAVE-FILE = <u>*BY-VOLUME(...)</u>

The save file or save version from which the files are to be imported is defined by the volume on which they reside.

SAVE-FILE-ID = <u>*NOT-SPECIFIED</u>

The save files on the specified volumes are selected irrespective of their save file ID.

SAVE-FILE-ID = <composed-name 15..15>

The files are imported either from the specified save file using the SINGLE-SVID structure or from the specified save version in a SEVERAL-SVID environment. The save file ID must be specified in the following format: S.yymmdd.hhmmss

VOLUMES = list-poss(100): <vsn 1..6>

Volume serial number of the volumes containing the save files with the files to be imported.

If a directory is to be imported with FILE-NAME=*DIRECTORY, the VSN of the volume on which the directory was saved must be specified (this is noted as the save tape in the report on the save or archive run).

VOLUMES = list-poss(16): *GROUPED-BY-RUN(...)

Only for importing in more than one parallel run:

a separate *GROUPED-BY-RUN specification must be made for each parallel run. Up to 16 entries can be made.

VOLUMES = list-poss(100): <vsn 1..6>

Volume serial number of the volumes in the individual parallel runs.

DEVICE-TYPE = <u>*STD</u> / <device>

Device type of the backup volumes. Only device types known in the system are accepted. In interactive mode, DEVICE-TYPE=? calls up a list of the available device types.

The default value is the value defined with the S2-DEVICE-TYPE operand of the MODIFY-HSMS-PARAMETERS statement.

SAVE-FILE = *FROM-DIRECTORY(...)

The save file from which the files are to be imported is selected from a directory.

DIRECTORY-NAME = <filename 1..54 without-gen-vers>

Directory written to the volume during the export run and previously imported in a separate run. The nonprivileged caller must be owner or co-owner of this directory.

SAVE-FILE-ID = <u>*LATEST</u>

The data is imported from the last save file in the specified directory.

SAVE-FILE-ID = <composed-name 15..15>

The data is either imported from the specified save file with SINGLE-SVID structure or from the specified save version in a SEVERAL-SVID environment. The save file ID must be specified in the following format: S.yymmdd.hhmmss

DEVICE-TYPE = <u>*STD</u> / <device>

Device type of the volume on which the save version resides. This must be specified only if the save version was created in an ARCHIVE version < V2.6B. In higher ARCHIVE versions, the device type used for backup is indicated in the directory. Only device types known in the system are accepted. In interactive mode, DEVICE-TYPE=? calls up a list of the available device types.

The default value is the value defined with the S2-DEVICE-TYPE operand of the MODIFY-HSMS-PARAMETERS statement.

SAVE-FILE = *BY-VOLUME-CATALOG(...)

MAREN V12.0 is required to use this operand. The associated volumes for a save file which is named exactly are ascertained by MAREN.

SAVE-FILE-ID = <composed-name 15..15>

The files are only imported from the save file specified. The save file ID must be specified as follows: S.yymmdd.hhmmss

SAVE-FILE = *BY-PUBLIC-DISK(...)

Restores the files/job variables from a save file. The save file is defined by the pubset on which it resides.

SAVE-FILE-ID = <composed-name 15..15>

The files/job variables are imported from the specified save file. The save file ID must be specified in the following format: S.yymmdd.hhmmss

PUBSET-ID = <cat-id 1..4>

Specifies the catid of the pubset where the save file is located.

DATE-AND-PROTECTION = *<u>STD-ATTRIBUTES</u> / *ORIGINAL-ATTRIBUTES

Specifies how the date and protection attributes of files and JVs are set.

DATE-AND-PROTECTION = *STD-ATTRIBUTES

The following default values are set for date and protection attributes:

Date/Protection attribute	Existing file/JV is overwritten	
	Yes	Νο
Password protection	As for saved file/JV	As for saved file/JV
USER-ACCESS	As for original on disk	*OWNER-ONLY
ACCESS	As for original on disk	*WRITE
BASIC-ACL, GUARDS	As for original on disk	*NONE
CREATION-DATE, EXPIRATION-DATE, LAST-ACCESS-DATE	Current date	Current date

DATE-AND-PROTECTION = *ORIGINAL-ATTRIBUTES

The date and protection attributes and taken from the saved catalog entries.

OPERATION-CONTROL =

Enables the user to define a number of parameters which are relevant for the execution of the import run.

OPERATION-CONTROL = <u>*STD</u>

The default values described for the operand apply to the following parameters.

OPERATION-CONTROL = *PARAMETERS(...)

The following parameters controlling the import run can be modified:

REQUEST-NAME = <u>*STD</u> / <name 1..8>

Request name that can be used in the HSMS request management statements (DELETE-REQUESTS, RESTART-REQUESTS and SHOW-REQUESTS) to refer to this request. The name is extended internally by a prefix derived from the user ID (or SYSHSMS for the HSMS administration) and a suffix in the form of a time stamp. Unless otherwise specified, the request name is formed by the short code "IMF#" and the TSN of the calling user task yyyy as follows: IMF#yyyy.

REQUEST-DESCRIPTOR = <u>*NONE</u> / <text 1..60>

It is possible to enter any text that describes the request in more detail. This text is displayed at the operator console when the request is started. The text can be output using the HSMS statement SHOW-REQUESTS.

EXPRESS-REQUEST = <u>*NO</u> / *YES

This operand is only available to the HSMS administrator. Determines whether tape access is to take place during the sessions defined for express requests.

CONTROL-JV = <u>*NONE</u> / <filename 1..54 without-gen-vers>

Specifies the name of a job variable that HSMS supplies with various values corresponding to important actions performed by HSMS/ARCHIVE.

The nonprivileged caller must be owner or co-owner of this job variable. The user issuing the request can query the job variable to obtain an overview of the current processing status. How to use the job variable is described in detail in the "HSMS Vol. 1" manual [1] in the section "Job variable for request monitoring".

WAIT-FOR-COMPLETION = <u>*NO</u> / *YES

Specifies whether the user wishes to wait until processing of his or her request has been completed (synchronous processing) or whether control is to be returned to the user after the validity of the HSMS statement has been checked (asynchronous processing). The maximum wait times for batch tasks and interactive tasks are different and are determined by global HSMS parameters.

Interactive tasks are permitted to carry out synchronous HSMS statement processing during tape sessions only.

CATALOG-ID-MODE = <u>*YES</u> / *NO

Determines whether or not the data in the save file has a catalog ID (corresponds to the CATID operand in ARCHIVE). Operand specification is the same as in the export run.

PARALLEL-RUNS = 1 / <integer 1..16>

Number of simultaneously active backup tasks (ARCHIVE subtasks). For backups, a tape device must be available for each task. Unless otherwise specified, only one save task is running.

For further information on parallel processing see the "HSMS Vol. 1" manual [1].

WRITE-CHECKPOINTS = <u>*YES</u> / *NO

Defines whether any checkpoints are to be written to the ARCHIVE checkpoint file during processing; these checkpoints permit a request to be restarted following an interrupt (INTERRUPTED state).

OPERATOR-INTERACTION = <u>*NOT-ALLOWED</u> / *ALLOWED

Determines whether messages requiring an operator response are to be output at the console (*ALLOWED) or not (*NOT-ALLOWED). If *NOT-ALLOWED applies, HSMS performs default handling (see the description of the PARAM statement in the "ARCHIVE" manual [2]).

TAPE-CONTROL =

Defines the parameters which are relevant for reading files from tape.

TAPE-CONTROL = <u>*STD</u>

The default values of the operands described below apply.

TAPE-CONTROL = *PARAMETERS(...)

You can modify the following operand for reading tapes:

UNLOAD-TAPE = <u>*NO</u> / *YES

Specifies whether or not tapes are to be unloaded after processing.

PERFORMANCE-ANALYSIS =

Specifies whether a statistics file is to be produced for each ARCHIVE subtask. ARCHIVE writes a new line to this statistics file:

- when it opens a save file ARCHIVE.SAVE.FILE.
- when it closes this save file.
- whenever it begins saving or restoring a new file.
- every 2 seconds while it is saving/restoring.

This gives a detailed overview of the ARCHIVE activities taking place during the save and restore operations.

PERFORMANCE-ANALYSIS = <u>*NO</u>

No statistics file is to be produced.

PERFORMANCE-ANALYSIS = *YES(...)

A statistics file is to be produced for each ARCHIVE subtask.

SEPARATOR = ; / <c-string 1..1>

Character that is inserted between the different fields in the statistics files. This enables programs such as EXCEL or LOTUS to differentiate the different fields. The default value is ";". This corresponds to the EXCEL default setting.

REPORT =

Defines whether a report is to be output for this import request and to determine the scope of this report.

REPORT = <u>*SUMMARY</u>

A summary of the results of the import request, including any error messages, is to be output.

REPORT = *IMPORTED-FILES

A full report is to be output, including a list of all files actually restored.

REPORT = *FULL

A full report is to be output, including a list of all files which should have been imported but were not due to an error.

REPORT = *NONE

No report is to be output.

OUTPUT =

Specifies where the report is to be output.

OUTPUT = <u>*PRINTER</u>

The report for this import request is to be printed.

OUTPUT = *MAIL

The report for this import request is sent as an email attachment to the address which is entered in the caller's user entry. If it is not possible to send the report by email, it is printed out.

OUTPUT = *LIBRARY-ELEMENT(...)

The report for this import request is edited and output to the specified PLAM library element (type P). If this is not possible, the report is printed out.

LIBRARY = <filename 1..54 without-gen-vers>

Name of the PLAM library.

ELEMENT = <composed-name 1..64 with-under>

Name of the element. A type P element is created with a version which contains the user ID plus the date and time.

OUTPUT = <filename 1..54 without-gen-vers>

The report for this import request is to be prepared for printing and written to the specified file.

If the file already exists, the following applies:

- if it is a non-empty SAM file, it is continued
- if not, the report is printed.

For nonprivileged callers the report files must be under the user's own user ID. If not, co-ownership is a prerequisite.

Example

A nonprivileged user imports files using mainly default values and determines the save file by way of the volume; his TSN is 2345

//IMPORT-FILES FILE-NAMES=*OWN, // SAVE-FILE=*BY-VOLUME(VOLUMES=tape01,DEVICE-TYPE='TAPE-U4')

- All files under his user ID and located on the tape are imported. The files are not renamed.
- The files are written to public volumes.
- The data is imported from the save file residing on the magnetic tape cartridge with VSN 'TAPE01'.
- The request is given the name IMF#2345.
- The request is processed asynchronously.
- A summary report is output to the printer.

LIST-VOLUMES List volumes

This statement is used to list in a report the contents of volumes which were previously created with HSMS.

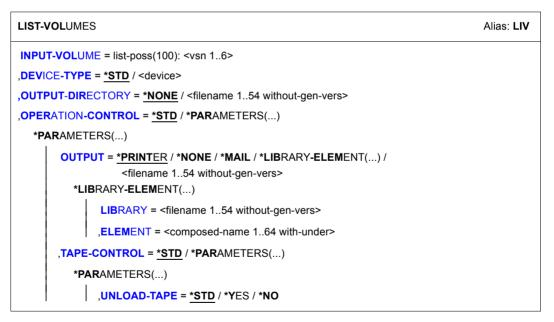
If node files are saved or archived on the volumes, the directory of a node archive can be updated or restored with the aid of the listed information.

All users – whether privileged or not – can only list the contents of volumes of which they are the owners.

Nonprivileged users receive only information about data of which they are the owners or co-owners.

The statement has the same format for HSMS administrators and nonprivileged users.

Format



INPUT-VOLUME = list-poss(100): <vsn 1..6>

List of volumes to be read. All volumes must have the same device type, although they do not have to belong to the same save file. You do not need to specify the volumes in the order in which they were written.

DEVICE-TYPE = *STD / <device>

Device type of the input volumes; it must be from the "TAPE" class. Only device types known in the system are accepted. In interactive mode, DEVICE-TYPE=? calls up a list of the available device types.

*STD corresponds to the value which is set in the global HSMS parameters for S2-DEVICE-TYPE (see MODIFY-HSMS-PARAMETERS).

OUTPUT-DIRECTORY = <u>*NONE</u> / <filename 1..54 without-gen-vers>

For volumes that contain saved or archived node files only:

Name of the directory file to be updated or restored. If the directory file does not exist, it will be created.

If you specify the name of a repository, only the volumes produced by the HSMS statement BACKUP-NODE-FILES or ARCHIVE-NODE-FILES will be considered for updating the repository.

No check is made as to whether the volumes used for the restore belong to the specified directory file.

If the software product MAREN is in use, MAREN checks whether or not a volume only belongs to one directory file: The volume must be reserved for the caller of the LIST-VOLUMES statement; it must not be assigned to a directory file in the MAREN catalog. (If the volume is assigned to a directory file in the MAREN catalog, the corresponding archive must not contain the archive in its pool.)

OPERATION-CONTROL =

Allows you to define parameters for the execution of this run.

OPERATION-CONTROL = <u>*STD</u>

The default values of the operands described below apply.

OPERATION-CONTROL = *PARAMETERS(...)

You can modify the following operands that control the run:

OUTPUT =

Specifies where the report is to be output.

OUTPUT = <u>*PRINTER</u>

The report is to be printed.

OUTPUT = *NONE

No report is output.

OUTPUT = *MAIL

The report is sent as an email attachment to the address which is entered in the caller's user entry. If it is not possible to send the report by email, it is printed out.

OUTPUT = *LIBRARY-ELEMENT(...)

The report is edited and output to the specified PLAM library element (type P). If this is not possible, the report is printed out.

LIBRARY = <filename 1..54 without-gen-vers>

Name of the PLAM library.

ELEMENT = <composed-name 1..64 with-under>

Name of the element. A type P element is created with a version which contains the user ID plus the date and time.

OUTPUT = <filename 1..54 without-gen-vers>

The report for this run is to be prepared for printing and written to the specified file. If the file already exists, the following applies:

- if it is a non-empty SAM file, it is continued
- if not, the report is printed.

For nonprivileged callers the report files must be under the user's own user ID. If not, co-ownership is a prerequisite.

TAPE-CONTROL =

The parameters relevant for saving to tape can be defined as follows.

TAPE-CONTROL = <u>*STD</u>

The relevant preset values which have been made for tape processing apply.

TAPE-CONTROL = *PARAMETERS(...)

The following operand relevant for saving to tape can be modified:

UNLOAD-TAPE = <u>*STD</u> / *YES / *NO

Specifies whether or not tapes are to be unloaded after processing. The preset value which has been made for tape processing applies by default.

MIGRATE-FILES Migrate files

This statement is used for migrating files to a default system migration archive. The archive can be located in an SF or an SM pubset environment.

The HSMS administrator can also use the statement for reorganizing migration archives on storage level S1 or S2.

A migration archive cannot and need not be specified for migration from S0 (see the note at the end of the operand description for this statement).

The user can select the files to be migrated using the file size and the time that has passed since they were last accessed as selection criteria.

Files which are stored on pubsets which are imported from different computers should not be migrated if the other remote host is unable to access tape devices of the S2 processing level.

Files which reside on Net-Storage and file generation groups cannot be migrated.

The files can be migrated from S0 to either of the storage levels S1 or S2. The HSMS administrator can prohibit all migration by other users or restrict migration to S2. The option of migrating files from S1 to S2 is restricted to the HSMS administrator.

When a file which has not been modified since the last migration is to be migrated from S0, the old backup on S1 or S2 - if it still exists - is used again for the new migration. This quick and economical form of migration is referred to as "quick migration" or "remigration".

This statement has different formats for nonprivileged users and HSMS administrators. Privileged operands or operand values are highlighted in gray.

Format

MIGRATE-FILES	Alias: MGF
ENVIRONMENT = <u>*STD</u> / *SINGLE-FEATURE / *SYSTEM-MANAGED()	
* SYS TEM -MAN AGED()	
CATALOG-ID = <cat-id></cat-id>	
MANAGEMENT-CLASS = *NONE / *ANY / <alphanum-name 18=""></alphanum-name>	
FROM-STORAGE = <u>*S0-STORAGE-LEVEL()</u> / *S1-STORAGE-LEVEL()	/*S2-STORAGE-LEVEL()
*S0-STORAGE-LEVEL()	
FILE-NAMES = *OWN / *ALL / *SELECTED / *FROM-FILE() / *FR list-poss(20): <filename 180="" with-wild="" without-gen-vers=""> / < *FROM-FILE() LIST-FILE-NAME = <filename 154="" without-gen-vers=""></filename></filename>	
*FROM-LIBRARY-ELEMENT()	
LIBRARY = <filename 154="" without-gen-vers=""></filename>	
, ELEMENT = <composed-name 164="" with-under=""></composed-name>	
,EXCEPT-FILE-NAMES = <u>*NONE</u> / *FROM-FILE() / *FROM-LIBRA list-poss(20): <filename 180="" with-wild="" without-gen-vers=""> / <</filename>	. ,
*FROM-FILE() LIST-FILE-NAME = <filename 154="" without-gen-vers=""></filename>	
*FROM-LIBRARY-ELEMENT()	
LIBRARY = <filename 154="" without-gen-vers=""></filename>	
, ELEMENT = <composed-name 164="" with-under=""></composed-name>	
, UNUSED-DAYS = <u>*STD</u> / <integer 09999="" <i="">days></integer>	
,MINIMUM-SIZE = <u>*STD</u> / *NONE / <integer 12147483647="" 2kbyte=""></integer>	
,MAXIMUM-SIZE = <u>*STD</u> / *NONE / <integer 12147483647="" 2kbyte=""></integer>	>
,RELEASE-PAGES = *MAXIMUM / <integer 12147483647="" 2kbyte=""></integer>	
,FILE-INHIBIT = *STD / *RESPECTED / *IGNORED	
,MINIMUM-EXTENTS = <u>*STD</u> / <integer 099999=""></integer>	
, VOL UME -SET-ID = <u>*ANY</u> / <cat-id></cat-id>	
,VOLUME-SET-ATTRIBUTE = *ANY / *NOT-ON-BEST	
,MIGRATION-INFO = <u>*ANY</u> / *REMIGRATION	
,COMPRESS-FILES = <u>*STD</u> / *YES / *NO	
,TO-STORAGE = <u>*STD</u> / *S2-STORAGE-LEVEL / *S1-STORAGE-LE	VEL
, DIA LOG-FILE-SELECT = *NO / *YES	

(part 1 of 3)

```
*S1-STORAGE-LEVEL(...)
       S1-PUBSET-ID = <cat-id> / *FROM-SYSTEM-MANAGED
       ,MINIMUM-DAYS-ON-S1 = *STD / <integer 0..9999 days>
       ,MAXIMUM-DAYS-ON-S1 = *STD / <integer 0..9999 days>
       ,MINIMUM-SIZE = *STD / *NONE / <integer 1..2147483647 2Kbyte>
       ,UNUSED-SPACE = *ANY / <integer 1..100>
       ,RELEASE-PAGES = *MAXIMUM / <integer 1..2147483647 2Kbyte>
       ,TO-STORAGE = *STD / *S2-STORAGE-LEVEL / *S1-STORAGE-LEVEL
       ,ARCHIVE-NAME = *SYSMIGRATE / <filename 1..22 without-cat-gen-vers>
  *S2-STORAGE-LEVEL(...)
       SAVE-FILE-ID = *ALL / *BY-ATTRIBUTES(...) / <composed-name 15..15>
          *BY-ATTRIBUTES(...)
              CREATED-BEFORE = *LATEST-DATE / <date with-compl>(...) /
                                  <integer -99999..0 days>(...)
                 <date with-compl>(...)
                    TIME = 23:59:59 / <time>
                 <integer -99999..0 days>(...)
                    TIME = 23:59:59 / <time>
       ,UNUSED-SPACE = *ANY / <integer 1..100>
       ,ARCHIVE-NAME = *SYSMIGRATE / <filename 1..22 without-cat-gen-vers>
,OPERATION-CONTROL = *STD / *PARAMETERS(...)
  *PARAMETERS(...)
       REQUEST-NAME = *STD / <name 1..8>
       ,REQUEST-DESCRIPTOR = *NONE / <text 1..60>
       ,EXPRESS-REQUEST = *NO / *YES
       ,CONTROL-JV= *NONE / <filename 1..54 without-gen-vers>
       ,WAIT-FOR-COMPLETION = *NO / *YES
       ,PERFORMANCE-ANALYSIS = *NO / *YES(...)
          *YES(...)
              SEPARATOR = ; / <c-string 1..1>
       .REPORT = *SUMMARY / *FULL / *NONE
```

(part 2 of 3)

,OUTPUT = <u>*PRINTER</u> / *MAIL / *LIBRARY-ELEMENT(...) / <filename 1..54 without-gen-vers> *LIBRARY-ELEMENT(...)

LIBRARY = <filename 1..54 without-gen-vers>

,ELEMENT = <composed-name 1..64 with-under>

(part 3 of 3)

ENVIRONMENT =

Determines the HSMS environment to which the statement applies.

ENVIRONMENT = <u>*STD</u>

Meaning for privileged users: *STD is set to the value *SINGLE-FEATURE. *Meaning for nonprivileged users:* *STD is the environment that is associated with the user's default pubset (the default pubset is defined in the user catalog).

ENVIRONMENT = *SINGLE-FEATURE

The HSMS statement only relates to the SF environment. The request is stored in the central request file.

ENVIRONMENT = *SYSTEM-MANAGED(...)

The HSMS statement only relates to the specified SM pubset environment. The request is stored in the request file of the SM pubset.

CATALOG-ID = <cat-id>

Catalog ID of the SM pubset to which the HSMS statement applies.

MANAGEMENT-CLASS =

This operand is only available to the HSMS administrator.

The objects to be processed are selected according to their assigned management class. Please note the following:

- With FROM-STORAGE=*S2-STORAGE-LEVEL the MANAGEMENT-CLASS operand is ignored (corresponds to *ANY).
- With FROM-STORAGE=*S0-STORAGE-LEVEL the objects assigned to a management class are the files of an SM pubset.
- With FROM-STORAGE=*S1-STORAGE-LEVEL the objects assigned to a management class are the save files on S1 generated with it.

MANAGEMENT-CLASS = <u>*ANY</u>

The HSMS statement is processed irrespective of whether the objects are assigned to a management class or not.

MANAGEMENT-CLASS = *NONE

The HSMS statement is processed with all the specified objects to which no management class is assigned.

MANAGEMENT-CLASS = <alphanum-name 1..8>

The HSMS statement is processed with all the specified objects to which the specified management class is assigned.

FROM-STORAGE =

Serves to specify the storage level from which the files are to be migrated. Nonprivileged users can migrate from S0 only.

FROM-STORAGE = <u>*S0-STORAGE-LEVEL(...)</u>

The files are to be migrated from storage level S0. The files must be specified in more detail.

FILE-NAMES =

Serves to specify the files to be migrated. Specification of this operand is mandatory. The user can further restrict the selection made here by means of the operands EXCEPT-FILE-NAMES, UNUSED-DAYS, MINIMUM-SIZE, MAXIMUM-SIZE, RELEASE-PAGES and DIALOG-FILE-SELECT.

The specified files must be cataloged on an S0 pubset that has been assigned a migration archive.

If files from more than one pubset are to be migrated, then the same default system migration archive must be assigned to all pubsets. Otherwise, the HSMS statement will be rejected. To prevent this you should only specify files from *one* pubset for each migration request. In addition, migration must be permitted for each of the pubsets affected by the migration request. The HSMS statement will be rejected if this condition is not fulfilled. (This does not apply to the HSMS administrator.)

All nonprivileged users can migrate files belonging to other user IDs if they are co-owners of these files.

Files on Net-Storage and file generation groups cannot be migrated. Further information on files exempted from migration can be found in the "HSMS Vol. 1" manual [1].

FILE-NAMES = *OWN

All files of the user's own ID residing on any imported pubset (except for shared SF pubsets for which the home computer is the slave) are to be migrated.

FILE-NAMES = *ALL

All files residing on all imported pubsets (except for shared SF pubsets for which the home computer is the slave) are to be migrated.

FILE-NAMES = *SELECTED

The path names of the files to be migrated are to be taken from a list that was compiled within the same HSMS run by means of the HSMS statement SELECT-FILE-NAMES.

FILE-NAMES = *FROM-FILE(...)

The path names of the files to be migrated are to be taken from a file. The nonprivileged caller must be owner or co-owner of this file. This list file must be a SAM file with variable-length records containing one path name per record. The list file can be created, for instance, by means of the HSMS statement SELECT-FILE-NAMES or the BS2000 command SHOW-FILE-ATTRIBUTES.

LIST-FILE-NAME = <filename 1..54 without-gen-vers>

Path name of the list file.

FILE-NAMES = *FROM-LIBRARY-ELEMENT(...)

The path names of the files which are to be migrated are taken from a PLAM library element (type S). The library element consists of records of variable length and contains one path name per record. Only upper-case letters may be used.

LIBRARY = <filename 1..54 without-gen-vers>

Name of the PLAM library.

ELEMENT = <composed-name 1..64 with-under>

Name of the type-S element. The element of the highest existing version is used.

FILE-NAMES = list-poss(20): <filename 1..80 without-gen-vers-with-wild> / <partial-filename 2..79 with-wild>

The path names of the files to be migrated are specified directly. A list of up to 20 names may be specified.

The file names may be specified as fully or partially qualified names, with or without a catalog/user ID. If required, the file name is extended by the user ID of the request and with the catalog ID which is either taken from the specified environment or from the default catalog ID of the user ID.

You can also use wildcard syntax to select the files.

When migrating large numbers of files, the recurring output of warnings is not always desired. Such output is therefore suppressed if a *privileged user* employs wildcards in the user/catalog ID.

The output of warnings is not suppressed, however, if:

- wildcards are given in file names
- the catalog ID is omitted.

Warnings are never suppressed for *nonprivileged users*.

In the case of shared pubsets, the replacement of wildcards for catalog IDs does not refer to SF pubsets for which the home computer is the slave.

EXCEPT-FILE-NAMES =

Serves to specify files that are to be excluded from migration.

EXCEPT-FILE-NAMES = <u>*NONE</u>

All files specified with the FILE-NAMES operand are to be migrated.

EXCEPT-FILE-NAMES = *FROM-FILE(...)

The path names of the files to be excluded from migration are to be taken from a file. The nonprivileged caller must be owner or co-owner of this file. This list file must be a SAM file with variable-length records containing one path name per record. The list file can be created, for instance, by means of the BS2000 command SHOW-FILE-ATTRIBUTES.

File names must be in uppercase characters only.

LIST-FILE-NAME = <filename 1..54 without-gen-vers>

Path name of the list file.

EXCEPT-FILE-NAMES = *FROM-LIBRARY-ELEMENT(...)

The path names of the files to be excluded from migration are taken from a PLAM library element (type S). The library element consists of records of variable length and contains one path name per record. Only upper-case letters may be used.

LIBRARY = <filename 1..54 without-gen-vers>

Name of the PLAM library.

ELEMENT = <composed-name 1..64 with-under>

Name of the type-S element. The element of the highest existing version is used.

EXCEPT-FILE-NAMES = list-poss(20): <filename 1..80 without-vers-with-wild> / <partial-filename 2..79 with-wild>

The path names of the files to be excluded from migration are specified directly. A list of up to 20 names may be specified.

The first character of the file names must not be a hyphen. The file names may be specified as fully or partially qualified names, with or without a catalog or user ID. If required, the file name is extended by the user ID of the request and with the catalog ID which is either taken from the specified environment or from the default catalog ID of the user ID.

You can also use wildcard syntax to select the files.

UNUSED-DAYS =

The files to be migrated can be selected using as the selection criterion the time that has elapsed since they were last accessed.

UNUSED-DAYS = <u>*STD</u>

Meaning for HSMS administrators:

If the statement is used with a management class, *STD means that the operand value is taken from the corresponding attribute of the management class.

Meaning for HSMS administrators and nonprivileged users: If no management class is used, the value *STD is replaced by 0.

UNUSED-DAYS = 0

Meaning for nonprivileged users:

The files are migrated irrespective of the number of days elapsed since they were last accessed.

UNUSED-DAYS = <integer 0..9999 days>

Only files that have not been accessed at least for the specified number of days are migrated.

MINIMUM-SIZE =

Serves to select the files to be migrated using a minimum file size, specified in PAM pages, as the selection criterion.

MINIMUM-SIZE = <u>*STD</u>

Meaning for HSMS administrators:

If the statement is used with a management class, *STD means that the operand value is taken from the corresponding attribute of the management class.

Meaning for HSMS administrators and nonprivileged users:

If no management class is used, the value *STD is replaced by 0.

MINIMUM-SIZE = *NONE

Meaning for nonprivileged users: The files are migrated irrespective of the minimum file size.

MINIMUM-SIZE = <integer 1..2147483647 2Kbyte>

Only files of the minimum specified size are migrated.

MAXIMUM-SIZE =

The files to be migrated can be selected using a maximum file size, specified in PAM pages, as the selection criterion.

MAXIMUM-SIZE = <u>*STD</u>

Meaning for HSMS administrators:

If the statement is used with a management class, *STD means that the operand value is taken from the corresponding attribute of the management class.

Meaning for HSMS administrators and nonprivileged users: If no management class is used, the value *STD is replaced by 0.

MAXIMUM-SIZE = *NONE

Meaning for nonprivileged users: The files are migrated irrespective of the maximum file size.

MAXIMUM-SIZE = <integer 1..2147483647 2Kbyte>

Only files of the maximum specified size are migrated.

RELEASE-PAGES = <u>*MAXIMUM</u>

The number of files selected for migration by FILE-NAMES and other operands is unrestricted.

RELEASE-PAGES = <integer 1..2147483647 2Kbyte>

Files are only migrated until such time as the specified number of 2 KB blocks has been released as a result of this migration. After this, files are migrated in ascending order according to the LAST ACCESS DATE, or in other words, beginning with the files that have not been accessed for the longest length of time.

FILE-INHIBIT =

This operand is only available to the HSMS administrator.

Defines whether the migration inhibits that are set by the user are to be respected. The user can declare migration inhibits with the BS2000 commands CREATE-FILE and MODIFY-FILE-ATTRIBUTES.

FILE-INHIBIT = ***STD**

The value is taken from the parameters of the environment to which the statement applies (from the FILE-INHIBIT parameter der HSMS parameters in the SF environment and the associated SM parameters in the SM environment).

FILE-INHIBIT = *RESPECTED

The migration inhibits set by the user are respected. The relevant files are not migrated.

FILE-INHIBIT = *IGNORED

The migration inhibits set by the user are ignored. The relevant files are migrated.

MINIMUM-EXTENTS = <u>*STD</u> / <integer 0..99999>

This operand is only available to the HSMS administrator.

Specifies the minimum number of extents which a file must have in order to be migrated. If the statement is used with a management class, *STD means that the operand value is taken from the corresponding attribute of the management class. If no management class is used, the value *STD is replaced by 0.

VOLUME-SET-ID = <u>*ANY</u> / <cat-id>

When working in an SM pubset environment, a user who has file allocation permission (see user attributes) can specify the catalog ID of a volume set. All the files of this volume sets are migrated.

VOLUME-SET-ATTRIBUTE = <u>*ANY</u> / *NOT-ON-BEST

When working in an SM pubset environment, only files that are not located on the volume set that best matches their attributes can be selected.

MIGRATION-INFO = <u>*ANY</u> / *REMIGRATION

Determines whether the set of files is to be restricted to files for which quick migration is possible (migration does not require storage on S1 or S2).

MIGRATION-INFO = <u>*ANY</u>

The set of files is not restricted. Files are as far as possible migrated using quick migration, otherwise normal migration takes place with the files being stored on S1 or S2 again.

MIGRATION-INFO = *REMIGRATION

Only those files which have not been modified since their last recall are migrated, i.e. the backup from the last migration can be used. This migration takes place as a quick migration without tape processing. It is executed immediately and not included in a collector request.

COMPRESS-FILES = <u>*STD</u> / *YES / *NO

Determines whether the data is to be compressed before being written to the output volume.

Unless otherwise specified, the default values in the archive definition apply.

TO-STORAGE = <u>*STD</u>

Meaning for HSMS administrators:

If the statement is used with a management class, *STD means that the operand value is taken from the corresponding attribute of the management class.

Meaning for HSMS administrators and nonprivileged users: If no management class is used, the value *STD is replaced by *S2-STORAGE-LEVEL.

TO-STORAGE = *S2-STORAGE-LEVEL

The files are to be migrated to storage level S2.

TO-STORAGE = *S1-STORAGE-LEVEL

The files are to be migrated to storage level S1. An S1 pubset must be assigned beforehand (see the FILE-NAMES operand).

When migrating to storage level S1, at least 10% of the storage space of the S1 pubset must be free.

DIALOG-FILE-SELECT =

Defines whether the user wishes to conduct a dialog in order to select individual files from the set of files selected for migration by means of FILE-NAMES and other operands. Only files which can be migrated from S0 will be available for selection during the dialog.

The operand is evaluated only in interactive mode; for batch tasks it is ignored.

DIALOG-FILE-SELECT = <u>*NO</u>

The specified set of files is not to be further reduced.

DIALOG-FILE-SELECT = *YES

The specified set of files is to be displayed in a screen mask. The user can then mark individual files from the set on display, thus selecting them for or excluding them from migration.

Only files that can be migrated from S0 are output for dialog file selection.

Details on the content of the screen mask are provided in the section "Dialog selection when migrating from processing level S0" on page 283.

FROM-STORAGE = *S1-STORAGE-LEVEL(...)

This operand is only available to the HSMS administrator.

The files are to be migrated from storage level S1 to S1 or S2. This is done by copying the save files containing only valid files. The original save files are automatically deleted irrespective of their retention period.

S1-PUBSET-ID = <cat-id>

ID of the S1 pubset from which the files are to be migrated. A catalog ID may only be specified in an SF pubset environment.

S1-PUBSET-ID = *FROM-SYSTEM-MANAGED

This specification is only possible in a SM pubset environment. The appropriate catalog ID is taken from the directory.

MINIMUM-DAYS-ON-S1 =

Serves to select the save files using the minimum number of days they have been residing on S1 as the selection criterion.

MINIMUM-DAYS-ON-S1 = *STD

If the statement is used with a management class, *STD means that the operand value is taken from the corresponding attribute of the management class. If no management class is used, the value *STD is replaced by 0.

MINIMUM-DAYS-ON-S1 = <integer 0..9999 days>

The save files that have resided on S1 for at least the specified number of days are selected. The upper limit is determined by the specification in the MAXIMUM-DAYS-ON-S1 operand.

MAXIMUM-DAYS-ON-S1 =

The save files can be selected according to the maximum number of days they have been on S1.

MAXIMUM-DAYS-ON-S1 = <u>*STD</u>

If the statement is used with a management class, *STD means that the operand value is taken from the corresponding attribute of the management class. If no management class is used, the value *STD is replaced by 9999.

MAXIMUM-DAYS-ON-S1 = <integer 0..9999 days>

The save files that have resided on S1 for at least the specified number of days are selected. The lower limit is determined by the specification in the MINIMUM-DAYS-ON-S1 operand.

MINIMUM-SIZE = <u>*STD</u> / *NONE / <integer 1..2147483647 2Kbyte>

The save files can be selected according to their minimum PAM page size. If the statement is used with a management class, *STD means that the operand value is taken from the corresponding attribute of the management class. If no management class is used, the value *STD is replaced by *NONE.

UNUSED-SPACE = <u>*ANY</u> / <integer 1..100>

The save files can be selected according to the percentage of invalid files they contain. Unless otherwise specified, the save files are selected irrespective of the percentage of invalid files.

RELEASE-PAGES = <u>*MAXIMUM</u>

All save files on S1 are migrated (reorganized).

RELEASE-PAGES = <integer 1..2147483647 2Kbyte>

The save files on S1 are migrated until the specified number of 2 KB blocks have been released as a result of this migration.

The save files are migrated in descending order according to the length of time they have been on S1, starting with the save files which have been on S1 the longest.

TO-STORAGE = <u>*STD</u>

If the statement is used with a management class, *STD means that the operand value is taken from the corresponding attribute of the management class. If no management class is used, the value *STD is replaced by *S2-STORAGE-LEVEL.

TO-STORAGE = *S2-STORAGE-LEVEL

The files are migrated to storage level S2.

TO-STORAGE = *S1-STORAGE-LEVEL

The files are migrated to storage level S1.

ARCHIVE-NAME = <u>*SYSMIGRATE</u> / <filename 1..22 without-cat-gen-vers>

Name of the archive within which the save files are to be moved. Explicit specification of an archive is required only if there is no default system archive unequivocally assigned to the S1 pubset.

The specified archive must already exist and be available for use as a migration archive.

If the archive directory is protected by a password, this password must be entered by means of the ADD-PASSWORD command prior to statement entry.

ARCHIVE-NAME = <u>*SYSMIGRATE</u>

The save files are to be moved within the default system migration archive (SYSMIGRATE).

FROM-STORAGE = *S2-STORAGE-LEVEL(...)

This specification is only available to the HSMS administrator:

The files are to be migrated from storage level S2 to S2 and are reorganized at the same time. This is done by copying the save files containing only the files which are still migrated. The original save files are automatically deleted irrespective of their retention period. For all specifications it must be borne in mind that the current default save file will certainly not be reorganized.

SAVE-FILE-ID =

Determines the save files that are to be copied (reorganized).

SAVE-FILE-ID = <u>*ALL</u>

All save files of storage level S2 are copied (reorganized).

SAVE-FILE-ID = *BY-ATTRIBUTES(...)

Only those save files of storage level S2 are copied (reorganized) which were created within a certain period. If nothing further is specified, all save versions are selected.

CREATED-BEFORE = <u>*LATEST-DATE</u> / <date with-compl>(...) /

<integer -99999..0 days>(...)

Only those save versions are transferred which were created on or before the specified date.

The default is *LATEST-DATE, in other words the time period with no upper limit. If a date is specified explicitly (absolutely or relatively), an additional time specification can define the period limit more precisely.

CREATED-BEFORE = <date with-compl>(...)

Date as absolute specification.

TIME = 23:59:59 / <time>

Time in the format hh:mm:ss.

CREATED-BEFORE = <integer -99999..0 days>(...)

Date as relative specification in days to the current date.

TIME = 23:59:59 / <time>

Time in the format hh:mm:ss.

SAVE-FILE-ID = <composed-name 15..15>

The specified save file is copied (reorganized). You must specify the save file ID as follows: S.yymmdd.hhmmss

UNUSED-SPACE = <u>*ANY</u> / <integer 1..100>

The save files can be selected according to the percentage of invalid files they contain. Unless otherwise specified, the save files are selected irrespective of the percentage of invalid files.

ARCHIVE-NAME = <u>*SYSMIGRATE</u> / <filename 1.22 without-cat-gen-vers>

Name of the archive within which the save files are to be moved.

Explicit specification of an archive is required only if there is no default system archive unequivocally assigned to an SF pubset.

The specified archive must already exist and be available for use as a migration archive.

If the archive directory is protected by a password, this password must be entered by means of the ADD-PASSWORD command prior to statement entry.

ARCHIVE-NAME = <u>*SYSMIGRATE</u>

The save files are to be moved within the default system migration archive (SYSMIGRATE).

OPERATION-CONTROL =

Enables the user to define a number of parameters which are relevant for the execution of the migration run.

OPERATION-CONTROL = <u>*STD</u>

The default ("standard") values of the parameters described below apply.

OPERATION-CONTROL = *PARAMETERS(...)

The parameters controlling the migration run can be modified as follows:

REQUEST-NAME = <u>*STD</u> / <name 1..8>

Request name that can be used in the HSMS request management statements (DELETE-REQUESTS, RESTART-REQUESTS and SHOW-REQUESTS) to refer to this request. The name is extended internally by a prefix derived from the user ID (or SYSHSMS for the HSMS administrator) and a suffix in the form of a time stamp. Unless otherwise specified, the request name is formed by the short code "MGF#" and the TSN of the calling user task yyyy as follows: MGF#yyyy.

REQUEST-DESCRIPTOR = <u>*NONE</u> / <text 1..60>

It is possible to enter any text that describes the request in more detail. This text is displayed at the operator console when the request is started. The text can be output using the HSMS statement SHOW-REQUESTS.

EXPRESS-REQUEST = <u>*NO</u> / *YES

This operand is only available to the HSMS administrator. Determines whether tape access is to take place during the sessions defined for express requests.

CONTROL-JV = <u>*NONE</u> / <filename 1..54 without-gen-vers>

Specifies the name of a job variable that HSMS supplies with various values corresponding to important actions performed by HSMS/ARCHIVE. The nonprivileged caller must be owner or co-owner of this job variable. The user issuing the request can query the job variable to obtain an overview of the current processing status. How to use the job variable is described in detail in the "HSMS Vol. 1" manual [1] in the section "Job variable for request monitoring".

WAIT-FOR-COMPLETION = <u>*NO</u> / *YES

Specifies whether the user wishes to wait until processing of his or her request has been completed (synchronous processing) or whether control is to be returned to the user after the validity of the HSMS statement has been checked (asynchronous processing). The maximum wait times for batch tasks and interactive tasks are different and are determined by preset global HSMS parameters.

Interactive tasks are permitted to carry out synchronous HSMS statement processing during tape sessions only.

PERFORMANCE-ANALYSIS =

Specifies whether a statistics file is to be produced for each ARCHIVE subtask.

PERFORMANCE-ANALYSIS = <u>*NO</u>

No statistics file is to be produced.

PERFORMANCE-ANALYSIS = *YES(...)

A statistics file is to be produced for each ARCHIVE subtask.

SEPARATOR = ; / <c-string 1..1>

Character that is inserted between the different fields in the statistics files. This enables programs such as EXCEL or LOTUS to differentiate the different fields. The default value is ";". This corresponds to the EXCEL default setting.

REPORT =

Serves to define whether a report is to be output for this migration request and to determine the scope of this report.

REPORT = <u>*SUMMARY</u>

A summary of the results of the migration request, including any error messages, is to be output.

REPORT = *FULL

A full report is to be output, including a list of all migrated files.

REPORT = *NONE

No report is to be output.

OUTPUT =

Specifies where the report is to be output.

OUTPUT = <u>*PRINTER</u>

The report for this migration request is to be printed.

OUTPUT = *MAIL

The report for this migration request is sent as an email attachment to the address which is entered in the caller's user entry. If it is not possible to send the report by email, it is printed out.

OUTPUT = *LIBRARY-ELEMENT(...)

The report for this migration request is edited and output to the specified PLAM library element (type P). If this is not possible, the report is printed out.

LIBRARY = <filename 1..54 without-gen-vers>

Name of the PLAM library.

ELEMENT = <composed-name 1..64 with-under>

Name of the element. A type P element is created with a version which contains the user ID plus the date and time.

OUTPUT = <filename 1..54 without-gen-vers>

The report for this migration request is to be edited and written to the specified file. If the file already exists, the following applies:

- if it is a non-empty SAM file, it is continued
- if not, the report is printed.

For nonprivileged callers the report files must be under the user's own user ID. If not, co-ownership is a prerequisite.

Note on migration and the Concurrent Copy function

An attempt made during a Concurrent Copy session to migrate a file that is currently being modified may fail since an action which is uncompleted at migration time may be rejected.

Notes on the migration archive

- A migration archive cannot be specified for migration from S0, since migration is possible only to a default archive assigned by the HSMS administrator.
- If the archive directory is protected by a password, this password must be entered by means of the ADD-PASSWORD command prior to statement entry. This also applies to HSMS administrators.
- If migration is requested by a nonprivileged user, the migration archive must permit write access (USER-ACCESS=*ALL-USERS and ACCESS=*WRITE).

Note on logging in the case of migration from S1 or S2 (reorganization)

When migration takes place from S1 or S2 (reorganization), multiple copy and delete requests are executed internally. Here logging is performed as specified in the REPORT operand. Only delete requests also create a full log (*FULL) when REPORT=*SUMMARY is specified to ensure that in all cases the report contains the volumes which have become free.

Dialog selection when migrating from processing level S0

//MIGRATE-FILES FROM-STORAGE=*SO-STORAGE(...,DIALOG-FILE-SELECT=*YES)

Key:

Column Values	Meaning
М	Mark column (mark character = file is selected, blank = file is not selected)
FILE-NAME	Path name of the file
UNUSED	Number of days since the last access to the file
#PAGES	File size in PAM pages (last-page pointer)
ST S0/S1	Storage level on which the file is resident Possible storage levels
BC A/B/C/D/E	Backup class of the file Possible backup classes

The procedure for selecting files is described in the "HSMS Vol. 1" manual [1].

Examples

A nonprivileged user migrates files of a project which is currently not being worked on using default values; the TSN is 3456

//MIGRATE-FILES FILE-NAMES=proj.

- All files of the user's own ID which have the default catalog ID and whose names start with PROJ. are migrated to the default system archive.
- The files are migrated to a standard save file of the archive stored on S2 volumes from the volume pool of the archive; this implies that the retention period is as defined in the archive definition.
- The request is given the name MGF#3456.
- The request is processed asynchronously.
- A summary report is printed.

The HSMS administrator migrates inactive files of pubset A to S1

```
//MIGRATE-FILES FROM-STOR=*SO-STOR(FILE-NAMES=:A:, -
```

```
// UNUSED-DAYS=31,MINIMUM-SIZE=300,TO-STOR=*S1-STOR), -
```

```
// OPERATION-CONTROL=*PAR(REQUEST-NAME=migpuba, -
```

```
// EXPRESS-REQUEST=*YES)
```

- All files of pubset A which have not been accessed for 31 days and whose size is at least 300 pages are migrated to the default system archive at storage level S1. (As a prerequisite, pubset A must have been assigned a system migration archive.)
- The request is given the name MIGPUBA.
- The request is processed asynchronously as an express request.
- A summary report is printed.

MODIFY-ARCHIVE Modify archive directory

This statement is used for modifying an archive directory. The following modifications are possible:

- modifying supplementary information in a save version
- deleting save files and
- managing a volume pool

Only the HSMS administrator and the archive owner are authorized to make modifications in the archive directory.

This statement has the same format for nonprivileged users and HSMS administrators.

Format



(part 1 of 2)

```
,SAVE-FILES = *UNCHANGED / *DELETE(...) / *RETENTION-PERIOD(...)
  *DELETE(...)
       SAVE-FILE-ID = *BY-ATTRIBUTES(...) / list-poss(10): <composed-name 15..15>
         *BY-ATTRIBUTES(...)
               SAVE-FILE-STATE = *ANY / *OBSOLETE
              ,CREATED-BEFORE = *LATEST-DATE / <date with-compl> / <integer -99999..0 days>
       .FORCED-DELETE = *NO / *YES
  *RETENTION-PERIOD(...)
       SAVE-FILE-ID = *BY-ATTRIBUTES(...) / list-poss(10): <composed-name 15..15>
         *BY-ATTRIBUTES(...)
               SAVE-FILE-STATE = *ANY / *OBSOLETE
              ,CREATED-BEFORE = *LATEST-DATE / <date with-compl> / <integer -99999..0 days>
       ,RETPD-EXTENSION = <-16383..16383 days>
,VOLUMES = *UNCHANGED / *ADD(...) / *REMOVE(...)
  *ADD(...)
       VOLUMES = list-poss(600): <vsn 1..6>
       ,DEVICE-TYPE = *STD / <device>
  *REMOVE(...)
       VOLUMES = *AVAILABLE / list-poss(600): <vsn 1..6>
,DIRECTORY-LOCK = *UNCHANGED / *TEST / *REMOVE(...)
  *REMOVE(...)
       HOST-NAME = <alphanum-name 1..8>
       .TSN = <alphanum-name 1..4>
,REPORT = *SUMMARY / *FULL / *NONE
,OUTPUT = *PRINTER / *MAIL / *LIBRARY-ELEMENT(...) / <filename 1..54 without-gen-vers>
  *LIBRARY-ELEMENT(...)
       LIBRARY = <filename 1..54 without-gen-vers>
       .ELEMENT = <composed-name 1..64 with-under>
```

(part 2 of 2)

ARCHIVE-NAME = <filename 1..22 without-cat-gen-vers>

Name of the archive whose directory is to be modified.

The specified archive must already exist.

Only the HSMS administrator and the archive owner are authorized to make modifications in the archive directory.

If the archive directory is protected by a password, this password must be entered by means of the ADD-PASSWORD command prior to statement entry. When using another user's archive, the HSMS administrator does not require write privileges.

ENVIRONMENT =

Determines the HSMS environment in which the specified archive is located.

ENVIRONMENT = <u>*STD</u>

The archive is in the default environment for DMS archives:

- For privileged users: *STD is set to the value *SINGLE-FEATURE.
- For nonprivileged users: *STD is the environment that is associated with the user's default pubset (the default pubset is defined in the user catalog).

ENVIRONMENT = *NODE-STD

The archive is located in the default environment for node archives:

- For privileged users: *NODE-STD is set to the value *SINGLE-FEATURE.
- For nonprivileged users: *NODE-STD is set to the value of the environment in which the home directory of the user is defined.

ENVIRONMENT = *SINGLE-FEATURE

The archive is in the SF environment.

ENVIRONMENT = *SYSTEM-MANAGED(...)

The archive is in the specified SM pubset environment.

CATALOG-ID = <cat-id>

Catalog ID of the SM pubset to which the HSMS statement applies.

SAVE-VERSIONS = <u>*UNCHANGED</u> / *MODIFY-USER-RECORD(...)

Entries for save versions in the archive can be modified.

Only the archive owners, HSMS administrator and the owner of the save version may modify entries for save versions in the archive.

SAVE-VERSIONS = *MODIFY-USER-RECORD(...)

The entries for save versions in the archive are modified.

SAVE-VERSION-NAME = <u>*ANY</u> / <name 1..8>

The save version to be modified can be selected via the name assigned to it at creation. The option of selecting save versions that were created by other users is restricted to the HSMS administrator.

Unless otherwise specified, the save versions are selected irrespective of their names.

SAVE-VERSION-DATE =

The save version to be modified can be selected via its creation date. If a save version was selected via its name, only those save versions having this name are selected via the creation date.

SAVE-VERSION-DATE = <u>*LATEST</u>

Only the most recently created save version in the archive is to be modified.

SAVE-VERSION-DATE = *INTERVAL(...)

You can restrict the save versions to be modified by defining the period within which they have to have been created.

CREATED-BEFORE = <u>*LATEST-DATE</u> / <date with-compl> /

<integer -99999..0 days>

Only save versions created on or before the date specified are modified.

CREATED-AFTER = <u>*EARLIEST-DATE</u> / <date with-compl> /

<integer -99999..0 *days*>

Only save versions created on or after the date specified are modified.

SAVE-VERSION-DATE = <date with-compl>(...)

The last save version created on or before the specified date is to be modified.

TIME = <u>23:59:59</u> / <time>

The last save version created at or before the specified date and time is modified.

NEW-SV-NAME = <u>*UNCHANGED</u> / <name 1..8>

The name of the save version can be modified.

DESCRIPTOR = <u>*UNCHANGED</u> / <c-string 1..10>

The descriptor can be modified.

USER-INFORMATION = <u>*UNCHANGED</u> / <c-string 1..720>

Comments on the save version can be modified.

FILE-EXPIRATION-DATE = <u>*UNCHANGED</u> / <date with-compl> / <integer 0..99999 *days*>

The expiration date for the archived files can be modified. The specified date can lie beyond the physical retention period of the save files or backup volume only if permitted by the archive definition.

SAVE-FILES = <u>*UNCHANGED</u> / *DELETE(...) / *RETENTION-PERIOD(...)

The entries for archive save files can be modified.

Only the archive owner and the HSMS administrator are authorized to delete save files from the archive or to extend the retention period.

SAVE-FILES = *DELETE(...)

The specified save files are to be deleted explicitly from the archive. The entries for the save files are deleted from the directory and the save files erased from disk. Tapes containing deleted save files are released.

Unless otherwise specified, only the obsolete save files are deleted, i.e. those whose retention period has expired and which do not contain any save versions whose file expiration date has not yet been reached.

Using SHOW-ARCHIVE, the archive owner can request output of the save versions whose file expiration date has not yet been reached.

Note

In addition to the explicit deletion of save files with release of the volumes, save files and save versions – controlled by the archive attribute AUTOMATIC-DELETION= *OBSOLETE-SAVE-FILES – can also be deleted implicitly: Whenever a backup or copy operation to the archive is initiated by the archive owner obsolete save files in the archive are deleted. The automatic release means that a closed loop is also created for the volumes used. Further information is provided under the AUTOMATIC-DELETION operand of the CREATE-ARCHIVE and MODIFY-ARCHIVE-ATTRIBUTES statements.

SAVE-FILE-ID = *BY-ATTRIBUTES(...)

Serves to select the save files to be deleted using their file attributes as the selection criterion.

Deletion is additionally subject to the specification for the FORCED-DELETE operand.

SAVE-FILE-STATE = <u>*ANY</u>

The save files are to be deleted irrespective of their state.

SAVE-FILE-STATE = *OBSOLETE

Restricts deletion to save files whose retention period has expired and whose save versions have all reached their expiration date.

CREATED-BEFORE = <u>*LATEST-DATE</u>

The save files are to be deleted irrespective of whether they were created before a specific date.

CREATED-BEFORE = <date with-compl> / <integer -99999..0 days>

Selects the files to be deleted according to the specified date: Only save files created on or before the specified date are to be deleted.

SAVE-FILE-ID = list-poss(10): <composed-name 15..15>

Serves to select the save files to be deleted using the save file ID as the selection criterion. The save file ID is specified in the format S.yymmdd.hhmmss

FORCED-DELETE =

Determines whether non-obsolete save files whose retention period has not yet expired or which contain save versions whose file expiration date has not yet been reached can nevertheless also be deleted forcibly.

FORCED-DELETE = <u>*NO</u>

The save files are not to be deleted forcibly. Only save files in the state OBSOLETE will be deleted.

Save files which contain data from currently migrated files will not be deleted from a migration archive.

FORCED-DELETE = *YES

The save files are to be deleted forcibly. Volumes containing the save file which are part of the archive-specific volume pool are retained in the directory and are assigned the state FORCED-DELETE.

Volumes with the attribute OWNER=*OPERATOR are removed from the directory together with the save file.

SAVE-FILES = *RETENTION-PERIOD(...)

Serves to extend the retention period for the specified save files.

SAVE-FILE-ID = *BY-ATTRIBUTES(...)

Serves to select the save files using their file attributes as the selection criterion.

SAVE-FILE-STATE = *<u>ANY</u>

The save files are selected irrespective of their state.

SAVE-FILE-STATE = *OBSOLETE

Restricts selection to save files whose retention period has expired.

CREATED-BEFORE = <u>*LATEST-DATE</u>

The save files are selected irrespective of whether they were created before a specific date.

CREATED-BEFORE = <date with-compl> / <integer -99999..0 days>

Selects the save files to be deleted according to the specified date: only save files created on or before the specified date are selected.

SAVE-FILE-ID = list-poss(10): <composed-name 15..15>

Serves to select the save files using the save file ID as the selection criterion. The save file ID is specified in the format S.yymmdd.hhmmss

RETPD-EXTENSION = <-16383..16383 days>

Number of days by which the current retention period of the selected save files is to be extended or – when a negative value is specified – reduced. The maximum reduction here is up to the current date.

Note for backup archives

By extending or reducing the retention period for a save file it can later occur that the references between the incremental backups in a save file and the full backups in another save file are lost.

VOLUMES = <u>*UNCHANGED</u> / *ADD(...) / *REMOVE(...)

This operand may only be used by archive owners and HSMS administrators. Serves to modify the archive-specific volume pool.

VOLUMES = *ADD(...)

Volumes are added to the free volume pool of the archive.

Note

If you are using MAREN you can ignore pool management by HSMS and utilize the more flexible management by MAREN. For further information, see the "HSMS Vol. 1" manual [1], section "Volume pool management".

If MAREN is not available in the system, the volumes can be added to the archive directly with the HSMS statement MODIFY-ARCHIVE.

VOLUMES = list-poss(600): <vsn 1..6>

The specified VSNs are to be added.

DEVICE-TYPE = <u>*STD</u> / <device>

Device type of the volumes, must belong to the "TAPE" class. Only device types known in the system are accepted. In interactive mode, DEVICE-TYPE=? calls up a list of the available device types.

Unless otherwise specified, the preset value from the archive definition applies.

VOLUMES = *REMOVE(...)

Serves to remove volumes from the archive-specific free volume pool.

VOLUMES =

The specified volumes are to be removed from the pool.

VOLUMES = *AVAILABLE

All free volumes are to be removed from the pool.

VOLUMES = list-poss(600): <vsn 1..6>

The specified volumes are to be removed provided they have the status AVAILABLE.

DIRECTORY-LOCK = <u>*UNCHANGED</u> / *TEST / *REMOVE(...)

This operand may only be used by archive owners and HSMS administrators. Either displays the logical lock in the case of node directories or removes the logical lock.

DIRECTORY-LOCK = *TEST

Outputs the current lock information.

DIRECTORY-LOCK = *REMOVE(...)

Removes a known lock.

HOST-NAME = <alphanum-name 1..8>

BCAM name of the host thought to have set the lock. The directory lock is only removed if the name is entered correctly. This operand is intended to ensure that the function is not used unintentionally.

TSN = <alphanum-name 1..4>

TSN name of the task thought to have set the lock. This operand is intended to ensure that the function is not used unintentionally.

REPORT =

Serves to define whether a report is to be output and to determine the scope of this report. The report is output to SYSLST.

REPORT = <u>*SUMMARY</u>

A summary of the results, including any error messages, is to be output.

REPORT = *FULL

A report, including a list of all actions performed, is to be printed.

REPORT = *NONE

No report is to be output.

OUTPUT =

Specifies where the report is to be output.

OUTPUT = <u>*PRINTER</u>

The report for all the actions performed is printed out.

OUTPUT = *MAIL

The report is sent as an email attachment to the address which is entered in the caller's user entry. If it is not possible to send the report by email, it is printed out.

OUTPUT = *LIBRARY-ELEMENT(...)

The report is edited and output to the specified PLAM library element (type P). If this is not possible, the report is printed out.

LIBRARY = <filename 1..54 without-gen-vers>

Name of the PLAM library.

ELEMENT = <composed-name 1..64 with-under>

Name of the element. A type P element is created with a version which contains the user ID plus the date and time.

OUTPUT = <filename 1..54 without-gen-vers>

The report for all the actions performed is edited and written to the specified file. If the file already exists, the following applies:

- if it is a non-empty SAM file, it is continued
- if not, the report is printed.

For nonprivileged callers the report files must be under the user's own user ID. If not, co-ownership is a prerequisite.

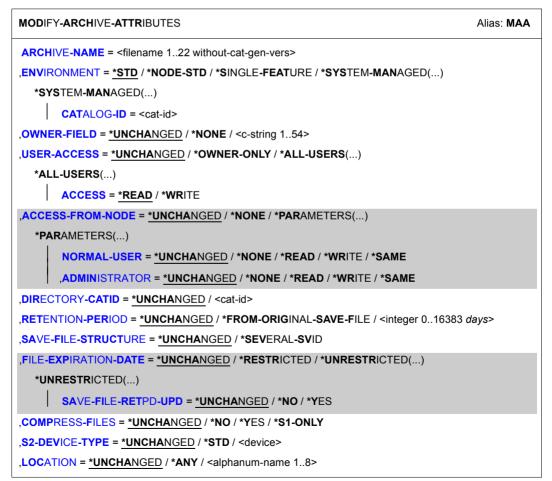
MODIFY-ARCHIVE-ATTRIBUTES Modify archive attributes

This statement is used for modifying the attributes of an HSMS archive. The archive type cannot be modified. An archive directory cannot be used for a different basic HSMS function unless the original archive definition is deleted and the directory is assigned to a new archive.

Only HSMS administrators or the archive owner may modify attributes of an archive.

This statement has different formats for nonprivileged users and HSMS administrators. Privileged operands or operand values are highlighted in gray.

Format





(part 2 of 3)

```
,REQUEST-PRIORITIES = <u>*UNCHANGED</u> / *STD / *PARAMETERS(...)
```

```
*PARAMETERS(...)
```

```
READ = <u>*UNCHANGED</u> / *STD / <integer 1..255>
```

```
,WRITE = <u>*UNCHANGED</u> / *STD / <integer 1..255>
```

(part 3 of 3)

ARCHIVE-NAME = <filename 1..22 without-cat-gen-vers>

Name of the archive whose attributes are to be modified.

Only the HSMS administrator or the archive owner may modify attributes of an archive. The option of specifying an owner ID other than one's own is restricted to the HSMS administrator.

ENVIRONMENT =

Determines the HSMS environment in which the specified archive is located.

ENVIRONMENT = <u>*STD</u>

The archive is in the default environment for DMS archives:

- For privileged users: *STD is set to the value *SINGLE-FEATURE.
- *For nonprivileged users:* *STD is the environment that is associated with the user's default pubset (the default pubset is defined in the user catalog).

ENVIRONMENT = *NODE-STD

The archive is located in the default environment for node archives:

- For privileged users: *NODE-STD is set to the value *SINGLE-FEATURE.
- For nonprivileged users: *NODE-STD is set to the value for the environment in which the home directory of the user is defined.

ENVIRONMENT = *SINGLE-FEATURE

The archive is in the SF pubset environment

ENVIRONMENT = *SYSTEM-MANAGED(...)

The archive is in the specified SM pubset environment.

CATALOG-ID = <cat-id>

Catalog ID of the SM pubset to which the HSMS statement applies.

OWNER-FIELD = <u>*UNCHANGED</u> / *NONE / <c-string 1..54>

Field to which the user may write a remark concerning the archive. The remark is output by SHOW-ARCHIVE-ATTRIBUTES INFORMATION=*FULL.

OWNER-FIELD = *NONE

Serves to delete a remark previously written to this field.

USER-ACCESS = <u>*UNCHANGED</u> / *OWNER-ONLY / *ALL-USERS(...)

Regulates access to the archive.

For a shadow archive this operand only regulates direct access to the shadow archive. The permission for automatic duplication to a shadow archive depends entirely on the access permission to the associated backup or long-term archive.

USER-ACCESS = *OWNER-ONLY

Access is to be restricted to the archive owner and the HSMS administrator. Access by other users is only possible if they are co-owners of the assigned directory.

USER-ACCESS = *ALL-USERS(...)

Access is also permitted to other users provided they are in the same environment as the archive:

ACCESS = <u>*READ</u>

Other users are to be granted read access to the archive. In other words: the archive is assigned the attribute "read access". Write authorization for other users becomes possible through co-ownership of the assigned directory.

ACCESS = *WRITE

Other users are to be granted read and write access to the archive. In other words: the archive is assigned the attribute "write access".

ACCESS-FROM-NODE = <u>*UNCHANGED</u> / *NONE / *PARAMETERS(...)

This operand is only available to the HSMS administrator and is supported for compatibility reasons only.

Controls archive access for remote node calls.

This operand is only of relevance for node archives which are assigned to a remote node as a system archive for archival or backup (see the HSMS statement MODIFY-NODE-PARAMETERS on page 328).

ACCESS-FROM-NODE = *NONE

Remote access is not possible. Neither remote users nor administrators of remote nodes are permitted to back up their files in archive or to restore or list them.

ACCESS-FROM-NODE = *PARAMETERS(...)

Access is permitted as defined in the following operands:

NORMAL-USER = <u>*UNCHANGED</u> / *NONE / *READ / *WRITE / *SAME

Defines archive access for remote node users.

*SAME means that normal BS2000 user access is permitted (see also the USER-ACCESS operand and associated ACCESS suboperand in this statement).

ADMINISTRATOR = <u>*UNCHANGED</u> / *NONE / *READ / *WRITE / *SAME

Defines additional access permissions for administrators of remote nodes.

*SAME means that normal BS2000 user access is permitted (see also the USER-ACCESS operand and associated ACCESS suboperand in this statement).

A node administrator possesses at least the same access permissions as a nonprivileged user (ACCESS operand). Consequently, this operand cannot be used to restrict or cancel a node administrator's access permissions.

The definition of "administrator" depends on the operating system running at the node.

DIRECTORY-CATID = <u>*UNCHANGED</u> / <cat-id>

Specifies the catalog ID of the pubset on which the archive directory is stored. The name of the archive directory must always be retained (e.g. after the pubset is renamed).

The catalog ID of the archive directory is required, for example, when the pubset was renamed using PVSREN. If MAREN is used, in this case the system administrator must change the catalog ID of the archive directory in the relevant volume entries of the MAREN catalog.

RETENTION-PERIOD = <u>*UNCHANGED</u> / *FROM-ORIGINAL-SAVE-FILE / <integer 0..16383 *days*>

(Physical) retention period in days which applies to the save files of the archive unless otherwise specified. The expiration date derived from the specified retention period is recorded both on the volume and in the directory. The expiration date for standard save files (NEW-STD-SAVE-FILE) is calculated as follows:

expiration date = creation date + retention period [+ continuation period] Once the expiration date has been reached, the save file and the save volume(s) are assigned the state OBSOLETE.

RETENTION-PERIOD = *FROM-ORIGINAL-SAVE-FILE

A save file which is copied to a shadow archive or another archive is assigned the retention period of the original save file. This setting is used in the COPY statement both for automatic duplication during a backup or archival request and for explicit duplication without specification of a retention period. If in the case of direct backup no retention period is specified, the value 0 is derived from this archive attribute.

SAVE-FILE-STRUCTURE = <u>*UNCHANGED</u> / *SEVERAL-SVID

For backup archives only:

The archive owner and the HSMS administrator can redefine a backup archive that permits no more than one save version per save file (*SINGLE-SVID) as a backup archive that permits more than one save version per save file (*SEVERAL-SVID).

FILE-EXPIRATION-DATE = <u>*UNCHANGED</u> / *RESTRICTED / *UNRESTRICTED

This operand is only available to the HSMS administrator.

Only for long-term archives:

defines whether or not the file expiration date which the user can specify in an archival request for the files to be archived has to lie within the (physical) retention period defined for the save file.

This operand is ignored for shadow archives. The value is always *UNRESTRICTED.

FILE-EXPIRATION-DATE = *RESTRICTED

The file expiration date of the files to be archived must lie within the retention period defined for the save file.

FILE-EXPIRATION-DATE = *UNRESTRICTED(...)

No restriction on the file expiration date is defined.

In this case, it is the archive owner's responsibility to take appropriate administrative measures to protect the volumes against overwriting once the physical retention period has expired.

SAVE-FILE-RETPD-UPD =

Specifies whether the expiration date of the save file is to be changed automatically.

For shadow archives this operand is ignored and the value SAVE-FILE-RETPD-UPD=*YES is always assumed.

SAVE-FILE-RETPD-UPD = <u>*UNCHANGED</u>

The expiration date of the save file remains unchanged.

SAVE-FILE-RETPD-UPD = *NO

The expiration date of the save file is not changed automatically.

SAVE-FILE-RETPD-UPD = *YES

If a new save file or a save file to be continued contains a save version whose expiration date is later than that of the save file, the save file is automatically given the same expiration date as the save version.

If the expiration date of a save version becomes later than that of the associated save file, the retention period of the save file is automatically increased.

COMPRESS-FILES = *<u>UNCHANGED</u> / *NO / *YES / *S1-ONLY

Determines whether or not the data is compressed before being written to the output volume.

For shadow archives this operand is ignored and the value specified for the original archive is used.

For node archives this operand is also ignored and the value is automatically set to *NO.

COMPRESS-FILES = *S1-ONLY

HSMS statements

The data is compressed only when written to storage level S1. However, it is not decompressed when the save file is copied from S1 to S2.

S2-DEVICE-TYPE = <u>*UNCHANGED</u> / *STD / <device>

Default device type to be used for saving to this archive at storage level S2. The tape device type must belong to the "TAPE" class.Only device types known in the system are accepted. In interactive mode, DEVICE-TYPE=? calls up a list of the available device types. The operand value *STD means that the value is taken from the HSMS control file.

LOCATION = <u>*UNCHANGED</u> / *ANY / <alphanum-name 1..8>

Default location used for selecting the volumes for saving to this archive on storage level S2. The specified location must be known to MAREN. If the location manager is in use, the location should be properly defined in MARENLM. Otherwise MAREN ignores the specified value.

If MAREN is not in use, you must specify the value *ANY for LOCATION.

LOCATION = *ANY

No location is used for selecting the volumes.

BACKUP-SERVER-USAGE = *<u>UNCHANGED</u> / *NO / *STD

Specifies whether the backup server can be used to process requests.

BACKUP-SERVER-USAGE = *NO

No backup server will be used.

BACKUP-SERVER-USAGE = *STD

The system (local or backup server) which will process the request is selected according to the specification in the BACKUP-SERVER operand of the MODIFY-HSMS-PARAMETERS statement.

MONITORING = <u>*UNCHANGED</u> / *NO / *STD

Controls the monitoring in an SE Server environment. If monitoring is enabled, HSMS reports every creation, deletion or update of a request to the Management Unit.

MONITORING = *NO

No requests concerning the archive will be monitored unless MONITORING=*ALL is set with the MODIFY-HSMS-PARAMETERS statement or unless the user is SYSHSMS and MONITORING=*SYSHSMS-ONLY is set with MODIFY-HSMS-PARAMETERS.

MONITORING = *STD

The requests concerning the archive will be monitored according to the MONITORING operand of the MODIFY-HSMS-PARAMETERS statement.

SAVE-OPTIONS =

Only for backup archives. This operand defines save options.

SAVE-OPTIONS = <u>*UNCHANGED</u>

Specifies that the standard save options are to be used.

SAVE-OPTIONS = *PARAMETERS(...)

The following non-standard save options can be selected:

SAVE-DATA =

Specifies whether just the catalog entries of migrated files or both the catalog entries and the data are to be saved.

For shadow archives this operand is ignored and the value that was specified for the original archive is used.

SAVE-DATA = <u>*UNCHANGED</u>

The last value selected remains valid.

SAVE-DATA = *S0

Only the files on S0 are to be saved with their data. For migrated files, only the metadata is to be saved.

SAVE-DATA = *S1-S0

Only the files on S0 and files migrated to S1 are to be saved with their data. For files migrated to S2, only the metadata is to be saved.

SAVE-DATA = *S2-S1-S0

All files are saved with their data, regardless of whether they have been migrated or not.

SAVE-PLAM-INFO = <u>*UNCHANGED</u> / *NO / *YES

When saving PLAM libraries, this setting determines whether information about the element structure should also be written to the save volume. Only with this additional information can individual elements of a library be restored with the RESTORE-LIBRARY-ELEMENTS statement. If this information is not on the save volume, a library can only be restored as a complete library file.

This operand is only valid if the archive was created as a long-term or backup archive for BS2000 files (//CREATE-ARCHIVE with ALLOWED-USAGE=*ARCHIVAL or *BACKUP).

OPERATION-CONTROL = <u>*UNCHANGED</u> / *PARAMETERS(...)

A number of parameters which are relevant for HSMS operation can be defined and preset by the archive definition.

OPERATION-CONTROL = *PARAMETERS(...)

The operands controlling HSMS operation can be modified as follows:

PARALLEL-RUNS =

Number of simultaneously active backup tasks (ARCHIVE subtasks) used for this backup run.

PARALLEL-RUNS = <integer 1..16>

Number of simultaneously active backup tasks (ARCHIVE subtasks).

A tape device must be available for each task.

In the case of duplication or automatic duplication to a shadow archive, two tape devices must be available for each task.

No multiplexing is performed.

PARALLEL-RUNS = *MULTIPLEXING(...)

This operand is only available to the HSMS administrator.

This specification is only relevant for operations at the S2 storage level.

Multiplexing operation is enabled in order to achieve improved performance. In this case, multiple ARCHIVE subtasks share the same device.

NUMBER-OF-DEVICES = <u>*UNCHANGED</u>

The number of devices available for the backup run remains unchanged.

NUMBER-OF-DEVICES = <integer 1..16>

Number of devices available for the backup run.

MULTIPLEXING-FACTOR = <u>*UNCHANGED</u> / *AUTOMATIC / <integer 2..4>

Specifies a multiplexing factor for each device, i.e. the number of ARCHIVE subtasks that are generated for each device.

If *AUTOMATIC is specified, ARCHIVE calculates the multiplexing factor itself, i.e. ARCHIVE distributes the specified paths to the drives (the result of this division is the multiplexing factor for each drive).

For more information on parallel processing, refer to the "HSMS Vol. 1" manual.

WRITE-CHECKPOINTS = <u>*UNCHANGED</u> / *YES / *NO

Defines whether any checkpoints are to be written to the ARCHIVE checkpoint file during processing; these checkpoints permit a request to be restarted following an interruption (INTERRUPTED state).

When archiving nodes, specification of *YES causes checkpoints to be written at file tree levels only

OPERATOR-INTERACTION = <u>*UNCHANGED</u> / *NOT-ALLOWED / *ALLOWED

Determines whether messages requiring an operator response are to be output to the console (*ALLOWED) or not (*NOT-ALLOWED). If *NOT-ALLOWED applies, HSMS performs default handling (see the description of the PARAM statement in the "ARCHIVE" manual [2]).

AUTOMATIC-DELETION = <u>*UNCHANGED</u> / *NO / *OBSOLETE-SAVE-FILES / *OBSOLETE-SAVE-VERSIONS

Only for long-term and backup archives.

When backing up or copying determines whether obsolete save files or save versions are to be released automatically after their retention period has expired. The release of the volume is also connected with the automatic release. A prerequisite here is that a retention period is assigned.

AUTOMATIC-DELETION = <u>*NO</u>

Save files or save versions can only be deleted explicitly (see MODIFY-ARCHIVE).

AUTOMATIC-DELETION = *OBSOLETE-SAVE-FILES

Obsolete save files are deleted and the associated volumes are released implicitly before a backup or a copy operation is executed by the archive owner. The standard save file is not deleted implicitly.

AUTOMATIC-DELETION = *OBSOLETE-SAVE-VERSIONS

In the event of backups or copy operations by the archive owner obsolete save versions are deleted beforehand and the volumes of the associated save file are released. In the event of backups or copy operations with update the latest save version of the save file to be updated is always retained.

In the case of backup archives save versions are normally only obsolete in conjunction with the associated save file.

SHADOW-CONTROL = <u>*UNCHANGED</u> / *PARAMETERS(...)

This operand only applies to archives that are linked with a shadow archive.

SHADOW-CONTROL = *PARAMETERS(...)

The parameters for the assigned shadow archive can be modified as follows:

SHADOW-COPY = <u>*UNCHANGED</u> / *ALLOWED / *ALLOWED-AND-NEW-SFID / *INHIBITED

The owner of an archive can control the automatic duplication of save files to the assigned shadow archive.

SHADOW-COPY = *ALLOWED

Each backup or archival to an archive initiates automatic duplication to the assigned shadow archive, unless SHADOW-COPY=*INHIBITED was specified in the save/backup statement (*SHADOW-COPY operand in the HSMS statements ARCHIVE-FILES, ARCHIVE-NODE-FILES, BACKUP-FILES and BACKUP-NODE-FILES).

When an archive is created, the value of SHADOW-COPY is set to *ALLOWED by default.

SHADOW-COPY = *ALLOWED-AND-NEW-SFID

If SHADOW-COPY=*INHIBIT was not specified in the save/backup statement each backup to a backup or backup node archive starts automatic duplication to the associated shadow archive, a new save file always being generated in the shadow archive, i.e. also when updating takes place in the main archive. In the context of a disaster protection strategy this permits the volumes generated to be stored externally immediately after the backup.

This setting becomes effective when SHADOW-COPY=*ALLOWED is specified in the save/backup statements ARCHIVE-FILES, ARCHIVE-NODE-FILES, BACKUP-FILES, BACKUP-NODE-FILES and MOVE-SAVE-FILES.

SHADOW-COPY = *INHIBITED

There is no automatic duplication to the assigned shadow archive.

TAPE-CONTROL = <u>*UNCHANGED</u> / *PARAMETERS(...)

The parameters which are relevant for writing to tape can be defined and preset by the archive definition.

TAPE-CONTROL = *PARAMETERS(...)

The operands relevant for writing to tape can be modified as follows:

NEW-STD-SAVE-FILE = <u>UNCHANGED</u> / *EACH-TAPE-SESSION / *AT-EACH-REQUEST / *IN-PERIODS(...) / *PUBLIC-DISK(...)

Defines when a new standard save file is to be started for the archive. This operand is irrelevant for backup archives that permit no more than one save version per save file (SAVE-FILE-STRUCTURE=*SINGLE-SVID).

Requests for migration to S2 always write to the standard save file. *Archival requests* write to the standard save file provided no other save file is specified. *Backup requests* do not write to the standard save file unless it is explicitly specified.

The standard save file is defined by the operands NEW-STD-SAVE-FILE, S2-DEVICE-TYPE and RETENTION-PERIOD.

For shadow archives this operand is ignored and the value that was defined for the original archive is used instead.

NEW-STD-SAVE-FILE = *EACH-TAPE-SESSION

A new standard save file is to be started at the beginning of each tape session. It is updated ("continued") until the end of the tape session.

This means that, during a tape session, all save versions are written to the same save file unless otherwise specified.

NEW-STD-SAVE-FILE = *AT-EACH-REQUEST

A new standard save file is to be started with each new save version. This means that each save version is written to a separate save file.

NEW-STD-SAVE-FILE = *IN-PERIODS(...)

The standard save file is changed at the beginning of each continuation period. It is continued until the end of the continuation period.

All save versions are written to this save file during this period unless otherwise specified.

CONTINUATION-PERIOD = <integer 1..32767 days>

Continuation period in days.

NEW-STD-SAVE-FILE = *PUBLIC-DISK(...)

This operand value is only possible for backup node archives and is only available to the HSMS administrator.

A //BACKUP-NODE-FILE with SAVE-FILE=*STD specified is modified using the archive attribute to SAVE-FILE=*NEW and TO-STORAGE=*PUBLIC-DISK with the pubset specification corresponding to the archive attribute. In this way requests for disk backups can be issued.

PUBSET-ID = <cat-id>

Catalog ID of the pubset.

BLOCKING-FACTOR = <u>*UNCHANGED</u> / *STD / <integer 15..15 2Kbyte> / *MAX

Blocking factor to be used for writing the save file to tape, specified as the number of 2-Kbyte blocks (PAM pages) written to tape in a single input/output operation. As the higher blocking factor means that the occupancy level of the volume and the tape processing performance improve, values below 15 should not be selected. When the default value *STD is selected, the default values of the ARCHIVE parameters apply (BLOCK-SIZE-TAPE for tapes, BLOCK-SIZE-T-C for magnetic tape cartridges).

*MAX selects the maximum blocking factor possible in the current BS2000 version. Currently this is the value 128.

UNLOAD-TAPE = <u>*UNCHANGED</u> / *YES / *NO

Specifies whether or not tapes are to be unloaded after processing.

It is possible that HSMS will ignore the value of this operand in order to avoid irrational processing of tapes, for example to avoid unloading a tape several times while rewinding it.

DISK-CONTROL = <u>*UNCHANGED</u> / *PARAMETERS(...)

The parameters which are relevant for writing to disk can be defined and preset by the archive definition.

This operand is only useful for backup and migration archives, since both archival and duplication to shadow archives are possible on storage level S2 only.

DISK-CONTROL = *PARAMETERS(...)

The operands relevant for writing to disk can be modified as follows:

PRIMARY-ALLOCATION = <u>*UNCHANGED</u> / *STD / <integer 36..50331645 2Kbyte>

Size in PAM pages of the primary allocation for save file creation on disk (see the description of the CREATE-FILE command in the "Commands" manual [5]). The operand value *STD means that the ARCHIVE default value applies.

SECONDARY-ALLOCATION = <u>*UNCHANGED</u> / *STD / <integer 0...32767 2Kbyte> Size in PAM pages of the secondary allocation for save file extension on disk (see the description of the CREATE-FILE command in the "Commands" manual [5]).

The operand value *STD means that the ARCHIVE default value applies. Values from 1 through 35 are not permitted.

WRITE-CHECK = <u>*UNCHANGED</u> / *NO / *YES / *SAVE-FILES / *RESTORED-FILES

Specifies whether a read-after-write check is to be performed after each write operation for error detection purposes. Note that read-after-write checking will result in longer execution times.

WRITE-CHECK = *SAVE-FILES

Restricts read-after-write checks to saved files.

WRITE-CHECK = *RESTORED-FILES

Restricts read-after-write checks to restored files.

DESTROY-BY-DELETE = <u>*UNCHANGED</u> / *STD / *YES / *NO

Specifies whether the storage space released by save file deletion is to be erased by overwriting it with binary zeros for data privacy reasons. Note that erasure by overwriting will result in longer execution times for save file deletion.

If no specification is made, the presetting is taken from the archive definition. In an SM pubset environment, *STD means that for the deletion the value is taken from the definition of the CM subset

the definition of the SM pubset.

In an SF pubset environment, *STD has the same meaning as *NO.

REQUEST-PRIORITIES = <u>*UNCHANGED</u> / *STD / *PARAMETERS(...)

This operand is only available to the HSMS administrator.

Determines the processing priority of read and write requests which are issued for the specified archive.

REQUEST-PRIORITIES = <u>*UNCHANGED</u>

The processing priority is not changed.

REQUEST-PRIORITIES = *STD

The default values for read and write requests in this archive type are used.

REQUEST-PRIORITIES = *PARAMETERS(...)

Determines the processing priority of requests which are issued for the specified archive.

READ =

Determines the processing priority of read requests.

READ = <u>*UNCHANGED</u>

The processing priority for read requests is not changed.

READ = *STD

The default value for read requests in this archive type is used.

READ = <integer 1..255>

A different priority is assigned, with 1 having the highest priority.

WRITE =

Determines the processing priority of write requests.

WRITE= <u>*UNCHANGED</u>

The processing priority for write requests is not changed.

WRITE = *STD

The default value for write requests in this archive type is used.

WRITE = <integer 1..255>

A different priority is assigned, with 1 having the highest priority.

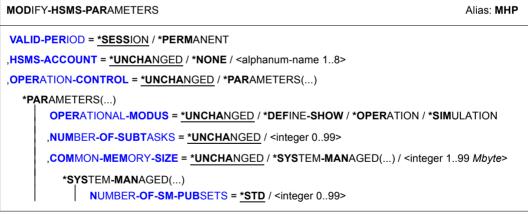
MODIFY-HSMS-PARAMETERS Modify HSMS control parameters

This statement is for the HSMS administrator only and is used for defining and redefining (modifying) the global HSMS control parameters. The validity of the modified parameters may be limited to the current HSMS session or they can be permanently stored in the HSMS control file. Part of the HSMS parameter is globally valid, another only for the SF environment. The corresponding parameters for each SM environment are managed as SM pubset parameters.

Since the statement can be used both for HSMS installation and for redefining the HSMS operating parameters, the operand value *UNCHANGED has two different meanings:

- For HSMS *installation*, *UNCHANGED means that the values permanently assigned by HSMS apply (see table "Presettings prescribed by HSMS" on page 323).
- When *redefining* parameter values, *UNCHANGED means that the values defined via a
 previous MODIFY-HSMS-PARAMETERS statement are not changed. These can be
 interrogated by means of the HSMS statement SHOW-HSMS-PARAMETERS.

Format (only for HSMS administrators)



(part 1 of 3)

,HSMS-SV-PORT-NUMBER = *UNCHANGED / <integer 1..65535> ,FILE-SIZES = *UNCHANGED / *PARAMETERS(...) *PARAMETERS(...) PRIM-ALLOC-DEFAULT = *UNCHANGED / <integer 24..32767 2Kbyte> SEC-ALLOC-DEFAULT = *UNCHANGED / <integer 24..32767 2Kbyte> ,PRIM-ALLOC-RESULT = *UNCHANGED / <integer 24..32767 2Kbyte> SEC-ALLOC-RESULT = *UNCHANGED / <integer 24..32767 2Kbyte> ,DEFAULT-TAPE-CONTROL = *UNCHANGED / *PARAMETERS(...) *PARAMETERS(...) READ-CONTROL = *UNCHANGED / *PROCESS-REQUESTS / *HOLD-REQUESTS / *BY-TAPE-SESSIONS(...) *BY-TAPE-SESSIONS(...) START-TIME = *IMMEDIATELY / <time> .PERIOD = <integer 0..1440 minutes> / *END-OF-DAY .WRITE-CONTROL = *UNCHANGED / *PROCESS-REQUESTS / *HOLD-REQUESTS / *BY-TAPE-SESSIONS(...) *BY-TAPE-SESSIONS(...) START-TIME = *IMMEDIATELY / <time> ,PERIOD = <integer 0..1440 minutes > / *END-OF-DAY ,EXPRESS-CONTROL = *UNCHANGED / *PROCESS-REQUESTS / *HOLD-REQUESTS / *BY-TAPE-SESSIONS(...) *BY-TAPE-SESSIONS(...) START-TIME = *IMMEDIATELY / <time> .PERIOD = <integer 0..1440 minutes > / *END-OF-DAY ,DEFAULT-HSMS-STORAGE = *UNCHANGED / *PARAMETERS(...) ***PAR**AMETERS(...) S1-PUBSET-ID = *UNCHANGED / *UNDEFINED / <cat-id> ,SYSBACKUP = *UNCHANGED / *UNDEFINED / <filename 1..22 without-cat-gen-vers> ,SYSARCHIVE = *UNCHANGED / *UNDEFINED / <filename 1..22 without-cat-gen-vers> ,SYSMIGRATE = *UNCHANGED / *UNDEFINED / <filename 1..22 without-cat-gen-vers> ,SYSNODEBACKUP = *UNCHANGED / *UNDEFINED / <filename 1..22 without-cat-gen-vers> ,SYSNODEARCHIVE = *UNCHANGED / *UNDEFINED / <filename 1..22 without-cat-gen-vers> ,S2-DEVICE-TYPE = *UNCHANGED / <device> ,BACKUP-SERVER = *UNCHANGED / *NONE / *LOCALHOST / alphanum-name 1..8>

(part 2 of 3)



VALID-PERIOD =

Defines how long the control parameters modified by this HSMS statement are to remain valid.

VALID-PERIOD = <u>*SESSION</u>

The modified parameter values are to be valid for the current session only, starting with statement entry. The value of COMMON-MEMORY-SIZE cannot be changed during the current HSMS session.

VALID-PERIOD = *PERMANENT

The modified parameter values are to be valid for the current and any subsequent HSMS sessions. They are permanently stored in the HSMS parameter file.

HSMS-ACCOUNT = <u>*UNCHANGED</u> / *NONE / <alphanum-name 1..8>

Account number on which accounting for resource utilization by the HSMS server and HSMS communication tasks is based.

*NONE is the HSMS default value and determines that no account number is assigned. Accounts for resource utilization by the HSMS server tasks are in this case based on the first account number of user ID TSOS.

OPERATION-CONTROL = <u>*UNCHANGED</u> / *PARAMETERS(...)

Serves to define the parameters for HSMS startup.

OPERATION-CONTROL = *PARAMETERS(...)

The operands for HSMS startup can be modified as follows:

OPERATIONAL-MODUS = <u>*UNCHANGED</u> / *DEFINE-SHOW / *OPERATION / *SIMULATION

Defines the HSMS operating mode.

OPERATIONAL-MODUS = *DEFINE-SHOW

Implies that only those statements are permitted which modify or output HSMS parameters.

OPERATIONAL-MODUS = *OPERATION

Implies that the full functional scope of HSMS is available.

OPERATIONAL-MODUS = *SIMULATION

All HSMS statements are permitted. However action statements – with the exception of the HSMS statement MODIFY-ARCHIVE – are only simulated.

Action statements from active nodes are rejected by HSMS in simulation mode.

NUMBER-OF-SUBTASKS = <u>*UNCHANGED</u> / <integer 0..99>

Number of HSMS server tasks. It is advisable to define at least one task per default system archive.

COMMON-MEMORY-SIZE =

The HSMS common memory pool cannot be extended for the current session; any modification does not apply until after the next time HSMS is loaded. While HSMS is loaded the value in the HSMS control file is checked. If an internal calculation performed by HSMS indicates that the size specified in the HSMS control file is too small, the common memory pool is allocated using the calculated size.

COMMON-MEMORY-SIZE = <u>*UNCHANGED</u>

The minimum size of the HSMS common memory pool remains unchanged.

COMMON-MEMORY-SIZE = *SYSTEM-MANAGED(...)

The common memory pool is calculated by HSMS.

NUMBER-OF-SM-PUBSETS =

The minimum size of the common memory pool is calculated by HSMS – based on the number of SM pubsets.

NUMBER-OF-SM-PUBSETS = <u>*STD</u>

HSMS calculates the minimum size based on the memory required to manage the central HSMS parameters and all the SM pubset defined for the host.

NUMBER-OF-SM-PUBSETS = <integer 0..99>

HSMS calculates the minimum size based on the memory required to manage the central HSMS parameters and the specified number of SM pubsets.

COMMON-MEMORY-SIZE = <integer 1..99 Mbyte>

Minimum size of the HSMS common memory pool in 1Mbyte-segments.

HSMS-SV-PORT-NUMBER = <u>*UNCHANGED</u> / <integer 1..65535>

This operand only exists for compatibility reasons:

The port number which HSMS-SV uses can be modified. This port number must have the same value as the port number which is defined on UNIX-based systems in the configuration file of HSMS-CL.

FILE-SIZES = <u>*UNCHANGED</u> / *PARAMETERS(...)

The size that is used for internal HSMS files can be modified.

PRIM-ALLOC-DEFAULT = <u>*UNCHANGED</u> / <integer 24..32767 2Kbyte>

Defines the value for the default primary allocation for internal HSMS files.

SEC-ALLOC-DEFAULT = <u>*UNCHANGED</u> / <integer 24..32767 2Kbyte>

Defines the value for the default secondary allocation for internal HSMS files.

PRIM-ALLOC-RESULT = <u>*UNCHANGED</u> / <integer 24..32767 2Kbyte> Defines the value for the default primary allocation for the HSMS result files.

SEC-ALLOC-RESULT = <u>*UNCHANGED</u> / <integer 24..32767 2Kbyte> Defines the value for the default x yallocation for the HSMS result files.

DEFAULT-TAPE-CONTROL = <u>*UNCHANGED</u> / *PARAMETERS(...)

Serves to define the parameters for tape processing control. The tape sessions defined here apply to all HSMS archives unless different tape sessions are defined for individual archives by means of MODIFY-TAPE-CONTROL.

DEFAULT-TAPE-CONTROL = *PARAMETERS(...)

The tape processing control operands can be modified as follows:

READ-CONTROL = <u>*UNCHANGED</u> / *PROCESS-REQUESTS / *HOLD-REQUESTS / *BY-TAPE-SESSIONS(...)

Defines the tape sessions for read access, i.e. for all requests created by

- //RESTORE-FILES
- //IMPORT-FILES
- //RECALL-MIGRATED-FILES FROM-STORAGE=*ANY/*S2-STORAGE-LEVEL
- the BS2000 command SECURE-RESOURCE-ALLOCATION.

READ-CONTROL = *PROCESS-REQUESTS

Tape access is to be permitted at any time. In the event of a switch to a different tape control mode, all pending requests are first completed.

READ-CONTROL = *HOLD-REQUESTS

Tape access is to be temporarily prohibited (delayed). The requests are entered in the HSMS request file.

READ-CONTROL = *BY-TAPE-SESSIONS(...)

Tape access is to be permitted at defined intervals, i.e. during the so-called tape sessions. During a tape session, all relevant requests currently waiting in the request file are processed.

START-TIME =

Defines the beginning of a tape session.

START-TIME = <u>*IMMEDIATELY</u>

Tape access is to be permissible immediately after statement entry or start of the HSMS session.

START-TIME = <time>

Time of day at which a tape session is to begin. The time specified is valid for the current day and the following days.

PERIOD = <integer 0..1440 minutes> / *END-OF-DAY

Period of time in minutes to be allowed between the beginning of two consecutive tape sessions. The period specified is always relative to the specified start time. PERIOD=0 or PERIOD=*END-OF-DAY permit tape access from the beginning of the tape session until the end of the day, all requests received before midnight will be processed.

WRITE-CONTROL = <u>*UNCHANGED</u> / *PROCESS-REQUESTS / *HOLD-REQUESTS / *BY-TAPE-SESSIONS(...)

Defines the tape sessions for write access, i.e. any access involved in backing up, archiving, migrating or copying save files. For a description of the operand values see above under READ-CONTROL.

EXPRESS-CONTROL = <u>*UNCHANGED</u> / *PROCESS-REQUESTS / *HOLD-REQUESTS / *BY-TAPE-SESSIONS(...)

Defines the tape sessions for express requests (both read and write access). For a description of the operand values see above under READ-CONTROL.

DEFAULT-HSMS-STORAGE = <u>*UNCHANGED</u> / *PARAMETERS(...)

Serves to define the default S1 pubset and the default system archives.

DEFAULT-HSMS-STORAGE = *PARAMETERS(...)

The values for the default S1 pubset and the default system archives in the SF environment can be modified as follows:

S1-PUBSET-ID = <u>*UNCHANGED</u> / *UNDEFINED / <cat-id>

ID of the pubset which is to be used as the default S1 pubset. The pubset identified by the specified ID must already have been defined as an S1 pubset by means of MODIFY-PUBSET-PARAMETERS.

S1-PUBSET-ID = *UNDEFINED

No default S1 pubset is defined.

SYSBACKUP = <u>*UNCHANGED</u> / *UNDEFINED /

<filename 1..22 without-cat-gen-vers>

Name of the default system backup archive for BS2000 files. The HSMS administrator must previously have created the specified archive as the public backup archive by means of the HSMS statement CREATE-ARCHIVE.

SYSBACKUP = *UNDEFINED

No default system backup archive for BS2000 files is defined.

SYSARCHIVE = <u>*UNCHANGED</u> / *UNDEFINED /

<filename 1..22 without-cat-gen-vers>

Name of the default long-term system archive for BS2000 files.

The HSMS administrator must previously have created the specified archive as the public long-term archive by means of the HSMS statement CREATE-ARCHIVE.

SYSARCHIVE = *UNDEFINED

No default long-term system archive for BS2000 files is defined.

SYSMIGRATE = <u>*UNCHANGED</u> / *UNDEFINED / <filename 1..22 without-cat-gen-vers>

Name of the default system migration archive for BS2000 files.

The HSMS administrator must previously have created the specified archive as the public migration archive by means of the HSMS statement CREATE-ARCHIVE.

If SYSMIGRATE is reassigned, HSMS does not check whether there are still any migrated files in the system catalog whose data is managed in the previously assigned migration archive. Should this be the case, such files can no longer be recalled unless the migration archive assignment valid at the time of their migration is restored.

SYSMIGRATE = *UNDEFINED

No default system migration archive for BS2000 files is defined.

SYSNODEBACKUP = <u>*UNCHANGED</u> / *UNDEFINED /

<filename 1..22 without-cat-gen-vers>

Name of the default system backup archive for node files of a BS2000-UFS (POSIX) or node S0.

The HSMS administrator must previously have created the specified archive as the public archive for node file backup by means of the HSMS statement CREATE-ARCHIVE.

SYSNODEBACKUP = *UNDEFINED

No default system backup archive for node files is defined of a BS2000-UFS (POSIX) or node S0.

SYSNODEARCHIVE = <u>*UNCHANGED</u> / *UNDEFINED /

<filename 1..22 without-cat-gen-vers>

Name of the default long-term system archive for node files of a BS2000-UFS (POSIX) or node S0.

The HSMS administrator must previously have created the specified archive as the public archive for the archival of node files by means of the HSMS statement CREATE-ARCHIVE.

SYSNODEARCHIVE = *UNDEFINED

No default long-term system archive for node files of a BS2000-UFS (POSIX) or node S0 is defined.

S2-DEVICE-TYPE = <u>*UNCHANGED</u> / <device>

Default device type to be used for saving to S2. The tape device type must belong to the "TAPE" class. Only device types known in the system are accepted. In interactive mode, DEVICE-TYPE=? calls up a list of the available device types.

BACKUP-SERVER = <u>*UNCHANGED</u> / *NONE / *LOCALHOST /

<alphanum-name 1..8>

Specifies the backup server. For details see the section "Backup server" in the "HSMS – Functions, Management and Installation" manual [1].

BACKUP-SERVER = *NONE

Default value. No backup server is specified for this productive system. The request will be processed by the local system if it is the master. If the local system is a slave system concerning the pubset to be backed up the request generally is sent to the master. For exceptions and further details see the section "Working with shared pubsets" in the "HSMS – Functions, Management and Installation" manual [1].

BACKUP-SERVER = *LOCALHOST

This specification is mandatory on a system to be used as backup server. The request started on this system will be processed locally.

BACKUP-SERVER = <alphanum-name 1..8>

The server with the specified host name will be used as backup server.

MIGRATION-CONTROL = <u>*UNCHANGED</u> / *PARAMETERS(...)

Serves to define the parameters for migration control in the SF environment.

MIGRATION-CONTROL = *PARAMETERS(...)

The migration control parameters can be modified as follows:

EXCEPT-FILE = <u>*UNCHANGED</u> / *NONE / <filename 1..54 without-gen-vers>

Serves to define an except file which contains the names of the files to be excluded from migration, one name per record. The except file may contain partially qualified file names or names with wildcards. The file names must be written in uppercase characters.

The except file must be a SAM file with variable-length records containing one path name per record. The file can be created, for instance, by means of the HSMS statement SELECT-FILE-NAMES or the BS2000 command SHOW-FILE-ATTRIBUTES.

FILE-INHIBIT = <u>*UNCHANGED</u> / *RESPECTED / *IGNORED

Determines whether the HSMS administrator is to respect user-defined file migration inhibits.

Users can define file migration inhibits by means of the BS2000 commands CREATE-FILE and MODIFY-FILE-ATTRIBUTES.

FILE-INHIBIT = *RESPECTED

The HSMS administrator is to respect user-defined file migration inhibits. Inhibited files will not be migrated.

FILE-INHIBIT = *IGNORED

The HSMS administrator does not have to respect user-defined file migration inhibits. Inhibited files can be migrated nonethelsess.

RECALL-FROM-S2 = <u>*UNCHANGED</u> / *BATCH-ONLY / *ALLOWED / NOT-ALLOWED

Determines whether the BS2000 Data Management System (DMS) is to be permitted to implicitly recall migrated files from storage level S2 in the case of OPEN (does not regulate recall with /SECURE-RESOURCE-ALLOCATION). Recall from S1 is always permitted.

RECALL-FROM-S2 = *BATCH-ONLY

Implicit recall from S2 is to be permissible for batch tasks only.

RECALL-FROM-S2 = *ALLOWED

Implicit recall from S2 is to be permissible for batch and interactive tasks.

RECALL-FROM-S2 = *NOT-ALLOWED

Implicit recall from S2 is not to be permissible.

CANCEL-AT-RECALL = <u>*UNCHANGED</u> / *ALLOWED(...) / *NOT-ALLOWED

Serves to activate/deactivate interrupt mode for implicit recall of migrated files.

CANCEL-AT-RECALL = *ALLOWED(...)

Activates the interrupt mode. This causes HSMS to ask the user for confirmation before starting implicit recall for a migrated file in the case of OPEN. The user can confirm or cancel the recall operation. Confirmation of the recall operation or no user response within a predefined wait time causes HSMS to start the request.

Cancelling the recall operation causes access to the file to be aborted.

MAXIMUM-WAIT-TIME = <u>*UNCHANGED</u> / <integer 10..3600 seconds>

Specification of the period of time (in seconds) HSMS is to wait for the user's response.

CANCEL-AT-RECALL = *NOT-ALLOWED

Deactivates the interrupt mode. This causes HSMS to start implicit recall of the migrated file immediately after outputting a message.

BACKUP-MANDATORY = <u>*UNCHANGED</u> / *YES / *NO

*YES prohibits the migration of files, which have not yet been saved (apart from files in backup class E). *NO allows it.

REQUESTS-WAIT-LIMITS = <u>*UNCHANGED</u> / *PARAMETERS(...)

Serves to define the maximum wait times for the processing of HSMS requests.

REQUEST-WAIT-LIMITS = *PARAMETERS(...)

The wait time values can be modified as follows. The values are always specified in seconds.

BATCH-REQUEST-TIME = <u>*UNCHANGED</u> / <integer 0..99999 seconds>

Maximum wait time for a request to be accepted by HSMS when *batch* tasks are used. The HSMS statement is rejected after expiration of the wait time. An operand value of 99999 indicates that no time limit is specified.

DIALOG-REQUEST-TIME = <u>*UNCHANGED</u> / <integer 0..99999 seconds>

Maximum wait time for a request to be accepted by HSMS when *interactive* tasks are used. The HSMS statement is rejected after expiration of the wait time.

BATCH-EXEC-TIME = <u>*UNCHANGED</u> / <integer 0..99999 seconds>

Maximum wait time for the termination of a request by HSMS for *batch* tasks. After the sum of the wait times from BATCH-REQUEST-TIME and BATCH-EXEC-TIME has elapsed the request is processed asynchronously. An operand value of 99999 results in no time limit being set.

DIALOG-EXEC-TIME = <u>*UNCHANGED</u> / <integer 0..99999 seconds>

Maximum wait time for the termination of a request by HSMS for *interactive* tasks. After the sum of the wait times from DIALOG-REQUEST-TIME and DIALOG-EXEC-TIME has elapsed the request is processed asynchronously. This value should be greater than 200 seconds.

REQUEST-PRIORITIES = <u>*UNCHANGED</u> / *PARAMETERS(...)

Determines the default processing priority for each archive type. 1 has the highest priority and 255 the lowest.

REQUEST-PRIORITIES = *PARAMETERS(...)

The default processing priority can be preset for the following requests/archive types:

IMPORT = <u>*UNCHANGED</u> / <integer 1..255>

Default processing priority for import requests.

EXPORT = <u>*UNCHANGED</u> / <integer 1..255>

Default processing priority for export requests.

IMPLICIT-RECALL = <u>*UNCHANGED</u> / <integer 1..255>

Default processing priority for implicit recall requests.

BACKUP-READ = <u>*UNCHANGED</u> / <integer 1..255>

Default processing priority for read requests for a backup archive.

BACKUP-WRITE = <u>*UNCHANGED</u> / <integer 1..255>

Default processing priority for write requests for a backup archive.

ARCHIVAL-READ = <u>*UNCHANGED</u> / <integer 1..255>

Default processing priority for read requests for a long-term archive.

ARCHIVAL-WRITE = <u>*UNCHANGED</u> / <integer 1..255>

Default processing priority for write requests for a long-term archive.

MIGRATION-READ = <u>*UNCHANGED</u> / <integer 1..255>

Default processing priority for read requests for a migration archive (HSMS statement RECALL-MIGRATED-FILES).

MIGRATION-WRITE = <u>*UNCHANGED</u> / <integer 1..255>

Default processing priority for write requests for a migration archive.

NODEBACKUP-READ = <u>*UNCHANGED</u> / <integer 1..255>

Default processing priority for read requests for a node backup archive.

NODEBACKUP-WRITE = <u>*UNCHANGED</u> / <integer 1..255>

Default processing priority for write requests for a node backup archive.

NODEARCHIVAL-READ = <u>*UNCHANGED</u> / <integer 1..255>

Default processing priority for read requests for a node long-term archive.

NODEARCHIVAL-WRITE = <u>*UNCHANGED</u> / <integer 1..255>

Default processing priority for write requests for a node long-term archive.

SHADOW-READ = <u>*UNCHANGED</u> / <integer 1..255>

Default processing priority for read requests for a shadow archive (RESTORE-FILES from a shadow archive).

SHADOW-WRITE = <u>*UNCHANGED</u> / <integer 1..255>

Default processing priority for write requests for a shadow archive (COPY-SAVE-FILE to a shadow archive).

SAVE-FILE-PROCESSING = <u>*UNCHANGED</u> / *HSMS-V9-COMPATIBLE / *HSMS-V10-COMPATIBLE

Controls the processing of save files on storage level S1, public disk and Net-Storage.

SAVE-FILE-PROCESSING = *HSMS-V9-COMPATIBLE

Save files on storage level S1, public disk and Net-Storage are created in the same way as in HSMS V9.0B and are completely supported by HSMS V9.0B. The functionality of HSMS V10.0A is not completely available.

SAVE-FILE-PROCESSING = *HSMS-V10-COMPATIBLE

The functionality of HSMS V10.0A is completely available. Save files on public disk and Net-Storage created in this mode are not supported by lower versions.

MONITORING = <u>*UNCHANGED</u> / *BY-ARCHIVE-ATTRIBUTE / *SYSHSMS-ONLY / *NONE / *ALL

Controls the monitoring in an SE Server environment. If monitoring is enabled, HSMS reports every creation, deletion or update of a request to the Management Unit.

MONITORING = *BY-ARCHIVE-ATTRIBUTE

If monitoring is performed, all requests concerning archives with the attribute MONITORING=*STD are monitored.

MONITORING = *SYSHSMS-ONLY

If monitoring is performed, only the following requests are monitored:

- All requests concerning archives of the owner SYSHSMS.
- Requests that do not concern archives (EXPORT-/IMPORT-FILES), if the HSMS-run is started under a user ID with the HSMS-ADMINISTRATOR privilege.

User archives (with an owner other than SYSHSMS) are not monitored regardless of the definition of the corresponding archive attribute.

MONITORING = *NONE

No request will be monitored regardless of the definition of the corresponding archive attribute or privilege of the user.

MONITORING = *ALL

All requests are monitored regardless of the definition of the corresponding archive attribute.

Presettings prescribed by HSMS

For an installation of HSMS without a control file the following presettings which are prescribed by are assumed. For an installation with a control file the values in the control file are used.

Operand value	Presettings prescribed by HSMS
OPERATIONAL-MODUS	*DEFINE-SHOW
HSMS-ACCOUNT	*NONE
NUMBER-OF-SUBTASKS	0
COMMON-MEMORY-SIZE	1 Mbyte
READ-CONTROL	*PROCESS-REQUESTS
WRITE-CONTROL	*PROCESS-REQUESTS
EXPRESS-CONTROL	*PROCESS-REQUESTS
S1-PUBSET-ID	*UNDEFINED
SYSBACKUP	*UNDEFINED
SYSARCHIVE	*UNDEFINED
SYSMIGRATE	*UNDEFINED
SYSNODEBACKUP	*UNDEFINED
SYSNODEARCHIVE	*UNDEFINED
S2-DEVICE-TYPE	c'TAPE-C4'
EXCEPT-FILE	*NONE
FILE-INHIBIT	*RESPECTED
RECALL-FROM-S2	*BATCH-ONLY
CANCEL-AT-RECALL	*NOT-ALLOWED
BATCH-REQUEST-TIME	3600 seconds
DIALOG-REQUEST-TIME	1800 seconds
BATCH-EXEC-TIME	3600 seconds
DIALOG-EXEC-TIME	1800 seconds
MAXIMUM-WAIT-TIME	30 seconds
BACKUP-MANDATORY	*YES
REQUEST-PRIORITIES	For import, export and implicit recall request as well as for all archive types: 128
SAVE-FILE-PROCESSING	*HSMS-V9-COMPATIBLE
BACKUP-SERVER	*NONE
MONITORING	*NONE

MODIFY-MANAGEMENT-CLASS Modify management class

This statement is for the HSMS administrator only and is used to modify a management class in an SM pubset that is under HSMS control.

Note

If a management class is protected by a guard profile which is not available, access to the management class is rejected.

Format (only for HSMS administrators)

MODIFY-MANAGEMENT-CLASS Alias: MMC	
ENVIRONMENT = *SYSTEM-MANAGED()	
*SYSTEM-MANAGED()	
CATALOG-ID = <cat-id></cat-id>	
, MAN AGEMENT-CLASS = <alphanum-name 18=""></alphanum-name>	
, MIG RATION-ATTRIBUTES = <u>*UNCHANGED</u> / *PARAMETERS()	
* PAR AMETERS()	
FROM-S0 = <u>*UNCHANGED</u> / *PARAMETERS()	
* PAR AMETERS()	
UNUSED-DAYS = <u>*UNCHANGED</u> / <integer 09999="" <i="">days></integer>	
,MINIMUM-SIZE = <u>*UNCHANGED</u> / *NONE / <integer 12147483647="" 2kbyte=""></integer>	
,MAXIMUM-SIZE = <u>*UNCHANGED</u> / *NONE / <integer 12147483647="" 2kbyte=""></integer>	
, MIN IMUM -EXTENTS = <u>*UNCHA</u> NGED / <integer 199999=""></integer>	
, TO-STOR AGE = <u>*UNCHANGED</u> / *S2-STORAGE-LEVEL / *S1-STORAGE-LEVEL	
, FROM-S1 = <u>*UNCHA</u> NGED / * PAR AMETERS()	
* PAR AMETERS()	
MINIMUM-DAYS-ON-S1 = <u>*UNCHANGED</u> / <integer 09999="" days=""></integer>	
, MAXIMUM-DAYS-ON-S1 = <u>*UNCHA</u>NGED / <integer 19999="" <i="">days></integer>	
, MINIMUM-SIZE = <u>*UNCHA</u>NGED / *NONE / <integer 12147483647="" 2kbyte=""></integer>	
,TO-STORAGE = <u>*UNCHANGED</u> / *S2-STORAGE-LEVEL / *S1-STORAGE-LEVEL	

(part 1 of 2)

,BACKUP-ATTRIBUTES = <u>*UNCHANGED</u> / *PARAMETERS(...)
 *PARAMETERS(...)
 RETENTION-PERIOD = <u>*UNCHANGED</u> / <integer 0..16383 days>
,PROTECTION = *UNCHANGED / *NONE / *BY-GUARDS(...)

*BY-GUARDS(...)

GUARD-NAME = <filename 1..24 without-gen-vers>

,USER-INFORMATION = *UNCHANGED / *NONE / <c-string 1..80 with-lower-case>

(part 2 of 2)

ENVIRONMENT = *SYSTEM-MANAGED(...)

The management class can only be located in a system-managed environment.

CATALOG-ID = <cat-id>

The catalog ID of the SM pubset on which the management class is defined must be specified explicitly. The SM pubset must be imported locally.

MANAGEMENT-CLASS = <alphanum-name 1..8>

The name of the management class must be specified explicitly.

MIGRATION-ATTRIBUTES = <u>*UNCHANGED</u> / *PARAMETERS(...)

The attributes of the management class can be modified for the migration.

MIGRATION-ATTRIBUTES = *PARAMETERS(...)

The attributes of the management class are to be defined for the migration.

FROM-S0 = <u>*UNCHANGED</u> / *PARAMETERS(...)

The attributes of the management class can be modified for the migration from the S0 level.

FROM-S0 = *PARAMETERS(...)

The attributes of the management class are to be defined for the migration from the S0 level.

UNUSED-DAYS = <u>*UNCHANGED</u> / <integer 0..9999 days>

Minimum number of days a file must remain unused to be eligible for migration to a background level.

MINIMUM-SIZE = <u>*UNCHANGED</u> / *NONE / <integer 1..2147483647 2Kbyte> Minimum number of PAM pages a file must have to be eligible for migration to a background level.

MAXIMUM-SIZE = <u>*UNCHANGED</u> / *NONE / <integer 1..2147483647 2Kbyte> Maximum number of PAM pages a file must have to be eligible for migration to a background level.

MINIMUM-EXTENTS = <u>*UNCHANGED</u> / 1 / <integer 1..99999>

Minimum number of extents a file must have to be eligible for migration to a background level.

TO-STORAGE = <u>*UNCHANGED</u> / *S2-STORAGE-LEVEL / *S1-STORAGE-LEVEL

Background level to which the files are to be migrated.

FROM-S1 = <u>*UNCHANGED</u> / *PARAMETERS(...)

The attributes of the management class can be modified for the migration from the S1 level.

FROM-S1 = *PARAMETERS(...)

The attribute of the management class are to be defined for the migration from the S1 level.

MINIMUM-DAYS-ON-S1 = <u>*UNCHANGED</u> / 0 / <integer 0..9999 days>

Minimum number of days a save file must be on S1 before it can be migrated to a background level.

MAXIMUM-DAYS-ON-S1 = <u>*UNCHANGED</u> / 9999 / <integer 1..9999 *days*> Maximum number of days a save file may reside on S1 to be eligible for migration to a background level.

MINIMUM-SIZE = <u>*UNCHANGED</u> / *NONE / <integer 1..2147483647 2Kbyte>

Minimum number of PAM pages a save file must have to be eligible for migration to a background level.

TO-STORAGE = <u>*UNCHANGED</u> / *S2-STORAGE-LEVEL / *S1-STORAGE-LEVEL

Background level to which the save files are migrated.

BACKUP-ATTRIBUTES = <u>*UNCHANGED</u> / *PARAMETERS(...)

The attributes of the management class can be modified for the backup.

BACKUP-ATTRIBUTES = *PARAMETERS(...)

The attributes of the management class are to be defined for the backup

RETENTION-PERIOD = <u>*UNCHANGED</u> / <integer 0..16383 days>

(Physical) retention period in days during which the save file and save volumes must not be modified or deleted.

PROTECTION = <u>*UNCHANGED</u> / *NONE / *BY-GUARDS(...)

The protection attributes for access to the management class can be modified.

PROTECTION = *BY-GUARDS(...)

The protection attributes for access to the management class are to be defined.

GUARD-NAME = <filename 1..24 without-gen-vers>

Name of the guard profile that protects accesses to the management class. The name is searched for in the same environment as the management class. The guard profile must be created using the software product GUARDS (see the "SECOS" manual [7]).

USER-INFORMATION =

User information about the management class.

USER-INFORMATION = <u>*UNCHANGED</u>

The user information remains unchanged.

USER-INFORMATION = *NONE

The user information is to be reset.

USER-INFORMATION = <c-string 1..80 with-lower-case>

The user information is to be set to the specified value.

MODIFY-NODE-PARAMETERS Modify parameters of node S0

This statement is for the HSMS administrator only and is used for placing a node S0 under HSMS management or for redefining the parameters of a node S0.

An entry in the HSMS control file must be made for each node S0 to be processed by HSMS. HSMS cannot process any node S0 not entered in its control file.

The first MODIFY-NODE-PARAMETERS statement for a node causes the node to be placed under HSMS management (with default values).

A MODIFY-NODE-PARAMETERS statement with HSMS-CONTROL=*NO removes the entry for the specified node from the HSMS control file.

The operand value *UNCHANGED of the MODIFY-NODE-PARAMETERS statement has two different meanings, depending on the two different functions of the statement:

Placing a node S0 under HSMS management

In this case, *UNCHANGED means that the default values apply; these are listed for the MODIFY-SM-PUBSET-PARAMETERS statement under "Presettings" on page 340.

Redefining the parameter values for a node S0

In this case, *UNCHANGED means that the parameter values defined via a previous MODIFY-NODE-PARAMETERS statement are retained. These can be queried by means of the HSMS statement SHOW-NODE-PARAMETERS.

Format (only for HSMS administrators)

```
      MODIFY-NODE-PARAMETERS
      Alias: MNP

      NODE-ID = *BS2000-UFS / <posix-filename 1..48 without-wild>
      ,

      ,ENVIRONMENT = *NODE-STD / *SINGLE-FEATURE / *SYSTEM-MANAGED(...)
      *SYSTEM-MANAGED(...)

      *SYSTEM-MANAGED(...)
      CATALOG-ID = <cat-id>

      ,HSMS-CONTROL = *YES(...) / *NO
      *YES(...)

      SYSNODEARCHIVE = *UNCHANGED / *STD / <filename 1..22 without-cat-gen-vers>

      ,SYSNODEBACKUP = *UNCHANGED / *STD / <filename 1..22 without-cat-gen-vers>
```

NODE-ID = *BS2000-UFS

ID of the local BS2000-UFS.

NODE-ID = <posix-filename 1..48 without-wild>

Name of the node S0 on which the node file resides. The node S0 which is defined with //MODIFY-NODE-PARAMETERS is mounted under the directory /HSMS/<node-id> in POSIX, and access takes place via NFS.

ENVIRONMENT =

HSMS environment in which the user wishes to work with the associated standard system archives SYSNODEARCHIVE and SYSNODEBACKUP.

ENVIRONMENT = <u>*NODE-STD</u>

*NODE-STD is set to the value *SINGLE-FEATURE.

ENVIRONMENT = *SINGLE-FEATURE

The HSMS statement is valid in the SF environment.

ENVIRONMENT = *SYSTEM-MANAGED(...)

The HSMS statement is valid in the specified SM pubset environment.

CATALOG-ID = <cat-id>

Catalog ID of the SM pubset for which the HSMS statement is valid.

HSMS-CONTROL = <u>*YES(...)</u>

The specified node S0 is to be placed under HSMS management. If the specified node S0 already is under HSMS management, this operand value permits the parameters for the node S0 to be modified.

SYSNODEARCHIVE = <u>*UNCHANGED</u> / *STD /

<filename 1..22 without-cat-gen-vers>

Name of the default long-term system archive for node files.

The HSMS administrator must previously have created the specified archive as the public long-term archive for node files by means of the HSMS statement CREATE-ARCHIVE.

SYSNODEARCHIVE = *STD

Global default long-term system archive for node files (according to HSMS parameters for the SF environment and according to SM pubset parameters for each SM environments).

SYSNODEBACKUP = <u>*UNCHANGED</u> / *STD /

<filename 1..22 without-cat-gen-vers>

Name of the default system backup archive for node files. The HSMS administrator must previously have created the specified archive as the public backup archive for node files by means of the HSMS statement CREATE-ARCHIVE.

SYSNODEBACKUP = *STD

Global default system backup archive for node files (according to HSMS parameters for the SF environment and according to SM pubset parameters for each SM environments).

HSMS-CONTROL = *NO

The specified node S0 is to be deleted from the HSMS parameters for the given environment.

Notes

- Several MODIFY-NODE-PARAMETERS statements are required for BS2000-UFS. One MODIFY-NODE-PARAMETERS statement is required for each environment covered by BS2000-UFS:
 - The SF environment is always affected, because the BS2000-UFS contains the root file system which generally resides in the SF environment.
 - Furthermore those SM environments are affected which correspond to the SM-PUB/X branches.
- A remote workstation is always defined in its own environment and therefore only requires one MODIFY-NODE-PARAMETERS statement.

If a workstation is to be relocated to another environment, it must first be removed from the old environment using MODIFY-NODE-PARAMETERS HSMS-CONTROL=*NO. It must then be made known to the new environment using a second MODIFY-NODE-PARAMETERS statement.

 When inputting the node ID, you must pay careful attention to the use of uppercase and lowercase characters. The node ID must be written in exactly the same way as the directory /HSMS/<node-s0> in POSIX under which the remote file system is mounted.

MODIFY-PUBSET-PARAMETERS Modify SF pubset parameters

This statement is for the HSMS administrator only. The statement relates only to SF pubsets. It is used for placing a SF pubset under HSMS management and redefining the SF pubset parameters. As of HSMS V10.0A it is also possible to specify SM pubsets in the statement for further use as S1 storage level of SF pubsets (so called S1-SM-pubset).

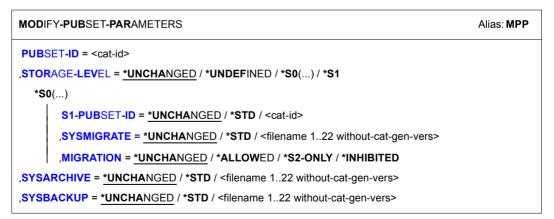
An entry in the HSMS control file is made only for those SF pubsets whose parameter values differ from the default values of the HSMS parameters. The modified values apply as of statement entry (equivalent to VALID-PERIOD=*PERMANENT). An entry can be deleted from the HSMS control file by resetting all pubset parameters to

their default values (this takes effect as of the next HSMS session).

Since this HSMS statement can be used both to place pubsets under HSMS management and to modify the parameter values for pubsets already under HSMS management, the operand value *UNCHANGED has two different meanings:

- For placing pubsets under HSMS management, *UNCHANGED means that the default values apply; these are listed in the table "Default values" on page 334.
- When redefining parameter values, *UNCHANGED means that the values defined via a previous MODIFY-PUBSET-PARAMETERS statement are not changed. These can be interrogated by means of the HSMS statement SHOW-PUBSET-PARAMETERS.

Format (only for HSMS administrators)



PUBSET-ID = <cat-id>

ID of the SF or SM pubset whose parameters are to be redefined. The SF pubset must already have been defined in or imported to the HSMS control file. If an SM pubset is used it must already have been put under HSMS control (by CREATE-SM-PUBSET-

PARAMETERS statement) and have its local HSMS control file. An SM pubset may only be used, if the global HSMS parameter SAVE-FILE-PROCESSING is set to *HSMS-V10-COMPATIBLE.

The user ID SYSHSMS must be created on a pubset before it is assigned for the first time.

STORAGE-LEVEL = <u>*UNCHANGED</u> / *UNDEFINED / *S0(...) / *S1

Storage level to which the pubset is to be assigned. If a pubset is reset from *S0 to *UNDEFINED, all values set for the substructure of STORAGE-LEVEL=*S0 are simultaneously reset to their default values. The default values are listed at the end of the operand description for this statement.

STORAGE-LEVEL = *UNDEFINED

The pubset is not to be assigned to any storage level. This pubset cannot be used for migration. It is possible, however, to assign archives of this pubset for backup and archival.

With this value you can remove dismounted pubsets from the global HSMS control file.

STORAGE-LEVEL = *S0(...)

The pubset is to be assigned to storage level S0. This pubset must not be an SM pubset. Additional parameters can be set for this pubset:

S1-PUBSET-ID = <u>*UNCHANGED</u> / *STD / <cat-id>

Serves to define the default S1 pubset to be assigned to this pubset. The pubset with the specified pubset ID must be defined as an S1 pubset beforehand. It can be an SF or an SM pubset.

S1-PUBSET-ID = *STD

The global S1 pubset as defined in the HSMS parameters is to be assigned.

SYSMIGRATE = <u>*UNCHANGED</u> / *STD / <filename 1..22 without-cat-gen-vers> Name of the default system migration archive.

The HSMS administrator must previously have created the specified archive as the public migration archive by means of the HSMS statement CREATE-ARCHIVE.

SYSMIGRATE = *STD

Assigns the default system migration archive as defined in the HSMS parameters as the default archive for this pubset.

MIGRATION = <u>*UNCHANGED</u> / *ALLOWED / *S2-ONLY /*INHIBITED

Determines whether nonprivileged users are to be permitted to migrate files from this pubset and how many files they are allowed to migrate.

MIGRATION = *ALLOWED

Nonprivileged users can migrate files from this pubset without restriction.

MIGRATION = *S2-ONLY

Nonprivileged users are allowed to migrate files only from S0 to S2.

MIGRATION = *INHIBITED

Only the HSMS administrator is allowed to migrate files from this pubset. For all other users migration is prohibited.

STORAGE-LEVEL = *S1

The pubset is to be assigned to storage level S1.

SYSARCHIVE = <u>*UNCHANGED</u> / *STD /<filename 1..22 without-cat-gen-vers>

Name of the default long-term system archive.

The HSMS administrator must previously have created the specified archive as the public long-term archive by means of the HSMS statement CREATE-ARCHIVE.

SYSARCHIVE = *STD

Assigns the default long-term system archive as defined in the HSMS parameters as the default archive for this pubset.

SYSBACKUP = <u>*UNCHANGED</u> / *STD /<filename 1..22 without-cat-gen-vers>

Name of the default system backup archive.

The HSMS administrator must previously have created the specified archive as the public backup archive by means of the HSMS statement CREATE-ARCHIVE.

SYSBACKUP = *STD

Assigns the default system backup archive as defined in the HSMS control file as the default archive for this pubset.

Default values

The following default operand values apply for the first MODIFY-PUBSET-PARAMETERS statement:

Operand value	Default value
STORAGE-LEVEL	*UNDEFINED
SYSARCHIVE	global definition from the HSMS parameters
SYSBACKUP if S0:	global definition from the HSMS parameters
S1-PUBSET-ID SYSMIGRATE MIGRATION	global definition from the HSMS parameters global definition from the HSMS parameters *ALLOWED

These default values ensure that backup and archival to the appropriate system archive remain possible for all pubsets available, even if they are not under HSMS management. In contrast to this, a pubset which is to be used for migration must be explicitly defined for this purpose.

MODIFY-SM-PUBSET-PARAMETERS Modify parameters of SM pubset

This statement is for the HSMS administrator only and is used to modify the parameters of an SM pubset that is under HSMS control. If no SM pubset parameters which were set earlier exist when an HSMS session for the SM pubset if started the preset values specified by HSMS apply (see "Presettings" on page 340).

Format (only for HSMS administrators)

MODIFY-SM-PUBSET-PARAMETERS	Alias: MSP
SM-PUBSET-ID = <cat-id></cat-id>	
, GLOBAL-PAR AMETERS = <u>*UNCHA</u> NGED / * PAR AMETERS()	
*PARAMETERS()	
DESTROY-BY-DELETE = <u>*UNCHANGED</u> / *NO / *YES	
, S1-DEFINITION = <u>*UNCHANGED</u> / *PARAMETERS()	
*PARAMETERS()	
S1-VOLUME-SET = <u>*UNCHANGED</u> / *UNDEFINED / <cat-id></cat-id>	
, <mark>S2-DEVICE-TYPE =</mark> <u>*UNCHANGED</u> / *STD / *UNDEFINED / <device></device>	
<pre>,SYSBACKUP = <u>*UNCHANGED</u> / *UNDEFINED / <filename 122="" without-cat-gen-vers=""></filename></pre>	
, <mark>SYSARCHIVE = <u>*UNCHA</u>NGED</mark> / *STD / *UNDEF INED / *PAR AMETERS()	
* PAR AMETERS()	
ENVIRONMENT = <u>*SINGLE-FEATURE</u> / *SYSTEM-MANAGED	
, ARCHIVE-NAME = <u>*DEFAULT-NAME</u> / < filename 122 without-cat-gen-vers>	
,SYSMIGRATE = <u>*UNCHANGED</u> / *UNDEFINED / <filename 122="" without-cat-gen-vers=""></filename>	
, SYSNODEBACKUP = <u>*UNCHANGED</u> / *UNDEFINED / <filename 122="" without-cat-gen-vers=""></filename>	
, SYSNODEARCHIVE = <u>*UNCHANGED</u> / *UNDEFINED / <filename 122="" without-cat-gen-vers=""></filename>	
, MIG RATION -CONTROL = <u>*UNCHANGED</u> / * PAR AMETERS()	
* PAR AMETERS()	
MIGRATION = <u>*UNCHANGED</u> / *ALLOWED / *S2-ONLY / *INHIBITED	
,BACKUP-MANDATORY = <u>*UNCHANGED</u> / *YES / *NO	
,EXCEPT-FILE = <u>*UNCHANGED</u> / *NONE / <filename 154="" without-cat-gen-vers=""></filename>	
,FILE-INHIBIT = <u>*UNCHANGED</u> / *STD / *RESPECTED / *IGNORED	

SM-PUBSET-ID = <cat-id>

The catalog ID of the pubset for which the parameters are to be modified is specified explicitly.

The specified SM pubset must first be imported locally.

GLOBAL-PARAMETERS = <u>*UNCHANGED</u> / *PARAMETERS(...)

Defines the parameters for an SM pubset under HSMS control.

GLOBAL-PARAMETERS = *PARAMETERS(...)

DESTROY-BY-DELETE = <u>*UNCHANGED</u> / *NO / *YES

Defines the default value for the DESTROY-BY-DELETE parameter in the archive definition.

DESTROY-BY-DELETE = *YES

When the save file is deleted, the released storage space is overwritten with binary zeros for data protection reasons. If overwrite is declared, later deletion of the save file involves a longer run time.

S1-DEFINITION = <u>*UNCHANGED</u> / *PARAMETERS(...)

Defines the S1 level of the SM pubset.

S1-DEFINITION = *PARAMETERS(...)

S1-VOLUME-SET = <u>*UNCHANGED</u> / *UNDEFINED / <cat-id>

Defines the S1 level of the SM pubset.

S1-VOLUME-SET = *UNDEFINED

No S1 level is defined for the SM pubset.

S1-VOLUME-SET = <cat-id>

The catalog ID of the volume set that is to serve as the S1 level is specified explicitly. This volume set must be selected from the volume sets of the SM pubset reserved by HSMS.

S2-DEVICE-TYPE = <u>*UNCHANGED</u> / *STD / *UNDEFINED / <device>

Default device type with which the objects of the SM pubset are to be saved to the S2 level. The device type must be of the "TAPE" class. Only device types known in the system are accepted. In interactive mode, DEVICE-TYPE=? calls up a list of the available device types.

S2-DEVICE-TYPE = *STD

The value *STD is stored in the specific parameters of the SM pubset. When this option is used, the current value is taken from the host's HSMS parameters.

SYSBACKUP =

Definition of the default backup archive for the SM pubset.

SYSBACKUP = <u>*UNCHANGED</u>

The default backup archive is not changed.

SYSBACKUP = *UNDEFINED

No default backup archive is defined for the SM pubset.

SYSBACKUP = <filename 1..22 without-cat-gen-vers>

The default backup archive is specified explicitly. This name is local for the SM pubset. The specified archive must already exist.

SYSARCHIVE =

Definition of the default long-term archive for the SM pubset.

SYSARCHIVE = <u>*UNCHANGED</u>

The default long-term archive is not changed.

SYSARCHIVE = *STD

Reference is made to the system archive that is defined in the global HSMS parameters and which is then usable for both the SF environment and this SM environment.

SYSARCHIVE = *UNDEFINED

No default long-term archive is defined for the SM pubset.

SYSARCHIVE = *PARAMETERS(...)

Defines the parameters for the default long-term archive. This long-term archive can be a global SF archive or a local SM archive.

ENVIRONMENT =

Defines the environment type.

ENVIRONMENT = <u>*SINGLE-FEATURE</u>

The default long-term archive must already exist in the SF pubset environment.

ENVIRONMENT = *SYSTEM-MANAGED

The default long-term archive must already exist in the SM pubset environment.

ARCHIVE-NAME =

Name of the default long-term archive.

ARCHIVE-NAME = <u>*DEFAULT-NAME</u>

The long-term archive with the default name :environment cat-id:HSMS.STD.AR is used.

ARCHIVE-NAME = *UNCHANGED

The default long-term archive is not changed.

ARCHIVE-NAME = <filename 1..22 without-cat-gen-vers>

The default long-term archive is specified explicitly.

SYSMIGRATE =

Definition of the default migration archive for the SM pubset.

SYSMIGRATE = <u>*UNCHANGED</u>

The default migration archive is not changed.

SYSMIGRATE = *UNDEFINED

No default migration archive is defined for the SM pubset.

SYSMIGRATE = <filename 1..22 without-cat-gen-vers>

The default migration archive is specified explicitly. The archive must already exist and must be local for the SM pubset.

SYSNODEBACKUP =

Definition of the default backup archive for node files of a BS2000-UFS (POSIX) or node S0 for the current SM pubset.

SYSNODEBACKUP = <u>*UNCHANGED</u>

The default backup archive for node files of a BS2000-UFS (POSIX) or node S0 is not changed.

SYSNODEBACKUP = *UNDEFINED

No default backup archive for node files of a BS2000-UFS (POSIX) or node S0 is defined on the current SM pubset.

SYSNODEBACKUP = <filename 1..22 without-cat-gen-vers>

The default backup archive for node files of a BS2000-UFS (POSIX) or node S0 is specified explicitly and is local for the SM pubset. The specified archive must already exist and be set up with the following attributes: USER-ACCESS=*ALL-USERS(ACCESS=*READ).

SYSNODEARCHIVE =

Definition of the default long-term for all node files of a BS2000-UFS (POSIX) or node S0 for the current SM pubset.

SYSNODEARCHIVE = <u>*UNCHANGED</u>

The default long-term archive for node files of a BS2000-UFS (POSIX) or node S0 is not changed.

SYSNODEARCHIVE = *UNDEFINED

There is no default long-term archive for node files of a BS2000-UFS (POSIX) or node S0 specified on the current SM pubset.

SYSNODEARCHIVE = <filename 1..22 without-cat-gen-vers>

The default long-term archive for node files of a BS2000-UFS (POSIX) or node S0 is specified explicitly. The specified archive must already exist with the following attributes: USER-ACCESS=*ALL-USERS(ACCESS=*READ).

MIGRATION-CONTROL = <u>*UNCHANGED</u> / *PARAMETERS(...)

Defines the parameters for the migration control.

MIGRATION-CONTROL = *PARAMETERS(...)

MIGRATION = <u>*UNCHANGED</u> / *ALLOWED / *INHIBITED

Defines whether nonprivileged users are allowed to migrate files from this pubset and how many files they are allowed to migrate.

MIGRATION = *ALLOWED

Nonprivileged users can migrate files from this pubset without restrictions.

MIGRATION = *S2-ONLY

Nonprivileged users are only allowed to migrate files from S0 to S2.

MIGRATION = *INHIBITED

Only the HSMS administrator is allowed to migrate objects from this pubset. Migration is not allowed for any other user.

BACKUP-MANDATORY = <u>*UNCHANGED</u> / *YES / *NO

*YES prohibits the migration of files, which have not yet been saved (apart from files in backup class E). *NO allows it.

EXCEPT-FILE = <u>*UNCHANGED</u> / *NONE / <filename 1..54 without-cat-gen-vers>

An except file can be specified which contains in records the names of files to be excluded from the migration. The except file may also contain partially qualified file names and names with wildcards. The file names must be written in uppercase letters. The except file must be a SAM file of variable-length records with one path name per record. It can be created, for example, with the HSMS statement SELECT-FILE-NAMES or with the BS2000 command SHOW-FILE-ATTRIBUTES. The except file must be on the SM pubset.

FILE-INHIBIT = <u>*UNCHANGED</u> / *STD / *RESPECTED / *IGNORED

Defines whether the migration inhibits that are set by the user are to be respected. The user can declare migration inhibits with BS2000 commands CREATE-FILE and MODIFY-FILE-ATTRIBUTES.

FILE-INHIBIT = *STD

The value *STD is stored in the specific parameters of the SM pubset. When this option is used, the current value is taken from the HSMS parameters of the SF environment.

FILE-INHIBIT = *RESPECTED

Migration inhibits set by the user are to be respected. The files concerned are not migrated.

FILE-INHIBIT = *IGNORED

Migration inhibits set by the user are ignored. The files concerned are migrated.

Presettings

If at the start of an HSMS session for an imported pubset no previously set SM pubset parameters exist, the presettings defined by HSMS apply, which are shown in the table below. Otherwise, the values that are stored in the control file are used.

Operand value	Presettings prescribed by HSMS
DESTROY-BY-DELETE	*NO
S1-DEFINITION	*UNDEFINED
S2-DEVICE-TYPE	c'TAPE-C4'
SYSBACKUP	*UNDEFINED
SYSARCHIVE	*UNDEFINED
SYSMIGRATE	*UNDEFINED
SYSNODEBACKUP	*UNDEFINED
SYSNODEARCHIVE	*UNDEFINED
MIGRATION	*S2-ONLY
BACKUP-MANDATORY	*NO
EXCEPT-FILE	*NONE
FILE-INHIBIT	*RESPECTED

MODIFY-TAPE-CONTROL Modify tape processing parameters

This statement is for the HSMS administrator only and is used for modifying the archivespecific tape processing parameters, in particular those for tape session control.

Format (only for HSMS administrators)

```
MODIFY-TAPE-CONTROL
                                                                                Alias: MTC
ENVIRONMENT = *SINGLE-FEATURE / *SYSTEM-MANAGED(...)
  *SYSTEM-MANAGED(...)
       CATALOG-ID = <cat-id>
,ARCHIVE-NAME = *ALL / <filename 1..22 without-cat-gen-vers>
,READ-CONTROL = *UNCHANGED / *STD / *PROCESS-REQUESTS / *HOLD-REQUESTS /
                 *BY-TAPE-SESSIONS(...)
  *BY-TAPE-SESSIONS(...)
       START-TIME = *IMMEDIATELY / <time>
      ,PERIOD = <integer 0..1440 minutes> / *END-OF-DAY
WRITE-CONTROL = *UNCHANGED / *STD / *PROCESS-REQUESTS / *HOLD-REQUESTS /
                 *BY-TAPE-SESSIONS(...)
  *BY-TAPE-SESSIONS(...)
       START-TIME = *IMMEDIATELY / <time>
       ,PERIOD = <integer 0..1440 minutes> / *END-OF-DAY
      ,MINIMUM-PAGES = *NONE / <integer 0..2147483647 2Kbyte>
,EXPRESS-CONTROL = *UNCHANGED / *STD / *PROCESS-REQUESTS / *HOLD-REQUESTS /
                    *BY-TAPE-SESSIONS(...)
  *BY-TAPE-SESSIONS(...)
       START-TIME = *IMMEDIATELY / <time>
      ,PERIOD = <integer 0..1440 minutes> / *END-OF-DAY
```

ENVIRONMENT =

Defines the HSMS environment where the specified archive is located.

ENVIRONMENT = <u>*SINGLE-FEATURE</u>

The specified archive is defined in the central HSMS parameters.

ENVIRONMENT = *SYSTEM-MANAGED(...)

The specified archive is defined in an SM pubset environment.

CATALOG-ID = <cat-id>

Catalog ID of the SM pubset to which the HSMS statement applies.

ARCHIVE-NAME = *ALL

The tape processing parameters are to be modified for all HSMS archives in the specified environment.

ARCHIVE-NAME = <filename 1..22 without-cat-gen-vers>

Name of the archive whose tape processing parameters are to be modified.

READ-CONTROL = <u>*UNCHANGED</u> / *STD / *PROCESS-REQUESTS / *HOLD-REQUESTS / *BY-TAPE-SESSIONS(...)

Defines the tape sessions for read access, i.e. for all requests created by

- //RESTORE-FILES,
- //RECALL-MIGRATED-FILES FROM-STORAGE=*ANY/*S2-STORAGE-LEVEL,
- the BS2000 command SECURE-RESOURCE-ALLOCATION.

READ-CONTROL = *STD

The preset values from the HSMS control file are to apply to this archive.

READ-CONTROL = *PROCESS-REQUESTS

Tape access is to be permitted at any time. In the event of a switch to a different tape control mode, all pending requests are first completed.

READ-CONTROL = *HOLD-REQUESTS

Tape access is to be temporarily prohibited (delayed). The requests are entered in the HSMS request file of the archive environment.

READ-CONTROL = *BY-TAPE-SESSIONS(...)

Tape access is to be permitted at defined intervals, i.e. during the so-called tape sessions. During a tape session, all relevant requests currently waiting in the request file of the archive environment are processed.

START-TIME =

Defines the beginning of a tape session.

START-TIME = <u>*IMMEDIATELY</u>

Tape access is to be permissible immediately after statement entry or the start of the HSMS or SM pubset session.

START-TIME = <time>

Time of day at which a tape session is to begin. The time specified is valid for the current day and the following days.

PERIOD = <integer 0..1440 minutes> / *END-OF-DAY

Period of time in minutes to be allowed between the beginning of two consecutive tape sessions. The period specified is always relative to the specified start time. PERIOD=0 or PERIOD=*END-OF-DAY permit tape access from the beginning of the tape session until the end of the day, all requests received before midnight will be processed.

WRITE-CONTROL = <u>*UNCHANGED</u> / *STD / *PROCESS-REQUESTS / *HOLD-REQUESTS / *BY-TAPE-SESSIONS(...)

Defines the tape sessions for write access, i.e. any access involved in backing up, archiving, migrating or copying save files. For a description of the operands, see the operand READ-CONTROL, with the exception of the following:

WRITE-CONTROL = *BY-TAPE-SESSIONS(...)

START-TIME =

Defines the beginning of a tape session.

START-TIME = <u>*IMMEDIATELY</u>

Tape access is to be permissible immediately after statement entry or the start of the HSMS session.

START-TIME = <time>

Time of day at which a tape session is to begin. The time specified is valid for the current day and the following days.

PERIOD = <integer 0..1440 minutes> / *END-OF-DAY

Period of time in minutes to be allowed between the beginning of two consecutive tape sessions. The period specified is always relative to the specified start time. PERIOD=0 or PERIOD=*END-OF-DAY permit tape access from the beginning of the tape session until the end of the day, all requests received before midnight will be processed.

MINIMUM-PAGES = <u>*NONE</u> / <integer 1..2147483647 2Kbyte>

This operand is restricted to archives for BS2000 files.

Minimum number of 2-Kbyte blocks (PAM pages) to be written per tape session. This delays tape processing until the total volume of all write requests has reached the specified number of pages. If the minimum number of pages is not reached by the end of the HSMS session, the requests are not executed, being instead held over for the next HSMS session.

Only write requests from S0 to S1 not generated by the HSMS administrator are counted as pages to be written. This means that the following are not counted:

- all write requests from the HSMS administrator
- requests to copy save files
- requests for migration from S1 to S2.

The default value (*NONE) starts tape processing irrespective of the number of 2-Kbyte blocks (PAM pages) to be written.

EXPRESS-CONTROL = <u>*UNCHANGED</u> / *STD / *PROCESS-REQUESTS / *HOLD-REQUESTS / *BY-TAPE-SESSIONS(...)

Defines the tape sessions for express requests (both read and write access). For a description of the operands see above under READ-CONTROL.

MOVE-SAVE-FILES Move save or node save files

This statement moves one or more save or node save files of a BS2000-UFS (POSIX) or node S0 which were created on disk with BACKUP-FILES or BACKUP-NODE-FILES (storage level S1 or SF pubset or private disk) to tape (storage level S2). The save or node save files are moved from disk to tape within a backup or node backup archive.

The functionality of the MOVE-SAVE-FILES statement combines that of several statements:

- copying of several save or node save files from disk to tape (COPY-SAVE-FILE or COPY-NODE-SAVE-FILE)
- subsequent deletion of the original save or node save files on disk
- in addition, as required, implicit copying of the save files to a shadow archive as this is not supported for the original save to disk

The MOVE-SAVE-FILES statement (in contrast to manual copying) allows several save or node save files to be selected and moved. The sequence of the save versions (SVID) is retained.

After a save file or node save file has been moved, the same status is achieved as for an original backup directly to tape.

A save file or node save file is always copied in its entirety (a reduction as with explicit copying is not possible). It thus also contains all Cataloged-Not-Saved (CNS) entries of the original save file. Restoration from the backup archive provides the same result after the move as before.

With the move option, the following procedure applies for backup:

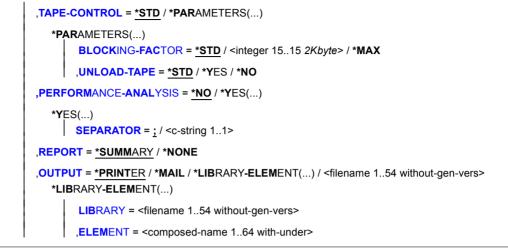
- The files and job variables or node files are initially saved to disk (one or more backups).
- These backups can be moved to tape at a later date. Possible criteria for the move time are, for example, the availability of MTC devices or the reaching of a particular disk utilization.

This statement has different formats for nonprivileged users and HSMS administrators. Privileged operands or operand values are highlighted in gray.

Format

MOVE-SAVE-FILES	Alias: MSF
ARCHIVE-NAME = <filename 122="" without-cat-gen-vers=""></filename>	
,ENVIRONMENT = <u>*STD</u> / *NODE-STD / *SINGLE-FEATURE / *SYSTEM-MANAGED()	
*SYSTEM-MANAGED()	
CAT ALOG -ID = <cat-id></cat-id>	
,FROM-STORAGE = <u>*DISK(</u>)	
<u>*DISK(</u>)	
, MINIMUM-DAYS-ON-DISK = <u>*STD</u> / <integer< b=""> 09999 <i>days</i>></integer<>	
, REL EASE- PAGES = <u>*MAXIMUM</u> / <integer 12147483647="" 2kbyte=""> / *MINIMUM</integer>	
, SAVE-DIR ECTORY = <u>*NO</u> / *YES	
, SAVE-FILE = <u>*NEW(</u>) / *CONTINUE()	
*NEW()	
RET ENTION- PERI OD = <u>*STD</u> / <integer 016383="" <i="">days></integer>	
, <mark>USER-ACCESS</mark> = <u>*OWNER-ONLY</u> / *ALL-USERS	
*CONTINUE()	
SAVE-FILE-ID = <u>*LATEST</u>	
,TO-STORAGE = <u>*S2-STOR</u> AGE-LEVEL()	
*S2-STORAGE-LEVEL()	
VOLUMES = <u>*FROM-POOL</u> / *FROM-OPERATOR / list-poss(10): <vsn 16=""></vsn>	
, DEVICE-TYPE = <u>*STD</u> / <device></device>	
,LOCATION = <u>*STD</u> / *ANY / <alphanum-name 18=""></alphanum-name>	
, OPER ATION -CONTROL = <u>*STD</u> / *PARAMETERS()	
*PARAMETERS()	
REQUEST-NAME = <u>*STD</u> / <name 18=""></name>	
, REQ UEST -DES CRIPTOR = <u>*NONE</u> / <text 160=""></text>	
,EXPRESS-REQUEST = <u>*NO</u> / *YES	
,CONTROL-JV= <u>*NONE</u> / <filename 154="" without-gen-vers=""></filename>	
,SHADOW-COPY = <u>*ALLOWED</u> / *INHIBITED	
, WAIT-F OR -C OMPLETION = <u>*NO</u> / *YES	

(part 1 of 2)



(part 2 of 2)

ARCHIVE-NAME = <filename 1..22 without-cat-gen-vers>

Name of the archive in which the save or node save files are to be moved (the input archive corresponds to the output archive).

The archive must already exist and be defined as backup archive for the data backup or for the backup of node files.

If the archive directory is protected by a password, this password must be entered by means of the ADD-PASSWORD command prior to statement entry. This also applies to HSMS administrators.

ENVIRONMENT =

Determines the HSMS environment in which the target archive is defined.

ENVIRONMENT = <u>*STD</u>

Only possible for a backup archive for data backup (ALLOWED-USAGE=*BACKUP). Meaning for privileged users: *STD is set to the value *SINGLE-FEATURE. Meaning for nonprivileged users: *STD is the environment that is associated with the user's default pubset (the default pubset is defined in the user catalog).

ENVIRONMENT = <u>*NODE-STD</u>

Only possible for a backup archive for backup of node files of a BS2000-UFS (POSIX) or node S0 (ALLOWED-USAGE=*NODEBACKUP).

For a workstation it is the environment in which the HSMS statement MODIFY-NODE-PARAMETERS was executed.

In BS2000-UFS it is the SINGLE-FEATURE environment for a privileged user; for a nonprivileged user *NODE-STD assumes the value of the environment in which the user's home directory is defined.

ENVIRONMENT = *SINGLE-FEATURE

The HSMS statement is valid in the SF environment.

ENVIRONMENT = *SYSTEM-MANAGED(...)

The HSMS statement is valid in the specified SM pubset environment.

CATALOG-ID = <cat-id>

Catalog ID of the SM pubset for which the HSMS statement is valid.

FROM-STORAGE = *DISK(...)

All save or node save files which were created on disk (storage level S1 or SF pubset or private disk) and satisfy the selection criteria specified below as regards retention period on disk and the storage space released (logical AND) are moved to storage level S2. Files which meet both criteria are selected according to ascending retention period on disk, in other words the move starts with the oldest save or node save file and ends with the youngest one.

MINIMUM-DAYS-ON-DISK = <u>*STD</u> / <integer 0..9999 days>

The selection criterion is the retention period of the save or node save file on disk. All save or node save files which have been residing on disk for at least the specified number of days or longer are moved.

The default *STD corresponds to a retention period of 0 days, in other words the selection is independent of the retention period on disk.

RELEASE-PAGES = <u>*MAXIMUM</u> / <integer 1..2147483647 2Kbyte> / *MINIMUM

The selection criterion is the size of the storage space which is released by the move. Only as many save or node save files are moved from disk to S2 as are required to release the specified number of 2-Kbyte blocks by the move.

The default is *MAXIMUM, in other words all save and node save files are moved to S2. *MINIMUM (corresponds to RELEASE-PAGES=1) moves only the oldest save or node save file.

SAVE-DIRECTORY = <u>*NO</u> / *YES

This specification is ignored for node save files.

Determines whether the directory file of the output archive used for this run is also to be written to the output volume as the last file of the run.

In the case of backup archives with SINGLE-SVID structure, moving generates a corresponding number of new save files. The directory file is only written to the output volume for the last save file generated (in other words the last save file moved).

SAVE-FILE =

Defines the save file on the output volume in which the save files to be moved are to be stored.

SAVE-FILE = <u>*NEW(</u>...)

The save files are stored in a save file which must be created on the output volume. In the case of backup archives with SINGLE-SVID structure, a new save file is created for each save file moved.

You can define the following attributes for the new save file:

RETENTION-PERIOD =

(Physical) retention period in days. During this period, neither the save file nor the save volume may be modified or deleted.

RETENTION-PERIOD = <u>*STD</u>

Unless otherwise specified, the preset value from the archive definition applies.

RETENTION-PERIOD = <integer 0..16383 days>

Explicit specification of the retention period in days.

USER-ACCESS =

This specification is ignored for node save files of a BS2000-UFS (POSIX) or node S0. Defines whether the save file can also be accessed by user IDs other than that of the owner or of the co-owner.

USER-ACCESS = <u>*OWNER-ONLY</u> / *ALL-USERS

Access to the save file is to be restricted to the archive owner. This implicitly protects the save file against access by other users working without HSMS.

USER-ACCESS = *ALL-USERS

Access to the save file is to be granted to other users as well. If the corresponding directory is shareable and resides under TSOS, each user is simultaneously enabled to restore his or her files using ARCHIVE.

SAVE-FILE = *CONTINUE(...)

This specification is not permitted for backup archives with SINGLE-SVID structure. A save file is to be continued.

The save file cannot be continued if a backup to tape was performed after backup on disk.

If the archive attribute SHADOW-COPY=*ALLOWED is set for the main archive HSMS attempts to extend the save file in the shadow archive which has the same SFID as the original save file in the event of automatic duplication to a shadow archive. If this save file does not exist the save file is not duplicated.

If the archive attribute SHADOW-COPY=*ALLOWED-AND-NEW-SFID is set for the main archive HSMS creates a new save file in the event of duplication to a shadow archive.

SAVE-FILE-ID = <u>*LATEST</u>

The last save file of the archive which was created for S2 is continued.

TO-STORAGE = <u>*S2-STORAGE-LEVEL(...)</u>

The save or node save files are to be copied to storage level S2. The volumes to be used can be specified. If more than one volume is specified, all volumes must be of the same device type.

VOLUMES = <u>*FROM-POOL</u>

The volumes are to be taken from the volume pool of the specified archive, i.e. the pool of the directory or the associated MAREN pool.

VOLUMES = *FROM-OPERATOR

The volumes are to be allocated by the operator on request.

VOLUMES = list-poss(10): <vsn 1..6>

List of volume serial numbers, which will be requested in the specified order.

DEVICE-TYPE = <u>*STD</u> / <device>

Device type of the requested volumes. The device type must belong to the class "TAPE". Only device types known in the system are accepted. In interactive mode, DEVICE-TYPE=? calls up a list of the available device types.

Unless otherwise specified, the preset value from the archive definition applies (S2-DEVICE-TYPE operand).

LOCATION = <u>*STD</u> / *ANY / <alphanum-name 1..8>

Location used for requesting volumes. This location must be known to MAREN. If the location manager is in use, the location should be properly defined in MARENLM. Otherwise MAREN ignores the specified value.

If MAREN is not in use, you must specify for LOCATION the value *ANY, or *STD if *ANY is the default location of the archive.

LOCATION = <u>*STD</u> The default location of the archive is used.

LOCATION = *ANY

No location is to be used.

OPERATION-CONTROL =

Defines parameters for moving the save or node save files.

OPERATION-CONTROL = <u>*STD</u>

The default values of the operands described below apply.

OPERATION-CONTROL = *PARAMETERS(...)

You can modify the following operands for controlling the moving of save and node save files:

REQUEST-NAME = <u>*STD</u> / <name 1..8>

Request name that can be used in the HSMS request management statements (DELETE-REQUESTS, RESTART-REQUESTS and SHOW-REQUESTS) to refer to this request. The name is extended internally by a prefix derived from the user ID (or SYSHSMS for the HSMS administrator) and a suffix in the form of a time stamp. Unless otherwise specified, the request name is formed by the short code "MSF#" and the TSN of the calling user task yyyy as follows: MSF#yyyy.

REQUEST-DESCRIPTOR = <u>*NONE</u> / <text 1..60>

It is possible to enter any text that describes the request in more detail. This text is displayed at the operator console when the request is started. The text can be output using the HSMS statement SHOW-REQUESTS

EXPRESS-REQUEST = <u>*NO</u> / *YES

This operand is only available to the HSMS administrator. Determines whether tape access is to take place during the sessions defined for express requests.

CONTROL-JV = <u>*NONE</u> / <filename 1..54 without-gen-vers>

Specifies the name of a job variable that HSMS supplies with various values corresponding to important actions performed by HSMS/ARCHIVE during a complex processing operation, for example the processing of shadow archives. The nonprivileged caller must be owner or co-owner of this job variable. The user issuing the request can query the job variable to obtain an overview of the current processing status. How to use the job variable is described in detail in the "HSMS Vol. 1" manual [1] in the section "Job variable for request monitoring".

SHADOW-COPY =

Specifies whether the save version is to be automatically duplicated to a shadow archive which may have been assigned.

SHADOW-COPY = <u>*ALLOWED</u>

If the files and job variables on storage level S2 are backed up and the relevant backup archive has been assigned a shadow archive, the save version is automatically duplicated to this shadow archive after the backup run.

SHADOW-COPY = *INHIBITED

The save version is not automatically duplicated to a shadow archive which may have been assigned.

WAIT-FOR-COMPLETION = <u>*NO</u> / *YES

Specifies whether the user wishes to wait until processing of his or her request has been completed (synchronous processing) or whether control is to be returned to the user after the validity of the HSMS statement has been checked (asynchronous processing). The maximum wait times for batch tasks and interactive tasks are different, and are determined by preset global HSMS parameters.

Interactive tasks are permitted to carry out synchronous statement processing during tape sessions only.

TAPE-CONTROL = <u>*STD</u> / *PARAMETERS(...)

Defines the parameters which are relevant for backup to tape.

TAPE-CONTROL = <u>*STD</u>

The preset values from the definition of the archive from which the elements are to be restored apply.

TAPE-CONTROL = *PARAMETERS(...)

The operands relevant for backup to tape can be modified as follows:

BLOCKING-FACTOR = <u>*STD</u> / <integer 15..15 2Kbyte> / *MAX

Blocking factor to be used for writing the save file to tape, specified as the number of 2-Kbyte blocks (PAM pages) written to tape in a single input/output operation. As the higher blocking factor means that the occupancy level of the volume and the tape processing performance improve, values below 15 should not be selected. The default value *STD selects the blocking factor from the archive definition. If this also contains the default value, the default values of the ARCHIVE parameters apply (BLOCK-SIZE-TAPE for tapes, BLOCK-SIZE-T-C for magnetic tape cartridges).

*MAX selects the maximum blocking factor possible in the current BS2000 version. Currently this is the value 128.

UNLOAD-TAPE = <u>*STD</u> / *YES / *NO

Specifies whether or not tapes are to be unloaded after processing. This applies both for input and output tapes.

The preset value from the archive definition applies unless otherwise specified.

It is possible that HSMS will ignore the value of this operand in order to avoid irrational tape processing, for example to avoid unloading a tape several times while rewinding it.

PERFORMANCE-ANALYSIS =

Specifies whether a statistics file is to be produced for each ARCHIVE subtask. ARCHIVE writes a new line to this statistics file:

- when it opens a save file ARCHIVE.SAVE.FILE.
- when it closes this save file.
- whenever it begins saving or restoring a new file.
- every 2 seconds while it is saving/restoring.

This gives a detailed overview of the ARCHIVE activities taking place during the save and restore operations.

PERFORMANCE-ANALYSIS = <u>*NO</u>

No statistics file is to be produced.

PERFORMANCE-ANALYSIS = *YES(...)

A statistics file is to be produced for each ARCHIVE subtask.

SEPARATOR = ; / <c-string 1..1>

Character that is inserted between the different fields in the statistics files. This enables programs such as EXCEL or LOTUS to differentiate the different fields. The default value is ";". This corresponds to the EXCEL default setting.

REPORT =

Serves to define whether a report for the move request is to be output for this archival request and to determine the scope of this report.

REPORT = <u>*SUMMARY</u>

A summary of the results of the move request, including any error messages, is to be output.

REPORT = *NONE

No report is to be output.

OUTPUT =

Specifies where the report is to be output.

OUTPUT = <u>*PRINTER</u>

The report on this move request is to be printed.

OUTPUT = *MAIL

The report for this move request is sent as an email attachment to the address which is entered in the caller's user entry. If it is not possible to send the report by email, it is printed out.

OUTPUT = *LIBRARY-ELEMENT(...)

The report for this move request is edited and output to the specified PLAM library element (type P). If this is not possible, the report is printed out.

LIBRARY = <filename 1..54 without-gen-vers>

Name of the PLAM library.

ELEMENT = <composed-name 1..64 with-under>

Name of the element. A type P element is created with a version which contains the user ID plus the date and time.

OUTPUT = <filename 1..54 without-gen-vers>

The report for this move request is to be edited and written to the specified file. If the file already exists, the following applies:

- if it is a non-empty SAM file, it is continued
- if not, the report is printed.

For nonprivileged callers the report files must be under the user's own user ID. If not, co-ownership is a prerequisite.

RECALL-MIGRATED-FILES Recall migrated files

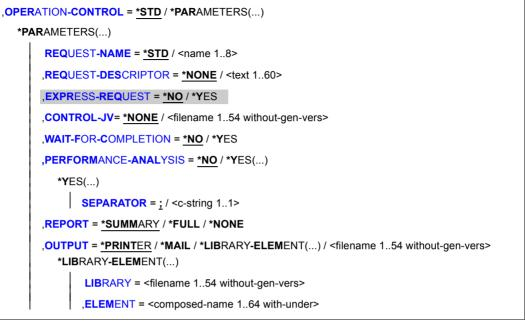
This statement is used for recalling migrated files to processing level S0. The files that are located in an SM pubset environment are recalled to the volume set that best matches their file attributes.

This statement has different formats for nonprivileged users and HSMS administrators. Privileged operands or operand values are highlighted in gray.

Format

RECALL-MIGRATED-FILES Alias: RMF		
FILE-NAMES = *OWN / *ALL / *SELECTED / *FROM-FILE() / *FROM-LIBRARY-ELEMENT() / list-poss(20): <filename 180="" with-wild="" without-gen-vers=""> / <partial-filename 279="" with-wild=""></partial-filename></filename>		
*FROM-FILE()		
LIST-FILE-NAME = <filename 154="" without-gen-vers=""></filename>		
*FROM-LIBRARY-ELEMENT()		
LIBRARY = <filename 154="" without-gen-vers=""></filename>		
,ELEMENT = <composed-name 164="" with-under=""></composed-name>		
,EXCEPT-FILE-NAMES = <u>*NONE</u> / *FROM-FILE() / *FROM-LIBRARY-ELEMENT() / list-poss(20): <filename 180="" with-wild="" without-gen-vers=""> / <partial-filename 279="" with-wild=""></partial-filename></filename>		
*FROM-FILE()		
LIST-FILE-NAME = <filename 154="" without-gen-vers=""></filename>		
*FROM-LIBRARY-ELEMENT()		
LIBRARY = <filename 154="" without-gen-vers=""></filename>		
,ELEMENT = <composed-name 164="" with-under=""></composed-name>		
,ENVIRONMENT = <u>*STD</u> / *SINGLE-FEATURE / *SYSTEM-MANAGED()		
*SYSTEM-MANAGED()		
CATALOG-ID = <cat-id></cat-id>		
,NEW-DATA-SUPPORT = <u>*BEST-VOLUME-SET</u> / *SAME / <cat-id></cat-id>		
,FROM-STORAGE = <u>*ANY</u> / *S1-STORAGE-LEVEL / *S2-STORAGE-LEVEL		
,DIALOG-FILE-SELECT = <u>*NO</u> / *YES		

(part 1 of 2)



(part 2 of 2)

FILE-NAMES =

Serves to specify the files to be recalled. Specification of this operand is mandatory. The user can further restrict the selection made here by means of the operands EXCEPT-FILE-NAMES, FROM-STORAGE and DIALOG-FILE-SELECT.

The number of files recalled is limited by the amount of space available on S0 for the user ID involved.

The migration archive must be assigned to the S0 pubset affected by the specified files. If the files were migrated to S1, the S1 pubset must be imported.

If files from more than one pubset are specified, the same default system archive must be assigned to all these pubsets. Otherwise the HSMS statement will be rejected. To prevent this you should only specify files from *one* pubset for each recall request.

All nonprivileged users can also recall files belonging to other user IDs if they are co-owners of these files or they have read authorization.

FILE-NAMES = *OWN

All files of the user's own ID residing on all imported pubsets of the specified environment (except for shared SF pubsets for which the home computer is the slave) are to be recalled.

FILE-NAMES = *ALL

All files residing on all imported pubsets of the specified environment (except for shared SF pubsets for which the home computer is the slave) are to be recalled.

FILE-NAMES = *SELECTED

The path names of the files to be recalled are to be taken from a list compiled within the same HSMS run by means of the HSMS statement SELECT-FILE-NAMES. The selected path names must be available in the specified environment.

FILE-NAMES = *FROM-FILE(...)

The path names of the files to be recalled are to be taken from a file. The nonprivileged caller must be owner or co-owner of this file. This list file must be a SAM file with variable-length records containing one path name per record. The list file can be created, for instance, by means of the HSMS statement SELECT-FILE-NAMES or the BS2000 command SHOW-FILE-ATTRIBUTES.

The selected path names must be available in the specified environment.

LIST-FILE-NAME = <filename 1..54 without-gen-vers>

Path name of the list file.

FILE-NAMES = *FROM-LIBRARY-ELEMENT(...)

The path names of the files which are to be recalled are taken from a PLAM library element (type S). The library element consists of records of variable length and contains one path name per record. Only upper-case letters may be used.

LIBRARY = <filename 1..54 without-gen-vers>

Name of the PLAM library.

ELEMENT = <composed-name 1..64 with-under>

Name of the type-S element. The element of the highest existing version is used.

FILE-NAMES = list-poss(20): <filename 1..80 without-gen-vers-with-wild> / <partial-filename 2..79 with-wild>

The path names of the files to be recalled are specified directly. A list of up to 20 names may be specified.

The file names may be specified as fully or partially qualified names, with or without a catalog/user ID. If required, the file name is extended by the user ID of the request and the catalog ID which is either taken from the specified environment or from the default catalog ID of the user ID.

You can also use wildcard syntax to select the files.

If you wish to recall files of a foreign user ID, you must specify the complete user ID.

In the case of shared pubsets, the replacement of wildcards for catalog IDs does not refer to SF pubsets for which the home computer is the slave.

The selected path names must be available in the specified environment.

EXCEPT-FILE-NAMES =

Serves to specify files that are to be excluded from recall.

EXCEPT-FILE-NAMES = <u>*NONE</u>

All files specified with the FILE-NAMES operand are to be recalled.

EXCEPT-FILE-NAMES = *FROM-FILE(...)

The path names of the files to be excluded from recall are to be taken from a file. The nonprivileged caller must be owner or co-owner of this file. This list file must be a SAM file with variable-length records containing one path name per record. The list file can be created, for instance, by means of the BS2000 command SHOW-FILE-ATTRIBUTES. File names must be in uppercase characters only.

LIST-FILE-NAME = <filename 1..54 without-gen-vers>

Path name of the list file.

EXCEPT-FILE-NAMES = *FROM-LIBRARY-ELEMENT(...)

The path names of the files which are not to be recalled are taken from a PLAM library element (type S). The library element consists of records of variable length and contains one path name per record. Only upper-case letters may be used.

LIBRARY = <filename 1..54 without-gen-vers>

Name of the PLAM library.

ELEMENT = <composed-name 1..64 with-under>

Name of the type-S element. The element of the highest existing version is used.

EXCEPT-FILE-NAMES = list-poss(20): <filename 1..80 without-vers-with-wild> / <partial-filename 2..79 with-wild>

The path names of the files to be excluded from recall are specified directly. A list of up to 20 names may be specified.

The first character of the file names must not be a hyphen. The file names may be specified as fully or partially qualified names, with or without a catalog/user ID. If required, the file name is extended by the user ID of the request and the catalog ID which is either taken from the specified environment or from the default catalog ID of the user ID.

You can also use wildcard syntax to select the files.

In the case of shared pubsets, the replacement of wildcards for catalog IDs does not refer to SF pubsets for which the home computer is the slave.

ENVIRONMENT =

Defines the HSMS environment to which this HSMS statement applies.

ENVIRONMENT = <u>*STD</u>

Meaning for privileged users: *STD is set to the value *SINGLE-FEATURE. *Meaning for nonprivileged users:* *STD is the environment that is associated with the user's default pubset (the default pubset is defined in the user catalog).

ENVIRONMENT = *SINGLE-FEATURE

The HSMS statement relates only to the SF pubset environment.

ENVIRONMENT = *SYSTEM-MANAGED(...)

The HSMS statement relates only to the specified SM pubset environment.

CATALOG-ID = <cat-id>

Catalog ID of the SM pubset to which the HSMS statement applies.

NEW-DATA-SUPPORT =

Displays the support on an SM pubset on which the recalled data is to be stored.

NEW-DATA-SUPPORT = <u>*BEST-VOLUME-SET</u>

The data is recalled to the volume set of the SM pubset that best matches the file attributes. The specification of the best volume set does not take S1 volume sets into account.

NEW-DATA-SUPPORT = *SAME

The data is recalled to the volume set on which it resided before being migrated. Only users with a specification privilege for a certain volume set are allowed to do this.

NEW-DATA-SUPPORT = <cat-id>

The data is recalled to the specified volume set of the SM pubset. This value is only allowed for users who have the privilege to carry out physical allocation. An S1 volume set can be stated.

FROM-STORAGE =

This operand is only available to the HSMS administrator. Defines the storage level from which the files are to be recalled.

FROM-STORAGE = <u>*ANY</u>

The files are to be recalled from the last save version in which they are contained, irrespective of the storage level (S1 or S2) on which it resides.

FROM-STORAGE = *S1-STORAGE-LEVEL

The files are to be recalled from S1 only. Any specified file that has been migrated to S2 is not recalled.

FROM-STORAGE = *S2-STORAGE-LEVEL

The files are to be recalled from S2.

DIALOG-FILE-SELECT =

Defines whether the user wishes to conduct a dialog in order to select individual files from the set of files selected for recall by means of FILE-NAMES and other operands. This operand is evaluated in interactive mode only, for batch tasks it is ignored.

DIALOG-FILE-SELECT = <u>*NO</u>

The specified set of files is not to be further reduced.

DIALOG-FILE-SELECT = *YES

The specified set of files is to be output in a screen mask. The user can then mark individual files from the set on display, thereby selecting them for or excluding them from recall. Only files migrated from S0 are included in the selection list displayed.

Details on the content of the screen mask are provided in the section "Dialog selection when recalling migrated files" on page 363.

OPERATION-CONTROL =

Enables the user to define certain parameters which are relevant for the execution of the recall run.

OPERATION-CONTROL = <u>*STD</u>

The default values of the operands described below apply.

OPERATION-CONTROL = *PARAMETERS(...)

The operands controlling the recall run can be modified as follows:

REQUEST-NAME = <u>*STD</u> / <name 1..8>

Request name that can be used in the HSMS request management statements (DELETE-REQUESTS, RESTART-REQUESTS and SHOW-REQUESTS) to refer to this request. The name is extended internally by a prefix derived from the user ID (or SYSHSMS for the HSMS administrator) and a suffix in the form of a time stamp. Unless otherwise specified, the request name is formed by the short code "RMF#" and the TSN of the calling user task yyyy as follows: RMF#yyyy.

REQUEST-DESCRIPTOR = <u>*NONE</u> / <text 1..60>

It is possible to enter any text that describes the request in more detail. This text is displayed at the operator console when the request is started. The text can be output using the HSMS statement SHOW-REQUESTS.

EXPRESS-REQUEST = <u>*NO</u> / *YES

This operand is only available to the HSMS administrator. Determines whether tape access is to take place during the sessions defined for express requests.

CONTROL-JV = <u>*NONE</u> / <filename 1..54 without-gen-vers>

Specifies the name of a job variable that HSMS supplies with various values corresponding to important actions performed by HSMS/ARCHIVE. The nonprivileged caller must be owner or co-owner of this job variable. The user issuing the request can query the job variable to obtain an overview of the current processing status. How to use the job variable is described in detail in the "HSMS Vol. 1" manual [1] in the section "Job variable for request monitoring".

WAIT-FOR-COMPLETION = <u>*NO</u> / *YES

Specifies whether the user wishes to wait until processing of his or her request has been completed (synchronous processing) or whether control is to be returned to the user after the validity of the HSMS statement has been checked (asynchronous processing). The maximum wait times for batch tasks and interactive tasks are different and are determined by preset global HSMS parameters.

Interactive tasks are permitted to carry out synchronous HSMS statement processing during tape sessions only.

PERFORMANCE-ANALYSIS =

Specifies whether a statistics file is to be produced for each ARCHIVE subtask.

PERFORMANCE-ANALYSIS = <u>*NO</u>

No statistics file is to be produced.

PERFORMANCE-ANALYSIS = *YES(...)

A statistics file is to be produced for each ARCHIVE subtask.

SEPARATOR = ; / <c-string 1..1>

Character that is inserted between the different fields in the statistics files. This enables programs such as EXCEL or LOTUS to differentiate the different fields. The default value is ";". This corresponds to the EXCEL default setting.

REPORT =

Serves to define whether a report is to be output for this recall request and to determine the scope of this report.

REPORT = <u>*SUMMARY</u>

A summary of the results of the recall request, including any error messages, is to be output.

REPORT = *FULL

A full report is to be output, including a list of all files recalled.

REPORT = *NONE

No report is to be output.

OUTPUT =

Specifies where the report is to be output.

OUTPUT = <u>*PRINTER</u>

The report for this recall request is to be printed.

OUTPUT = *MAIL

The report for this recall request is sent as an email attachment to the address which is entered in the caller's user entry. If it is not possible to send the report by email, it is printed out.

OUTPUT = *LIBRARY-ELEMENT(...)

The report for this recall request is edited and output to the specified PLAM library element (type P). If this is not possible, the report is printed out.

LIBRARY = <filename 1..54 without-gen-vers>

Name of the PLAM library.

ELEMENT = <composed-name 1..64 with-under>

Name of the element. A type P element is created with a version which contains the user ID plus the date and time.

OUTPUT = <filename 1..54 without-gen-vers>

The report for this recall request is to be edited and written to the specified file. If the file already exists, the following applies:

- if it is a non-empty SAM file, it is continued
- if not, the report is printed.

For nonprivileged callers the report files must be under the user's own user ID. If not, co-ownership is a prerequisite.

Note on the migration archive

- A migration archive need not be specified, since migration is possible only to a default system archive assigned by the HSMS administrator.
- If the archive directory is protected by a password, this password must be entered by means of the ADD-PASSWORD command prior to statement entry. This also applies to HSMS administrators.
- If recall is requested by a nonprivileged user, the migration archive must permit read access for all users.

Dialog selection when recalling migrated files

//RECALL-MIGRATED-FILES ...,DIALOG-FILE-SELECT=*YES,...

RECALL-MIGRATED-FILES : DIALOG-FILE-SELECT ENVIRONMENT = @@@@@@@@	#FILES = FROM-STORAGE =		000000	@
M FILE-NAME 000000000000000000000000000000000000				000000000000000000000000000000000000000
NEXT-PAGE : (+,-,++,, E, 'STRING') @@@@@@@@@@@@@@@@@@@@@@@@@@@@@@@@@@@@		(A: ALL, N:		

Column Values	Meaning
М	Mark column (mark character = file is selected, blank = file is not selected)
FILE-NAME	Path name of the file
UNUSED	Number of days since the last access to the file
#PAGES	File size in PAM pages (last-page pointer)
ST S0/S1	Storage level on which the file is resident Possible storage levels
BC A/B/C/D/E	Backup class of the file Possible backup classes

The procedure for selecting files is described in the "HSMS Vol. 1" manual [1].

Example

Using default values, a nonprivileged user recalls migrated files of a project that had been processed only intermittently; the TSN is 3456.

/RECALL-MIGRATED-FILES FILE-NAMES=proj.

- All files of the user's own ID which have the default catalog ID and whose names start with PROJ. are recalled from the default system migration archive.
- The files are recalled from the most recent save file in the migration archive that contains the files.
- The request is given the name RMF#3456.
- The request is processed asynchronously.
- A summary report is printed.

RECOVER-REQUESTS Recover requests

This statement is for the HSMS administrator only. It is used to recover requests in an SM pubset after a host has crashed.

In the case of shared SM pubsets, this statement may only be issued on the master sharer.

DMS requests can be recovered independently of the node requests. This option is offered because, unlike node requests, DMS requests can be recovered very quickly after a crash. It takes longer to recover node requests because this is a more complex procedure.

The RECOVER-REQUESTS statement normalizes the status of all the requests of an SM pubset which is inhibited by the specified host. The result depends on the following factors:

- type of request level (primary copy or master copy)
- is this a Concurrent Copy session (CCOPY) or not?
- status of the request

Inhibited requests		uests	Recovery activities
Request level	CCOPY	Status	
Primary copy	no	ACCEPTED	Rename inhibit and local reactivation
Primary copy	no	STARTED	Undo inhibit and new status INTERRUPTED
Primary copy	no	STARTED SENT	Undo inhibit and new status INTERRUPTED
Primary copy	yes	ACCEPTED	Undo inhibit and new status CANCELLED
Primary copy	yes	STARTED	Undo inhibit and new status COMPLETED WITH ERRORS
Primary copy	yes	STARTED SENT	Undo inhibit and new status COMPLETED WITH ERRORS
Master copy	no	ACCEPTED	Undo inhibit and new status INTERRUPTED
Master copy	no	STARTED	Undo inhibit and new status INTERRUPTED
Master copy	yes	ACCEPTED	Undo inhibit and new status CANCELLED
Master copy	yes	STARTED	Undo inhibit and new status COMPLETED WITH ERRORS

Format (only for HSMS administrators)

RECOVER-REQUESTS	Alias: RER
ENVIRONMENT = *SYSTEM-MANAGED()	
*SYSTEM-MANAGED()	
CATALOG-ID = <cat-id></cat-id>	
,HOST-NAME = <alphanum-name 18=""></alphanum-name>	
, FORCE = <u>*NO</u> / *YE S	
,REQUEST-DATA-ORIGIN = <u>*PUBSET</u> / *NODE	

ENVIRONMENT =

Defines the HSMS environment where the request file to be processed is located.

ENVIRONMENT = *SYSTEM-MANAGED(...)

The HSMS statement relates only to the request file of the specified SM pubset environment.

CATALOG-ID = <cat-id>

Catalog ID of the SM pubset to which the HSMS statement applies.

HOST-NAME = <alphanum-name 1..8>

BCAM name of the host that is to be recovered.

FORCE =

Prior to the recovery, a number of checks can be made to establish the status of the host to be recovered.

FORCE = <u>*NO</u>

No checks are made.

In the case of an exclusively imported SM pubset, the current host is not included in the recovery.

For a shared SM pubset, the host to be recovered must not be an active sharer of the SM pubset.

FORCE = *YES

The status of the host to be recovered is not checked. This option is not recommended.

REQUEST-DATA-ORIGIN =

You can specify the origin of the data which is to be processed by those requests for which the statement is valid.

This operand is used to quickly recover DMS requests after importing an SM pubset. You can also delay recovering node requests until all the corresponding POSIX/HSMS actions have been carried out successfully (see the "HSMS Vol. 1" manual [1], section "HIPLEX support for node files").

REQUEST-DATA-ORIGIN = <u>*PUBSET</u>

Data to be processed by the affected requests originates from a pubset. The data therefore consists of DMS files.

REQUEST-DATA-ORIGIN = *NODE

Data to be processed by the affected requests originates from HSMS managed nodes. The data therefore consists of node files.

REPAIR-CATALOG-BY-EXCHANGE Correct inconsistencies in migrated files (exchange)

This statement is used by HSMS administrators only. It serves to correct inconsistencies in the catalog entries of migrated files. This HSMS statement checks the validity of the reference to the save file in the catalog entry of each migrated file. If a reference in a catalog entry is found to be invalid, HSMS replaces it with a new reference to a valid save file.

The following files on the specified S0 pubset are selected for processing:

- files for which the catalog entry contains no localization information
- files whose localization information references a save file which no longer exists

The save file that is referenced is taken either from the SF or the SM pubset environment – depending on the specified pubset catalog to be repaired.

For each selected file, a reference to the last save file is entered in the catalog entry. This save file contains the file with the same name (CFID). If there is no longer a save file of this kind, the system outputs a message for the corresponding file. Optionally these files can be deleted when processing has been completed (ERASE-INVALID-CE operand).

Format (only for HSMS administrators)

REPAIR-CATALOG-BY-EXCHANGE Alias: RCE
S0-PUB SET -ID = <cat-id></cat-id>
, OPER ATION -CONTROL = <u>*STD</u> / *PAR AMETERS()
* PAR AMETERS()
PERFORMANCE-ANALYSIS = <u>*NO</u> / *YES()
*YES() SEPARATOR = <u>;</u> / <c-string 11=""></c-string>
,REPORT = <u>*SUMMARY</u> / *FULL / *NONE
<pre>,OUTPUT = <u>*PRINTER</u> / *MAIL / *LIBRARY-ELEMENT() / <filename 154="" without-gen-vers=""> *LIBRARY-ELEMENT()</filename></pre>
LIBRARY = <filename 154="" without-gen-vers=""></filename>
,ELEMENT = <composed-name 164="" with-under=""></composed-name>
,ERASE-INVALID-CE = <u>*NO</u> / *YES

S0-PUBSET-ID = <cat-id>

Specifies the S0 pubset to which the statement refers.

OPERATION-CONTROL =

Enables the user to define certain parameters which are relevant to the execution of the repair run.

OPERATION-CONTROL = <u>*STD</u>

The default values of the operands described below apply.

OPERATION-CONTROL = *PARAMETERS(...)

The operands controlling the repair run can be modified as follows:

PERFORMANCE-ANALYSIS =

Specifies whether a statistics file is to be produced for each ARCHIVE subtask.

PERFORMANCE-ANALYSIS = <u>*NO</u>

No statistics file is to be produced.

PERFORMANCE-ANALYSIS = *YES(...)

A statistics file is to be produced for each ARCHIVE subtask.

SEPARATOR = ; / <c-string 1..1>

Character that is inserted between the different fields in the statistics files. This enables programs such as EXCEL or LOTUS to differentiate the different fields. The default value is ";". This corresponds to the EXCEL default setting.

REPORT =

Serves to define whether a report is to be output for this repair request and to determine the scope of this report.

REPORT = <u>*SUMMARY</u>

A summary of the results of the repair run, including any error messages, is to be output.

REPORT = *FULL

A full report is to be output, including a list of all repaired files.

REPORT = *NONE

No report is to be output.

OUTPUT =

Specifies where the report is to be output.

OUTPUT = <u>*PRINTER</u>

The report on this repair request is to be printed.

OUTPUT = *MAIL

The report for this repair request is sent as an email attachment to the address which is entered in the caller's user entry. If it is not possible to send the report by email, it is printed out.

OUTPUT = *LIBRARY-ELEMENT(...)

The report for this repair request is edited and output to the specified PLAM library element (type P). If this is not possible, the report is printed out.

LIBRARY = <filename 1..54 without-gen-vers>

Name of the PLAM library.

ELEMENT = <composed-name 1..64 with-under>

Name of the element. A type P element is created with a version which contains the user ID plus the date and time.

OUTPUT = <filename 1..54 without-gen-vers>

The report for this repair run is to be edited and written to the specified file. If the file already exists, the following applies:

- if it is a non-empty SAM file, it is continued
- if not, the report is printed.

ERASE-INVALID-CE =

Specifies whether the files with identifying information which is still invalid should be deleted when they have been processed.

ERASE-INVALID-CE = <u>*NO</u>

No files are deleted.

ERASE-INVALID-CE = *YES

The files with identifying information which is still invalid are deleted.

REPAIR-CATALOG-BY-RESTORE Correct inconsistencies in migrated files (restore)

This statement is used by HSMS administrators only. It serves to correct inconsistencies in the catalog entries of migrated files. It checks the validity of the reference to the save file in the catalog entry of each migrated file. If the reference is invalid, HSMS restores the save file's data from a backup archive, which contains the file with the same internal name (CFID).

The following files on the specified S0 pubset are selected for processing:

- files for which the catalog entry contains no localization information
- files whose localization information references a save file which no longer exists

The files selected are restored from the specified backup archive to the level indicated in the TO-STORAGE operand.

If any of the migrated files in question has been partially saved in the backup archive, it is impossible to restore it to a migration level. The file is restored to S0 instead.

Requests for REPAIR-CATALOG-BY-RESTORE that were issued on an SF pubset are entered in the HSMS global request file.

Requests issued on an SM pubset are entered in the request file of the SM pubset. To output the requests, the user must specify the correct environment in the ENVIRONMENT operand of the SHOW-REQUESTS statement.

Format (only for HSMS administrators)



S0-PUBSET-ID = <cat-id>

Names the S0 pubset to which the HSMS statement refers.

TO-STORAGE =

Defines the location to which the files are to be restored.

TO-STORAGE = <u>*SAME</u>

The data is restored to the level indicated in the catalog entry.

TO-STORAGE = *S0-STORAGE-LEVEL

The data is restored to the level S0.

TO-STORAGE = *S1-STORAGE-LEVEL

The data is restored to the level S1.

TO-STORAGE = *S2-STORAGE-LEVEL

The data is restored to the level S2.

ARCHIVE-NAME =

Names the backup archive from which the data is to be restored. If the S0 pubset ID is an SF pubset, the archive is taken from the SF pubset environment. If the S0 pubset ID is an SM pubset, the archive is taken from the SM pubset environment.

ARCHIVE-NAME = ***SYSBACKUP**

The files are restored from the system backup archive which is defined in the environment of the S0 pubset ID.

ARCHIVE-NAME = <filename 1..22 without-cat-gen-vers>

The files are restored from the specified backup archive which is defined in the environment of the S0 pubset ID.

COMPRESS-FILES =

Only when restoring to a migration level. Specifies whether the data is to be compressed when restored.

COMPRESS-FILES = <u>*STD</u>

The default setting is derived from the archive definition of the migration archive which belongs to the specified S0 pubset.

COMPRESS-FILES = *NO

The data is restored in uncompressed form.

COMPRESS-FILES = *YES

The data is restored in compressed form.

OPERATION-CONTROL =

Enables the user to define a number of parameters which are relevant for the execution of the restore run.

OPERATION-CONTROL = <u>*STD</u>

The default values of the operands described below apply.

OPERATION-CONTROL = *PARAMETERS(...)

The operands controlling the restore run can be modified as follows:

REQUEST-NAME = <u>*STD</u> / <name 1..8>

Request name that can be used in the HSMS request management statements (DELETE-REQUESTS, RESTART-REQUESTS and SHOW-REQUESTS) to refer to this request. The name is extended internally by a prefix derived from the user ID (or SYSHSMS for the HSMS administrator) and a suffix in the form of a time stamp. Unless otherwise specified, the request name is formed by the short code "RCR#" and the TSN of the calling user task yyyy as follows: RCR#yyyy.

REQUEST-DESCRIPTOR = <u>*NONE</u> / <text 1..60>

It is possible to enter any text that describes the request in more detail. This text is displayed at the operator console when the request is started. The text can be output using the HSMS statement SHOW-REQUESTS.

EXPRESS-REQUEST = <u>*NO</u> / *YES

Determines whether tape access is to take place during the sessions defined for express requests.

CONTROL-JV = <u>*NONE</u> / <filename 1..54 without-gen-vers>

Specifies the name of a job variable that HSMS supplies with various values corresponding to important actions performed by HSMS/ARCHIVE.

The user issuing the request can query the job variable to obtain an overview of the current processing status. How to use the job variable is described in detail in the "HSMS Vol. 1" manual [1] in the section "Job variable for request monitoring".

WAIT-FOR-COMPLETION = <u>*NO</u> / *YES

Specifies whether the user wishes to wait until processing of his or her request has been completed (synchronous processing) or whether control is to be returned to the user after the validity of the HSMS statement has been checked (asynchronous processing). The maximum wait times for batch tasks and interactive tasks are different and are determined by preset global HSMS parameters.

Interactive tasks are permitted to carry out synchronous HSMS statement processing during tape sessions only.

PARALLEL-RUNS = <u>*STD</u> / <integer 1..16>

This operand is only significant if you are working at storage level S2. It specifies the number of save tasks (ARCHIVE subtasks) running in parallel.

For duplication there must be two tape devices available for each task. Unless otherwise specified, the preset value from the archive definition applies.

For further information on parallel processing, see the "HSMS Vol. 1" manual [1].

WRITE-CHECKPOINTS = <u>*STD</u> / *YES / *NO

Defines whether any checkpoints are to be written to the ARCHIVE checkpoint file during processing; these checkpoints permit a request to be restarted following an interrupt (INTERRUPTED state).

Unless otherwise specified, the preset value from the archive definition applies.

OPERATOR-INTERACTION = <u>*STD</u> / *NOT-ALLOWED / *ALLOWED

Determines whether messages requiring an operator response are to output at the console (*ALLOWED) or not (*NOT-ALLOWED). If *NOT-ALLOWED applies, HSMS performs default handling (see the description of the PARAM statement in the "ARCHIVE" manual [2]).

Unless otherwise specified, the default value from the archive definition applies.

TAPE-CONTROL =

Defines parameters which are relevant for restoring files from tape.

TAPE-CONTROL = <u>*STD</u>

The preset values from the definition of the archive from which the files are to be restored apply.

TAPE-CONTROL = *PARAMETERS(...)

The operands relevant to restoring from tape can be modified as follows:

UNLOAD-TAPE = <u>*STD</u> /*YES / *NO

Specifies whether or not tapes are to be unloaded after processing. Unless otherwise specified, the preset value from the archive definition applies.

It is possible that HSMS ignores the value of this operand to avoid irrational processing of tapes, for example to avoid unloading the tape several times while rewinding it.

PERFORMANCE-ANALYSIS =

Specifies whether a statistics file is to be produced for each ARCHIVE subtask. ARCHIVE writes a new line to this statistics file:

- when it opens a save file ARCHIVE.SAVE.FILE.
- when it closes this save file.
- whenever it begins saving or restoring a new file.
- every 2 seconds while it is saving/restoring.

This gives a detailed overview of the ARCHIVE activities taking place during the save and restore operations.

PERFORMANCE-ANALYSIS = <u>*NO</u>

No statistics file is to be produced.

PERFORMANCE-ANALYSIS = *YES(...)

A statistics file is to be produced for each ARCHIVE subtask.

SEPARATOR = ; / <c-string 1..1>

Character that is inserted between the different fields in the statistics files. This enables programs such as EXCEL or LOTUS to differentiate the different fields. The default value is ";". This corresponds to the EXCEL default setting.

REPORT =

Serves to define whether a report is to be output for this repair request and to determine the scope of this report.

REPORT = <u>*SUMMARY</u>

A summary of the results of the repair request, including any error messages, is to be output.

REPORT = *RESTORED-FILES

A full report is to be output, including a list of all files actually restored.

REPORT = *FULL

A full report is to be output, including a list of all files which should have been restored but were not due to an error.

REPORT = *NONE

No report is to be output.

OUTPUT =

Specifies where the report is to be output.

OUTPUT = <u>*PRINTER</u>

The report for this repair request is to be printed.

OUTPUT = *MAIL

The report for this repair request is sent as an email attachment to the address which is entered in the caller's user entry. If it is not possible to send the report by email, it is printed out.

OUTPUT = *LIBRARY-ELEMENT(...)

The report for this repair request is edited and output to the specified PLAM library element (type P). If this is not possible, the report is printed out.

LIBRARY = <filename 1..54 without-gen-vers>

Name of the PLAM library.

ELEMENT = <composed-name 1..64 with-under>

Name of the element. A type P element is created with a version which contains the user ID plus the date and time.

OUTPUT = <filename 1..54 without-gen-vers>

The report for this repair request is to be edited and written to the specified file. If the file already exists, the following applies:

- if it is a non-empty SAM file, it is continued
- if not, the report is printed.

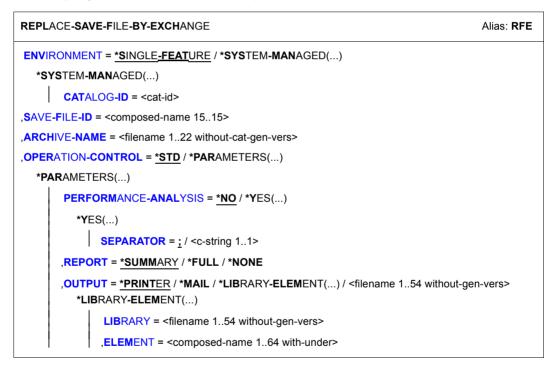
REPLACE-SAVE-FILE-BY-EXCHANGE Replace save file by another in the event of migrated files

This statement is used by HSMS administrators only. It sets the reference in migrated files to a valid save file in the migration archive.

Files are selected whose data is located in the specified save file and migration archive.

The catalog entries of the selected files are updated, i.e. set to the latest version of a different save file which also contains the data. If no such file exists, the system displays a message to this effect.

Format (only for HSMS administrators)



ENVIRONMENT =

Defines the HSMS environment where the specified archive is located.

ENVIRONMENT = <u>*SINGLE-FEATURE</u>

The archive entered is defined in the SF environment.

ENVIRONMENT = *SYSTEM-MANAGED(...)

The specified archive is defined in an SM pubset environment.

CATALOG-ID = <cat-id>

Catalog ID of the SM pubset to which the HSMS statement applies.

SAVE-FILE-ID = <composed-name 15...15>

Name of the save file identified by the references in the catalog entries of migrated files that are to be replaced by references to a different save file.

ARCHIVE-NAME = <filename 1..22 without-cat-gen-vers>

Specifies the migration archive which is to be used for the substitution.

OPERATION-CONTROL =

Enables the user to define certain parameters which are relevant to the execution of the archival run.

OPERATION-CONTROL = <u>*STD</u>

The default values of the operands described below apply.

OPERATION-CONTROL = *PARAMETERS(...)

The operands controlling the archival run can be modified as follows:

PERFORMANCE-ANALYSIS =

Specifies whether a statistics file is to be produced for each ARCHIVE subtask.

PERFORMANCE-ANALYSIS = <u>*NO</u>

No statistics file is to be produced.

PERFORMANCE-ANALYSIS = *YES(...)

A statistics file is to be produced for each ARCHIVE subtask.

SEPARATOR = ; / <c-string 1..1>

Character that is inserted between the different fields in the statistics files. This enables programs such as EXCEL or LOTUS to differentiate the different fields. The default value is ";". This corresponds to the EXCEL default setting.

REPORT =

Serves to define whether a report is to be output and to determine the scope of this report.

REPORT = <u>*SUMMARY</u>

A summary of the result, including any error messages, is to be output.

REPORT = *FULL

A full report is to be output, including a list of all archived files.

REPORT = *NONE

No report is to be output.

OUTPUT =

Specifies where the report is to be output.

OUTPUT = <u>*PRINTER</u>

The report is to be printed.

OUTPUT = *MAIL

The report is sent as an email attachment to the address which is entered in the caller's user entry. If it is not possible to send the report by email, it is printed out.

OUTPUT = *LIBRARY-ELEMENT(...)

The report is edited and output to the specified PLAM library element (type P). If this is not possible, the report is printed out.

LIBRARY = <filename 1..54 without-gen-vers>

Name of the PLAM library.

ELEMENT = <composed-name 1..64 with-under>

Name of the element. A type P element is created with a version which contains the user ID plus the date and time.

OUTPUT = <filename 1..54 without-gen-vers>

The report is to be edited and written to the specified file. If the file already exists, the following applies:

- if it is a non-empty SAM file, it is continued
- if not, the report is printed.

REPLACE-SAVE-FILE-BY-RESTORE Replace save file in the event of migrated files (restore)

This statement is used by HSMS administrators only. It replaces a save file of migrated files by restoring the data from a backup archive.

The currently migrated files are selected from the save files specified. The files selected are restored from the backup archive to the level on which the save file to be replaced resides. The new save file information is updated in the references in the files' catalog entries.

If any of the affected files has only been partially saved in the backup archive, it is impossible to restore it to a migration level. The file is restored to S0 instead.

Format (only for HSMS administrators)

REPLACE-SAVE-FILE-BY-RESTORE Alias: RFR
ENVIRONMENT = <u>*SINGLE-FEATURE</u> / *SYSTEM-MANAGED()
*SYSTEM-MANAGED()
CATALOG-ID = <cat-id></cat-id>
,SAVE-FILE-ID = <composed-name 1515=""></composed-name>
,MIGRATE-ARCHIVE-NAME = <filename 122="" without-cat-gen-vers=""></filename>
<pre>,BACKUP-ARCHIVE-NAME = <filename 122="" without-cat-gen-vers=""></filename></pre>
,COMPRESS-FILES = <u>*STD</u> / *NO / *YES
, OPER ATION -CONTROL = <u>*STD</u> / *PARAMETERS()
*PARAMETERS()
REQUEST-NAME = <u>*STD</u> / <name 18=""></name>
, REQ UEST -DES CRIPTOR = <u>*NONE</u> / <text 160=""></text>
,EXPRESS-REQUEST = <u>*NO</u> / *YES
,CONTROL-JV= <u>*NONE</u> / <filename 154="" without-gen-vers=""></filename>
,WAIT-FOR-COMPLETION = <u>*NO</u> / *YES
, PAR ALLEL- RUNS = <u>*STD</u> / <integer 116=""></integer>

(part 1 of 2)

,WRITE-CHECKPOINTS = <u>*STD</u> / *YES / *NO ,OPERATOR-INTERACTION = <u>*STD</u> / *NOT-ALLOWED / *ALLOWED ,TAPE-CONTROL = <u>*STD</u> / *PARAMETERS(...) *PARAMETERS(...) | ,UNLOAD-TAPE = <u>*STD</u> / *YES / *NO ,PERFORMANCE-ANALYSIS = <u>*NO</u> / *YES(...) *YES(...) | SEPARATOR = <u>i</u> / <c-string 1..1> ,REPORT = <u>*SUMMARY</u> / *RESTORED-FILES / *FULL / *NONE ,OUTPUT = <u>*PRINTER</u> / *MAIL / *LIBRARY-ELEMENT(...) / <filename 1..54 without-gen-vers> *LIBRARY-ELEMENT(...) | LIBRARY = <filename 1..54 without-gen-vers> ,ELEMENT = <composed-name 1..64 with-under>

(part 2 of 2)

ENVIRONMENT =

Defines the HSMS environment where the specified migration and backup archives are located.

ENVIRONMENT = ***SINGLE-FEATURE**

The archive entered is defined in the SF environment.

ENVIRONMENT = *SYSTEM-MANAGED(...)

The specified archives are defined in an SM pubset environment.

CATALOG-ID = <cat-id>

Catalog ID of the SM pubset to which the HSMS statement applies.

SAVE-FILE-ID = <composed-name 15...15>

Names the save file which is to be replaced by the restore operation.

MIGRATE-ARCHIVE-NAME = <filename 1.22 without-cat-gen-vers>

Specifies the migration archive to be used in replacement.

BACKUP-ARCHIVE-NAME = <filename 1.22 without-cat-gen-vers>

Specifies the backup archive to be used for replacement.

COMPRESS-FILES =

Indicates whether the data are to be compressed during the restore process.

COMPRESS-FILES = <u>*STD</u>

The default setting is derived from the archive definition of the migration archive.

COMPRESS-FILES = *NO

The data is restored in uncompressed form.

COMPRESS-FILES = *YES

The data is restored in compressed form.

OPERATION-CONTROL =

Enables the user to define a number of parameters which are relevant for the execution of the restore run.

OPERATION-CONTROL = <u>*STD</u>

The default values of the operands described below apply.

OPERATION-CONTROL = *PARAMETERS(...)

The operands controlling the restore run can be modified as follows:

REQUEST-NAME = <u>*STD</u> / <name 1..8>

Request name that can be used in the HSMS request management statements (DELETE-REQUESTS, RESTART-REQUESTS and SHOW-REQUESTS) to refer to this request. The name is extended internally by a prefix derived from the user ID (or SYSHSMS for the HSMS administrator) and a suffix in the form of a time stamp. Unless otherwise specified, the request name is formed from the short code "RFR#" and the TSN of the calling user request yyyy as follows: RFR#yyyy.

REQUEST-DESCRIPTOR = <u>*NONE</u> / <text 1..60>

It is possible to enter any text that describes the request in more detail. This text is displayed at the operator console when the request is started. The text can be output using the HSMS statement SHOW-REQUESTS.

EXPRESS-REQUEST = <u>*NO</u> / *YES

Determines whether tape access is to take place during the sessions defined for express requests.

CONTROL-JV = <u>*NONE</u> / <filename 1..54 without-gen-vers>

Specifies the name of a job variable that HSMS supplies with various values corresponding to important actions performed by HSMS/ARCHIVE.

The user issuing the request can query the job variable to obtain an overview of the current processing status. How to use the job variable is described in detail in the "HSMS Vol. 1" manual [1] in the section "Job variable for request monitoring".

WAIT-FOR-COMPLETION = <u>*NO</u> / *YES

Specifies whether the user wishes to wait until processing of his or her request has been completed (synchronous processing) or whether control is to be returned to the user after the validity of the HSMS statement has been checked (asynchronous processing). The maximum wait times for batch tasks and interactive tasks are different and are determined by preset global HSMS parameters.

Interactive tasks are permitted to carry out synchronous HSMS statement processing during tape sessions only.

PARALLEL-RUNS = <u>*STD</u> / <integer 1..16>

This operand is only significant if you are working at storage level S2. It specifies the number of save tasks (ARCHIVE subtasks) running in parallel.

For duplication there must be two tape devices available for each task. Unless otherwise specified, the preset value from the archive definition applies.

For further information on parallel processing see the "HSMS Vol. 1" manual [1].

WRITE-CHECKPOINTS = <u>*STD</u> / *YES / *NO

Defines whether any checkpoints are to be written to the ARCHIVE checkpoint file during processing; these checkpoints permit a request to be restarted following an interrupt (INTERRUPTED state).

Unless otherwise specified, the preset value from the archive definition applies.

OPERATOR-INTERACTION = <u>*STD</u> / *NOT-ALLOWED / *ALLOWED

Determines whether messages requiring an operator response are to be output at the console (*ALLOWED) or not (*NOT-ALLOWED). If *NOT-ALLOWED applies, HSMS performs default handling (see the description of the PARAM statement in the "ARCHIVE" manual [2]).

Unless otherwise specified, the default value from the archive definition applies.

TAPE-CONTROL =

Defines the parameters which are relevant for restoring files from tape.

TAPE-CONTROL = <u>*STD</u>

The preset values from the definition of the archive from which the files are to be restored apply.

TAPE-CONTROL = *PARAMETERS(...)

The operands relevant to restoring from tape can be modified as follows:

UNLOAD-TAPE = <u>*STD</u> / *YES / *NO

Specifies whether or not tapes are to be unloaded after processing. The preset value from the archive definition applies unless otherwise specified.

It is possible that HSMS will ignore the value of this operand to avoid irrational processing of tapes, for example, to avoid unloading a tape several times while rewinding it.

PERFORMANCE-ANALYSIS =

Specifies whether a statistics file is to be produced for each ARCHIVE subtask. ARCHIVE writes a new line to this statistics file:

- when it opens a save file ARCHIVE.SAVE.FILE.
- when it closes this save file.
- whenever it begins saving or restoring a new file.
- every 2 seconds while it is saving/restoring.

This gives a detailed overview of the ARCHIVE activities taking place during the save and restore operations.

PERFORMANCE-ANALYSIS = <u>*NO</u>

No statistics file is to be produced.

PERFORMANCE-ANALYSIS = *YES(...)

A statistics file is to be produced for each ARCHIVE subtask.

SEPARATOR = ; / <c-string 1..1>

Character that is inserted between the different fields in the statistics files. This enables programs such as EXCEL or LOTUS to differentiate the different fields. The default value is ";". This corresponds to the EXCEL default setting.

REPORT =

Serves to define whether a report is to be output and to determine the scope of this report.

REPORT = <u>*SUMMARY</u>

A summary of the result, including any error messages, is to be output.

REPORT = *RESTORED-FILES

A full report is to be output, including a list of all files actually restored.

REPORT = *FULL

A full report is to be output, including a list of all files which should have been restored but were not due to an error.

REPORT = *NONE

No report is to be output.

OUTPUT =

Specifies where the report is to be output.

OUTPUT = <u>*PRINTER</u>

The report is to be printed.

OUTPUT = *MAIL

The report is sent as an email attachment to the address which is entered in the caller's user entry. If it is not possible to send the report by email, it is printed out.

OUTPUT = *LIBRARY-ELEMENT(...)

The report is edited and output to the specified PLAM library element (type P). If this is not possible, the report is printed out.

LIBRARY = <filename 1..54 without-gen-vers>

Name of the PLAM library.

ELEMENT = <composed-name 1..64 with-under>

Name of the element. A type P element is created with a version which contains the user ID plus the date and time.

OUTPUT = <filename 1..54 without-gen-vers>

The report is to be edited and written to the specified file. If the file already exists, the following applies:

- if it is a non-empty SAM file, it is continued
- if not, the report is printed.

RESTART-REQUESTS Restart requests

This statement is used for restarting interrupted requests from the request file located in an SF or SM pubset environment.

- Requests which were interrupted before an ARCHIVE run was created to process them can be restarted.
- Requests for which an ARCHIVE run had already been started but not completed (INTERRUPTED state) cannot be restarted unless
 - the request was started with the option WRITE-CHECKPOINTS=*YES,
 - and the ARCHIVE checkpoint file is available and contains the relevant ARCHIVE run.

The requests cannot be restarted unless the current operating mode is the same as at the time they were accepted by HSMS (OPERATION mode or SIMULATION mode).

This statement has different formats for nonprivileged users and HSMS administrators. Privileged operands or operand values are highlighted in gray.

Note

The RESTART-REQUESTS statement creates a new request for monitoring the migration or recall.

Format

RESTART-REQUESTS	Alias: RSR
REQUEST-NAME = <u>*ANY</u> / <name 18=""></name>	
,ENVIRONMENT = <u>*STD</u> / *NODE-STD / *SINGLE-FEATURE / *SYSTEM-MANAGED()	
*SYSTEM-MANAGED()	
CATALOG-ID = <cat-id></cat-id>	
, REQUEST-DATE = <u>*LATEST</u> / *INTERVAL() / <date with-compl="">()</date>	
*INTERVAL()	
CREATED-BEFORE = <u>*LATEST-DATE</u> / <date with-compl=""> / <integer -999990="" days<="" td=""><td>></td></integer></date>	>
,CREATED-AFTER = <u>*EARLIEST-DATE</u> / <date with-compl=""> / <integer -999990="" days<="" td=""><td>></td></integer></date>	>
<date with-compl="">()</date>	
TIME = <time></time>	
, USER-ID = <u>*OWN</u> / *ALL / <name 18=""></name>	
,ARCHIVE-NAME = <u>*ALL</u> / <filename 122="" without-cat-gen-vers=""></filename>	
,WAIT-FOR-COMPLETION = <u>*NO</u> / *YES / *FROM-RESTARTED-REQUEST	

REQUEST-NAME =

Serves to select the requests to be restarted using the request name as the selection criterion. The name specified via the action statement or the default name assigned by HSMS is extended internally by a prefix formed by the user ID and a suffix in the form of a time stamp. Since the name by itself need not be unique, the request name can be used to refer to more than one request at a time.

REQUEST-NAME = <u>*ANY</u>

The requests to be restarted are to be selected irrespective of their names.

REQUEST-NAME = <name 1..8>

Restricts restart to requests with the specified name.

ENVIRONMENT =

Defines the HSMS environment where the specified archive is located.

ENVIRONMENT = <u>*STD</u>

The HSMS statement relates to the default environment for DMS requests:

- *For privileged users:* *STD is set to the value *SINGLE-FEATURE.
- *For nonprivileged users:* *STD is the environment that is associated with the user's default pubset (the default pubset is defined in the user catalog).

ENVIRONMENT = *NODE-STD

The HSMS statement relates to the default environment for node requests:

- For privileged users: *NODE-STD is set to the value *SINGLE-FEATURE.
- For nonprivileged users: *NODE-STD is set to the value of the environment in which the home directory of the user is defined.

ENVIRONMENT = *SINGLE-FEATURE

The HSMS statement relates to the SF environment only. Only requests which are located in the request file of the SF pubset environment are processed.

ENVIRONMENT = *SYSTEM-MANAGED(...)

The HSMS statement relates only to the specified SM pubset environment. Only requests that are located in the request file of the SM pubset environment are processed.

CATALOG-ID = <cat-id>

Catalog ID of the SM pubset to which the HSMS statement applies.

REQUEST-DATE =

Serves to select the requests to be restarted using the creation date as the selection criterion. The date is output using the SHOW-REQUESTS statement of HSMS.

REQUEST-DATE = <u>*LATEST</u>

Restricts restart to the most recently generated requests.

REQUEST-DATE = *INTERVAL(...)

The requests to be restarted are to be selected using a time interval as the selection criterion. The interval includes all requests created between CREATED-AFTER and CREATED-BEFORE.

Unless otherwise specified, all requests starting with the one created first (*EARLIEST-DATE) up to the one created last (*LATEST-DATE) are selected.

CREATED-BEFORE = <u>*LATEST-DATE</u>

The requests are to be restarted irrespective of whether they were created before a specific date.

CREATED-BEFORE = <date with-compl>

Restricts restart to requests created on or before the specified date.

CREATED-BEFORE = <integer -99999..0 days>

Restricts restart to requests created on or before the specified relative date.

CREATED-AFTER = <u>*EARLIEST-DATE</u>

The requests are to be restarted irrespective of whether they were created after a specific date.

CREATED-AFTER = <date with-compl>

Restricts restart to requests created on or after the specified date.

CREATED-AFTER = <integer -99999..0 days>

Restricts restart to requests created on or after the specified relative date.

REQUEST-DATE = <date with-compl>(...)

The requests to be restarted are selected using the date and time of their creation as the selection criterion.

TIME = <time>

Time specification in the format hh:mm:ss

USER-ID =

This operand is only available to the HSMS administrator. Serves to select the requests to be restarted using the user ID under which they were created as the selection criterion.

USER-ID = <u>*OWN</u>

Restricts restart to requests created under the user's own ID (or, in the case of the HSMS administrator, under SYSHSMS).

USER-ID = *ALL

Requests from all users are to be restarted.

USER-ID = <name 1..8>

Only requests of the specified user ID are to be restarted.

ARCHIVE-NAME =

Only for archive owners:

the requests to be started can be selected in the specified environment via the archive for which they were created.

ARCHIVE-NAME = <u>*ALL</u>

The requests to be started are selected irrespective of the archive.

ARCHIVE-NAME = <filename 1..22 without-cat-gen-vers>

Only requests referring to the archive in the specified environment are started.

WAIT-FOR-COMPLETION = <u>*NO</u> / *YES / *FROM-RESTARTED-REQUEST

Specifies whether or not the user should wait for the completion of his request, or whether the setting used when the request was last started should be used again.

RESTORE-FILES Restore files and job variables

This statement is used for restoring BS2000 files and job variables from a backup or longterm archive to the processing level. The files and job variables can be renamed, reorganized and written to different volumes during restoration. It is possible to specify individual save files and save versions from which the files and job variables are to be restored.

This statement has different formats for nonprivileged users and HSMS administrators. Privileged operands or operand values are highlighted in gray.

Format


```
RESTORF-FILES
                                                                                       Alias: RSF
FILE-NAMES = *OWN / *ALL / *NONE / *SELECTED / *FROM-FILE(...) / *FROM-LIBRARY-ELEMENT(...) /
               list-poss(20): <filename 1..80 without-vers with-wild> / <partial-filename 2..79 with-wild>
  *FROM-FILE(...)
        LIST-FILE-NAME = <filename 1..54 without-gen-vers>
   *FROM-LIBRARY-ELEMENT(...)
        LIBRARY = <filename 1..54 without-gen-vers>
       ,ELEMENT = <composed-name 1..64 with-under>
.EXCEPT-FILE-NAMES = *NONE / *FROM-FILE(...) / *FROM-LIBRARY-ELEMENT(...) / list-poss(20):
                  list-poss(20): <filename 1..80 without-vers with-wild> / <partial-filename 2..79 with-wild>
  *FROM-FILE(...)
       LIST-FILE-NAME = <filename 1..54 without-gen-vers>
   *FROM-LIBRARY-ELEMENT(...)
        LIBRARY = <filename 1..54 without-gen-vers>
       ,ELEMENT = <composed-name 1..64 with-under>
,NEW-FILE-NAMES = *SAME / *BY-RULE(...)
   *BY-RULE(...)
        NEW-CATALOG-ID = *SAME / <cat-id>
       ,NEW-USER-ID = *SAME / <name 1..8>
       ,PREFIX = *NONE / <filename 1..8 without-cat-user-gen-vers>
       ,SUFFIX = *NONE / <composed-name 1..8>
,ENVIRONMENT = *STD / *SINGLE-FEATURE / *SYSTEM-MANAGED(...)
   *SYSTEM-MANAGED(...)
       CATALOG-ID = <cat-id>
,ORIGINAL-SUPPORT = *ANY / *PUBLIC-DISK(...) / *PRIVATE-DISK(...)
   *PUBLIC-DISK(...)
        STORAGE-TYPE = *ANY / *PUBLIC-SPACE / *NET-STORAGE(...)
          *NET-STORAGE(...)
               VOLUME = *ALL / list-poss(150): <vsn 1..6>
               .FILE-TYPE = *ANY / *BS2000 / *NODE-FILE
   *PRIVATE-DISK(...)
       VOLUMES = list-poss(150): <vsn 1..6>
```

(part 1 of 4)

```
,NEW-SUPPORT = *STD / *PUBLIC-DISK(...) / *PRIVATE-DISK(...) / *SYSTEM-MANAGED-PUBSET(...)
  *PUBLIC-DISK(...)
       STORAGE-TYPE = *STD / *PUBLIC-SPACE / *NET-STORAGE(...)
          *NET-STORAGE(...)
            VOLUME = <vsn 1..6>
  *PRIVATE-DISK(...)
       VOLUMES = list-poss(150): <vsn 1..6>
       ,DEVICE-TYPE = STDDISK / <device>
  *SYSTEM-MANAGED-PUBSET(...)
       STORAGE-CLASS = *ORIGINAL / *STD / *NONE(...)
          *NONE(...)
              VOLUME-SET-ID = *BEST-VOLUME-SET / *ORIGINAL / <cat-id>
       ,STORAGE-TYPE = *STD / *PUBLIC-SPACE / *NET-STORAGE(...)
          *NET-STORAGE(...)
             VOLUME = <vsn 1..6>
,MIGRATED-FILES = *DATA-AND-CATALOG / *CATALOG-ONLY
,NET-STORAGE-FILES = *DATA-AND-CATALOG / *CATALOG-ONLY
,JV-NAMES = *NONE / *OWN / *ALL / *SELECTED / *FROM-FILE(...) / *FROM-LIBRARY-ELEMENT(...) /
             list-poss(20): <filename 1..80 without-gen-vers with-wild> / <partial-filename 2..79 with-wild>
  *FROM-FILE(...)
       LIST-FILE-NAME = <filename 1..54 without-gen-vers>
  *FROM-LIBRARY-ELEMENT(...)
       LIBRARY = <filename 1..54 without-gen-vers>
       ,ELEMENT = <composed-name 1..64 with-under>
.EXCEPT-JV-NAMES = *NONE / *FROM-FILE(...) / *FROM-LIBRARY-ELEMENT(...) /
              list-poss(20): <filename 1..80 without-gen-vers with-wild> / <partial-filename 2..79 with-wild>
  *FROM-FILE(...)
       LIST-FILE-NAME = <filename 1..54 without-gen-vers>
  *FROM-LIBRARY-ELEMENT(...)
       LIBRARY = <filename 1..54 without-gen-vers>
       ,ELEMENT = <composed-name 1..64 with-under>
,NEW-JV-NAMES = *SAME / *BY-RULE(...)
  *BY-RULE(...)
       NEW-CATALOG-ID = *SAME / <cat-id>
       .NEW-USER-ID = *SAME / <name 1..8>
       ,PREFIX = *NONE / <name 1..8>
       ,SUFFIX = *NONE / <composed-name 1..8>
,RELEASE-UNUSED-SPACE = *NO / *YES
```



(part 3 of 4)



(part 4 of 4)

FILE-NAMES =

Specify the files to be restored. Specification of this operand is mandatory. The user can select individual files from the set of files specified here by means of the operands EXCEPT-FILE-NAMES, DIALOG-FILE-SELECT and ORIGINAL-SUPPORT (the latter is restricted to the HSMS administrator).

A file cannot be restored unless the pubset to which it is to be restored is available and the user ID involved has a JOIN entry for this pubset.



You can change this behavior as follows using an optional REP:

When a user ID is missing on the available pubset, it is automatically entered in the pubset's user catalog, and the files can thus be created. A message indicates that a new user ID has been created.

If files from more than one pubset are specified and are to be restored from a default system archive, then the same default system archive must be assigned to all these pubsets. Otherwise, the HSMS statement will be rejected. To prevent this you should only specify files from one pubset for each restore request.

All nonprivileged users can also restore files belonging to other user IDs if they are co-owners of these files.

FILE-NAMES = *OWN

All files are restored that are listed in the archive directory and belong to the user's own ID.

FILE-NAMES = *ALL

All files are restored that are listed in the archive directory.

FILE-NAMES = *NONE

No files are restored.

FILE-NAMES = *SELECTED

The path names of the files to be restored are to be taken from a list that was compiled within the same HSMS run by means of the HSMS statement SELECT-FILE-NAMES.

FILE-NAMES = *FROM-FILE(...)

The path names of the files to be restored are to be taken from a file. The nonprivileged caller must be owner or co-owner of this file. This list file must be a SAM file with variable-length records containing one path name per record. Only upper-case characters may be used. The list file can be created, for instance, by means of the HSMS statement SELECT-FILE-NAMES or the BS2000 command SHOW-FILE-ATTRIBUTES.

LIST-FILE-NAME = <filename 1..54 without-gen-vers>

Path name of the list file.

FILE-NAMES = *FROM-LIBRARY-ELEMENT(...)

The path names of the files which are to be restored are taken from a PLAM library element (type S). The library element consists of records of variable length and contains one path name per record. Only upper-case letters may be used.

LIBRARY = <filename 1..54 without-gen-vers>

Name of the PLAM library.

ELEMENT = <composed-name 1..64 with-under>

Name of the type-S element. The element of the highest existing version is used.

FILE-NAMES = list-poss(20): <filename 1..80 without-vers-with-wild> / <partial-filename 2..79 with-wild>

The path names of the files to be restored are specified directly. A list of up to 20 names may be specified.

The file names may be specified as fully or partially qualified names, with or without a catalog/user ID. If required, the file name is extended by the user ID of the request and the catalog ID which is either taken from the specified environment or the default catalog ID of the user ID.

The files can alternatively be selected using wildcards. The wildcards are replaced in accordance with the file names listed in the archive directory.

Restore runs are executed more quickly if you use fully qualified file names.

The following applies to file generations: when specifying fully qualified file names, the specification of a generation number (version) is permissible. Only the specified generations will be restored.

EXCEPT-FILE-NAMES =

Serves to specify files that are to be excluded from restoration.

EXCEPT-FILE-NAMES = <u>*NONE</u>

All files specified with the FILE-NAMES operand are to be restored.

EXCEPT-FILE-NAMES = *FROM-FILE(...)

The path names of the files to be excluded from restoration are to be taken from a file. The nonprivileged caller must be owner or co-owner of this file. Only upper-case characters may be used. This list file must be a SAM file with variable-length records containing one path name per record. The list file can be created, for instance, by means of the BS2000 command SHOW-FILE-ATTRIBUTES.

LIST-FILE-NAME = <filename 1..54 without-gen-vers>

Path name of the list file.

EXCEPT-FILE-NAMES = *FROM-LIBRARY-ELEMENT(...)

The path names of the files which are not to be restored are taken from a PLAM library element (type S). The library element consists of records of variable length and contains one path name per record. Only upper-case letters may be used.

LIBRARY = <filename 1..54 without-gen-vers>

Name of the PLAM library.

ELEMENT = <composed-name 1..64 with-under>

Name of the type-S element. The element of the highest existing version is used.

EXCEPT-FILE-NAMES = list-poss(20): <filename 1..80 without-vers-with-wild> / <partial-filename 2..79 with-wild>

The path names of the files to be excluded from restoration are specified directly. A list of up to 20 names may be specified.

The first character of the file names must not be a hyphen. The file names may be specified as fully or partially qualified names, with or without a catalog/user ID. If required, the file name is extended by the user ID of the request and the catalog ID which is either taken from the specified environment or the default catalog ID of the user ID.

The files can also be selected using wildcards. The wildcards are replaced in accordance with the file names listed in the archive directory.

The following applies to file generations: when specifying fully qualified file names, the specification of a generation number (version) is permissible. Only the specified generations will be excluded from backup.

NEW-FILE-NAMES =

The files can be renamed before being restored. The user must ensure that the new path name conforms to the BS2000 conventions governing names. The total length must not exceed 54 characters; this implies that the file name without user ID and catalog ID should not exceed 38 characters (to allow for its extension by the catalog ID). The new file name is formed as follows:

:cat-id:\$user-id.<prefix>.old-filename-without-cat-user.<suffix>

NEW-FILE-NAMES = <u>*SAME</u>

The files are to be restored under their original names.

NEW-FILE-NAMES = *BY-RULE(...)

The files are to be renamed using a common rule.

If the value *CATALOG-ONLY is specified in the MIGRATED-FILES operand, only the suboperands NEW-CATALOG-ID and NEW-USER-ID may be specified; the suboperands PREFIX and SUFFIX are in this case not allowed.

NEW-CATALOG-ID = <u>*SAME</u> / <cat-id>

The files may be restored under a different catalog ID, which is specified without a colon. The user ID must have a JOIN entry for this catalog.

Unless otherwise specified, the files are restored under their original catalog ID.

NEW-USER-ID = <u>*SAME</u> / <name 1..8>

The files may be restored under a different user ID, which is specified without a leading "\$" character.

Unless otherwise specified, the files are restored under their original user ID.

PREFIX = <u>*NONE</u> / <filename 1..8 without-cat-user-gen-vers>

A prefix of up to 8 characters may be added to the file name, automatically separated from the file name by a period (partial qualification).

The prefix must not contain any letters that are prohibited for file names.

Unless otherwise specified, no prefix is added to the file names.

SUFFIX = <u>*NONE</u> / <composed-name 1..8>

A suffix of up to 8 characters may be added to the file name, automatically separated from the file name by a period (partial qualification).

The suffix must not contain any letters that are prohibited for file names.

Unless otherwise specified, no suffix is added to the file names.

ENVIRONMENT =

Defines the HSMS environment in which this HSMS statement is valid.

ENVIRONMENT = <u>*STD</u>

Meaning for privileged users: *STD is set to the value *SINGLE-FEATURE.

Meaning for nonprivileged users: *STD is the environment that is associated with the user's default pubset (the default pubset is defined in the user catalog).

ENVIRONMENT = *SINGLE-FEATURE

The HSMS statement relates to an SF environment.

ENVIRONMENT = *SYSTEM-MANAGED(...)

The HSMS statement relates to the specified SM pubset environment.

CATALOG-ID = <cat-id>

Catalog ID of the SM pubset to which the HSMS statement applies.

ORIGINAL-SUPPORT =

This operand is only available to the HSMS administrator.

This operand is only valid in an SF pubset environment.

Serves to select the files to be restored using as the selection criterion the volume on which they were resident before being saved.

ORIGINAL-SUPPORT = <u>*ANY</u>

The files are to be restored irrespective of the volume from which they originate.

ORIGINAL-SUPPORT = *PUBLIC-DISK(...)

Restricts restoration to files originating from public volumes (pubset and possibly assigned Net-Storage).

STORAGE-TYPE =

Selects the storage type for public volumes.

STORAGE-TYPE = <u>*ANY</u>

The files on shared volumes are restored irrespective of the storage type. They can come from the disks of a pubset or of a Net-Storage.

STORAGE-TYPE = *PUBLIC-SPACE

Only files which come from the disks of a pubset are restored. Files from a Net-Storage are ignored.

STORAGE-TYPE = *NET-STORAGE(...)

Only files which come from a Net-Storage are restored.

VOLUMES = *ALL / list-poss(150): <vsn 1..6>

Specifies the VSN of one or more Net-Storage volumes from which the files to be restored come. *ALL selects all Net-Storage volumes.

FILE-TYPE = Selects the file type of Net-Storage files that will be restored.

FILE-TYPE = <u>*ANY</u>

The Net-Storage files are selected irrespective of the file type.

FILE-TYPE = *BS2000

Only Net-Storage files of the type BS2000 are selected.

FILE-TYPE = *NODE-FILE

Only Net-Storage files of the type node file are selected.

ORIGINAL-SUPPORT = *PRIVATE-DISK(...)

Restricts restoration to files originating from private disks.

VOLUMES = list-poss(150): <vsn 1..6>

Volume serial numbers of the private disks.

NEW-SUPPORT =

Serves to define the volumes to which the files are to be restored.

NEW-SUPPORT = <u>*STD</u>

The files from backup archives are restored to the volumes from which they originate. Files from other archive types are written to public volumes.

NEW-SUPPORT = *PUBLIC-DISK(...)

The files are to be restored to public volumes (pubset or assigned Net-Storage).

STORAGE-TYPE =

Selects the storage type for public volumes.

STORAGE-TYPE = <u>*STD</u>

The files are written back to shared volumes. The standard storage type set for the pubset concerned is selected (see the SHOW-PUBSET-ATTRIBUTES command).

STORAGE-TYPE = *PUBLIC-SPACE

The files are only written back to disks of the pubset concerned.

STORAGE-TYPE = *NET-STORAGE(...)

The files are only written back to the Net-Storage which is assigned to the pubset concerned.

VOLUME = <vsn 1..6>

Specifies the VSN of the Net-Storage volume to which the files are written back.

NEW-SUPPORT = *PRIVATE-DISK(...)

The files are to be restored to private disks. All disks must be of the same device type.

VOLUMES = list-poss(150): <vsn 1..6>

Volume serial numbers of the private disks.

DEVICE-TYPE = STDDISK / <device>

Device type of the private disks. The default setting STDDISK selects the default device type. Only device types known in the system are accepted. In interactive mode, DEVICE-TYPE=? calls up a list of the available device types.

NEW-SUPPORT = *SYSTEM-MANAGED-PUBSET(...)

The files are written back to an SM pubset (pubset or assigned Net-Storage).

STORAGE-CLASS =

Determines the storage class with which the files are written back.

STORAGE-CLASS = <u>*ORIGINAL</u>

Files backed up from SM pubsets are written back with their original storage class. Files backed up from SF pubsets are written back without a storage class.

STORAGE-CLASS = *STD

The files are written back with the storage class that is the default for users (with the same rules that the DMS uses for /CREATE-FILE STORAGE-CLASS=*STD).

STORAGE-CLASS = *NONE(...)

The files are written back without a storage class.

VOLUME-SET-ID =

In an SM pubset environment, the volume set can be specified to which the files are to be written back.

VOLUME-SET-ID = <u>*BEST-VOLUME-SET</u>

The files to be restored are written back to the volume set that best matches their file attributes. The specification of the best volume set does not take S1 volume sets into account.

VOLUME-SET-ID = *ORIGINAL

This value is only allowed for users who have the privilege to carry out physical allocation and if the files are written back to the same SM pubset. The files are written back to the same volume set from which they originated.

VOLUME-SET-ID = <cat-id>

When working in an SM pubset environment, a user who has file allocation permission (see user attributes) can specify the catalog ID of a volume set in an SM pubset. The files on this volume set are selected for restoration.

STORAGE-TYPE =

Selects the storage type for shared volumes.

STORAGE-TYPE = <u>*STD</u>

The files are written back to shared volumes. The standard storage type set for the pubset concerned is selected (see the SHOW-PUBSET-ATTRIBUTES command).

STORAGE-TYPE = *PUBLIC-SPACE

The files are only written back to disks of the pubset concerned.

STORAGE-TYPE = *NET-STORAGE(...)

The files are only written back to the Net-Storage which is assigned to the pubset concerned.

VOLUME = <vsn 1..6>

Specifies the VSN of the Net-Storage volume to which the files are written back.

MIGRATED-FILES =

This operand is only available to the HSMS administrator.

Specifies the RESTORE procedure for migrated files. Migrated files are files that are saved as "migrated" in the backup archive.

Only the HSMS administrator has a choice of operand settings. Nonprivileged users may only specify *DATA-AND-CATALOG.

MIGRATED-FILES = <u>*DATA-AND-CATALOG</u>

The migrated files are restored to S0 together with their data. If the backup archive only contains the catalog entry (and possibly the ACL entry) for migrated files, then only the catalog entry (and the ACL entry) is restored. The data is then brought to S0 from the migration archive by performing a RECALL. If the migration archive does not contain the relevant data, the catalog entry (and any ACL entry) is deleted. The system then reports the file as being unable to be restored.

MIGRATED-FILES = *CATALOG-ONLY

Only the catalog entries (and any ACL entries) are restored for all migrated files. The catalog entries are modified so that they reference the latest appropriate data in the migration archive. If the migration archive does not contain any appropriate data for a file, the system indicates an error. The file's catalog entry (and any ACL entry) is not deleted.

NET-STORAGE-FILES = <u>*DATA-AND-CATALOG</u> / *CATALOG-ONLY

Specifies whether only the catalog entry or also the data should be restored for files on Net-Storage. The default is *DATA-AND-CATALOG, i.e. the data and catalog entry are restored.

This operand makes only sense in connection with Net-Storage files of the type BS2000. Net-Storage files of the type node file are always restored with data.

JV-NAMES =

Serves to specify the job variables to be restored. A job variable cannot be restored unless the pubset to which it is to be restored is available and the user ID involved has a JOIN entry on this pubset.

If job variables from more than one pubset are specified and are to be restored from a default system archive, then the same default system archive must be assigned to all these pubsets. Otherwise, the statement will be rejected. To prevent this you should only specify job variables from one pubset for each request.

All nonprivileged users can also restore job variables belonging to other user IDs if they are co-owners of these job variables.

JV-NAMES = <u>*NONE</u>

No job variables are to be restored.

JV-NAMES = *OWN

All job variables of the user's own ID residing on any imported pubset are to be restored. The selection is made from the directory.

JV-NAMES = *SELECTED

The path names of the job variables to be restored are taken from a list which is created in the same HSMS run with the HSMS statement SELECT-JV-NAMES.

JV-NAMES = *ALL

All job variables residing on any imported pubset are to be restored. The selection is made from the directory.

JV-NAMES = *FROM-FILE(...)

The path names of the job files to be restored are to be taken from a file. The nonprivileged caller must be owner or co-owner of this file. This list file must be a SAM file with variable-length records containing one path name per record. Only upper-case characters may be used.

LIST-FILE-NAME = <filename 1..54 without-gen-vers>

Path name of the list file.

JV-NAMES = *FROM-LIBRARY-ELEMENT(...)

The path names of the job variables which are to be restored are taken from a PLAM library element (type S). The library element consists of records of variable length and contains one path name per record. Only upper-case letters may be used.

LIBRARY = <filename 1..54 without-gen-vers>

Name of the PLAM library.

ELEMENT = <composed-name 1..64 with-under>

Name of the type-S element. The element of the highest existing version is used.

JV-NAMES = list-poss(20): <filename 1..80 without-gen-vers-with-wild> / <partial-filename 2..79 with-wild>

The path names of the job variables to be restored are specified directly. A list of up to 20 names may be specified.

The job variables can alternatively be selected using wildcards. The wildcards are replaced in accordance with the job variable names listed in the archive directory.

EXCEPT-JV-NAMES =

Serves to specify job variables that are to be excluded from restoration.

EXCEPT-JV-NAMES = <u>*NONE</u>

All job variables specified in the JV-NAMES operand are restored.

EXCEPT-JV-NAMES = *FROM-FILE(...)

The path names of the job variables to be excluded from restoration are to be taken from a file. The nonprivileged caller must be owner or co-owner of this file. This list file must be a SAM file with variable-length records containing one path name per record. Only upper-case characters may be used.

LIST-FILE-NAME = <filename 1..54 without-gen-vers>

Path name of the list file.

EXCEPT-JV-NAMES = *FROM-LIBRARY-ELEMENT(...)

The path names of the job variables which are not to be restored are taken from a PLAM library element (type S). The library element consists of records of variable length and contains one path name per record. Only upper-case letters may be used.

LIBRARY = <filename 1..54 without-gen-vers>

Name of the PLAM library.

ELEMENT = <composed-name 1..64 with-under>

Name of the type-S element. The element of the highest existing version is used.

EXCEPT-JV-NAMES = list-poss(20): <filename 1..80 without-vers-with-wild> / <partial-filename 2..79 with-wild>

The path names of the job variables to be excluded from restoration are specified directly. A list of up to 20 names may be specified. The first character of the job variable names must not be a hyphen.

The job variables can alternatively be selected using wildcards. The wildcards are replaced in accordance with the job variable names listed in the archive directory.

NEW-JV-NAMES = <u>*SAME</u> / *BY-RULE(...)

The job variables can be renamed before being restored.

The job variables can be renamed using NEW-JV-NAMES=*BY-RULE(...) before they are imported. The suboperands and options available are the same as for files (see NEW-FILE-NAMES=*BY-RULE(...), page 399).

RELEASE-UNUSED-SPACE = <u>*NO</u> / *YES

Determines whether or not unused storage space (difference between the last-page pointer and the file size) is to be released after file restoration.

FILE-CONVERSION =

Determines whether files whose PAM key format is different from that of the output volume are to be converted when restored. This operand is ignored for job variables.

If *STD or *CONV-FORMAT is specified, the PAMINT routine in \$TSOS.SYSLNK.PAMINT must be used.

Only *CONV-FORMAT may be specified for partially saved files.

If a converted file to be restored already exists, it is always reorganized and RELEASE-UNUSED-SPACE is ignored.

FILE-CONVERSION = <u>*STD</u>

During a restore run to an NK disk, files with a PAM key are converted by PAMINT according to the following rules:

- K-ISAM files to NK-ISAM files (BLOCK-CONTROL-INFO=*WITHIN-DATA-BLOCK)
- K-SAM-files to NK-SAM files (BLOCK-CONTROL-INFO=*WITHIN-DATA-BLOCK)
- K-UPAM files to NK-UPAM files (BLOCK-CONTROL-INFO=*NO)
 PAM files whose structure is known (load modules, libraries) are converted accordingly; if the structure of PAM files is unknown and conversion is possible, the PAM key information is lost. A message is displayed if the PAM key contained information.

FILE-CONVERSION = *NO

Files with a PAM key are not converted during a restore run to an NK disk, which means they are not restored.

FILE-CONVERSION = *CONV-FORMAT

During a restore run to an NK disk, files with a PAM key are converted by PAMINT to "CONV format". The restored file contains all PAM keys at the end of the file in separate blocks.

DATE-AND-PROTECTION =

This operand is only evaluated when restoring from long-term archives. In the event of restoration from backup archives the date and protection attributes are always transferred from the backed-up settings.

Specifies how the date and protection attributes are to be set for files and job variables which have been protected with GUARDS or BASIC-ACL during backup and which are to be assigned new catalog and user IDs.

DATE-AND-PROTECTION = <u>*STD-ATTRIBUTES</u>

The date and protection attributes are set to the defaults. These are as follows:

Date or protection attributes	Overwrite file on hard disk		
	YES	NO	
Password attributes setting	same as for save file	same as for save file	
USER-ACCESS setting	same as for hard disk	*OWNER-ONLY	
ACCESS setting	same as for hard disk	*WRITE	
BASIC-ACL, GUARDS settings	same as for hard disk	*OFF	
Setting for creation date, expiration date and date of last access	current date	current date	

DATE-AND-PROTECTION = *ORIGINAL-ATTRIBUTES

The data and protection attributes are adopted from the backed up settings.

REPLACE-FILES-AND-JV = <u>*NO</u> / *YES(...)

Determines whether already existing files and job variables are to be overwritten during file restoration. With REPLACE=*NO the names of the files and job variables which are not overwritten are only listed in the full report (REPORT=*FULL).

REPLACE-FILES-AND-JV = *YES(...)

Existing files and job variables are to be overwritten. In addition, the user can specify if and to what extent the file protection attributes, if any, are to be respected:

PROTECTION-RESPECTED = <u>*ALL</u>

Restricts overwriting to files and job variables that are not protected by a password, that permit write access, and whose retention period has expired.

PROTECTION-RESPECTED = *PASSWORDS

Restricts overwriting to files and job variables that are not protected by a password.

PROTECTION-RESPECTED = *NONE

This operand is only available to the HSMS administrator. All files and job variables are to be overwritten, irrespective of their protection attributes.

REORGANIZE-SPACE = <u>*YES</u> / *NO

Determines whether the existing files are to be erased before the restore operation, which implies file reorganization, or whether the file is to continue to occupy the same extents on the disk. The operand is evaluated with existing files only.

PASSWORDS = <u>*NONE</u> / *SECRET-PROMPT / list-poss(63): <c-string 1..4> / <x-string 1..8> / <integer -2147483648..2147483647>

If files or job variables to be restored are protected by a password or if the save file has a password, the passwords must be specified here. HSMS administrators do not need to specify a password.

If a directory file is used which is protected by passwords, all users must specify the read and write password.

The PASSWORDS operand has the following special characteristics:

- The password entered is not logged.
- The input field is automatically blanked out in an interactive dialog.
- In unguided dialog and foreground procedures, the entry *SECRET or ^ permits concealed input of the password.

ARCHIVE-NAME =

Defines the name of the archive in the specified environment from which the files and job variables are to be restored. If a shadow archive is to be used for the restore, the archive name must be specified explicitly.

Name of the archive from which the files and job variables are to be restored. If a default system archive is specified, it must already exist and, for restoration to more than one pubset, be unequivocally assigned to these pubsets.

If the archive directory is protected by a password, this password must be entered by means of the ADD-PASSWORD command prior to statement entry. This also applies to HSMS administrators.

So that the nonprivileged user can use the archive of another user, read access must exist for that archive (USER-ACCESS=*ALL-USERS and ACCESS=*READ) or you must have co-ownership of the archive directory.

ARCHIVE-NAME = <u>*SYSBACKUP</u>

The files are to be restored from the assigned default system backup archive in the specified environment.

ARCHIVE-NAME = *SYSARCHIVE

The files are to be restored from the assigned default long-term system archive.

ARCHIVE-NAME = *SYSMIGRATE

The files are to be restored from the specified environment and the assigned default system migration archive.

ARCHIVE-NAME = <filename 1..22 without-cat-gen-vers>

The files are to be restored from the specified environment and specified archive.

SELECT-SAVE-VERSIONS =

Serves to define the save versions to be used for restoration.

Usually, the most recent version of each of the files specified via FILE-NAMES is selected from all the save versions specified for restoration, unless the user explicitly selects individual versions by means of DIALOG-FILE-SELECT.

SELECT-SAVE-VERSIONS = <u>*ALL</u>

All save versions are to be selected for the restore operation. The specified files and job variables are in each case restored from the most recent save version in which they are contained.

Explicit specification of FILE-NAMES=*ALL(*OWN) in conjunction with the default value SELECT-SAVE-VERSIONS=*ALL causes the most recent versions of all files (of the calling user) that were ever saved in the specified archive to be restored.

*ALL should therefore be specified after careful consideration only (e.g. in combination with the explicit specification of file names) so as to avoid accessing an unnecessarily large number of save versions and volumes.

SELECT-SAVE-VERSIONS = *LATEST(...)

Only the most recently created save version is to be used for the restore operation. When restoring from a backup archive, this means that of all the files specified only those will be restored which were actually saved or registered as "cataloged-not-saved" (CNS) during the last backup run.

DAY-INTERVAL = <u>*NO</u>

Only the latest save version created is considered for the restore.

DAY-INTERVAL = *YES

This operand is only available for backed up files.

If more than one save version was created on the same day, you can extend the term "latest save version" to a number of save versions which were created on the same day by specifying DAY-INTERVAL=*YES.

In this case the last save version to be created plus all save versions that were created on the same day as this one are considered for the restore. This is not possible, however, if the save version was created with the HSMS statement ARCHIVE-FILES.

CREATED-AFTER = <u>*EARLIEST-DATE</u>

Files which were marked as "cataloged-not-saved" (CNS) during the last backup are restored from the most recently created save version - irrespective of its creation date.

CREATED-AFTER = <date with-compl>

Files which were marked as "cataloged-not-saved" (CNS) during the last backup are only restored if they were saved in a save version that was created on or after the specified date.

CREATED-AFTER = <integer -99999..0 days>

Serves to restrict the selection to save versions which were created on or after the specified relative date.

SELECT-SAVE-VERSIONS = *BY-ATTRIBUTES(...)

Serves to select the save version to be used for restoration using its attributes as the selection criterion.

SAVE-VERSION-NAME = <u>*ANY</u> / <name 1..8>

Selects the save version to be used for restoration via the name assigned to it at creation.

The option of selecting save versions that were created by other users is restricted to the HSMS administrator.

Unless otherwise specified, the save versions are selected for restoration irrespective of their names.

SAVE-VERSION-DATE =

Selects the save version to be used for restoration via its creation date. In combination with explicit specification of a save version name this operand restricts the selection of save versions to those with both the specified name and the creation date.

SAVE-VERSION-DATE = *LATEST

Only the most recently created save version in the archive is to be used for the restore operation. In conjunction with SAVE-VERSION-NAME=*ANY, this specification is equivalent to SELECT-SAVE-VERSIONS=*LATEST.

SAVE-VERSION-DATE = <date with-compl>(...)

Selects the last save version created on or before the specified date for restoration.

TIME = 23:59:59 / <time>

Selects the last save version created at or before the specified date and time for restoration.

SAVE-VERSION-DATE = *INTERVAL(...)

Serves to select the save versions using a time interval as the selection criterion. The interval includes all save versions created between CREATED-AFTER and CREATED-BEFORE.

Unless otherwise specified, all save versions, starting with the one created first (*EARLIEST-DATE) up to the one created last (*LATEST-DATE), are selected. In conjunction with SAVE-VERSION-NAME=*ANY, this specification is equivalent to SELECT-SAVE-VERSIONS=*ALL and, like SELECT-SAVE-VERSIONS=*ALL, should be used only after careful consideration.

CREATED-BEFORE = <u>*LATEST-DATE</u>

The save versions are to be selected irrespective of whether they were created before a specific date. A more exact specification is possible using the time field.

CREATED-BEFORE = <date with-compl>(...) / **<integer -99999..0** *days***>(...)** Restricts selection to save versions created on or before the specified date. The date is specified either in absolute terms or relative to the current date. A more exact specification is possible using the time field.

TIME = 23:59:59 / <time>

The time in the format hh:mm:ss.

CREATED-AFTER = <u>*EARLIEST-DATE</u>

The save versions are to be selected irrespective of whether they were created after a specific date.

CREATED-AFTER = <date with-compl>

Restricts selection to save versions created on or after the specified date.

CREATED-AFTER = <integer -99999..0 days>

Restricts selection to save versions created on or after the specified relative date.

SAVE-VERSION-DATE = *BY-ORIGINAL-DATE(...)

Only for save versions of a migration or long-term archive.

You can select a save version of a migration or long-term archive via its creation date (see "Copying save files" in the manual "HSMS Volume 1" [1]). The save version with the highest original creation date in the specified time period is determined. If multiple save versions have the same creation date the save version created last is selected.

CREATED-BEFORE = <u>*LATEST-DATE</u>

The original creation date of the backup versions considered for selection has no upper limit.

CREATED-BEFORE = <date with-compl>(...) / <integer -99999..0 days> (...)

The original creation date of the backup versions considered for selection has an upper limit which is defined by the date specified. The date is specified either in absolute terms or relative to the current date. An additional time specification defines the selection more precisely:

TIME = 23:59:59 / <time>

Time in the format hh:mm:ss.

CREATED-AFTER = <u>*EARLIEST-DATE</u>

The original creation date of the backup versions considered for selection has no lower limit.

CREATED-AFTER = <date with-compl> / <integer -99999..0 days>

The original creation date of the backup versions considered for selection has a lower limit which is defined by the current date specified in absolute or relative terms.

CREATED-AFTER = *SAME-AS-BEFORE

Only the backup version whose original creation date matches the date specified in the CREATED-BEFORE operand is selected.

DEVICE-TYPE = <u>*STD</u> / <device>

Device type of the volume containing the save version. This operand need not be specified unless the save version was created in an ARCHIVE version < V2.6B. In later ARCHIVE versions, the device type used for saving is taken from the directory file and any differing specification is ignored.

Only device types known in the system are accepted. In interactive mode, DEVICE-TYPE=? calls up a list of the available device types.

Unless otherwise specified, the preset value from the archive definition applies.

Note

When tape volumes are copied "offline" from an old device type to a new one with the same VSN without adjusting the directory, an optional REP can be used to ensure that the device type specified explicitly has priority over the device type specified in the directory file and consequently that a device type which differs from the directory file is accepted.

DIALOG-FILE-SELECT =

Defines whether the user wishes to conduct a dialog in order to select individual files from the set of files selected for restoration by means of FILE-NAMES and other operands. This option enables the user to check whether the specified save versions do in fact contain the specified files, thereby enabling him to forestall errors before the request is processed asynchronously.

The operand is evaluated in interactive mode only, for batch tasks it is ignored.

DIALOG-FILE-SELECT = <u>*NO</u>

The specified set of files is not to be further reduced.

DIALOG-FILE-SELECT = *YES(...)

The specified set of files is to be output in a screen mask. The user can then mark individual files from the set displayed, thereby selecting them for or excluding them from restoration.

Details on the content of the screen mask are provided in the section "Dialog selection when restoring files" on page 418.

SHOW-FILE-VERSIONS =

Determines the number of save versions of a file to be displayed on the screen.

SHOW-FILE-VERSIONS = <u>*LATEST</u>

Only the most recent save version of each of the specified files is to be displayed on the screen.

SHOW-FILE-VERSIONS = *DIFFERENT

Only those save versions of a file are to be displayed which were produced after the file had in fact been modified (compared to the previous save run), i.e. which have a different version number or CFID (coded file ID).

SHOW-FILE-VERSIONS = *ALL

All save versions of a file are to be displayed.

DIALOG-JV-SELECT =

Determines whether the set of job variables selected for restoration by JV-NAMES and other operands, is to be further restricted in the dialog.

This means that the user can check whether the job variables he specified really are listed in the save versions he specified, before the request is processed asynchronously and possible errors occur.

The operand is only evaluated in the dialog. For batch requests, it is ignored.

DIALOG-JV-SELECT = <u>*NO</u>

The selected set of job variables is not restricted.

DIALOG-JV-SELECT = *YES(...)

The selected set of job variables is output in a screen mask. The user can then mark individual job variables from the set displayed, thereby selecting them for or excluding them from selection.

Details on the content of the screen mask are provided in the section "Dialog selection when restoring job variables" on page 419.

SHOW-JV-VERSIONS =

Defines how much of various save versions of a job variable are to be output to the screen.

SHOW-JV-VERSIONS = <u>*LATEST</u>

The job variables are output only from the latest save versions that they contain.

SHOW-JV-VERSIONS = *ALL

All save versions of a job variable are output.

OPERATION-CONTROL =

Enables the user to define a number of parameters which are relevant for the execution of the restore run.

OPERATION-CONTROL = <u>*STD</u>

The default values of the operands described below apply.

OPERATION-CONTROL = *PARAMETERS(...)

The operands controlling the restore run can be modified as follows:

REQUEST-NAME = <u>*STD</u> / <name 1..8>

Request name that can be used in the HSMS request management statements (DELETE-REQUESTS, RESTART-REQUESTS and SHOW-REQUESTS) to refer to this request. The name is extended internally by a prefix derived from the user ID (or SYSHSMS for the HSMS administrator) and a suffix in the form of a time stamp. Unless otherwise specified, the request name is formed by the short code "RSF#" and the TSN of the calling user task yyyy as follows: RSF#yyyy.

REQUEST-DESCRIPTOR = <u>*NONE</u> / <text 1..60>

It is possible to enter any text that describes the request in more detail. This text is displayed at the operator console when the request is started. The text can be output using the HSMS statement SHOW-REQUESTS.

EXPRESS-REQUEST = <u>*NO</u> / *YES

This operand is only available to the HSMS administrator. Determines whether tape access is to take place during the sessions defined for express requests.

CONTROL-JV = <u>*NONE</u> / <filename 1..54 without-gen-vers>

Specifies the name of a job variable that HSMS supplies with various values corresponding to important actions performed by HSMS/ARCHIVE. The nonprivileged caller must be owner or co-owner of this job variable. The user issuing the request can query the job variable to obtain an overview of the current processing status. How to use the job variable is described in detail in the "HSMS Vol. 1" manual [1] in the section "Job variable for request monitoring".

WAIT-FOR-COMPLETION = <u>*NO</u> / *YES

Specifies whether the user wishes to wait until processing of his or her request has been completed (synchronous processing) or whether control is to be returned to the user after the validity of the HSMS statement has been checked (asynchronous processing). The maximum wait times for batch tasks and interactive tasks are different and are determined by preset global HSMS parameters.

Interactive tasks are permitted to carry out synchronous HSMS statement processing during tape sessions only.

PARALLEL-RUNS = <u>*STD</u> / <integer 1..16>

This operand is only significant if you are working at storage level S2. It specifies the number of save tasks (ARCHIVE subtasks) running in parallel.

There must be two tape devices available for each task.

Unless otherwise specified, the preset value from the archive definition applies.

For further information on parallel processing, see the "HSMS Vol. 1" manual [1].

WRITE-CHECKPOINTS = <u>*STD</u> / *YES / *NO

This operand is only available to the HSMS administrator.

Defines whether any checkpoints are to be written to the ARCHIVE checkpoint file during processing; these checkpoints permit a request to be restarted following an interrupt (INTERRUPTED state).

Unless otherwise specified, the preset value from the archive definition applies.

OPERATOR-INTERACTION = <u>*STD</u> / *NOT-ALLOWED / *ALLOWED

This operand is only available to the HSMS administrator.

Determines whether messages requiring an operator response are to be output at the console (*ALLOWED) or not (*NOT-ALLOWED). If *NOT-ALLOWED applies, HSMS performs default handling (see the description of the PARAM statement in the "ARCHIVE" manual [2]).

Unless otherwise specified, the default value from the archive definition applies.

TAPE-CONTROL =

This operand is only available to the HSMS administrator. Defines the parameters which are relevant for restoring files from tape.

TAPE-CONTROL = <u>*STD</u>

The preset values from the definition of the archive from which the files are to be restored apply.

TAPE-CONTROL = *PARAMETERS(...)

The operands relevant to restoring from tape can be modified as follows:

UNLOAD-TAPE = <u>*STD</u> / *YES / *NO

Specifies whether or not tapes are to be unloaded after processing. The preset value from the archive definition applies by default.

It is possible that HSMS will ignore the value of this operand to avoid irrational processing of tapes, for example, to avoid unloading a tape several times while rewinding it.

PERFORMANCE-ANALYSIS =

Specifies whether a statistics file is to be produced for each ARCHIVE subtask. ARCHIVE writes a new line to this statistics file:

- when it opens a save file ARCHIVE.SAVE.FILE.
- when it closes this save file.
- whenever it begins saving or restoring a new file.
- every 2 seconds while it is saving/restoring.

This gives a detailed overview of the ARCHIVE activities taking place during the save and restore operations.

PERFORMANCE-ANALYSIS = <u>*NO</u>

No statistics file is to be produced.

PERFORMANCE-ANALYSIS = *YES(...)

A statistics file is to be produced for each ARCHIVE subtask.

SEPARATOR = <u>;</u> / <c-string 1..1>

Character that is inserted between the different fields in the statistics files. This enables programs such as EXCEL or LOTUS to differentiate the different fields. The default value is ";". This corresponds to the EXCEL default setting.

REPORT =

Serves to define whether a report is to be output for this restore request and to determine the scope of this report.

REPORT = <u>*SUMMARY</u>

A summary of the results of the restore request, including any error messages, is to be output.

REPORT = *RESTORED-FILES

A report is to be output, including a list of all files actually restored.

REPORT = *FULL

A report is to be output, including a list of all files which should have been restored but were not due to certain reasons.

REPORT = *NONE

No report is to be output.

OUTPUT =

Specifies where the report is to be output.

OUTPUT = <u>*PRINTER</u>

The report for this restore request is to be printed.

OUTPUT = *MAIL

The report for this restore request is sent as an email attachment to the address which is entered in the caller's user entry. If it is not possible to send the report by email, it is printed out.

OUTPUT = *LIBRARY-ELEMENT(...)

The report for this restore request is edited and output to the specified PLAM library element (type P). If this is not possible, the report is printed out.

LIBRARY = <filename 1..54 without-gen-vers>

Name of the PLAM library.

ELEMENT = <composed-name 1..64 with-under>

Name of the element. A type P element is created with a version which contains the user ID plus the date and time.

OUTPUT = <filename 1..54 without-gen-vers>

The report for this restore request is to be edited and written to the specified file. If the file already exists, the following applies:

- if it is a non-empty SAM file, it is continued
- if not, the report is printed.

For nonprivileged callers the report files must be under the user's own user ID. If not, co-ownership is a prerequisite.

Dialog selection when restoring files

//RESTORE-FILES ...,DIALOG-FILE-SELECT=*YES,...

RESTORE-FILES : DIALOG-FILE-SELECT	SHOW-FILE-VERSIONS = @@@@@@@@@@ #FILES = @@@@@@@@@@
ENVIRONMENT = @@@@@@@@ SV-NAME = @@@@@@@@	ARCHIVE-NAME = @@@@@@@@@@@@@@@@@@@@@@@@@@@@@@@@@@@
M FILE-NAME @@@@@@@@@@@@@@@@@@@@@@@@@@@@@@@@@@@@	

Key:

Column Values	Meaning	
Μ	Mark column (mark character = file is selected, blank = file is not selected)	
FILE-NAME	Path name of the file	
VERS	Version of the file at the time it was saved	
S-DATE	Date of the backup of this file	
S-Time	Time of the backup of this file in the format hhmmss	
SYS Y N	Indicates whether a file with this name already exists: A file with this name already exists in the system No file with this name exists in the system	

Note

With files which were saved as CNS in the incremental backup but can no longer be restored because the full backup is missing, the character string "MISSING FULL" is output instead of the values for *S*-*Date* and *S*-*Time*.

Dialog selection when restoring job variables

//RESTORE-FILES ...,DIALOG-JV-SELECT=*YES,...

RESTORE-FILES : DIALOG-JV-SELECT	SHOW-JV-VERSIONS = @@@@@@@@@@@@@@@@@@@@@@@@@@@@@@@@@@@
ENVIRONMENT = @@@@@@@@@ SV-NAME = @@@@@@@@@	ARCHIVE-NAME = @@@@@@@@@@@@@@@@@@@@@@@@@@@@@@@@@@@
M JV-NAME @@@@@@@@@@@@@@@@@@@@@@@@@@@@@@@@@@@@	0 0
	STRING') MARK: (A: ALL, N: NONE)

Key:

Column Values	Meaning
М	Mark column (mark character = job variable is selected, blank = job variable is not selected)
JV-NAME	Path name of the job variable
VERS	Version of the job variable at the time it was saved
S-DATE	Date of the last full backup of this job variable
S-Time	Time of the last full backup of this file in the format hhmmss
SYS Y N	Indicates whether a job variable with this name already exists: A job variable with this name already exists in the system No job variable with this name exists in the system

The procedure for selecting files is described in Volume 1 of the "HSMS" manual [1].

Examples

A nonprivileged user restores an inadvertently deleted file using HSMS default values; the TSN is 2345

//RESTORE-FILES FILE-NAMES=file.1

- The file FILE.1 under the user's ID and the default catalog ID is restored from the default system backup archive (*SYSBACKUP).
- The file FILE.1 is restored to the volume (public volume or private disk) from which it
 was backed up, retaining its original name.
- All save versions are searched for the file, but the file is restored only from the most recent save version in which it is contained. In other words: the current state of the file is restored.
- The request is given the name RSF#2345.
- The request is processed asynchronously.
- A summary report is printed.

The HSMS administrator restores a previously edited archived file from the long-term system archive, using a prefix for another user ID; his TSN is 1EWW

//RESTORE-FILES FILE-NAMES=\$test1.file.2, -

- // NEW-FILE-NAMES=*BY-RULE(NEW-USER-ID=test2,PREFIX=arch), -
- // ARCHIVE-NAME=*SYSARCHIVE
- The file \$TEST1.FILE.2 is restored from the default long-term system archive.
- The file is renamed as \$TEST2.ARCH.FILE.2 and restored under the default catalog ID for TEST2.
- The request is given the name RSF#1EWW.
- The request is processed asynchronously.
- A summary report is printed.

RESTORE-LIBRARY-ELEMENTS Restore elements from library file

This statement restores PLAM elements from an HSMS archive. Element-by-element restoration of PLAM elements requires that when the library file was saved the element structure should also have been saved (with specification SAVE-PLAM-INFO=*YES). This is possible for backups and long-term backups.

The element names of a library stored with element structure are only maintained in the save file, not in the archive's save directory.

When no element is specified (or ELEMENTS=*LIST-ALL-TO-REPORT is specified explicitly) the statement lists all elements of the save versions selected with their name, version and type for the specified library in the report.

All elements that are to be restored must be specified explicitly with name, version and type. The elements can be renamed. By default the restored elements are written back to the original library. The elements can also be restored to another library. In any case the library must be present and obey the normal DMS rules for access and co-ownership.

You can specify individual save versions from which the elements are to be restored. All elements specified are restored from the same status of the saved library which is specified in this way. If certain elements were not contained in this save status of the library, you must retry with different save versions.

The restart function is not supported for RESTORE-LIBRARY-ELEMENTS requests.

This statement has a different format for nonprivileged users and HSMS administrators. Privileged operands or operand values are highlighted in gray.

Format

Г

RESTORE-LIBRARY-ELEMENTS	Alias: RLE
ENVIRONMENT = <u>*STD</u> / *SINGLE-FEATURE / *SYSTEM-MANAGED()	
* SYS TEM -MAN AGED()	
CATALOG-ID = <cat-id></cat-id>	
,LIBRARY = <filename 154="" without-vers="" without-wild=""></filename>	
,TARGET-LIBRARY = *SAME / <filename 154="" without-vers="" without-wild=""></filename>	
,ELEMENTS = *LIST-ALL-TO-REPORT / list-poss(50): *ELEMENT()	
*ELEMENT()	
ELEMENT = <composed-name 164="" with-underscore="" with-wild(132)=""></composed-name>	
VERSION = <u>*HIGHEST-EXISTING</u> / *ALL / *UPPER-LIMIT /	
<composed-name 124="" td="" with-underscore="" with-wild(52)<=""><td></td></composed-name>	
, TYPE = <alphanum-name 18="" with-wild(20)=""></alphanum-name>	
,NEW-ELEMENT-NAMES = <u>*SAME</u> / *BY-RULE()	
*BY-RULE()	
PREFIX = <u>*NONE</u> / <filename 18="" without-cat-user-gen-vers=""></filename>	
, SUFFIX = <u>*NONE</u> / < composed-name 18>	
, REPL ACE -ELEM ENTS = <u>*NO</u> / *YES	
,ARCHIVE-NAME = <u>*SYSBACKUP</u> / <filename 122="" without-cat-gen-vers=""></filename>	
, SELECT-SAVE-VERSIONS = <u>*ALL</u> / *LATEST() / *BY-ATTRIBUTES()	
*LATEST()	
DAY-INTERVAL = <u>*NO</u> / *YES	
,CREATED-AFTER = <u>*EARLIEST-DATE</u> / <date with-compl=""> / <integer -999990="" <i="">days></integer></date>	

(part 1 of 2)



(part 2 of 2)

ENVIRONMENT =

Defines the HSMS environment in which this HSMS statement is valid.

ENVIRONMENT = <u>*STD</u>

Meaning for privileged users: *STD is set to the value *SINGLE-FEATURE. *Meaning for nonprivileged users:* *STD is the environment that is associated with the user's default pubset (the default pubset is defined in the user catalog).

ENVIRONMENT = *SINGLE-FEATURE

The HSMS statement relates to an SF environment.

ENVIRONMENT = *SYSTEM-MANAGED(...)

The HSMS statement relates to the specified SM pubset environment.

CATALOG-ID = <cat-id>

Catalog ID of the SM pubset to which the HSMS statement applies.

LIBRARY = <filename 1..54 without-vers without-wild>

Name of the library containing the elements. The nonprivileged user must be owner or coowner of this library.

TARGET-LIBRARY =

Specifies which library the elements should be restored in.

TARGET-LIBRARY = <u>*SAME</u>

The elements will be restored in the original library.

TARGET-LIBRARY = <filename 1..54 without-vers without-wild>

The elements will be restored in a target library, with the name specified. The nonprivileged caller must be owner or co-owner of this library.

ELEMENTS =

Outputs for the specified library either only a list of the elements which are contained in the specified save versions or restores the elements specified explicitly here.

ELEMENTS = <u>*LIST-ALL-TO-REPORT</u>

For the specified library all elements of the selected save versions are output in the report with element name, version and type. Output always takes place with the setting REPORT=*FULL. Other specifications in the REPORT operand are ignored. The save files are read to obtain the element information from the save information (i.e. with tape processing here, too).

ELEMENTS = list-poss(50): *ELEMENT(...)

Determines the elements which are to be restored in the target library. An element is uniquely determined by element name, version and type (see the following operands). If several elements are to be restored, you can either use wildcards in the name parts or specify a maximum of 50 elements in a list. In the list all elements must be fully specified, in other words no wildcards may be used in the name parts.

ELEMENT = <composed-name 1..64 with-underscore with-wild(132)> Name of the element or elements.

VERSION = <u>*HIGHEST-EXISTING</u> / *ALL / *UPPER-LIMIT / <composed-name 1..24 with-underscore with wild(52)> Version of the element or elements

TYPE = <alphanum-name 1..8 with-wild(20)>

Type of the element or elements

NEW-ELEMENT-NAMES =

You can rename the library elements before restoring them to the library. The total length must not exceed 64 characters. The new element name is formed as follows: <prefix>.old-element-name.<suffix>

NEW-ELEMENT-NAMES = <u>*SAME</u>

The elements are restored under their original names.

NEW-ELEMENT-NAMES = *BY-RULE(...)

The elements are renamed on the basis of a uniform rule.

PREFIX = <u>*NONE</u> / <filename 1..8 without-cat-user-gen-vers>

You can add a prefix of at most 8 characters to the element name. The prefix is automatically separated from the file name by a period. You can only use characters that may also be used in element names.

SUFFIX = <u>*NONE</u> / <composed-name 1..8>

You can append a suffix of at most 8 characters to the element name. The suffix is automatically separated from the file name by a period. You can only use characters that may also be used in element names.

REPLACE-ELEMENTS =

Defines whether existing elements are overwritten on restore.

REPLACE-ELEMENTS = <u>*NO</u>

Existing elements are not overwritten on restore.

REPLACE-ELEMENTS = *YES

Existing elements are overwritten on restore.

ARCHIVE-NAME =

Defines the name of the archive in the specified environment from which the library elements are to be restored.

If the archive directory is protected by a password, this password must be entered by means of the ADD-PASSWORD command prior to statement entry. This also applies to HSMS administrators.

To use an archive belonging to another nonprivileged user, you must have read permission for the archive in question (USER-ACCESS=*ALL-USERS and ACCESS=*READ) or coownership of the archive directory.

ARCHIVE-NAME = <u>*SYSBACKUP</u>

The elements are to be restored from the assigned default system backup archive in the specified environment.

ARCHIVE-NAME = <filename 1..22 without-cat-gen-vers>

The elements are to be restored from the specified environment and specified archive.

SELECT-SAVE-VERSIONS =

Serves to define the save versions to be used for restoration. In each case, the last version of the library specified with LIBRARY-NAME is restored from the specified save version

SELECT-SAVE-VERSIONS = <u>*ALL</u>

All save versions are used for the restore operation. The specified library is always retrieved from the last save version in which it is present.

SELECT-SAVE-VERSIONS = *LATEST(...)

Only the last save version to be created is used for the restore operation.

DAY-INTERVAL = <u>*NO</u>

Only the latest save version created is considered for the restore.

DAY-INTERVAL = *YES

If more than one save version was created on the same day, you can extend the term "latest save version" to a number of save versions which were created on the same day by specifying DAY-INTERVAL=*YES.

In this case the last save version to be created plus all save versions that were created on the same day as this one are considered for the restore.

CREATED-AFTER = <u>*EARLIEST-DATE</u>

In the case of libraries which were marked as "cataloged-not-saved" (CNS) during the last backup, the elements are restored from the most recently created save version – irrespective of its creation date.

CREATED-AFTER = <date with-compl>

In the case of libraries which were marked as "cataloged-not-saved" (CNS) during the last backup, the elements are only restored if they were saved in a save version that was created on or after the specified date.

CREATED-AFTER = <integer -99999..0 days>

Serves to restrict the selection to save versions which were created on or after the specified relative date.

SELECT-SAVE-VERSIONS = *BY-ATTRIBUTES(...)

Serves to select the save version to be used for restoration using its attributes as the selection criterion.

SAVE-VERSION-NAME = <u>*ANY</u> / <name 1..8>

Selects the save version to be used for restoration via the name assigned to it at creation.

The option of selecting save versions that were created by other users is restricted to the HSMS administrator.

Unless otherwise specified, the save versions are selected for restoration irrespective of their names.

SAVE-VERSION-DATE =

Selects the save version to be used for restoration via its creation date.

If you have specified a save version via its name then only save versions with this name are selected if you specify the creation date.

SAVE-VERSION-DATE = <u>*LATEST</u>

Only the most recently created save version in the archive is to be used for the restore operation. In conjunction with SAVE-VERSION-NAME=*ANY, this specification is equivalent to SELECT-SAVE-VERSIONS=*LATEST.

SAVE-VERSION-DATE = *INTERVAL(...)

Serves to select the save versions using a time interval as the selection criterion. The interval includes all save versions created between CREATED-AFTER and CREATED-BEFORE.

Unless otherwise specified, all save versions, starting with the one created first (*EARLIEST-DATE) up to the one created last (*LATEST-DATE), are selected. In conjunction with SAVE-VERSION-NAME=*ANY, this specification is equivalent to SELECT-SAVE-VERSIONS=*ALL and, like SELECT-SAVE-VERSIONS=*ALL, should be used only after careful consideration.

CREATED-BEFORE = <u>*LATEST-DATE</u>

The save versions are to be selected irrespective of whether they were created before a specific date. An additional time field allows you to make more accurate specifications.

CREATED-BEFORE = <date with-compl>(...)

Restricts selection to save versions created on or before the specified date.

TIME = 23:59:59 / <time>

Time, in the form of hh:mm:ss

CREATED-BEFORE = <integer -99999..0 days>(...)

Restricts selection to save versions created on or before the specified relative date.

TIME = 23:59:59 / <time>

Time, in the form of hh:mm:ss

CREATED-AFTER = <u>*EARLIEST-DATE</u>

The save versions are to be selected irrespective of whether they were created after a specific date.

CREATED-AFTER = <date with-compl>

Restricts selection to save versions created on or after the specified date.

CREATED-AFTER = <integer -99999..0 days>

Restricts selection to save versions created on or after the specified relative date.

SAVE-VERSION-DATE = <date with-compl>

Selects the last save version created on or before the specified date for restoration.

TIME = 23:59:59 / <time>

Selects the last save version created at or before the specified date and time for restoration.

OPERATION-CONTROL =

Enables the user to define a number of parameters which are relevant for the execution of the restore run.

OPERATION-CONTROL = <u>*STD</u>

The default values of the operands described below apply.

OPERATION-CONTROL = *PARAMETERS(...)

The operands controlling the restore run can be modified as follows:

REQUEST-NAME = <u>*STD</u> / <name 1..8>

Request name that can be used in the HSMS request management statements (DELETE-REQUESTS, RESTART-REQUESTS and SHOW-REQUESTS) to refer to this request. The name is extended internally by a prefix derived from the user ID (or SYSHSMS for the HSMS administrator) and a suffix in the form of a time stamp. Unless otherwise specified, the request name is formed by the short code "RSF#" and the TSN of the calling user task yyyy as follows: RSF#yyyy.

REQUEST-DESCRIPTOR = <u>*NONE</u> / <text 1..60>

It is possible to enter any text that describes the request in more detail. This text is displayed at the operator console when the request is started. The text can be output using the HSMS statement SHOW-REQUESTS.

EXPRESS-REQUEST = <u>*NO</u> / *YES

This operand is only available to the HSMS administrator. Determines whether tape access is to take place during the sessions defined for express requests.

CONTROL-JV = <u>*NONE</u> / <filename 1..54 without-gen-vers>

Specifies the name of a job variable that HSMS supplies with various values corresponding to important actions performed by HSMS/ARCHIVE.

The nonprivileged caller must be owner or co-owner of this job variable. The user issuing the request can query the job variable to obtain an overview of the current processing status. How to use the job variable is described in detail in the "HSMS Vol. 1" manual [1] in the section "Job variable for request monitoring".

WAIT-FOR-COMPLETION = <u>*NO</u> / *YES

Specifies whether the user wishes to wait until processing of his or her request has been completed (synchronous processing) or whether control is to be returned to the user after the validity of the HSMS statement has been checked (asynchronous processing). The maximum wait times for batch tasks and interactive tasks are different and are determined by preset global HSMS parameters.

Interactive tasks are permitted to carry out synchronous HSMS statement processing during tape sessions only.

OPERATOR-INTERACTION = <u>*STD</u> / *NOT-ALLOWED / *ALLOWED

This operand is only available to the HSMS administrator.

Determines whether messages requiring an operator response are to be output at the console (*ALLOWED) or not (*NOT-ALLOWED). If *NOT-ALLOWED applies, HSMS performs default handling (see the description of the PARAM statement in the "ARCHIVE" manual [2]).

Unless otherwise specified, the default value from the archive definition applies.

TAPE-CONTROL =

This operand is only available to the HSMS administrator. You can define parameters which are relevant for restoring elements from tape.

TAPE-CONTROL = <u>*STD</u>

The preset values from the definition of the archive from which the elements are to be restored apply.

TAPE-CONTROL = *PARAMETERS(...)

The operands relevant to reading from tape can be modified as follows:

UNLOAD-TAPE = <u>*STD</u> / *YES / *NO

Specifies whether or not tapes are to be unloaded after processing. The preset value from the archive definition applies by default.

It is possible that HSMS will ignore the value of this operand to avoid irrational processing of tapes, for example, to avoid unloading a tape several times while rewinding it.

PERFORMANCE-ANALYSIS =

Specifies whether a statistics file is to be produced for each ARCHIVE subtask. ARCHIVE writes a new line to this statistics file:

- when it opens a save file ARCHIVE.SAVE.FILE.
- when it closes this save file.
- whenever it begins saving or restoring a new file.
- every 2 seconds while it is saving/restoring.

This gives a detailed overview of the ARCHIVE activities taking place during the save and restore operations.

PERFORMANCE-ANALYSIS = <u>*NO</u>

No statistics file is to be produced.

PERFORMANCE-ANALYSIS = *YES(...)

A statistics file is to be produced for each ARCHIVE subtask.

SEPARATOR = ; / <c-string 1..1>

Character that is inserted between the different fields in the statistics files. This enables programs such as EXCEL or LOTUS to differentiate the different fields. The default value is ";". This corresponds to the EXCEL default setting.

REPORT =

Serves to define whether a report is to be output for this restore request and to determine the scope of this report.

REPORT = <u>*SUMMARY</u>

A summary of the results of the restore request, including any error messages, is to be output.

Note

Output always takes place with the setting REPORT=*FULL for ELEMENTS=*LIST-ALL-TO-REPORT. Any other specifications are ignored.

REPORT = *LIBRARY-ONLY

A summary of the result is to be output, including all the information about the library and any error messages.

REPORT = *RESTORED-ELEMENTS

A full report is to be output, including, in addition to the library information, a list of all elements actually restored.

REPORT = *FULL

A full report is to be output, including the library information, a list of the elements actually restored and a list of the elements which, for particular reasons, were not restored.

REPORT = *NONE

No report is to be output.

OUTPUT =

Specifies where the report is to be output.

OUTPUT = <u>*PRINTER</u>

The report for this restore request is to be printed.

OUTPUT = *MAIL

The report for this restore request is sent as an email attachment to the address which is entered in the caller's user entry. If it is not possible to send the report by email, it is printed out.

OUTPUT = *LIBRARY-ELEMENT(...)

The report for this restore request is edited and output to the specified PLAM library element (type P). If this is not possible, the report is printed out.

LIBRARY = <filename 1..54 without-gen-vers>

Name of the PLAM library.

ELEMENT = <composed-name 1..64 with-under>

Name of the element. A type P element is created with a version which contains the user ID plus the date and time.

OUTPUT = <filename 1..54 without-gen-vers>

The report for this restore request is to be edited and written to the specified file. If the file already exists, the following applies:

- if it is a non-empty SAM file, it is continued
- if not, the report is printed.

For nonprivileged callers the report files must be under the user's own user ID. If not, co-ownership is a prerequisite.

RESTORE-NODE-FILES Restore node files


This statement is used for restoring node files from a node backup or long-term archive to the processing level. The node files that have been saved from a BS2000-UFS (POSIX) or node S0 can be renamed, reorganized and written to different node S0s during restoration. It is possible to specify individual save files and save versions from which the node files are to be restored.

This statement has different formats for nonprivileged users and HSMS administrators. Privileged operands or operand values are highlighted in gray.

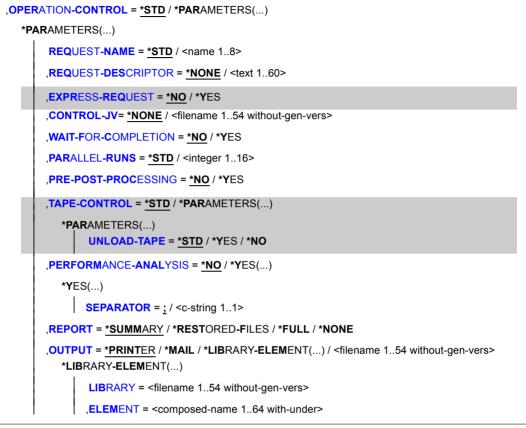
Format

RESTORE-NODE-FILES Alias: RN
PATH-NAMES = *OWN / *ALL / *SELECTED / *FROM-FILE() / *FROM-LIBRARY-ELEMENT() / *PATH-NAME()
*FROM-FILE() LIST-FILE-NAME = <filename 154="" without-gen-vers=""></filename>
*FROM-LIBRARY-ELEMENT() LIBRARY = <filename 154="" without-gen-vers=""></filename>
,ELEMENT = <composed-name 164="" with-under=""></composed-name>
*PATH-NAME() PATH = <posix-pathname 11023="" with-wild=""></posix-pathname>
,NODE-ID = <u>*BS2000-UFS</u> / *ALL / <posix-filename 148="" with-wild=""></posix-filename>
,EXCEPT-PATH-NAMES = *NONE / *FROM-FILE() / *FROM-LIBRARY-ELEMENT() / *PATH-NAME(
*FROM-FILE() LIST-FILE-NAME = <filename 154="" without-gen-vers=""></filename>
*FROM-LIBRARY-ELEMENT() LIBRARY = <filename 154="" without-gen-vers=""></filename>
,ELEMENT = <composed-name 164="" with-under=""></composed-name>
*PATH-NAME() PATH = <pre>posix-pathname 11023 with-wild></pre>
,NODE-ID = *BS2000-UFS / *ALL / <posix-filename 148="" with-wild=""></posix-filename>
*SYSTEM-MANAGED()
SELECTION-BOUNDARY = *SPECIFIED-PATHS / *ALL-FILE-SYSTEMS
,NEW-PATH-NAMES = *SAME / *BY-RULE()
*BY-RULE() NEW-NODE-ID = <u>*SAME</u> / *BS2000-UFS / <posix-filename 148="" without-wild=""></posix-filename>
, <mark>CHANGE-PATH = <u>*SAME</u> / *PAR</mark> AMETERS() * PAR AMETERS()
OLD-PATH = <u>*NONE</u> / <posix-pathname 11022="" without-wild=""> ,NEW-PATH = <u>*NONE</u> / <posix-pathname 11022="" without-wild=""></posix-pathname></posix-pathname>
, PREFIX = <u>*NONE</u> / <posix-filename 1254="" without-wild=""></posix-filename>
<pre>,SUFFIX = *NONE / <posix-filename 1254="" without-wild=""></posix-filename></pre>

(part 1 of 3)



(part 2 of 3)



```
(part 3 of 3)
```

PATH-NAMES =

Serves to specify the path names of the node files to be restored to the BS2000-UFS or node S0. Specification of this operand is mandatory.

The node S0 to which a node file is to be restored must be available for the restoration to be successful.

If node files from more than one node S0 are specified and are to be restored from a default system archive, then the same default system archive must be assigned to all these node S0s. Otherwise, the HSMS statement will be rejected. To prevent this you should only specify files from one node S0 for each restore request.

The option of restoring the node files of other users or node files of remote node S0s is restricted to the HSMS administrator.

More information about path names can be found in the "HSMS Vol. 1" manual [1].

PATH-NAMES = *OWN

*OWN is equivalent to " / " (root), subject to the restriction that the user must be the owner of all the node files.

Meaning for the HSMS administrator:

The system restores all node files and directories belonging to the user ID root which reside on the central BS2000-UFS.

Meaning for nonprivileged users:

The system restores all node files and directories belonging to the user which reside on the central BS2000-UFS.

The selection is made from the directory.

PATH-NAMES = *ALL

Meaning for the HSMS administrator:

The system is to restore all node files that reside at save time on the central BS2000-UFS and on a remote node S0 which is currently under HSMS control in the specified environment.

The selection is made from the directory file for node files.

Meaning for the nonprivileged user:

The system is to restore all node files that reside on the central BS2000-UFS in the specified environment and which meet the following conditions:

- If the node files are to be restored from a long-term archive, the nonprivileged user must have read access to the files.
- If the node files are to be restored from a backup archive, the nonprivileged user must be the owner of the files.

Node files belonging other users are restored from a long-term archive only if they no longer exist at the destination. This selection is made from the directory file for node files in the specified environment.

*ALL is equivalent to " / " (root), subject to the restrictions listed above.

PATH-NAMES = *SELECTED

The path names of the node files to be restored are to be taken from a list that was compiled within the same HSMS run by means of the HSMS statement SELECT-NODE-FILES.

PATH-NAMES = *FROM-FILE(...)

The path names of the node files to be restored are to be taken from a file. The nonprivileged caller must be owner or co-owner of this file. This list file must be a SAM file with variable-length records containing one path name per record.

LIST-FILE-NAME = <filename 1..54 without-gen-vers>

Path name of the list file.

PATH-NAMES = *FROM-LIBRARY-ELEMENT(...)

The path names of the node files which are to be restored are taken from a PLAM library element (type S). The library element consists of records of variable length and contains one path name per record.

LIBRARY = <filename 1..54 without-gen-vers>

Name of the PLAM library.

ELEMENT = <composed-name 1..64 with-under>

Name of the type-S element. The element of the highest existing version is used.

PATH-NAMES = *PATH-NAME(...)

The path name of the file to be restored is specified directly.

The path name may contain wildcards. Wildcards are replaced in accordance with the file names listed in the directory file.

Restore runs are executed more quickly if you use fully qualified file names.

PATH = <posix-pathname 1..1023 with-wild>

Path name of the node file.

NODE-ID =

This operand is only available to the HSMS administrator. Original location of the node file to be restored.

NODE-ID = <u>*BS2000-UFS</u>

The node file resided on the local BS2000-UFS.

NODE-ID = *ALL

The node file is sought on the central BS2000-UFSs and on all decentralized node S0s under HSMS control.

NODE-ID = <posix-filename 1..48 with-wild>

Name of the node S0 on which the node file resides.

EXCEPT-PATH-NAMES =

Serves to specify node files that are to be excluded from restore.

EXCEPT-PATH-NAMES = <u>*NONE</u>

All node files specified with the PATH-NAMES operand are to be restored.

EXCEPT-PATH-NAMES = *FROM-FILE(...)

The path names of the node files to be excluded from restoration are to be taken from a file. The nonprivileged caller must be owner or co-owner of this file. This list file must be a SAM file with variable-length records containing one path name per record.

LIST-FILE-NAME = <filename 1..54 without-gen-vers>

Path name of the list file.

EXCEPT-PATH-NAMES = *FROM-LIBRARY-ELEMENT(...)

The path names of the node files which are not to be restored are taken from a PLAM library element (type S). The library element consists of records of variable length and contains one path name per record.

LIBRARY = <filename 1..54 without-gen-vers>

Name of the PLAM library.

ELEMENT = <composed-name 1..64 with-under>

Name of the type-S element. The element of the highest existing version is used.

EXCEPT-PATH-NAMES = *PATH-NAME(...)

The path name of the node file to be excluded from restoration is specified directly. The first character of the path name must not be a hyphen.

The path name may contain wildcards. Wildcards are replaced in accordance with the file names listed in the directory file.

PATH = <posix-pathname 1..1023 with-wild>

Path name of the node file.

NODE-ID =

This operand is only available to the HSMS administrator. Original location of the node file to be excluded from restoration.

NODE-ID = <u>*BS2000-UFS</u>

The node file resided on the local BS2000-UFS.

NODE-ID = *ALL

The node file is sought on the central BS2000-UFSs and on all decentralized node S0s under HSMS control.

NODE-ID = <posix-filename 1..48 with-wild>

Name of the node S0 which is to be excluded.

ENVIRONMENT =

HSMS environment in which the statement is valid.

ENVIRONMENT = <u>*NODE-STD</u>

The environment is derived from either:

- the operand PATH-NAMES=*PATH-NAME(NODE-ID) or
- the list of node IDs which is referenced in the file using the operand PATH-NAMES=*FROM-FILE(LIST-FILE-NAME).

For a workstation, this is the environment in which the HSMS statement MODIFY-NODE-PARAMETERS is performed.

For a privileged user under BS2000-UFS, it is a SINGLE-FEATURE environment; for a nonprivileged user *NODE-STD takes the value of the environment in which the home directory of the user is defined.

If the affected node files are located in different environments, the statement is rejected with message HSM0530.

ENVIRONMENT = *SINGLE-FEATURE

The statement is valid in the SF environment.

ENVIRONMENT = *SYSTEM-MANAGED(...)

The statement is valid in the SM pubset environment.

CATALOG-ID = <cat-id>

Catalog ID of the SM pubset for which the statement is valid.

SELECTION-BOUNDARY =

Defines which part of the node file tree is used for file name expansion.

SELECTION-BOUNDARY = *SPECIFIED-PATHS

All node files and directories specified with the PATH-NAMES operand will be processed. For directories, only their inodes will be included. Any node files and directories subordinated to a directory to be processed will be ignored.

SELECTION-BOUNDARY = <u>*ALL-FILE-SYSTEMS</u>

All node files and directories specified with the PATH-NAMES operand will be processed. Any node files and directories subordinated to a directory to be processed will be included in the selection. Node files and directories will be selected from all levels of the file tree.

NEW-PATH-NAMES =

The node files can be renamed before being restored. The new path names must satisfy the following requirements:

- The new path name conforms to the UNIX conventions governing names.
- The user entering the restore request has access to this path.
- The total length of the path does not exceed 1024 characters.

NEW-PATH-NAMES = <u>*SAME</u>

The node files are to be restored under their original names.

NEW-PATH-NAMES = *BY-RULE(...)

The node files are to be renamed using a common rule.

NEW-NODE-ID = <u>*SAME</u> / *BS2000-UFS / <posix-filename 1..48 without-wild>

This operand is only available to the HSMS administrator.

The node files may be restored under a different node S0, which is specified without a colon.

Unless otherwise specified, the node files are restored under their original node S0. The explicit specification of a new node S0 is only possible if the original node S0 is specified in the PATH-NAMES operand (specification different to *ALL or *PATH-NAME(...,NODE-ID=*ALL).

CHANGE-PATH =

The node files may be restored under a different path name.

CHANGE-PATH = <u>*SAME</u>

The node files are to be restored under their original path name.

CHANGE-PATH = *PARAMETERS(...)

The restored node files are mounted on the file system under a different path name.

OLD-PATH = <u>*NONE</u> / <posix-pathname 1..1022 without-wild>

Absolute path name to be replaced during restoration.

Specification of *NONE causes the new path name to be prefixed to all node file names found in the archive directory.

NEW-PATH = <u>*SAME</u> / <posix-pathname 1..1022 without-wild>

Absolute path name to replace the old path name during restoration. Specification of *SAME causes the old path name of the file to be retained.

The specified path name, if any, must exist in the file system and must be available to the user issuing the restore request.

The path names specified for OLD-PATH or NEW-PATH may or may not end with a slash (/). Both path names must match in this respect, i.e. both end with a slash, or both end without a slash.

PREFIX = <u>*NONE</u> / <posix-filename 1..254 without-wild>

The specified prefix is added to the names of the restored node files.

SUFFIX = <u>*NONE</u> / <posix-filename 1..254 without-wild>

The specified suffix is added to the names of the restored node files.

REPLACE-FILES = <u>*NO</u> / *YES(...)

Determines whether existing node files are to be overwritten during restoration.

REPLACE-FILES = *YES(...)

Existing node files are to be overwritten. In addition, the user can specify if and to what extent the file protection attributes of node files, if any, are to be respected:

PROTECTION-RESPECTED = <u>*ALL</u>

Restricts overwriting to node files that permit write access. This operand value is set automatically for nonprivileged users if node files are to be overwritten at the destination.

PROTECTION-RESPECTED = *NONE

This operand value is only available to the HSMS administrator. All node files are to be overwritten, irrespective of their protection attributes.

ARCHIVE-NAME =

Name of the archive from which the node files are to be restored.

If a default system archive is specified, it must already exist. For restoration to more than one node S0, the default system archive must be unequivocally assigned to all these node S0s.

If the archive directory is protected by a password, this password must be entered by means of the ADD-PASSWORD command prior to statement entry. This also applies to HSMS administrators.

So that the nonprivileged user can use the archive of another user, read access must exist for that archive (USER-ACCESS=*ALL-USERS and ACCESS=*READ) or you must have co-ownership of the directory of the archive.

ARCHIVE-NAME = <u>*SYSNODEBACKUP</u>

The node files are to be restored from the default system backup archive assigned to the environment.

ARCHIVE-NAME = *SYSNODEARCHIVE

The node files are to be restored from the default long-term system archive assigned to the environment.

ARCHIVE-NAME = <filename 1..22 without-cat-gen-vers>

The node files are to be restored from the specified archive.

SELECT-SAVE-VERSIONS =

Serves to define the save versions to be used for restoration.

The most recent version of each of the node files specified via PATH-NAMES is selected from all the save versions specified for restoration.

SELECT-SAVE-VERSIONS = <u>*ALL</u>

All save versions are to be selected for the restore operation. The specified node files are in each case restored from the most recent save version in which they are contained.

Explicit specification of PATH-NAMES=*ALL(*OWN) in conjunction with the default value SELECT-SAVE-VERSIONS=*ALL causes the most recent versions of all node files that were ever saved in the specified archive to be restored.

*ALL should therefore be specified after careful consideration only (e.g. in combination with the explicit specification of file names) so as to avoid accessing an unnecessarily large number of save versions and volumes.

SELECT-SAVE-VERSIONS = *LATEST(...)

Only the most recently created save version is to be used for the restore operation. When restoring from a NODEBACKUP archive, this means that of all the node files specified only those will be restored which were actually saved or registered as "catalogednot-saved" (CNS) during the last backup run.

DAY-INTERVAL = <u>*NO</u>

Only the latest save version created is considered for the restore.

DAY-INTERVAL = *YES

This operand is only available for backed up files.

If more than one save version was created on the same day, you can extend the term "latest save version" to a number of save versions which were created on the same day by specifying DAY-INTERVAL=*YES.

In this case the last save version to be created plus all save versions that were created on the same day as this one are considered for the restore. This is not possible,

however, if the save version was created with the HSMS statement ARCHIVE-NODE-FILES.

CREATED-AFTER = <u>*EARLIEST-DATE</u>

Files which were marked as "cataloged-not-saved" (CNS) during the last node backup are restored from the most recently created save version - irrespective of its creation date.

CREATED-AFTER = <date with-compl>

Files which were marked as "cataloged-not-saved" (CNS) during the last backup are only restored if they were saved in a save version that was created on or after the specified date.

CREATED-AFTER = <integer -99999..0 days>

Serves to restrict the selection to save versions which were created on or after the specified relative date.

SELECT-SAVE-VERSIONS = *BY-ATTRIBUTES(...)

Serves to select the save version to be used for restoration using its attributes as the selection criterion.

SAVE-VERSION-NAME = <u>*ANY</u> / <name 1..8>

Selects the save version to be used for restoration via the name assigned to it at creation.

The option of selecting save versions that were created by other users is restricted to the HSMS administrator.

Unless otherwise specified, the save versions are selected for restoration irrespective of their names.

SAVE-VERSION-DATE =

Selects the save version to be used for restoration via its creation date. In combination with explicit specification of a save version name this operand restricts the selection of save versions to those with both the specified name and the creation date.

SAVE-VERSION-DATE = <u>*LATEST</u>

Only the most recently created save version in the archive is to be used for the restore operation. In conjunction with SAVE-VERSION-NAME=*ANY, this specification is equivalent to SELECT-SAVE-VERSIONS=*LATEST.

SAVE-VERSION-DATE = <date with-compl>(...)

Selects the last save version created on or before the specified date for restoration.

TIME = 23:59:59 / <time>

Selects the last save version created at or before the specified date and time for restoration.

SAVE-VERSION-DATE = *INTERVAL(...)

Serves to select the save versions using a time interval as the selection criterion. The interval includes all save versions created between CREATED-AFTER and CREATED-BEFORE.

Unless otherwise specified, all save versions, starting with the one created first (*EARLIEST-DATE) up to the one created last (*LATEST-DATE), are selected. In conjunction with SAVE-VERSION-NAME=*ANY, this specification is equivalent to SELECT-SAVE-VERSIONS=*ALL and, like SELECT-SAVE-VERSIONS=*ALL, should be used only after careful consideration.

CREATED-BEFORE = <u>*LATEST-DATE</u> / <date with-compl>(...) / <integer -99999..0 *days*>(...)

The save versions are to be selected irrespective of whether they were created before a specific date.

CREATED-BEFORE = <date with-compl>(...) / **<integer -99999..0** *days***>(...)** Restricts selection to save versions created on or before the specified date. The date is specified either in absolute terms or relative to the current date. An additional

time specification defines the selection more precisely:

TIME = 23:59:59 / <time>

Time, in the form hh:mm:ss.

CREATED-AFTER = <u>*EARLIEST-DATE</u>

The save versions are to be selected irrespective of whether they were created after a specific date.

CREATED-AFTER = <date with-compl>

Restricts selection to save versions created on or after the specified date.

CREATED-AFTER = <integer -99999..0 days>

Restricts selection to save versions created on or after the specified relative date.

SAVE-VERSION-DATE = *BY-ORIGINAL-DATE(...)

Only for the save versions of a migration or long-term archive.

You can select the save versions of a migration or long-term archive via their creation date (see "Copying save files" in the manual "HSMS Volume 1" [1]). The backup version with the highest original creation date in the specified time period is determined. If multiple save versions have the same creation date the save version created last is selected.

CREATED-BEFORE = <u>*LATEST-DATE</u>

The original creation date of the backup versions considered for selection has no upper limit.

CREATED-BEFORE = <date with-compl>(...) / <integer -99999..0 days> (...)

The original creation date of the backup versions considered for selection has an upper limit which is defined by the date specified. The date is specified either in absolute terms or relative to the current date. An additional time specification defines the selection more precisely:

TIME = 23:59:59 / <time>

Time in the format hh:mm:ss.

CREATED-AFTER = <u>*EARLIEST-DATE</u>

The original creation date of the backup versions considered for selection has no lower limit.

CREATED-AFTER = <date with-compl> / <integer -99999..0 days>

The original creation date of the backup versions considered for selection has a lower limit which is defined by the current date specified in absolute or relative terms.

CREATED-AFTER = *SAME-AS-BEFORE

Only the backup version whose original creation date matches the date specified in the CREATED-BEFORE operand is selected.

OPERATION-CONTROL =

Allows you to define parameters which are relevant for the execution of the restore run.

OPERATION-CONTROL = <u>*STD</u>

The default values of the operands described below apply.

OPERATION-CONTROL = *PARAMETERS(...)

The operands controlling the restore run can be modified as follows:

REQUEST-NAME = <u>*STD</u> / <name 1..8>

Request name that can be used in the HSMS request management statements (DELETE-REQUESTS, RESTART-REQUESTS and SHOW-REQUESTS) to refer to this request.

The name is extended internally by a prefix derived from the user ID (or SYSHSMS for the HSMS administrator) and a suffix in the form of a time stamp.

Unless otherwise specified, the request name is formed by the short code "RNF#" and the TSN of the calling user task yyyy as follows: RNF#yyyy.

REQUEST-DESCRIPTOR = <u>*NONE</u> / <text 1..60>

It is possible to enter any text that describes the request in more detail. This text is displayed at the operator console when the request is started. The text can be output using the HSMS statement SHOW-REQUESTS.

EXPRESS-REQUEST = <u>*NO</u> / *YES

This operand is only available to the HSMS administrator. Determines whether tape access is to take place during the sessions defined for express requests.

CONTROL-JV = <u>*NONE</u> / <filename 1..54 without-gen-vers>

Specifies the name of a job variable that HSMS supplies with various values corresponding to important actions performed by HSMS/ARCHIVE.

The nonprivileged caller must be owner or co-owner of this job variable. The user issuing the request can query the job variable to obtain an overview of the current processing status. How to use the job variable is described in detail in the "HSMS Vol. 1" manual [1] in the section "Job variable for request monitoring".

WAIT-FOR-COMPLETION = <u>*NO</u> / *YES

Specifies whether the user wishes to wait until processing of his or her request has been completed (synchronous processing) or whether control is to be returned to the user after the validity of the HSMS statement has been checked (asynchronous processing). The maximum wait times for batch tasks and interactive tasks are different and are determined by preset global HSMS parameters.

Interactive tasks are permitted to carry out synchronous HSMS statement processing during tape sessions only.

PARALLEL-RUNS = <u>*STD</u> / <integer 1..16>

This operand is only significant if you are working at storage level S2. It specifies the number of save tasks (ARCHIVE subtasks) running in parallel.

There must be one tape device available for each task. Unless otherwise specified, the preset value from the archive definition applies.

For further information on parallel processing, see the "HSMS Vol. 1" manual [1].

PRE-POST-PROCESSING =

Indicates whether preprocessing or postprocessing is to be activated on a remote workstation.

PRE-POST-PROCESSING = <u>*NO</u>

No preprocessing or postprocessing is to be activated on a remote workstation, even if this is actually defined on the workstation.

PRE-POST-PROCESSING = *YES

Preprocessing or postprocessing is to be activated on a remote workstation if this is actually defined on the workstation.

TAPE-CONTROL =

This operand is only available to the HSMS administrator. Defines the parameters which are relevant for restoring files from tape.

TAPE-CONTROL = <u>*STD</u>

The preset values from the definition of the archive from which the files are to be restored apply.

TAPE-CONTROL = *PARAMETERS(...)

The operands relevant to restoring from tape can be modified as follows:

UNLOAD-TAPE = <u>*STD</u> / *YES / *NO

Specifies whether or not tapes are to be unloaded after processing. The preset value from the archive definition applies unless otherwise specified.

It is possible that HSMS ignores the value of this operand to avoid irrational processing of tapes, for example, to avoid unloading a tape several times while rewinding it.

PERFORMANCE-ANALYSIS =

Specifies whether a statistics file is to be produced for each ARCHIVE subtask. ARCHIVE writes a new line to this statistics file:

- when it opens a save file ARCHIVE.SAVE.FILE.
- when it closes this save file.
- whenever it begins saving or restoring a new file.
- every 2 seconds while it is saving/restoring.

This gives a detailed overview of the ARCHIVE activities taking place during the save and restore operations.

PERFORMANCE-ANALYSIS = <u>*NO</u>

No statistics file is to be produced.

PERFORMANCE-ANALYSIS = *YES(...)

A statistics file is to be produced for each ARCHIVE subtask.

SEPARATOR = ; / <c-string 1..1>

Character that is inserted between the different fields in the statistics files. This enables programs such as EXCEL or LOTUS to differentiate the different fields. The default value is ";". This corresponds to the EXCEL default setting.

REPORT =

Serves to define whether a report is to be output for this restore request and to determine the scope of this report.

REPORT = <u>*SUMMARY</u>

A summary of the results of the restore request, including any error messages, is to be output.

REPORT = *RESTORED-FILES

A full report is to be output, including a list of all node files actually restored.

REPORT = *FULL

A full report is to be output, including a list of all node files which should have been restored but were not due to an error.

REPORT = *NONE

No report is to be output.

OUTPUT =

Specifies where the report is to be output.

OUTPUT = <u>*PRINTER</u>

The report for this restore request is to be printed.

OUTPUT = *MAIL

The report for this restore request is sent as an email attachment to the address which is entered in the caller's user entry. If it is not possible to send the report by email, it is printed out.

OUTPUT = *LIBRARY-ELEMENT(...)

The report for this restore request is edited and output to the specified PLAM library element (type P). If this is not possible, the report is printed out.

LIBRARY = <filename 1..54 without-gen-vers>

Name of the PLAM library.

ELEMENT = <composed-name 1..64 with-under>

Name of the element. A type P element is created with a version which contains the user ID plus the date and time.

OUTPUT = <filename 1..54 without-gen-vers>

The report for this restore request is to be edited and written to the specified file. If the file already exists, the following applies:

- if it is a non-empty SAM file, it is continued
- if not, the report is printed.

For nonprivileged callers the report files must be under the user's own user ID. If not, co-ownership is a prerequisite.

Notes

- The following applies when restoring from a save file created by means of the HSMS statement BACKUP-NODE-FILES with the operand SELECT-FILES= *ALL-FILES(FROM=*LATEST-BACKUPS-OR-S0):
 - An interruption of the restore run (request state INTERRUPTED) may result in some nodes (directories) having attributes that differ from the ones they had at backup time. The nodes have the status "in processing", their owner is user ID root (user number=0). As a remedy, the restore run has to be restarted; as an alternative, a RESTART-REQUESTS statements can be performed.
 - If only part of a previously saved file tree is restored and the parent directory of this
 part no longer exists on the processing level at restore time, HSMS has to replace
 the parent directory. Its attributes are modified and user ID root becomes its owner.

- Some of the attributes of the files and directories will be modified by the RESTORE-NODE-FILES statement, as indicated in the tables below:
 - Attributes after restoring a save version created by means of the HSMS statement BACKUP-NODE-FILES:

Attribute Object	Date of last access	Date of last modification	Date of last modification of the inode	Other attri- butes
Files	as saved	as saved	new	as saved
Directories	new	new	new	as saved

 Attributes after restoring a save version created by means of the HSMS statement ARCHIVE-NODE-FILES:

Attribute Object	Date of last access	Date of last modification	Date of last modification of the inode	Other attri- butes
Files	new	new	new	as saved
Directories	new	new	new	as saved

• The REPLACE-FILES operand is only evaluated in the case of files. Directories are always overwritten irrespective of the value of the REPLACE-FILES operand.

Example

The HSMS administrator restores selected file trees in the local BS2000-UFS. The file trees were backed up centrally in the example of the section dealing with the BACKUP-NODE-FILES statement.

/START-HSMS //SELECT-NODE-FILES - (// PATH-NAMES=*PATH-NAME(PATH=*,NODE-ID=*BS2000-UFS), - // OUTPUT=PATHNAMES.LIST //END	(1)
/START-EDT ((2)
@READ 'PATHNAMES.LIST'	
Löschen aller Pfadnamen, die nicht restauriert werden sollen @WRITE 'PATHNAMES.LIST'	
@HALT	
/START-HSMS	
//RESTORE-NODE-FILES - ((3)
<pre>// PATH-NAMES=*FROM-FILE(LIST-FILE-NAME=PATHNAMES.LIST), -</pre>	
<pre>// SELECTION-BOUNDARY=*SPECIFIED-PATHS, - // REPLACE-FILES=*YES(PROTECTION-RESPECTED=*NONE), -</pre>	
<pre>// REPLACE-FILES=*YES(PROTECTION-RESPECTED=*NONE), - // OPERATION-CONTROL=*PARAMETERS(WAIT-FOR-COMPLETION=*YES)</pre>	
//END	

- (1) First, all the files of the local BS2000-UFS are selected to obtain a complete list of file names. The list of file names is output to the file PATHNAMES.LIST.
- (2) An editor such as EDT is then called to delete the path names which should not be restored from the file PATHNAMES.LIST.
- (3) All the path names still present in the file PATHNAMES.LIST are restored. Any existing files with the same path names are overwritten during restoration.

SELECT-FILE-NAMES Select file names

This statement is used for selecting file names from pubset catalogs or archive directories according to criteria that are meaningful within HSMS.

This HSMS statement causes a list of file names to be compiled and optionally written to a file that can subsequently be referred to in an action statement. The criteria used for selection are not documented.

This statement has the same format for nonprivileged users and HSMS administrators.

Format

```
SELECT-FILE-NAMES
                                                                                       Alias: SFN
FILE-NAMES = *OWN / *ALL / *SELECTED / *FROM-FILE(...) / *FROM-LIBRARY-ELEMENT(...) /
               list-poss(20): <filename 1..80 without-vers with-wild> / <partial-filename 2..79 with-wild>
  *FROM-FILE(...)
       LIST-FILE-NAME = <filename 1..54 without-gen-vers>
  *FROM-LIBRARY-ELEMENT(...)
        LIBRARY = <filename 1..54 without-gen-vers>
       .ELEMENT = <composed-name 1..64 with-under>
,EXCEPT-FILE-NAMES = *NONE / *FROM-FILE(...) / *FROM-LIBRARY-ELEMENT(...) /
                  list-poss(20): <filename 1..80 without-vers with-wild> / <partial-filename 2..79 with-wild>
   *FROM-FILE(...)
       LIST-FILE-NAME = <filename 1..54 without-gen-vers>
  *FROM-LIBRARY-ELEMENT(...)
        LIBRARY = <filename 1..54 without-gen-vers>
       .ELEMENT = <composed-name 1..64 with-under>
,SELECT-FROM = *CATALOG(...) / *ARCHIVE(...)
   *CATALOG(...)
        SUPPORT = *ANY / *PUBLIC-DISK(...) / *PRIVATE-DISK(...) / *SYSTEM-MANAGED-PUBSET(...)
          *PUBLIC-DISK(...)
               STORAGE-TYPE = *ANY / *PUBLIC-SPACE / *NET-STORAGE(...)
                  *NET-STORAGE(...)
                       VOLUMES = list-poss(150): <vsn 1..6>
                      ,FILE-TYPE = *ANY / *BS2000 / *NODE-FILE
          *PRIVATE-DISK(...)
             VOLUMES = list-poss(150): <vsn 1..6>
          *SYSTEM-MANAGED-PUBSET(...)
               ALLOCATION-QUALITY = *ANY / list-poss(3): *PHYSICALLY-ALLOCATED /
                                       *BEST-VOLUME-SET / *NOT-BEST-VOLUME-SET
              ,VOLUME-SET-ID = *ANY / <cat-id>
       ,STORAGE-LEVEL = *ANY / list-poss(2): *S0 / *S1 / *S2
       ,UNUSED-DAYS = 0 / <integer 0..9999 days>
       ,MINIMUM-SIZE = *NONE / <integer 1..2147483647 2Kbyte>
       ,MAXIMUM-SIZE = *NONE / <integer 1..2147483647 2Kbyte>
       ,BACKUP-CLASS = *ANY / list-poss(4): *A / *B / *C / *D / *E
```

(part 1 of 2)

```
*ARCHIVE(...)
       ARCHIVE-NAME = *SYSBACKUP / *SYSARCHIVE / *SYSMIGRATE /
                         *BY-DIRECTORY-NAME( ... ) / <filename 1..22 without-cat-gen-vers>
         *BY-DIRECTORY-NAME(...)
              DIRECTORY-NAME = < filename 1..54 without-gen-vers>
       ,ENVIRONMENT = *STD / *SINGLE-FEATURE / *SYSTEM-MANAGED(...)
         *SYSTEM-MANAGED(...)
            CATALOG-ID = <cat-id>
       ,SAVE-VERSION-NAME = *ANY / <name 1..8>
       ,SAVE-VERSION-DATE = *INTERVAL(...) / *LATEST / <date with-compl>(...)
          *INTERVAL(...)
              CREATED-BEFORE = *LATEST-DATE / <date with-compl> / <integer -99999..0 days>
              ,CREATED-AFTER = *EARLIEST-DATE / <date with-compl> / <integer -99999..0 days>
          <date with-compl>(...)
             TIME = 23:59:59 / <time>
       ,EXPIRATION-DATE = *ANY / *INTERVAL(...)
         *INTERVAL(...)
               EXPIRATION-BEFORE = *LATEST-DATE / <date with-compl>/
                                     <integer -99999. 99999 days>
              ,EXPIRATION-AFTER = *EARLIEST-DATE / <date with-compl> /
                                     <integer -99999..99999 days>
       ,FILE-SAVE-STATE = *ANY / *SAVED(...) / *CATALOGED-NOT-SAVED(...)
         *SAVED(...)
              TYPE = *ANY / *FULL-FILE / *PARTIAL-FILE / *MIGRATED-FILE /
                      *FGG-INDEX / *CATALOG-ENTRY
          *CATALOGED-NOT-SAVED(...)
             TYPE = *ANY / *OPEN-ERROR
,DIALOG-FILE-SELECT = *NO / *YES
,OUTPUT = *SELECT-LIST / <filename 1..54 without-gen-vers>
```

(part 2 of 2)

FILE-NAMES =

Serves to specify the files to be selected. Specification of this operand is mandatory. The SELECT-FROM operand serves to define whether the files are to be selected from a pubset catalog or an archive directory. The user can further restrict the selection made here by means of other operands, e.g. by EXCEPT-FILE-NAMES.

If files on several different pubsets are specified when selected from an archive, the same system archive must be assigned to all pubsets.

All nonprivileged users can also select files belonging to other user IDs if they are co-owners of these files.

FILE-NAMES = *OWN

All files of the user's own ID residing on any imported pubset (except for shared SF pubsets for which the home computer is the slave) are to be selected.

FILE-NAMES = *ALL

All files residing on all imported pubsets (except for shared SF pubsets for which the home computer is the slave) are to be selected.

Meaning for nonprivileged users:

- If SELECT-FROM=*ARCHIVE(...) is specified, all the files of which the user is the owner or co-owner are selected.
- If SELECT-FROM=*CATALOG(...) is specified, all the files of which the user is the owner or co-owner or which are shareable are selected.

FILE-NAMES = *SELECTED

The path names of the files to be selected are to be taken from a list that was compiled within the same HSMS run by means of the HSMS statement SELECT-FILE-NAMES.

FILE-NAMES = *FROM-FILE(...)

The path names of the files to be selected are to be taken from a file. The nonprivileged caller must be owner or co-owner of this file. Only upper-case characters may be used. This list file must be a SAM file with variable-length records containing one path name per record. The list file can be created, for instance, by means of the HSMS statement SELECT-FILE-NAMES or the BS2000 command SHOW-FILE-ATTRIBUTES.

LIST-FILE-NAME = <filename 1..54 without-gen-vers>

Path name of the list file.

FILE-NAMES = *FROM-LIBRARY-ELEMENT(...)

The path names of the files which are to be selected are taken from a PLAM library element (type S). The library element consists of records of variable length and contains one path name per record. Only upper-case letters may be used.

LIBRARY = <filename 1..54 without-gen-vers>

Name of the PLAM library.

ELEMENT = <composed-name 1..64 with-under>

Name of the type-S element. The element of the highest existing version is used.

FILE-NAMES = list-poss(20): <filename 1..80 without-vers-with-wild> / <partial-filename 2..79 with-wild>

The path names of the files to be selected are specified directly. A list of up to 20 names may be specified.

The file names may be specified as fully or partially qualified names, with or without a catalog/user ID. If required, the file name is extended by the user ID of the request and the default catalog ID of the user ID.

You can also use wildcard syntax to select the files. Depending on the specification in the SELECT-FROM operand, the wildcards are replaced according to the file names listed in the catalog or the archive directory.

In the case of shared pubsets, the replacement of wildcards for catalog IDs does not refer to SF pubsets for which the home computer is the slave.

The following applies to BS2000 file generations: when specifying fully qualified file names, the specification of a generation number (version) is permissible.

EXCEPT-FILE-NAMES =

Serves to specify files that are to be excluded from selection.

EXCEPT-FILE-NAMES = <u>*NONE</u>

All files specified with the FILE-NAMES operand are to be selected.

EXCEPT-FILE-NAMES = *FROM-FILE(...)

The path names of the files to be excluded from selection are to be taken from a file. The nonprivileged caller must be owner or co-owner of this file. This list file must be a SAM file with variable-length records containing one path name per record. Only upper-case characters may be used. The list file can be created, for instance, by means of the BS2000 command SHOW-FILE-ATTRIBUTES.

LIST-FILE-NAME = <filename 1..54 without-gen-vers>

Path name of the list file.

EXCEPT-FILE-NAMES = *FROM-LIBRARY-ELEMENT(...)

The path names of the files which are not to be selected are taken from a PLAM library element (type S). The library element consists of records of variable length and contains one path name per record. Only upper-case letters may be used.

LIBRARY = <filename 1..54 without-gen-vers>

Name of the PLAM library.

ELEMENT = <composed-name 1..64 with-under>

Name of the type-S element. The element of the highest existing version is used.

EXCEPT-FILE-NAMES = list-poss(20): <filename 1..80 without-vers-with-wild> / <partial-filename 2..79 with-wild>

The path names of the files to be excluded from selection are specified directly. A list of up to 20 names may be specified. Only path names of BS2000 files are permitted.

The first character of the file names must not be a hyphen.

The BS2000 file names may be specified as fully or partially qualified names, with or without a catalog/user ID. If required, the file name is extended by the user ID of the request and the default catalog ID.

You can also use wildcard syntax to select the BS2000 files. Depending on the specification in the SELECT-FROM operand, the wildcards are replaced according to the file names listed in the catalog or the archive directory. The resolution of the wildcard syntax for catalog IDs does not apply for shared pubsets.

The following applies to BS2000 file generations: when specifying fully qualified file names, the specification of a generation number (version) is permissible.

SELECT-FROM =

Defines whether the files are to be selected from pubset catalogs or archive directories.

SELECT-FROM = <u>*CATALOG(...)</u>

The files are to be selected from the catalog IDs specified via FILE-NAMES. The selection can be further reduced by the following:

SUPPORT =

Serves to select the files, using the type of volume on which they reside as the selection criterion.

SUPPORT = <u>*ANY</u>

The type of volume on which the files reside is not a selection criterion.

SUPPORT = *PUBLIC-DISK(...)

Restricts selection to files residing on the disks of a pubset or on the assigned Net-Storage.

STORAGE-TYPE =

Selects the storage type for public volumes.

STORAGE-TYPE = <u>*ANY</u>

The files are selected irrespective of the storage type. They can reside on the disks of a pubset or on a Net-Storage.

STORAGE-TYPE = *PUBLIC-SPACE

Only files which reside on the disks of a pubset are selected. Files on a Net-Storage are ignored.

STORAGE-TYPE = *NET-STORAGE(...)

Only files which reside on a Net-Storage are selected.

VOLUMES = list-poss(150): <vsn 1..6>

Specifies the Net-Storage volume on which the selected files reside. If more than one Net-Storage is assigned to the pubset, the Net-Storage volumes from which files are to be selected can be specified in a list.

FILE-TYPE =

Specifies the file type of Net-Storage files that will be selected.

FILE-TYPE = <u>*ANY</u>

The Net-Storage files are selected irrespective of the file type.

FILE-TYPE = *BS2000

Only Net-Storage files of the type BS2000 are selected.

FILE-TYPE = *NODE-FILE

Only Net-Storage files of the type node file are selected.

SUPPORT = *PRIVATE-DISK(...)

Restricts selection to files which reside on private disk and have been imported, i.e. recorded in the catalog of a pubset.

VOLUMES = list-poss(150): <vsn 1..6>

VSNs of the private disks. Only files of which at least one extent resides on the specified disks are to be selected.

SUPPORT = *SYSTEM-MANAGED-PUBSET(...)

The selection is restricted to the file attributes in an SM pubset.

ALLOCATION-QUALITY =

In an SM pubset, only the file names to which the specified attributes of the file allocation relate are selected.

ALLOCATION-QUALITY = <u>*ANY</u>

The attributes of the file allocation are not considered. Only this value is allowed for an SF pubset.

ALLOCATION-QUALITY = *PHYSICALLY-ALLOCATED

Specifies the files that are physically allocated to a volume set.

This value is only permissible for users who have file allocation permission (see user attributes).

ALLOCATION-QUALITY = *BEST-VOLUME-SET

Specifies the files that are on the volume that best matches their file attributes.

This value is only permissible for users who have file allocation permission (see user attributes). The specification of the best volume sets does not take S1 volume sets into account.

ALLOCATION-QUALITY = *NOT-BEST-VOLUME-SET

Specifies the files which are not on the volume set that best matches their file attributes.

This value is only permissible for users who have file allocation permission (see user attributes).

VOLUME-SET-ID = <u>*ANY</u> / <cat-id>

When working in an SM pubset under HSMS control, a user who has file allocation permission (see user attributes) may specify the catalog ID of a volume set. All files of that volume set are selected.

STORAGE-LEVEL =

Serves to select the files using the storage level on which they reside as the selection criterion.

STORAGE-LEVEL = <u>*ANY</u>

The files are to be selected irrespective of the storage level on which they reside.

STORAGE-LEVEL = *S0

Restricts selection to files residing on S0, i.e. files that have not been migrated.

STORAGE-LEVEL = *S1

Restricts selection to files that have been migrated to S1.

STORAGE-LEVEL = *S2

Restricts selection to files that have been migrated to S2.

UNUSED-DAYS = 0 / <integer 0..9999 days>

Restricts selection to files not accessed for the number of days specified. Unless otherwise specified, the files are selected irrespective of the number of days that have passed since they were last accessed.

MINIMUM-SIZE = <u>*NONE</u> / <integer 1..2147483647 2Kbyte>

Restricts selection to files occupying at least the specified minimum number of PAM pages.

Unless otherwise specified, the files are selected irrespective of the minimum file size.

MAXIMUM-SIZE = <u>*NONE</u> / <integer 1..2147483647 2Kbyte>

Restricts selection to files whose size does not exceed the specified maximum number of PAM pages.

Unless otherwise specified, the files are selected irrespective of the maximum file size.

BACKUP-CLASS = <u>*ANY</u> / list-poss(4): *A / *B / *C / *D / *E

Serves to select the files using their backup class as the selection criterion. Unless otherwise specified, the files are selected irrespective of their backup class.

SELECT-FROM = *ARCHIVE(...)

The files are to be selected from an archive or archive directory.

ARCHIVE-NAME =

Name of the archive from whose directory the files are to be selected. If the archive directory is protected by a password, this password must be entered by means of the ADD-PASSWORD command prior to statement entry. This also applies to HSMS administrators.

To enable a nonprivileged user to use another user's archive, the archive must contain read access (USER-ACCESS=*ALL-USERS and ACCESS=*READ) or co-ownership of the archive directory.

ARCHIVE-NAME = <u>*SYSBACKUP</u>

The files are to be selected from the assigned default system backup archive in the specified environment.

ARCHIVE-NAME = *SYSARCHIVE

The files are to be selected from the assigned default long-term system archive in the specified environment.

ARCHIVE-NAME = *SYSMIGRATE

The files are to be selected from the assigned default system migration archive in the specified environment.

ARCHIVE-NAME = *BY-DIRECTORY-NAME(...)

The files are selected in the specified environment from a directory which does not have to belong to an HSMS archive (e.g. a directory for data transfer or an ARCHIVE directory). The nonprivileged caller must be owner or co-owner of this directory. In such instances, the directory can have been created without a catalog ID.

DIRECTORY-NAME = <filename 1..54 without-gen-vers>

Path name of the directory file.

ARCHIVE-NAME = <filename 1..22 without-cat-gen-vers>

The files are to be selected in the specified environment from the specified private archive.

ENVIRONMENT =

Defines the HSMS environment where the specified archive is located.

ENVIRONMENT = <u>*STD</u>

Meaning for privileged users:

*STD is set to the value *SINGLE-FEATURE.

Meaning for nonprivileged users:

*STD is the environment that is associated with the user's default pubset (the default pubset is defined in the user catalog).

ENVIRONMENT = *SINGLE-FEATURE

The HSMS statement relates only to the SF environment.

ENVIRONMENT = *SYSTEM-MANAGED(...)

The HSMS statement relates only to the specified SM pubset environment.

CATALOG-ID = <cat-id>

Catalog ID of the SM pubset to which the HSMS statement applies.

SAVE-VERSION-NAME = <u>*ANY</u> / <name 1..8>

The save versions to be used for file selection can be selected using the names assigned to them at creation time as the selection criterion.

Unless otherwise specified, the save versions are selected irrespective of their names.

SAVE-VERSION-DATE =

The save versions to be used for file selection can be selected using their creation date as the selection criterion.

In combination with explicit specification of a save version name this operand restricts the selection of save versions to those with both the specified name and creation date.

SAVE-VERSION-DATE = <u>*INTERVAL(...)</u>

Serves to select the save versions using a time interval as the selection criterion. The interval includes all save versions created between CREATED-AFTER and CREATED-BEFORE.

Unless otherwise specified, all save versions, starting with the one created first (*EARLIEST-DATE) up to the one created last (*LATEST-DATE), are selected.

CREATED-BEFORE = <u>*LATEST-DATE</u>

The save versions are to be selected irrespective of whether they were created before a specific date.

CREATED-BEFORE = <date with-compl>

Restricts selection to save versions created on or before the specified date.

CREATED-BEFORE = <integer -99999..0 days>

Restricts selection to save versions created on or before the specified relative date.

CREATED-AFTER = <u>*EARLIEST-DATE</u>

The save versions are to be selected irrespective of whether they were created after a specific date.

CREATED-AFTER = <date with-compl>

Restricts selection to save versions created on or after the specified date.

CREATED-AFTER = <integer -99999..0 days>

Restricts selection to save versions created on or after the specified relative date.

SAVE-VERSION-DATE = *LATEST

Only the most recently created save version in the archive is to be included in the selection.

SAVE-VERSION-DATE = <date with-compl>(...)

The last save version generated on or before the specified date is used for the selection.

TIME = 23:59:59 / <time>

The last save version created on or before the specified date and at or before the specified time is to be used for the selection.

EXPIRATION-DATE =

The save versions to be used for file selection can be selected using their expiration date as the selection criterion.

In combination with explicit specification of a save version name this operand restricts the selection of save versions to those with both the specified name and the expiration date.

With long-term archives, the expiration date of a save version is derived from the file expiration date, with all other archives it is derived from the physical retention period valid for the corresponding save file.

EXPIRATION-DATE = <u>*ANY</u>

The save versions are to be used for file selection irrespective of their expiration date.

EXPIRATION-DATE = *INTERVAL(...)

The save versions to be used for file selection can be selected on the basis of a time interval within which their retention period will expire.

EXPIRATION-BEFORE = <u>*LATEST-DATE</u> / <date with-compl> /

<integer -99999..99999 days>

Restricts selection to save versions whose retention period expires before the specified date.

EXPIRATION-AFTER = <u>*EARLIEST-DATE</u> / <date with-compl> / <integer -99999..99999 *days*>

Restricts selection to save versions whose retention period expires after the specified date.

FILE-SAVE-STATE =

Serves to select the files according to their save type, i.e. depending on whether and how they were saved.

FILE-SAVE-STATE = <u>*ANY</u>

The files are to be selected irrespective of whether and how they were saved.

FILE-SAVE-STATE = *SAVED(...)

Restricts selection to saved files.

TYPE =

Serves to select the files using their save type as the selection criterion.

TYPE = <u>*ANY</u>

The files are to be selected irrespective of their save type.

TYPE = *FULL-FILE

Restricts selection to files saved by a full backup (save type FULL).

TYPE = *PARTIAL-FILE

Restricts selection to files saved by a partial backup (save type PART).

TYPE = *MIGRATED-FILE

Restricts selection to files which have been migrated and whose catalog entry has been saved (save type MIGF).

TYPE = *FGG-INDEX

Restricts selection to files containing the index of a file generation group (save type FGGI).

TYPE = *CATALOG-ENTRY

Restricts selection to files for which only the catalog entry was saved (from tape or disk); save type CATL.

FILE-SAVE-STATE = *CATALOGED-NOT-SAVED(...)

Restricts selection to files which were not migrated but which are indicated in the archive directory (save type CNS). These can be files which were not saved during an incremental backup because they were not modified or files which could not be saved due to an error.

TYPE =

The files can be selected according to the reason why they were not saved.

TYPE = <u>*ANY</u>

The files are selected irrespective of the reason why they were not saved.

TYPE = *OPEN-ERROR

Restricts selection to files which could not be saved because an error occurred when the file was opened.

DIALOG-FILE-SELECT =

Defines whether the user wishes to conduct a dialog in order to select individual files from the set of files selected for restoration by means of FILE-NAMES and other operands. The operand is evaluated in interactive mode only, for batch tasks it is ignored.

DIALOG-FILE-SELECT = <u>*NO</u>

The specified set of files is not to be further reduced.

DIALOG-FILE-SELECT = *YES

The specified set of files is to be output in a screen mask. You can then mark individual files from the set displayed, thereby selecting them for or excluding them from selection. If the files are selected from the *catalog*, the file size, storage level, backup class and number of days since they were last accessed are displayed in the screen mask. Details on the content of the screen mask are provided in the section "Dialog selection when selecting files via catalog IDs" on page 467.

If the files are selected from an *archive*, the number of true save version (#VERS) of the file (excluding CNS) is displayed along with the date of the last true backup LAST-SAVE). Details on the content of the screen mask are provided in the section "Dialog selection when selecting files from an archive" on page 468.

OUTPUT =

Specifies where the created list of file names is to be output.

OUTPUT = <u>*SELECT-LIST</u>

The created list of file names is written to a temporary file. It can be accessed with FILE-NAMES=*SELECTED in a subsequent HSMS statement.

The file is automatically deleted at the end of the task.

OUTPUT = <filename 1..54 without-gen-vers>

The created list of file names is written to the specified file. It is structured as a SAM file with variable-length records. A SAM file which has already been cataloged may be expanded in order to merge several file name lists.

If the specified file is not a SAM file, the HSMS statement will be rejected.

For nonprivileged callers the report files must be under the user's own user ID. If not, co-ownership is a prerequisite.

Dialog selection when selecting files via catalog IDs

//SELECT-FILE-NAMES ...,SELECT-FROM=*CATALOG(...),DIALOG-FILE-SELECT=*YES,...

Key:

Column Values	Meaning
М	Mark column (mark character = file is selected, blank = file is not selected)
FILE-NAME	Path name of the file that can be selected
UNUSED	Number of days since the file was last accessed
#PAGES	File size in PAM pages (last page pointer)
ST S0/S1/S2	Storage level at which the file is located possible storage levels
BC A/B/C/D/E	File backup class possible backup classes

The procedure for selecting files is described in the "HSMS Vol. 1" manual [1].

Dialog selection when selecting files from an archive

//SELECT-FILE-NAMES ...,SELECT-FROM=*ARCHIVE(...),DIALOG-FILE-SELECT=*YES,...

SELECT-FILE-NAME (FROM ARCHIVE) ENVIRONMENT = @@@@@@@@ SV-NAME = @@@@@@@@ SV-DATE = @@@@@@@@@ @@@@@@@@@@@@@@@@@@@@@@@@@	#FILES = ARCHIVE-NAME = FILE-SAVE-STATE = EXP-DATE =	00000000	000000000000000000000000000000000000000	@@
M FILE-NAME 000000000000000000000000000000000000		#SAVES @@@@@ @@@@@ @@@@@ @@@@@ @@@@@ @@@@@ @@@@	LAST-SAVE @@@@@@@@ @@@@@@@@ @@@@@@@@ @@@@@@@@ @@@@	SYS 000 000 000 000 000 000 000 000 000
NEXT-PAGE : (+,-,++,, E, @@@@@@@@@@@@@@@@@@@@@@@@@@@@@@@@@@@			ALL, N: N	

Key:

Column Values	Meaning	
Μ	Mark column (mark character = file is selected, blank = file is not selected)	
FILE-NAME	Path name of the file that can be selected	
#SAVES	Number of different save versions for this file	
LAST-SAVE	Date of last full backup for this file	
SYS YES Blank	Indication of whether there is another file of the same name in the system There is another file of the same name There is no other file of the same name.	

The procedure for selecting files is described in the "HSMS Vol. 1" manual [1].

SELECT-JV-NAMES Select job variable names

This statement is used to select job variable names from a catalog, archives or directories according to criteria that are meaningful to HSMS.


This HSMS statement causes a list of job variable names to be drawn up and, if required, written to a file which can be used in a subsequent action statement. No information is retained about the criteria by which the selection was made.

The statement has the same format for nonprivileged users and HSMS administrators.

Format

```
SELECT-JV-NAMES
                                                                                         Alias: SJN
JV-NAMES = *OWN / *ALL / *SELECTED / *FROM-FILE(...) / *FROM-LIBRARY-ELEMENT(...) /
               list-poss(20): <filename 1..80 without-vers with-wild> / <partial-filename 2..79 with-wild>
  *FROM-FILE(...)
        LIST-FILE-NAME = <filename 1..54 without-gen-vers>
  *FROM-LIBRARY-ELEMENT(...)
        LIBRARY = <filename 1..54 without-gen-vers>
       ,ELEMENT = <composed-name 1..64 with-under>
.EXCEPT-JV-NAMES = *NONE / *FROM-FILE(...) / *FROM-LIBRARY-ELEMENT(...) / list-poss(20):
                   list-poss(20): <filename 1..80 without-vers with-wild> / <partial-filename 2..79 with-wild>
  *FROM-FILE(...)
        LIST-FILE-NAME = <filename 1..54 without-gen-vers>
   *FROM-LIBRARY-ELEMENT(...)
        LIBRARY = <filename 1..54 without-gen-vers>
       ,ELEMENT = <composed-name 1..64 with-under>
```

(part 1 of 2)



(part 2 of 2)

JV-NAMES =

The job variables to be selected must be specified. Specification is mandatory. The SELECT-FROM operand defines that the job variables are to be selected from an archive directory. The selection can be further restricted by other operands, e.g. DIALOG-JV-SELECT.

If several pubsets are specified for the selection from a system archive, the same system archive must be assigned to all the pubsets.

All nonprivileged users can also select job variables belonging to other user IDs if they are co-owners of these job variables.

JV-NAMES = *OWN

All job variables of the user's own ID on all imported pubsets (except for shared SF pubsets for which the home computer is the slave) are selected.

JV-NAMES = *ALL

All job variables on all imported pubsets (except for shared SF pubsets for which the home computer is the slave) are selected.

Meaning for nonprivileged users:

- If SELECT-FROM=*ARCHIVE(...) is specified, all the job variables of which the user is the owner or co-owner are selected.
- If SELECT-FROM=*CATALOG(...) is specified, all the job variables of which the user is the owner or co-owner or which are shareable are selected.

JV-NAMES = *SELECTED

The path names of the job variables to be selected are taken from a list which was generated in the same HSMS run with the HSMS statement SELECT-JV-NAMES.

JV-NAMES = *FROM-FILE(...)

The path names of the job variables to be selected are taken from a file. The nonprivileged caller must be owner or co-owner of this file. Only upper-case characters may be used. This list file must be a SAM file with variable-length records containing one path name per record.

LIST-FILE-NAME = <filename 1..54 without-gen-vers>

Path name of the list file.

JV-NAMES = *FROM-LIBRARY-ELEMENT(...)

The path names of the job variables which are to be selected are taken from a PLAM library element (type S). The library element consists of records of variable length and contains one path name per record. Only upper-case letters may be used.

LIBRARY = <filename 1..54 without-gen-vers>

Name of the PLAM library.

ELEMENT = <composed-name 1..64 with-under>

Name of the type-S element. The element of the highest existing version is used.

JV-NAMES = list-poss(20): <filename 1..80 without-vers with-wild> / <partial-filename 2..79 with-wild>

The path names of the job variables to be selected is input directly. A list of up to 20 names can be specified.

The job variable names can be specified as fully or partially qualified names, with or without catalog or user ID. If required, the job variable name is extended by the user ID of the request and the default catalog ID of the user ID.

You can also use wildcard syntax to select the job variables. Depending on the specification in the SELECT-FROM operand, the wildcards are replaced according to the job variable names listed in the catalog or the archive directory.

For shared pubsets, wildcard replacement in catalog IDs does not refer to SF pubsets for which the home computer is the slave.

EXCEPT-JV-NAMES =

Job variables can be specified which are not to be selected.

EXCEPT-JV-NAMES = <u>*NONE</u>

All job variables are selected which are specified in the JV-NAMES operand.

EXCEPT-JV-NAMES = *FROM-FILE(...)

The path names of the job variables that are not to be selected are taken from a file. The nonprivileged caller must be owner or co-owner of this file. This file must be a SAM file with variable record lengths which contains a single path name per record. Only upper-case characters may be used.

LIST-FILE-NAME = <filename 1..54 without-gen-vers>

Path name of the list file.

EXCEPT-JV-NAMES = *FROM-LIBRARY-ELEMENT(...)

The path names of the job variables which are not to be selected are taken from a PLAM library element (type S). The library element consists of records of variable length and contains one path name per record. Only upper-case letters may be used.

LIBRARY = <filename 1..54 without-gen-vers>

Name of the PLAM library.

ELEMENT = <composed-name 1..64 with-under>

Name of the type-S element. The element of the highest existing version is used.

EXCEPT-JV-NAMES = list-poss(20): <filename 1..80 without-vers with-wild> / <partial-filename 2..79 with-wild>

The path names of the job variables not to be selected are input directly. A list of up to 20 names can be specified.

The job variable names can be specified as fully or partially qualified names, with or without catalog or user ID. If required, the job variable name is extended with the user ID of the request and the default catalog ID.

You can also use wildcard syntax to select the job variables. Depending on the specification in the SELECT-FROM operand, the wildcards are replaced according to the job variable names listed in the catalog or the archive directory.

The resolution of the wildcard syntax for catalog IDs does not refer to shared pubsets for which the home computer is a slave.

SELECT-FROM =

Determines whether the job variables are selected from pubset catalogs or archive directories.

SELECT-FROM = *CATALOG

The job variables are selected from the pubset catalog.

SELECT-FROM = <u>*ARCHIVE(...)</u>

The job variables are selected from an archive. The selection can be restricted further.

ARCHIVE-NAME =

Name of the archive from whose archive directory the job variables are to be selected. If the archive directory is protected by a password, this password must be entered by means of the ADD-PASSWORD command prior to statement entry. This also applies to HSMS administrators.

To enable a nonprivileged user to use another user's archive, the archive must contain read access (USER-ACCESS=*ALL-USERS and ACCESS=*READ), or co-ownership of the archive directory.

ARCHIVE-NAME = <u>*SYSBACKUP</u>

The job variables are to be selected from the assigned default system backup archive in the specified environment.

ARCHIVE-NAME = *SYSARCHIVE

The job variables are to be selected from the assigned long-term system archive for archiving in the specified environment.

ARCHIVE-NAME = *BY-DIRECTORY-NAME(...)

The job variables are to be selected from a directory in the specified environment which does not have to belong to an HSMS archive, e.g. a directory for data transfer or an ARCHIVE directory file.

In cases like this, the directory can also have been created without a catalog ID.

DIRECTORY-NAME = <filename 1..54 without-gen-vers>

Path name of the directory file.

ARCHIVE-NAME = <filename 1..22 without-cat-gen-vers>

The job variables are to be selected from the specified archive in the specified environment.

ENVIRONMENT =

Defines the HSMS environment where the specified archive is located.

ENVIRONMENT = <u>*STD</u>

Meaning for privileged users: *STD is set to the value *SINGLE-FEATURE. *Meaning for nonprivileged users:* *STD is the environment that is associated with the user's default pubset (the default pubset is defined in the user catalog).

ENVIRONMENT = *SINGLE-FEATURE

The HSMS statement relates only to the SF environment.

ENVIRONMENT = *SYSTEM-MANAGED(...)

The HSMS statement relates only to the specified SM pubset environment.

CATALOG-ID = <cat-id>

Catalog ID of the SM pubset to which the HSMS statement applies.

SAVE-VERSION-NAME = <u>*ANY</u> / <name 1..8>

The save versions to be used for selection can be selected using the names assigned to them at creation time as the selection criteria.

Unless otherwise specified, the save versions are selected irrespective of their names.

SAVE-VERSION-DATE =

The save versions to be used for file selection can be selected using their creation date as the selection criteria.

In combination with explicit specification of a save version name, this operand restricts the selection of save versions to those with both the specified name and creation date.

SAVE-VERSION-DATE = <u>*INTERVAL(...)</u>

The save versions are to be selected using a time interval as the selection criterion. The interval includes all save versions created between CREATED-AFTER and CREATED-BEFORE.

Unless otherwise stated, all save versions starting from the one created first (*EARLIEST-DATE) up to the one created last (*LATEST-DATE) are selected.

CREATED-BEFORE = <u>*LATEST-DATE</u>

The save versions are to be selected irrespective of whether they were created before a specific date.

CREATED-BEFORE = <date with-compl>

The selection is restricted to save versions created on or before the specified date.

CREATED-BEFORE = <integer -99999..0 days>

The selection is restricted to save versions created on or before the specified relative date.

CREATED-AFTER = <u>*EARLIEST-DATE</u>

The save versions are selected irrespective of whether they were created after a specific date.

CREATED-AFTER = <date with-compl>

The save versions are to be selected irrespective of whether they were created after a specific date.

CREATED-AFTER = <integer -99999..0 days>

The selection is restricted to save versions created on or after the specified relative date.

SAVE-VERSION-DATE = *LATEST

Only the most recently created save version in the archive is to be used for selection.

SAVE-VERSION-DATE = <date with-compl>(...)

The last save version that was created on or before the specified date is to be used for the selection.

TIME = 23:59:59 / <time>

The last save version created on or before the specified date and at or before the specified time is to be used for selection.

EXPIRATION-DATE =

The save versions to be used for the job variable selection can be selected using their expiration date as the selection criterion.

In combination with explicit specification of a save name, this operand restricts the selection of save versions to those with both the specified name and the expiration date. For long-term archives, the expiration date of a save version is derived from the file expiration date and for backup archives it is derived from the physical retention period valid for the corresponding save file.

EXPIRATION-DATE = <u>*ANY</u>

The save versions are to be used for the job variable selection irrespective of their expiration date.

EXPIRATION-DATE = *INTERVAL(...)

The save versions to be used for the job variable selection can be selected on the basis of a time interval within which their retention period will expire.

EXPIRATION-BEFORE = <u>*LATEST-DATE</u> / <date with-compl> / <integer -99999..99999 *days*>

This restricts selection to save versions whose retention period expires before the specified date.

EXPIRATION-AFTER = <u>*EARLIEST-DATE</u> / <date with-compl> / <integer -99999..99999 *days*>

This restricts selection to save versions whose retention period expires after the specified date.

DIALOG-JV-SELECT =

Determines whether the job variable set selected by JV-NAMES and other operands is to be further restricted in the dialog.

The operand is only evaluated in the dialog. It is ignored for batch requests.

DIALOG-JV-SELECT = <u>*NO</u>

The selected job variable set is not restricted.

DIALOG-JV-SELECT = *YES

The selected job variable set is output in a screen mask. You can then mark individual files from the set displayed, thereby selecting them for or excluding them from selection. For job variables selected from the *catalog*, the path name and size in bytes are shown in the screen mask. Details on the content of the screen mask are provided in the section "Dialog selection when selecting job variables via catalog IDs" on page 478. For job variables which are selected from an *archive*, the number of true save version (#VERS) of the job variables is displayed along with the date of the last true backup (LAST-SAVE) along with the path name. Details on the content of the screen mask are provided in the section "Dialog selection when selecting job variables from an archive" on page 479.

OUTPUT =

Specifies where the created list is to be output.

OUTPUT = <u>*SELECT-LIST</u>

HSMS writes the created list of job variable names to a temporary file. It can be accessed in a subsequent HSMS statement with JV-NAMES=*SELECTED. The file is automatically deleted at the end of the task.

OUTPUT = <filename 1..54 without-gen-vers>

The created list of job variable names is written to the specified file. It is structured as a SAM file with variable-length records. A SAM file which has already been cataloged may be expanded in order to merge several file name lists.

If the specified file is not a SAM file, the HSMS statement is rejected.

For nonprivileged callers the report files must be under the user's own user ID. If not, coownership is a prerequisite.

Dialog selection when selecting job variables via catalog IDs

//SELECT-JV-NAMES ...,SELECT-FROM=*CATALOG,...,DIALOG-JV-SELECT=*YES,...

SUPPORT = @@@@@@@@@@@@@@@@@@@@@@@@@@@@@@@@@@@@	0000 0000	
00000000000000000000000000000000000000	0000 0000	
	000 0000 000 0000 000 0000 0000 0000 0000 0000 0000 0000 0000 0000 0000 0000 0000 0000 0000 0000 0000 0000 0000 0000 0000 0000 0000 0000 0000 0000 0000 0000 0000 0000 0000 0000	

Key

Column Values	Meaning	
М	Mark column (mark character = job variable is selected, blank = job variable is not selected)	
JV-NAME	Path name of the job variable that can be selected	
#BYTES	Size of the job variable in bytes	

The procedure for selecting job variables is described in the "HSMS Vol. 1" manual [1].

Dialog selection when selecting job variables from an archive

//SELECT-JV-NAMES ...,SELECT-FROM=*ARCHIVE(...),DIALOG-JV-SELECT=*YES,...

SELECT-JV-NAME (FROM ARCHIVE) ENVIRONMENT = @@@@@@@@ SV-NAME = @@@@@@@@@ SV-DATE = @@@@@@@@@@@@@@@@@@@@@@@@@@@@@@@@	#JVS = ARCHIVE-NAME = JV-SAVE-STATE = EXP-DATE =	000000000	00000000000000000000000000000000000000	
M JV−NAME @@@@@@@@@@@@@@@@@@@@@@@@@@@@@@@@@@@@		0 00000 0 000000	AST-SAVE 200000000 200000000 200000000	SYS @@@ @@@ @@@ @@@ @@@ @@@ @@@ @@@ @@@
NEXT-PAGE : (+,-,++,, E, @@@@@@@@@@@@@@@@@@@@@@@@@@@@@@@@			ALL, N: N(200000000000	

Key:

Column Values	Meaning
М	Mark column (mark character = job variable is selected, blank = job variable is not selected)
JV-NAME	Path name of the job variable that can be selected
#SAVES	Number of different save versions that contain this job variable
LAST-SAVE	Date of the last full save of this job variable
SYS	Displays whether there is another job variable with the same name in the system:
YES blank	There is a file with the same job variable. There is no file with the same job variable

The procedure for selecting job variables is described in the "HSMS Vol. 1" manual [1].


SELECT-NODE-FILES Select node files

This statement is used for selecting file names from node archives according to criteria that are meaningful within HSMS. It refers only to backups or archivals of a BS2000-UFS (POSIX) or node S0.

This HSMS statement causes a list of file names to be compiled and optionally written to a file that can subsequently be referred to in an action statement. The criteria used for selection are not documented.

This statement has different formats for nonprivileged users and HSMS administrators. Privileged operands or operand values are highlighted in gray.

Format



(part 1 of 2)



(part 2 of 2)

PATH-NAMES =

Serves to specify the path names of the node files of a BS2000-UFS (POSIX) or node S0 to be selected. Specification of this operand is mandatory.

The user can further restrict the selection made here by means of other operands, e.g. by EXCEPT-PATH-NAMES.

If node files from several different node S0s are specified when selecting from a system archive, the same system archive must be assigned to all these node S0s.

The option of selecting the node files of other users or node files of remote node S0s is restricted to the HSMS administrator.

More information about path names can be found in the "HSMS Vol. 1" manual [1].

PATH-NAMES = *OWN

*OWN is equivalent to " / " (*root*), subject to the restriction that the user must be the owner of all the node files.

Meaning for the HSMS administrator:

The system is to select all node files and directories belonging to the user ID *root* and which reside on the central BS2000-UFS nodes in the specified environment.

Meaning for nonprivileged users:

The system is to select all node files and directories belonging to the user and which reside on the central BS2000-UFS in the specified environment.

PATH-NAMES = *ALL

Meaning for the HSMS administrator:

The system is to select all node files that reside on the local BS2000-UFS and on a connected node S0 under HSMS control in the specified environment. The selection is made from the directory file for node files. *ALL is equivalent to " / ".

Meaning for the nonprivileged user:

All node files that reside on the local BS2000-UFS in the specified environment and which meet the following conditions are to be selected:

- If the node files are to be selected from a long-term archive, the nonprivileged user must have had read access to the files at save time.
- If the node files are to be selected from a backup archive, the nonprivileged user must be the owner of the files.

The selection is made from the directory file for node files.

PATH-NAMES = *SELECTED

The path names of the node files to be selected are to be taken from a list that was compiled within the same HSMS run by means of the HSMS statement SELECT-NODE-FILES.

PATH-NAMES = *FROM-FILE(...)

The path names of the node files to be selected are to be taken from a file. The nonprivileged caller must be owner or co-owner of this file. This list file must be a SAM file with variable-length records containing one path name per record. Only path names of node files are permitted in this list.

LIST-FILE-NAME = <filename 1..54 without-gen-vers>

BS2000 path name of the list file.

PATH-NAMES = *FROM-LIBRARY-ELEMENT(...)

The path names of the node files which are to be selected are taken from a PLAM library element (type S). The library element consists of records of variable length and contains one path name per record.

LIBRARY = <filename 1..54 without-gen-vers>

Name of the PLAM library.

ELEMENT = <composed-name 1..64 with-under>

Name of the type-S element. The element of the highest existing version is used.

PATH-NAMES = *PATH-NAME(...)

The path name of the file to be selected is specified directly.

PATH = <posix-pathname 1..1023 with-wild>

Path name of the node file.

NODE-ID =

This operand is only available to the HSMS administrator. Physical location of the node file to be selected.

NODE-ID = <u>*BS2000-UFS</u>

The node file resides on the local BS2000-UFS in the branch which corresponds with the specified environment.

NODE-ID = *ALL

The local BS2000-UFS and all existing node S0s are searched for the node file.

NODE-ID = <posix-filename 1..48 with-wild>

Name of the node S0 on which the node file resides. The node S0 which is defined with //MODIFY-NODE-PARAMETERS is mounted under the directory /HSMS/<node-id> in POSIX, and access takes place via NFS.

EXCEPT-PATH-NAMES =

Serves to specify node files that are to be excluded from selection.

EXCEPT-PATH-NAMES = <u>*NONE</u>

All node files specified with the PATH-NAMES operand are to be selected.

EXCEPT-PATH-NAMES = *FROM-FILE(...)

The path names of the node files to be excluded from selection are to be taken from a file. The nonprivileged caller must be owner or co-owner of this file. This list file must be a SAM file with variable-length records containing one path name per record.

LIST-FILE-NAME = <filename 1..54 without-gen-vers>

BS2000 path name of the list file.

EXCEPT-PATH-NAMES = *FROM-LIBRARY-ELEMENT(...)

The path names of the node files which are not to be selected are taken from a PLAM library element (type S). The library element consists of records of variable length and contains one path name per record.

LIBRARY = <filename 1..54 without-gen-vers>

Name of the PLAM library.

ELEMENT = <composed-name 1..64 with-under>

Name of the type-S element. The element of the highest existing version is used.

EXCEPT-PATH-NAMES = *PATH-NAME(...)

The path name of the node file to be excluded from selection is specified directly. The first character of the path names must not be a hyphen.

The path names may contain wildcards. Note, however, that only the HSMS administrator may use wildcards for node ID specification. Depending on the values specified for SELECT-FROM, the wildcards are replaced according to the file names in the node list or the directory file.

PATH = <posix-pathname 1..1023 with-wild>

Path name of the node file.

NODE-ID =

This operand is only available to the HSMS administrator. Physical location of the node file to be excluded from selection.

NODE-ID = <u>*BS2000-UFS</u>

The node file resides on the local BS2000-UFS in the branch which corresponds with the specified environment.

NODE-ID = *ALL

The node files on the local BS2000-UFS and on all existing node S0s are excluded.

NODE-ID = <posix-filename 1..48 with-wild>

Name of the node S0 which is to be excluded.

SELECT-FROM =

Defines that the node files are to be selected from an archive.

SELECT-FROM = <u>*ARCHIVE(...)</u>

The node files are to be selected from an archive.

ENVIRONMENT =

HSMS environment in which the archive is defined.

ENVIRONMENT = <u>*NODE-STD</u>

The environment is derived from either:

- The PATH-NAMES=*PATH-NAME(NODE-ID) operand or
- The list of node IDs which is referenced in the file using the PATH-NAMES=*FROM-FILE(LIST-FILE-NAME) operand.

For a workstation, this is the environment in which the HSMS statement MODIFY-NODE-PARAMETERS is performed.

For a privileged user under BS2000-UFS, it is a SINGLE-FEATURE environment; for a nonprivileged user *NODE-STD takes the value of the environment in which the home directory of the user is defined.

If the affected node files are located in different environments the statement is rejected with the message HSM0530.

ENVIRONMENT = *SINGLE-FEATURE

The archive is defined in the SF environment.

ENVIRONMENT = *SYSTEM-MANAGED(...)

The archive is defined in the specified SM pubset environment.

CATALOG-ID = <cat-id>

Catalog ID of the SM pubset environment.

ARCHIVE-NAME =

Name of the archive used for selection.

If the archive directory is protected by a password, this password must be entered by means of the ADD-PASSWORD command prior to statement entry. This also applies to HSMS administrators.

To enable nonprivileged users to use another user's archive, the archive must contain read access (USER-ACCESS=*ALL-USERS and ACCESS=*READ), or co-ownership of the archive directory.

ARCHIVE-NAME = <u>*SYSNODEBACKUP</u>

The node files are to be selected from the assigned default system backup archive.

ARCHIVE-NAME = *SYSNODEARCHIVE

The node files are to be selected from the assigned default long-term system archive.

ARCHIVE-NAME = <filename 1..22 without-cat-gen-vers>

The node files are to be selected from the specified private archive.

SAVE-VERSION-NAME = <u>*ANY</u> / <name 1..8>

The save versions to be used for file selection can be selected using the names assigned to them at creation time as the selection criterion.

Unless otherwise specified, the save versions are selected irrespective of their names.

SAVE-VERSION-DATE =

The save versions to be used for file selection can be selected using their creation date as the selection criterion.

In combination with explicit specification of a save version name this operand restricts the selection of save versions to those with both the specified name and creation date.

SAVE-VERSION-DATE = <u>*INTERVAL(...)</u>

Serves to select the save versions using a time interval as the selection criterion. The interval includes all save versions created between CREATED-AFTER and CREATED-BEFORE.

Unless otherwise specified, all save versions, starting with the one created first (*EARLIEST-DATE) up to the one created last (*LATEST-DATE), are selected.

CREATED-BEFORE = <u>*LATEST-DATE</u>

The save versions are to be selected irrespective of whether they were created before a specific date.

CREATED-BEFORE = <date with-compl>

Restricts selection to save versions created on or before the specified date.

CREATED-BEFORE = <integer -99999..0 days>

Restricts selection to save versions created on or before the specified relative date.

CREATED-AFTER = <u>*EARLIEST-DATE</u>

The save versions are to be selected irrespective of whether they were created after a specific date.

CREATED-AFTER = <date with-compl>

Restricts selection to save versions created on or after the specified date.

CREATED-AFTER = <integer -99999..0 days>

Restricts selection to save versions created on or after the specified relative date.

SAVE-VERSION-DATE = *LATEST

Only the most recently created save version in the archive is to be used for selection.

SAVE-VERSION-DATE = <date with-compl>(...)

The last save version created on or before the specified date is to be used for selection.

TIME = 23:59:59 / <time>

The last save version created at or before the specified date and time is to be used for selection.

EXPIRATION-DATE =

The save versions to be used for file selection can be selected using their expiration date as the selection criterion.

In combination with explicit specification of a save version name this operand restricts the selection of save versions to those with both the specified name and the expiration date.

With long-term archives, the expiration date of a save version is derived from the file expiration date, with backup archives it is derived from the physical retention period valid for the corresponding save file.

EXPIRATION-DATE = <u>*ANY</u>

The save versions are to be used for file selection irrespective of their expiration date.

EXPIRATION-DATE = *INTERVAL(...)

The save versions to be used for file selection can be selected on the basis of a time interval within which their retention period will expire.

EXPIRATION-BEFORE = <u>*LATEST-DATE</u> / <date with-compl> / <integer -99999..99999 *days*>

Restricts selection to save versions whose retention period expires before the specified date.

EXPIRATION-AFTER = <u>*EARLIEST-DATE</u> / <date with-compl> / <integer -99999..99999 *days*>

Restricts selection to save versions whose retention period expires after the specified date.

FILE-SAVE-STATE =

Serves to select the node files according to their save type, i.e. depending on whether and how they were saved.

FILE-SAVE-STATE = <u>*ANY</u>

The node files are to be selected irrespective of whether and how they were saved.

FILE-SAVE-STATE = *SAVED(...)

Restricts selection to saved node files.

TYPE =

Serves to select the node files using their save type as the selection criterion.

TYPE = <u>*ANY</u>

The node files are to be selected irrespective of their save type.

TYPE = *MODIFIED-DURING-SAVE

Restricts selection to node files which were opened while being saved.

FILE-SAVE-STATE = *CATALOGED-NOT-SAVED

Restricts selection to node files which were not saved but which are indicated in the archive directory (save type CNS). These can be

- node files which were not saved during an incremental backup because they were not modified
- or node files which could not be saved due to an error.

SELECTION-BOUNDARY =

Defines which part of the node file tree is used for file name expansion.

SELECTION-BOUNDARY = <u>*ALL-FILE-SYSTEMS</u>

All node files and directories specified with the PATH-NAMES operand will be processed.

Any node files and directories subordinated to a directory to be processed will be included in the selection.

Node files and directories will be selected from all levels of the file tree.

SELECTION-BOUNDARY = *SPECIFIED-PATHS

All node files and directories specified with the PATH-NAMES operand will be processed.

For directories, only their inodes will be included. Any node files and directories subordinated to a directory to be processed will be ignored.

OUTPUT =

Specifies where the created list of file names is to be output.

OUTPUT = <u>*SELECT-LIST</u>

The created list of file names is written to a temporary file. It can be accessed with PATH-NAMES=*SELECTED in a subsequent HSMS statement. The file is automatically deleted at the end of the task.

OUTPUT = <filename 1..54 without-gen-vers>

The created list of file names is written to the specified file. It is structured as a SAM file with variable-length records. A SAM file which has already been cataloged may be expanded in order to merge several file name lists.

If the specified file is not a SAM file, the HSMS statement will be rejected.

For nonprivileged callers the report files must be under the user's own user ID. If not, coownership is a prerequisite.

Example

The HSMS administrator selects all the node files located in the default system archive.

```
//SELECT-NODE-FILES PATH-NAMES=*ALL, -
// OUTPUT=HSMS.SELECTION1
```

 All the node files in the archive SYSNODEBACKUP are selected and saved in the file HSMS.SELECTION1.

SHOW-ARCHIVE Show archive directory

This statement provides information on files, node files, job variables, save files, save versions and volumes listed in an HSMS archive. The scope of output depends on the user's access rights:

- The HSMS administrator can display in full all objects in the archive.
- If a nonprivileged user is the owner or co-owner of this archive, he or she can have his own objects (files, node files, job variables, save files) displayed from the archive. Nonprivileged users can also display files and job variables of which they are coowners.

In addition to output to SYSOUT or SYSLST or to a file, the statement also supports structured output to an S variable.

This statement has different formats for nonprivileged users and HSMS administrators. Privileged operands or operand values are highlighted in gray.

Format

SHOW-ARCHIVE AI	ias: SHA
ARCHIVE-NAME = <u>*SYSBACKUP</u> / *SYSARCHIVE / *SYSMIGRATE / *SYSNODEBACKUP /	
*SYSNODEARCHIVE / *BY-DIRECTORY-NAME() /	
<filename 122="" without-cat-gen-vers=""></filename>	
* BY-DIR ECTORY -NAME ()	
DIRECTORY-NAME = <filename 154="" without-gen-vers=""></filename>	
,ENVIRONMENT = <u>*STD</u> / *NODE-STD / *SINGLE-FEATURE / *SYSTEM-MANAGED()	
*SYSTEM-MANAGED()	
CAT ALOG -ID = <cat-id></cat-id>	
, SELECT = <u>*FILES()</u> / *NODE-FILES() / *JV() / *SAVE-VERSIONS() / *SAVE-FILES() / *VOLUMES()	
<u>*FILES()</u>	
FILE-NAMES = <u>*OWN</u> / *ALL / list-poss(20):	
<filename 180="" with-wild="" without-vers=""> / <partial-filename 279="" with-wild=""></partial-filename></filename>	•
, SAVE-V ERSION-NAME = <u>*ANY</u> / <name 18=""></name>	
, SAVE-VERSION-DATE = <u>*INTERVAL() / *LATEST / <date with-compl="">()</date></u>	
<u>*INTERVAL()</u>	
CREATED-BEFORE = <u>*LATEST-DATE</u> / <date with-compl=""> / <integer -999990="" a<="" td=""><td>lays></td></integer></date>	lays>
,CREATED-AFTER = <u>*EARLIEST-DATE</u> / <date with-compl=""> / <integer -999990<="" td=""><td>days></td></integer></date>	days>
<date with-compl="">()</date>	
TIME = <u>23:59:59</u> / <time></time>	
,EXPIRATION-DATE = <u>*ANY</u> / *INTERVAL()	
*INTERVAL()	
EXPIRATION-BEFORE = <u>*LATEST-DATE</u> / <date with-compl=""> /</date>	
<integer -9999999999="" days=""></integer>	
, EXPIRATION-AFTER = <u>*EARLIEST-DATE</u> / <date with-compl=""> /</date>	
<integer -999999.99999="" days=""></integer>	

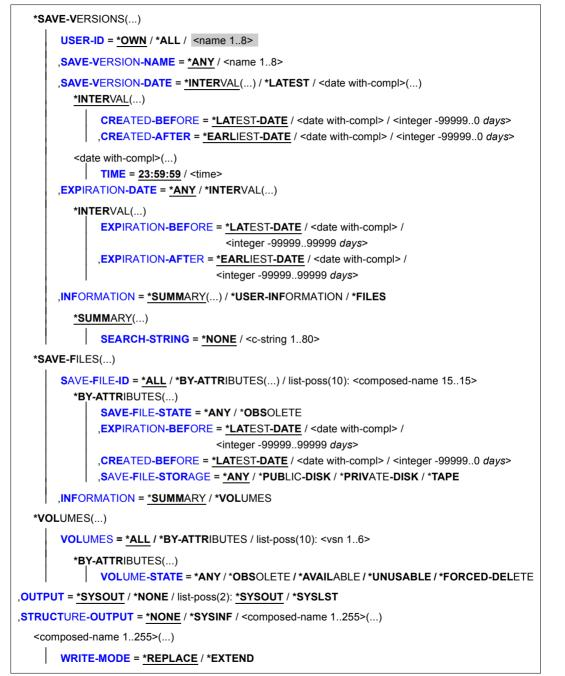
(part 1 of 4)



(part 2 of 4)



(part 3 of 4)



(part 4 of 4)

ARCHIVE-NAME =

Name of the archive whose objects are to be displayed. The default system archives can be accessed via their symbolic names.

When displaying files and job variables, the default system archives are selected via the catalog ID of the specified BS2000 files or job variables or, for node files, via the node ID.

If files on several different pubsets/node S0s are specified, and if they are to be output from a default system archive, the same default system archive must be assigned to all pubsets/node S0s; otherwise the HSMS statement will be rejected. To prevent this you should only specify files from *one* pubset/node S0 in each request.

When displaying save files, save versions and volumes, the following applies with regard to the use of symbolic archive names:

- If *SYSNODEBACKUP or *SYSNODEARCHIVE is specified, the default system archive for node files assigned to the local BS2000-UFS for the environment.
- If a symbolic archive name for BS2000 is specified, the standard system archive of the user's standard pubset is found for the nonprivileged user if an SF environment is selected. For the HSMS administrator it is a prerequisite that the same standard system archive is assigned for all SF pubsets.
- If a default system archive for node files is assigned to the node S0 of a workstation, it can only be assigned via its name and not via the symbolic name.

If the archive directory is protected by a password, this password must first be entered by means of the ADD-PASSWORD command. This applies to HSMS administrators as well.

So that the nonprivileged user can use the archive of another user, read access must exist for that archive (USER-ACCESS=*ALL-USERS and ACCESS=*READ) or you must have co-ownership of the directory of the archive.

ARCHIVE-NAME = <u>*SYSBACKUP</u>

Information is provided on objects in the assigned default system archive for backup in the specified environment.

ARCHIVE-NAME = *SYSARCHIVE

Information is provided on objects in the assigned default system archive for archival in the specified environment.

ARCHIVE-NAME = *SYSMIGRATE

Information is provided on objects in the assigned default system archive for migration in the specified environment.

ARCHIVE-NAME = *SYSNODEBACKUP

Information is provided on objects in the assigned default system archive for backup of node files.

ARCHIVE-NAME = *SYSNODEARCHIVE

Information is provided on objects in the assigned default system archive for archival of node files.

ARCHIVE-NAME = *BY-DIRECTORY-NAME(...)

This operand value is permissible only if the directory file concerned contains the names of BS2000 files.

Information is provided on objects in a directory which does not have to belong to an HSMS archive (e.g. a directory for data transfer or and ARCHIVE directory file. In such instances, the directory can have been created without a catalog ID.

DIRECTORY-NAME = <filename 1..54 without-gen-vers>

Path name of the directory file.

ARCHIVE-NAME = <filename 1..22 without-cat-gen-vers>

Information is provided on objects in the specified archive.

ENVIRONMENT =

Defines the HSMS environment where the specified archive is located.

ENVIRONMENT = <u>*STD</u>

The archive is in the default environment for DMS archives:

- For privileged users: *STD is set to the value *SINGLE-FEATURE.
- *For nonprivileged users:* *STD is the environment that is associated with the user's default pubset (the default pubset is defined in the user catalog).

ENVIRONMENT = *NODE-STD

The environment is derived from either:

- the PATH-NAMES=*PATH-NAME(NODE-ID) operand or
- the node IDs of the node files which are referenced using the PATH-NAMES operand.

For a workstation, this is the environment in which the HSMS statement MODIFY-NODE-PARAMETERS is performed.

For a privileged user under BS2000-UFS, it is the SINGLE-FEATURE environment; for a nonprivileged user, *NODE-STD takes the value of the environment in which the home directory of the user is defined.

If the affected node files reside in different environments the statement is rejected with the message HSM0530.

ENVIRONMENT = *SINGLE-FEATURE

The HSMS statement relates only to the SF environment.

ENVIRONMENT = *SYSTEM-MANAGED(...)

The archive is in the specified SM pubset environment.

CATALOG-ID = <cat-id>

Catalog ID of the SM pubset to which the HSMS statement applies.

SELECT =

Determines whether information on files, job variables, save versions, save files or volumes is to be displayed.

SELECT = <u>*FILES(...</u>)

Information on the files managed in the archive is displayed. During output, the files are sorted primarily according to file name and secondarily according to the time of backup. Among other things, the file name, file version, time of backup, expiration date, save type and volume are displayed.

Details on the content of the screen mask(s) are provided starting on page 514.

FILE-NAMES =

Specifies the files for which information is to be displayed. Only files on an available pubset can be displayed and only if the user ID has a JOIN entry for this pubset. The user can further restrict the selection made here by means of other operands.

All nonprivileged users can also select files belonging to other user IDs if they are co-owners of these files.

FILE-NAMES = <u>*OWN</u>

Information is displayed on all files of the user's own ID residing on all pubsets. The selection is made using the names listed in the directory file.

FILE-NAMES = *ALL

Information is displayed on all files residing on all pubsets.

In the case of nonprivileged users, only those files of which they are the owner or co-owner are output.

FILE-NAMES = list-poss(20): <filename 1..80 without-vers-with-wild> / <partial-filename 2..79 with-wild>

The path names of the files on which information is to be displayed are specified directly. A list of up to 20 names may be specified. Only path names of BS2000 files are permitted in the list.

The BS2000 file names may be specified as fully or partially qualified names, with or without a catalog/user ID. If required, the file name is extended by the user ID of the request and with the catalog ID which is taken either from the specified environment or from the default catalog ID of the user ID.

You can also use wildcard syntax to select the files. The wildcards are replaced according to the file names listed in the archive directory.

SAVE-VERSION-NAME = <u>*ANY</u> / <name 1..8>

Includes the save version in the selection according to the name assigned to it at creation.

The option of selecting save versions that were created by other users is restricted to the HSMS administrator.

Unless otherwise specified, the save versions are included in the selection irrespective of their names.

SAVE-VERSION-DATE =

Includes the save version in the selection according to its creation date. If a save version was selected by its name, only those save versions having the save name are selected by the creation date.

SAVE-VERSION-DATE = <u>*INTERVAL(...)</u>

Serves to select the save versions using a time interval as the selection criterion. The interval includes all save versions created between CREATED-AFTER and CREATED-BEFORE.

Unless otherwise specified, all save versions, starting with the one created first (*EARLIEST-DATE) up to the one created last (*LATEST-DATE), are selected.

CREATED-BEFORE = <u>*LATEST-DATE</u>

The save versions are to be selected irrespective of whether they were created before a specific date.

CREATED-BEFORE = <date with compl>

Restricts selection to save versions created on or before the specified date.

CREATED-BEFORE = <integer -99999..0 days>

Restricts selection to save versions created on or before the specified relative date.

CREATED-AFTER = <u>*EARLIEST-DATE</u>

The save versions are to be selected irrespective of whether they were created after a specific date.

CREATED-AFTER = <date with compl>

Restricts selection to save versions created on or after the specified date.

CREATED-AFTER = <integer -99999..0 days>

Restricts selection to save versions created on or after the specified relative date.

SAVE-VERSION-DATE = *LATEST

Only the most recently created save version in the archive is to be included in the selection.

SAVE-VERSION-DATE = <date with-compl>(...)

Includes the last save version created on or before the specified date in the selection.

TIME = 23:59:59 / <time>

Includes the last save version created at or before the specified date and time in the selection.

EXPIRATION-DATE =

The save versions to be used for file selection can be selected using their expiration date as the selection criterion.

If the save version was selected by its name, only save versions having this name are selected via the expiration date.

With long-term archives, the expiration date of a save version is derived from the file expiration date; with all other archives it is derived from the physical retention period valid for the corresponding save file.

EXPIRATION-DATE = <u>*ANY</u>

The save versions are to be used for file selection irrespective of their expiration date.

EXPIRATION-DATE = *INTERVAL(...)

The save versions to be used for file selection can be selected on the basis of a time interval within which their retention period will expire.

EXPIRATION-BEFORE = <u>*LATEST-DATE</u>

The save versions are selected irrespective of whether or not their retention period expires before a given date.

EXPIRATION-BEFORE = <date with-compl> / <integer -99999..99999 days>

Restricts selection to save versions whose retention period expires before the specified date.

EXPIRATION-AFTER = <u>*EARLIEST-DATE</u>

The save versions are selected irrespective of whether or not their retention period expires after a given date.

EXPIRATION-AFTER = <date with-compl> / <integer -99999..99999 days>

Restricts selection to save versions whose retention period expires on or after the specified date.

FILE-SAVE-STATE =

File selection depends on whether or how they were saved (save type).

FILE-SAVE-STATE = <u>*ANY</u>

The files are to be selected irrespective of whether and how they were saved.

FILE-SAVE-STATE = *SAVED(...)

Restricts selection to saved files.

TYPE =

Serves to select the files using their save type as the selection criterion (save type).

TYPE = <u>*ANY</u>

The files are to be selected irrespective of their save type.

TYPE = *FULL-FILE

Restricts selection to files saved by a full backup (save type FULL).

TYPE = *PARTIAL-FILE

Restricts selection to files saved by a partial backup (save type PART).

TYPE = *MIGRATED-FILE

Restricts selection to files which have been migrated and whose catalog entry has been saved (save type MIGF).

TYPE = *FGG-INDEX

Restricts selections to files containing the index of a file generation group (save type FGGI).

TYPE = *CATALOG-ENTRY

Restricts selection to files for which only the catalog entry was saved (from tape or disk); save type CATL.

TYPE = *WITH-PLAM-INFO

Only library files for which the element structure was also saved are selected (save type FULB or PARB). Only with these libraries can individual elements be restored with the RESTORE-LIBRARY-ELEMENTS statement.

FILE-SAVE-STATE = *CATALOGED-NOT-SAVED(...)

Restricts selection to files which were not saved but which are indicated in the archive directory (save type CNS). These can be

- files which were not saved during an incremental backup because they were not modified
- or files which could not be saved due to an error.

TYPE =

The files can be selected according to the reason why they were not saved.

TYPE = <u>*ANY</u>

The files are selected irrespective of the reason why they were not saved.

TYPE = *OPEN-ERROR

Restricts selection to files which could not be saved because an error occurred when the file was opened.

SHOW-FILE-VERSIONS =

Determines the extent to which different save versions of a file are displayed on the screen.

SHOW-FILE-VERSIONS = <u>*DIFFERENT</u>

Restricts output to save versions of a file containing modifications made since the last time the file was saved, i.e. a version having a different version number or a different internal file name (coded file ID, CFID).

SHOW-FILE-VERSIONS = *LATEST

Only the latest save version of each file is displayed.

SHOW-FILE-VERSIONS = *ALL

All save versions of a file are displayed.

INFORMATION =

Specifies the scope of the information that is output.

INFORMATION = *SUMMARY

The file name, file version, backup time, expiration date and backup type are output. Details on the content of the screen mask are provided in the section "Output with SELECT=*FILES and INFORMATION=*SUMMARY" on page 514.

INFORMATION = *VOLUMES

The file name, backup time, and a list (maximum 3) of the different volumes are output. If the file was backed up to disk, the catalog ID of the disk is output in the format:<cat-id 1..4>: (in other words enclosed in colons). Details on the content of the screen mask are provided in the section "Output with

SELECT=*FILES and INFORMATION=*VOLUMES" on page 516.

INFORMATION = *ORIGINAL

With backup archives the output takes place as for INFORMATION=*SUMMARY: The file name, file version, backup time, release date and the backup type are output (as for INFORMATION=*SUMMARY).

With long-term archives the original date and time are output:

- in the screen display instead of the backup time and release date
- in the S variables display as additional variables

Details of the screen mask are provided in the section "Output with SELECT=*FILES and INFORMATION=*ORIGINAL" on page 517.

SELECT = *NODE-FILES(...)

Information on the node files of a BS2000-UFS (POSIX) or node S0 managed in the archive is displayed. During output, the node files are sorted primarily according to file name and secondarily according to the time of backup. Among other things, the file name, file version, time of backup, expiration date, save type and volume are displayed.

Details on the content of the screen mask(s) are provided starting on page 522.

PATH-NAMES =

Path names of the node files about which information is to be displayed.

Nonprivileged users are restricted to specifying their own node files residing on the central BS2000 node S0.

The selection can be further restricted by means of other operands. More information about path names can be found in the "HSMS Vol. 1" manual [1].

PATH-NAMES = *OWN

*OWN is equivalent to " / " (*root*), subject to the restriction that the user must be the owner of all the node files.

Meaning for the HSMS administrator:

Information is displayed about all node files of the user ID *root* residing on the central BS2000-UFS in the specified environment.

Meaning for the nonprivileged user:

Information is displayed about all node files of the user's own ID residing on the local BS2000-UFS in the specified environment.

The selection is made using the directory file for node files.

PATH-NAMES = *ALL

Meaning for the HSMS administrator:

All node files are selected which reside on the local BS2000-UFS and on a decentral node S0 which is under HSMS control in the specified environment. The selection is made using the directory file for node files. *ALL is equivalent to "/".

Meaning for nonprivileged users:

All node files are selected which reside on the local BS2000-UFS in the specified environment and which meet the following conditions:

- If the node files are taken from a long-term archive, the nonprivileged user must have read permission at backup.
- If the node file are taken from a backup archive, the nonprivileged user must be the owner of the files.

*ALL is equivalent to "/", subject to the restrictions listed above.

PATH-NAMES = *PATH-NAME(...)

The path name of the node file to be selected is specified directly.

PATH = <posix-pathname 1..1023 with-wild>

Path name of the node file.

NODE-ID =

This operand is only available to the HSMS administrator. Physical location of the node file to be selected.

NODE-ID = <u>*BS2000-UFS</u>

The node file resides on the central BS2000-UFS in the specified environment.

NODE-ID = *ALL

The node file resides on the central BS2000-UFS or on one of the decentralized node S0s under HSMS control in the specified environment.

NODE-ID = <posix-filename 1..48 with-wild>

Name of the node S0 on which the node file resides. The node S0 which is defined with //MODIFY-NODE-PARAMETERS is mounted under the directory /HSMS/<node-id> in POSIX, and access takes place via NFS.

SELECTION-BOUNDARY =

Defines which part of the node file tree is used for file name expansion.

SELECTION-BOUNDARY = <u>*ALL-FILE-SYSTEMS</u>

All node files and directories specified with the PATH-NAMES operand will be processed.

Any node files and directories subordinated to a directory to be processed will be included in the selection.

Node files and directories will be selected from all levels of the file tree.

SELECTION-BOUNDARY = *SPECIFIED-PATHS

All node files and directories specified with the PATH-NAMES operand will be processed.

For directories, only their inodes will be included. Any node files and directories subordinated to a directory to be processed will be ignored.

SAVE-VERSION-NAME = <u>*ANY</u> / <name 1..8>

The save versions to be used for file selection can be selected using the names assigned to them at creation time as the selection criterion.

The option of selecting save versions created by other users is restricted to the HSMS administrator.

Unless otherwise specified, the save versions are selected irrespective of their names.

SAVE-VERSION-DATE =

The save versions to be used for file selection can be selected using their creation date as the selection criterion.

In combination with explicit specification of a save version name this operand restricts the selection of save versions to those with both the specified name and creation date.

SAVE-VERSION-DATE = <u>*INTERVAL(...)</u>

Serves to select the save versions using a time interval as the selection criterion. The interval includes all save versions created between CREATED-AFTER and CREATED-BEFORE.

Unless otherwise specified, all save versions, starting with the one created first (*EARLIEST-DATE) up to the one created last (*LATEST-DATE), are selected.

CREATED-BEFORE = <u>*LATEST-DATE</u>

The save versions are to be selected irrespective of whether they were created before a specific date.

CREATED-BEFORE = <date with-compl>

Restricts selection to save versions created on or before the specified date.

CREATED-BEFORE = <integer -99999..0 days>

Restricts selection to save versions created on or before the specified relative date.

CREATED-AFTER = <u>*EARLIEST-DATE</u>

The save versions are to be selected irrespective of whether they were created after a specific date.

CREATED-AFTER = <date with-compl>

Restricts selection to save versions created on or after the specified date.

CREATED-AFTER = <integer -99999..0 days>

Restricts selection to save versions created on or after the specified relative date.

SAVE-VERSION-DATE = *LATEST

Only the most recently created save version in the archive is to be used for selection.

SAVE-VERSION-DATE = <date with-compl>(...)

The last save version created on or before the specified date is to be used for selection.

TIME = 23:59:59 / <time>

The last save version created at or before the specified date and time is to be used for selection.

EXPIRATION-DATE =

The save versions to be used for file selection can be selected using their expiration date as the selection criterion.

In combination with explicit specification of a save version name this operand restricts the selection of save versions to those with both the specified name and the expiration date.

With long-term archives, the expiration date of a save version is derived from the file expiration date, with backup archives it is derived from the physical retention period valid for the corresponding save file.

EXPIRATION-DATE = <u>*ANY</u>

The save versions are to be used for file selection irrespective of their expiration date.

EXPIRATION-DATE = *INTERVAL(...)

The save versions to be used for file selection can be selected on the basis of a time interval within which their retention period will expire.

EXPIRATION-BEFORE = <u>*LATEST-DATE</u>

The save versions are selected irrespective of whether or not their retention period expires before a given date.

EXPIRATION-BEFORE = <date with-compl> / <integer -99999..99999 days>

Restricts selection to save versions whose retention period expires before the specified date.

EXPIRATION-AFTER = <u>*EARLIEST-DATE</u>

The save versions are selected irrespective of whether or not their retention period expires after a given date.

EXPIRATION-AFTER = <u>*EARLIEST-DATE</u> / <date with-compl> / <integer -99999..99999 *days*>

Restricts selection to save versions whose retention period expires after the specified date.

FILE-SAVE-STATE =

Serves to select the node files according to their save type, i.e. depending on whether and how they were saved (save type).

FILE-SAVE-STATE = <u>*ANY</u>

The node files are to be selected irrespective of whether and how they were saved.

FILE-SAVE-STATE = *SAVED(...)

Restricts selection to saved node files.

TYPE =

Serves to select the node files using their save type as the selection criterion.

TYPE = <u>*ANY</u>

The node files are to be selected irrespective of their save type.

TYPE = *MODIFIED-DURING-SAVE

Restricts selection to node files which were opened while being saved.

FILE-SAVE-STATE = *CATALOGED-NOT-SAVED

Restricts selection to node files which were not saved but which are indicated in the archive directory (save type CNS). These can be node files which were not saved during an incremental backup because they were not modified or node files which could not be saved due to an error.

SHOW-FILE-VERSIONS =

Determines the extent to which different save versions of a node file are included in the information displayed.

SHOW-FILE-VERSIONS = <u>*LATEST</u>

Information is to be displayed only about the most recently created save versions containing the node files.

SHOW-FILE-VERSIONS = *ALL

Information is to be displayed about all save versions of the node files (including CNS backups).

INFORMATION =

Specifies the scope of the information that is output.

INFORMATION = *SUMMARY

The file name, file version, backup time, expiration date and backup type are output. Details on the content of the screen mask are provided in the section "Output with SELECT=*NODE-FILES and INFORMATION=*SUMMARY" on page 522.

INFORMATION = *VOLUMES

The file name, backup time, and a list of the different volumes (maximum 3) are output. If the file was backed up to disk, the catalog ID of the disk is output in the format:<cat-id 1..4>: (in other words enclosed in colons).

Details on the content of the screen mask are provided in the section "Output with SELECT=*NODE-FILES and INFORMATION=*VOLUMES" on page 524.

SELECT = *JV(...)

Information on the job variables managed in the archive is displayed.

For output, the job variables are sorted primarily according to name and secondarily according to the time they were saved. Among other things, the name, backup time, expiration date and volume are displayed.

Details on the content of the screen mask(s) are provided starting on page 519.

JV-NAMES =

Specifies the job variables for which information is to be displayed.

All nonprivileged users can also specify job variables belonging to other user IDs if they are co-owners of these job variables.

JV-NAMES = <u>*OWN</u>

Information on all job variables of the user's own ID residing on all pubsets is displayed.

JV-NAMES = *ALL

Information on all job variables of all user IDs residing on all pubsets is displayed.

In the case of nonprivileged users, only those job variables are output of which they are the owner or co-owner.

JV-NAMES = list-poss(20): <filename 1..80 without-gen-vers-with-wild> / <partial-filename 2..79 with-wild>

The path names of the job variables for which information is to be displayed are specified directly. A list of up to 20 names may be specified.

The job variable names may be specified as fully or partially qualified names, with or without a catalog/user ID. If required, the job variable names can be extended by the user ID of the request and the default catalog ID of the user ID.

You can also use wildcard syntax to select the job variables. The wildcards are replaced on the basis of the job variables listed in the archive directory.

SAVE-VERSION-NAME = <u>*ANY</u> / <name 1..8>

For a description of this suboperand, see the suboperand of the same name under the FILES operand (see page 498).

SAVE-VERSION-DATE = <u>*INTERVAL(...)</u> / *LATEST / <date with-compl>(...)

For a description of this suboperand, see the suboperand of the same name under the FILES operand (see page 498).

EXPIRATION-DATE = <u>*ANY</u> / *INTERVAL(...)

For a description of this suboperand, see the suboperand of the same name under the FILES operand (see page 499).

INFORMATION =

Specifies the scope of the information that is output.

INFORMATION = *SUMMARY

The job variable name, backup time and expiration date are output. Details on the content of the screen mask are provided in the section "Output with SELECT=*JV and INFORMATION=*SUMMARY" on page 519.

INFORMATION = *VOLUMES

The job variable name, backup time, and a list of the different volumes (maximum 3) are output. If the job variable was backed up to disk, the catalog ID of the disk is output in the format:<cat-id 1..4>: (in other words enclosed in colons).

Details on the content of the screen mask are provided in the section "Output with SELECT=*JV and INFORMATION=*VOLUMES" on page 520.

SELECT = *SAVE-VERSIONS(...)

Information on the save versions managed in the archive is displayed.

Users who are not owners of the archive containing the save versions should note the following:

They can only obtain information on save versions created under their own user ID, and only if the save versions were assigned a save version name at their creation.

Details on the content of the screen mask(s) are provided starting on page 527.

USER-ID =

The save versions can be selected via the user ID under which they were created.

USER-ID = <u>*OWN</u>

Restricts selection to save versions created under the user's own ID.

USER-ID = *ALL

The save versions of all users are selected.

If the definition of the archive and directory permit it, nonprivileged users are also shown all save versions. However, they are only shown those files which they can restore (with their own user ID and of which they are co-owner).

USER-ID = <name 1..8>

Selection is restricted to the save versions of the specified user ID.

SAVE-VERSION-NAME = <u>*ANY</u> / <name 1..8>

For a description of this suboperand, see the suboperand of the same name under the FILES operand (see page 498).

SAVE-VERSION-DATE = <u>*INTERVAL(...)</u> / *LATEST / <date with-compl>(...)

For a description of this suboperand, see the suboperand of the same name under the FILES operand (see page 498).

EXPIRATION-DATE = <u>*ANY</u> / *INTERVAL(...)

For a description of this suboperand, see the suboperand of the same name under the FILES operand (see page 499).

INFORMATION = <u>*SUMMARY(...)</u>

One line is displayed for each save version; the save versions are sorted according to backup time. Among other things, the backup date and time, expiration date, relevant save file ID and save version name with user ID are displayed.

Details on the content of the screen mask are provided in the section "Output with SELECT=*SAVE-VERSIONS and INFORMATION=*SUMMARY (ARCHIVAL and NODE-ARCHIVAL)" on page 527.

SEARCH-STRING =

Specifies whether the output is to be restricted to save versions with particular user information.

SEARCH-STRING = <u>*NONE</u>

All save versions are listed.

SEARCH-STRING = <c-string 1..80>

Restricts the output to save versions which contain the specified string in the user information. The screen mask contains the note that the output has been restricted.

INFORMATION = *USER-INFORMATION

One screen is displayed for each save version. Among other things, this screen contains user information specified by the user during archival.

Details on the content of the screen mask are provided in the section "Output with SELECT=*SAVE-VERSIONS and INFORMATION=*USER-INFORMATION" on page 536.

INFORMATION = *FILES

All (user) files and job variables recorded in the save version are displayed. Details on the content of the screen mask are provided in the section "Output with SELECT=*SAVE-VERSIONS and INFORMATION=*FILES (ARCHIVAL)" on page 529.

SELECT = *SAVE-FILES(...)

Information on the save files managed in the archive is displayed. Details on the content of the screen mask(s) are provided starting on page 537.

SAVE-FILE-ID = <u>*ALL</u>

Information on all save files in the archive is displayed.

SAVE-FILE-ID = *BY-ATTRIBUTES(...)

The save files are selected by their attributes.

SAVE-FILE-STATE =

The save files can be selected by their status.

SAVE-FILE-STATE = *ANY

The save files are selected irrespective of their status.

SAVE-FILE-STATE = *OBSOLETE

Restricts selection to save files whose retention period has expired.

EXPIRATION-BEFORE = <u>*LATEST-DATE</u>

The save versions are selected irrespective of whether or not their retention period expires after a given date.

EXPIRATION-BEFORE = <date with compl>

Restricts selection to save files whose retention period expires on or before the specified date.

CREATED-BEFORE = <u>*LATEST-DATE</u>

The save files are to be selected irrespective of whether they were created before a specific date.

CREATED-BEFORE = <date with compl>

Restricts selection to save versions created on or before the specified date.

CREATED-BEFORE = <integer -99999..0 days>

Restricts selection to save versions created on or before the specified relative date.

SAVE-FILE-STORAGE =

The save files can be selected according to the device class to which they belong.

SAVE-FILE-STORAGE = <u>*ANY</u>

The save files are selected irrespective of the device class to which they belong.

SAVE-FILE-STORAGE = *PUBLIC-DISK

Restricts selection to save files on public disks.

SAVE-FILE-STORAGE = *PRIVATE-DISK

Restricts selection to save files on private disks.

SAVE-FILE-STORAGE = *TAPE

Restricts selection to save files on volumes belonging to the class "TAPE".

SAVE-FILE-ID = list-poss(10): <composed-name 15..15>

Information on the specified save files is displayed. The save file ID is specified in the format S.yymmdd.hhmmss

INFORMATION = <u>*SUMMARY</u>

One line is displayed for each save file; the save files are sorted according to the save file ID and creation time. The following information is displayed:

- save file ID
- creation date
- expiration date
- access rights
- storage level
- volume type
- number of volumes
- parallel runs
- save versions

Details on the content of the screen mask are provided in the section "Output with SELECT=*SAVE-FILES and INFORMATION=*SUMMARY" on page 537.

INFORMATION = *VOLUMES

The volumes used in each parallel run are displayed.

Details on the content of the screen mask are provided in the section "Output with SELECT=*SAVE-FILES and INFORMATION=*VOLUMES" on page 539.

SELECT = *VOLUMES(...)

Information on the volumes managed in the archive is displayed. The following is output:

- volume serial number (VSN)
- save file ID (SFID)
- volume state (VOLUME-STATE)
- expiration date (EXP-DATE)
- device type (DEVICE)
- owner (OWNER: OPERATOR or POOL).

Details on the content of the screen mask are provided in the section "Output with SELECT=*VOLUMES" on page 541.

VOLUMES =

Specifies the volumes for which information is to be displayed.

VOLUMES = <u>*ALL</u>

Information on all volumes in the archive is displayed.

VOLUMES = *BY-ATTRIBUTES(...)

The volumes are selected by their attributes.

VOLUME-STATE =

The volumes can be selected by their status.

VOLUME-STATE = *ANY

The volumes are selected irrespective of their status.

VOLUME-STATE = *OBSOLETE

Restricts selection to the volumes of save files whose retention period has expired.

VOLUME-STATE = *AVAILABLE

Restricts output to the volumes of save files which were not modified after being copied to the volume pool of the archive or whose retention period has elapsed and whose save file was deleted.

VOLUME-STATE = *UNUSABLE

Restricts output to volumes which are marked as unusable due to an error.

VOLUME-STATE = *FORCED-DELETE

Restricts output to volumes whose assigned save file was deleted before the end of the retention period and whose file expiration date has not yet been reached. (If files are written to these volumes before the end of the retention period, the volumes must be removed from the pool, reinitialized and returned to the pool.)

VOLUMES = list-poss(10): <vsn 1..6>

Information on the specified volumes is displayed.

OUTPUT =

Determines the output medium for the desired information. Output generally takes place to SYSLST for batch requests.

OUTPUT = <u>*SYSOUT</u>

The information is output to the logical system file SYSOUT, i.e. it is normally displayed on the screen in interactive mode.

OUTPUT = *SYSLST

The information is output to the logical system file SYSLST. Each mask comprises 43 lines.

OUTPUT = *NONE

The information is not output in text format.

STRUCTURE-OUTPUT =

Controls structured output in S variables (for the variable layout see page 542).

STRUCTURE-OUTPUT = <u>*NONE</u>

No structured output is required.

STRUCTURE-OUTPUT = *SYSINF

Structured output is directed to the SYSINF S variable stream.

STRUCTURE-OUTPUT = <composed-name 1..255>(...)

Name of the S variable that is to be used for the structured output.

WRITE-MODE=

Determines whether the output should replace or complement the current content of the S variables.

WRITE-MODE = <u>*REPLACE</u>

The current content of the S variable is to be replaced by the new output.

WRITE-MODE = *EXTEND

The new output is appended to the current content of the S variable.

Layout of the screen masks:

*Output with SELECT=*FILES and INFORMATION=*SUMMARY*

SHOW-ARCHIVE (FILES) ENVIRONMENT = @@@@@@@@ CATALOG-ID = @@@@@@@@ USER-ID = @@@@@@@@@ FILE-SAVE-STATE = @@@@@@@@@@@@@@@@@@@@@@@@@@ INFORMATION = SUMMARY	SHOW-FILE-VERSIONS = @@@@@@@@@@ ARCHIVE-NAME = @@@@@@@@@@@@@@@@@@@@@@@ SV-NAME = @@@@@@@@@ SV-DATE = @@@@@@@@@ @@@@@@@@@ EXP-DATE = @@@@@@@@@ @@@@@@@@@
M FILE-NAME 000000000000000000000000000000000000	$\begin{array}{ccccccc} 0 & 0 & 0 & 0 & 0 & 0 & 0 & 0 & 0 & 0 $

Column Values	Meaning	
ENVIRONMENT	Environment in which the archive is located	
М	Mark column for selecting the files for which a detailed view with file name and volumes is to be output (the branch from a detailed mask takes place in accordance with the current assignment in the NEXT-PAGE field).	
NEXT-PAGE + - ++ E Blank	 Input field for scrolling within an environment, for leaving an environment and for specifying the return address: Next page of the current environment Previous page of the current environment Last page of the current environment First page of the current environment Return to the previous environment Same page of the current environment 	
FILE-NAME	Path name of the file	
VERS	File version at the time of backup	
SAV-DATE	Date the file was saved	
SAV-TIME	Time the file was saved	
EXP-DATE	Logical file expiration date, if stipulated; otherwise, expiration date of the save file	
TYPE FULL FULB PART PARB MIGF	 File save type: File was fully saved File is a library which was fully backed up with SAVE-PLAM-INFO=*YES File was partially saved File is a library which was partially backed up with SAVE-PLAM-INFO=*YES File migrated; catalog entry was saved 	
CATL FGGI CNS OPER	 Only the catalog entry was saved Index of a file generation group was saved File is in catalog, but was not saved (e.g. during incremental backup) CNS, due to error when opening the file 	

*Output with SELECT=*FILES and INFORMATION=*VOLUMES*

SHOW-ARCHIVE (FILES) ENVIRONMENT = @@@@@@@@@ CATALOG-ID = @@@@@@@ USER-ID = @@@@@@@@ FILE-SAVE-STATE = @@@@@@@@@@@@@@@@@@@@ INFORMATION = VOLUMES	SHOW-FILE-VERSIONS = @@@@@@@@@ ARCHIVE-NAME = @@@@@@@@@@@@@@@@@@@@ SV-NAME = @@@@@@@@@ SV-DATE = @@@@@@@@@@@@@@@@@@@@@@@@@ EXP-DATE = @@@@@@@@@@@@@@@@@@@@@@
	SAV-DATE SAV-TIME VOLUME(S): ©©©©©©©© ©©©©©©© ©©©©©©© ©©©©©©© ©©©©©©© ©©©©©©© ©©©©©© ©©©©©©© ©©©©©©© ©©©©©© ©©©©©©© ©©©©©©© ©©©©©©© ©©©©©© ©©©©©© ©©©©©© ©©©©©© ©©©©©© ©©©©©© ©©©©©© ©©©©©© ©©©©©© ©©©©©© ©©©©©© ©©©©©© ©©©©©© ©©©©©© ©©©©©© ©©©©©© ©©©©©© ©©©©©© ©©©©©© ©©©©©© ©©©©©© ©©©©©© ©©©©©© ©©©©©© ©©©©©© ©©©©©© ©©©©©© ©©©©©© ©©©©©© ©©©©©© ©©©©©© ©©©©©© ©©©©©© ©©©©©© ©©©©©© ©©©©©© ©©©©©© ©©©©©© ©©©©©©© ©©©©©©© ©©©©©©© ©©©©©©© ©©©©©©©

Column	Meaning	
ENVIRONMENT	Environment in which the archive is located	
FILE-NAME	Path name of file	
SAV-DATE	Date the job variables were saved	
SAV-TIME	Time the job variables were saved	
VOLUME(S)	 Name of the volume(s): The vsn of the volume when saving to S2 storage level or private disk. The catalog ID enclosed in colons when saving to public disk. The catalog ID of assigned pubset enclosed in colons when saving to Net-Storage, if the global HSMS parameter SAVE-FILE-PROCESSING was set to *HSMS-V10-COMPATIBLE when the file was saved. The vsn of the Net-Storage volume when saving to Net-Storage, if the global HSMS parameter SAVE-FILE-PROCESSING was set to *HSMS-V9-COMPATIBLE when the file was saved. 	

*Output with SELECT=*FILES and INFORMATION=*ORIGINAL*

The output for long-term archives is described below (for backup archives, see "Output with SELECT=*FILES and INFORMATION=*SUMMARY" on page 514):

SHOW-ARCHIVE (FILES) ENVIRONMENT = @@@@@@@@@ CATALOG-ID = @@@@@@@@@ USER-ID = @@@@@@@@@@@@@@@@@@@@@@@@@@@@@@@@@@@@	SHOW-FILE-VERSIONS = @@@@@@@@@@ ARCHIVE-NAME = @@@@@@@@@@@@@@@@@@@@@@@@@ SV-NAME = @@@@@@@@@ SV-NAME = @@@@@@@@@ SV-DATE = @@@@@@@@@ EXP-DATE = @@@@@@@@@@@@@@@@@@@@@@@@@@@@@@@@@@@@
M FILE-NAME ©000000000000000000000000000000000000	$\begin{array}{cccccccccccccccccccccccccccccccccccc$

Key:

Column Values	Meaning
ENVIRONMENT	Environment in which the archive is located
М	Mark column for selecting the files for which a detailed view with file name and volumes is to be output (the branch from a detailed mask takes place in accordance with the current assignment in the NEXT-PAGE field).
NEXT-PAGE + - ++ 	 Input field for scrolling within an environment, for leaving an environment and for specifying the return address: Next page of the current environment Previous page of the current environment Last page of the current environment First page of the current environment
E Blank	 Return to the previous environment Same page of the current environment
FILE-NAME	Path name of the file
VERS	File version at the time of backup
SAV-DATE	Date the file was saved

Column Values	Meaning
ORI-DATE	Original date of the backup
ORI-TIME	Original time of the backup
TYPE FULL FULB PART PARB MIGF CATL FGGI CNS OPER	 File save type: File was fully saved File is a library which was fully backed up with SAVE-PLAM-INFO=*YES File was partially saved File is a library which was partially backed up with SAVE-PLAM-INFO=*YES File migrated; catalog entry was saved Only the catalog entry was saved Index of a file generation group was saved File is in catalog, but was not saved (e.g. during incremental backup) CNS, due to error when opening the file

*Output with SELECT=*JV and INFORMATION=*SUMMARY*

ENVIRONMENT CATALOG-ID USER-ID INFORMATION	= @@@@@@@@ = @@@@ = @@@@@@@@@ = SUMMARY	SV-NAME = SV-DATE =	00000000000 0000000000 000000000000000	000000000 0000000000000000000000000000	0000000000
Construction C			90000000 90000000 90000000 90000000 9000000		

Column Values	Meaning
ENVIRONMENT	Environment in which the archive is located
М	Mark column for selecting the job variables for which a detailed view with job variable namse and volumes is to be output (the branch from a detailed mask takes place in accordance with the current assignment in the NEXT-PAGE field).
NEXT-PAGE	Input field for scrolling within an environment, for leaving an environment and for specifying the return address:
+	 Next page of the current environment
-	 Previous page of the current environment
++	 Last page of the current environment
	 First page of the current environment
E	 Return to the previous environment
Blank	 Same page of the current environment
JV-NAME	Name of the job variable
SAV-DATE	Date of backup of job variable
SAV-TIME	Time of backup of job variable
EXP-DATE	Logical job variable expiration date, if stipulated; otherwise, expiration date of the save file

*Output with SELECT=*JV and INFORMATION=*VOLUMES*

SHOW-ARCHIVE (JV) ENVIRONMENT = @@@@@@@@ CATALOG-ID = @@@@@ USER-ID = @@@@@@@@ INFORMATION = VOLUMES	ARCHIVE-NAME SV-NAME SV-DATE EXP-DATE	= 000000000 (20000000 0000000 20000000 00000000 200000000
		000000000000000000000000000000000000	000 000000 000000 000 000000 000000 000 000000 000000 000 000000 000000 000 000000 000000 000 000000 000000 000 000000 000000 000 000000 000000 000 000000 000000 000 000000 000000 000 000000 000000 000 000000 000000 000 000000 000000 000 000000 000000 000 000000 000000 000 000000 000000 000 000000 000000 000 000000 0000000 000 0000000 0000000 000 0000000 0000000 000 0000000 0000000 000 0000000 0000000 000 0000000 0000000

Column	Meaning
ENVIRONMENT	Environment in which the archive is located
JV-NAME	Name of the job variable
SAV-DATE	Date of backup of job variable
SAV-TIME	Time of backup of job variable
VOLUME(S)	Name of the volume(s)

*Output with SELECT=*JV and INFORMATION=*ORIGINAL*

The output for long-term archives is described below (for backup archives, see "Output with SELECT=*JV and INFORMATION=*SUMMARY" on page 519):

Column Values	Meaning
ENVIRONMENT	Environment in which the archive is located
М	Mark column for selecting the job variables for which a detailed view with job variable namse and volumes is to be output (the branch from a detailed mask takes place in accordance with the current assignment in the NEXT-PAGE field).
NEXT-PAGE	Input field for scrolling within an environment, for leaving an environment and for specifying the return address:
+	 Next page of the current environment
-	 Previous page of the current environment
++	 Last page of the current environment
 F	 First page of the current environment
⊏ Blank	 Return to the previous environment Same page of the current environment
JV-NAME	Name of the job variable
SAV-DATE	Date of backup of job variable
ORI-DATE	Original date of the backup
ORI-TIME	Original time of the backup

*Output with SELECT=*NODE-FILES and INFORMATION=*SUMMARY*

ENVIRONMENT = 0@@@@@@@ A FILE-SAVE-STATE = @@@@@@@@@@@@@@@@@@@@@@@@@@@@@@@@@@@@	RCHIVI V-NAMI V-DATI @@@@@@	E = @@@@@ E = @@@@@	20000000000 20000 20000 20000000000000	 90000
Y PATH-NAME @@@@@@@@@@@@@@@@@@@@@@@@@@@@@@@@@@@@		SAV-DATE ©©©©©©©©©©©©©©©©©©©©©©©©©©©©©©©©©©©©	SAV-TIME @@@@@@@@@ @@@@@@@@@ @@@@@@@@@ @@@@@@@@	TYP @@@ @@@ @@@ @@@ @@@ @@@ @@@ @@@ @@@ @

Key:

Column Values	Meaning
ENVIRONMENT	Environment in which the archive is located
М	Mark column for selecting the node files for which a detailed view with job variable names and volumes is to be output (the branch from a detailed mask takes place in accordance with the current assignment in the NEXT-PAGE field).
NEXT-PAGE	Input field for scrolling within an environment, for leaving an environment and for specifying the return address:
+	 Next page of the current environment
-	 Previous page of the current environment
++	 Last page of the current environment
	 First page of the current environment
E	 Return to the previous environment
Blank	 Same page of the current environment
PATH-NAME	Path name of the node file More information about path names can be found in the "HSMS Vol. 1" manual [1].

Column Values	Meaning
F-TY DIRW / DIRU XENU REGW / REGU SYMW / SYMU DBIW / DBIU DBLW / DBLU DBOW / DBU DBQW / DBQU DBQW / DBQU DBSW / DBSU DBXW / DBXU DBYW / DBYU	File type - Directory in Windows or UNIX - Special XENIX file - Ordinary file in Windows or UNIX - File with symbolic reference in Windows or UNIX - DB file for INFORMIX - DB file for LOTUS NOTES - DB file for ORACLE - DB file for SQL - DB file for SAP - DB file for EXCHANGE - DB file for SYSTEM STATE
SAV-DATE	Date the node file was saved
SAV-TIME	Time the node file was saved
EXP-DATE	Logical expiration date of the node file, if stipulated; otherwise, expiration date of the save version
TYP FUL CNS OPE MDS	Save type of the node file The node file was fully saved The node file is in the catalog but was not saved CNS due to error when opening the node file The node file was modified while being saved

*Output with SELECT=*NODE-FILES and INFORMATION=*VOLUMES*

SHOW-ARCHIVE (NODE-FILES) ENVIRONMENT = @@@@@@@@@ FILE-SAVE-STATE = @@@@@@@@@@@@@@@@@@@@@@@@@@@@@@@@@@@	SHOW-FILE-VERSIONS = @@@@@@@@@@ ARCHIVE-NAME = @@@@@@@@@@@@@@@@@@@@@@@ SV-NAME = @@@@@@@@@@@@@@@@@@@@@@@@@@@@@@@@@@@
PATH-NAME @@@@@@@@@@@@@@@@@@@@@@@@@@@@@@@@@@@@	SAV-DATE SAV-TIME VOLUME(S): @@@@@@@@ @@@@@@@@ @@@@@@@@ @@@@@@@@@@@@@@@@@@@@@@@@@@@@@@@@@@@@

Column	Meaning
ENVIRONMENT	Environment in which the archive is located
PATH-NAME	Path name of the node file More information about path names can be found in the "HSMS Vol. 1" manual [1].
SAV-DATE	Date the node file was saved
SAV-TIME	Time the node file was saved
VOLUME(S)	Name of the volume(s); for backup to disk, the catalog ID enclosed in colons

Output with SELECT=*NODE-FILES and INFORMATION=*ORIGINAL

The output for long-term archives is described below (for backup archives, see "Output with SELECT=*NODE-FILES and INFORMATION=*SUMMARY" on page 522):

FILE-SAVE-STATE = @@@@@@@@@@@@@@@@@@@@@ SN EXPIRATION-DATE = @@@@@@@@@@@@@@@@@@@@@@@@@@@@ SN NODE-ID = @@@@@@@@@@@@@@@@@@@@@@@@@@@@@@@@@@@@	/-NAME /-DATE @@@@@@	= 00000	9000000000 90000 0000 9000	90000
M PATH-NAME @@@@@@@@@@@@@@@@@@@@@@@@@@@@@@@@@@@@	F-TY 0000 0000 0000 0000 0000 0000 0000 0			TYP 000 000 000 000 000 000 000 000 000 0

Column Values	Meaning	
ENVIRONMENT	Environment in which the archive is located	
М	Mark column for selecting the node files for which a detailed view with job variable names and volumes is to be output (the branch from a detailed mask takes place in accordance with the current assignment in the NEXT-PAGE field).	
NEXT-PAGE	Input field for scrolling within an environment, for leaving an environment and for specifying the return address:	
+	 Next page of the current environment 	
-	 Previous page of the current environment 	
++	 Last page of the current environment 	
	 First page of the current environment 	
E	 Return to the previous environment 	
Blank	 Same page of the current environment 	
PATH-NAME	Path name of the node file More information about path names can be found in the "HSMS Vol. 1" manual [1].	

Column Values	Meaning
F-TY DIRW / DIRU XENU REGW / REGU SYMW / SYMU DBIW / DBIU DBLW / DBLU DBOW / DBU DBQW / DBOU DBQW / DBQU DBSW / DBSU DBXW / DBXU DBYW / DBYU	File type – Directory in Windows or UNIX – Special XENIX file – Ordinary file in Windows or UNIX – File with symbolic reference in Windows or UNIX – DB file for INFORMIX – DB file for LOTUS NOTES – DB file for ORACLE – DB file for SQL – DB file for SAP – DB file for EXCHANGE – DB file for SYSTEM STATE
SAV-DATE	Date the node file was saved
ORI-DATE	Original date of the backup
ORI-TIME	Original time of the backup
TYP FUL CNS OPE MDS	Save type of the node file The node file was fully saved The node file is in the catalog but was not saved CNS due to error when opening the node file The node file was modified while being saved

*Output with SELECT=*SAVE-VERSIONS and INFORMATION=*SUMMARY* (ARCHIVAL and NODE-ARCHIVAL)

SHOW-ARCHIVE (SAVE-V ENVIRONMENT = @@@@@ SV-NAME = @@@@@ USER-ID = @@@@@	000	INFORMAT ARCHIVE- SV-DATE EXP-DATE	NAME = @@@@@@@@@@@@@@@@@@@@@@@@@@@@@@@@@@@
	EXP-DATE @@@@@@@@ @@@@@@@@ @@@@@@@@ @@@@@@@@		IND USER-ID SV-NAME DESCR/OR C00 CCCCCCCCCCCCCCCCCCCCCCCCCCCCCCCCCCCC

Key:

Column Values	Meaning
INFORMATION	 Shows whether the output of the save versions has been restricted: SUMMARY if all save versions are displayed SUMMARY/SEARCH-STRING if the output has been restricted by specifying a string (see "SEARCH-STRING = <c-string 180="">" on page 510)</c-string>
ENVIRONMENT	Environment in which the archive is located
М	Mark column for selecting the save versions for which a detailed view with file name and user information is to be specified (the branch from a detailed mask takes place in accordance with the current assignment in the NEXT-PAGE field).
NEXT-PAGE	Input field for scrolling within an environment, for leaving an environment and for specifying the return address:
+	 Next page of the current environment
-	 Previous page of the current environment
++	 Last page of the current environment First page of the current environment
F	 Return to the previous environment
Blank	 Same page of the current environment

Column Values	Meaning
SAV-DATE	Creation date of the save version
SAV-TIME	Creation time of the save version
EXP-DATE	Logical expiration date of the save version, if stipulated; otherwise, expiration date of the save file
SFID	Save file ID of the save file containing the save version
IND C A	Indicator – Save version contains compressed data – ACL entries were also saved
USER-ID	User ID under which the save version was created
SV-NAME	Name of the save version
DESCRIPTOR	Descriptor assigned when the file was created

*Output with SELECT=*SAVE-VERSIONS and INFORMATION=*FILES (ARCHIVAL)*

@@@@@@@@@@@@@@@@@@@@@@@@@@@@@@@@@@@@	000 00000000	/E-NAME = @@@@@@@@ TE = @@@@@@@@ ATE = @@@@@@@@		0000		SHOW-ARCHIV ENVIRONMENT SV-NAME USER-ID
		1110 00011 10	0110	Enti bitti	0/11 11/12	ON DITE
000000000000000000000000000000000000000	0 00000 0 00000 0 00000 0 00000 0 00000 0 00000 0 00000 0 00000 0 00000 0 00000 0 00000 0 000000 0 000000 0 000000 0 000000	90000 900000000 900000000 90000 900000000 900000000 90000 9000000000 900000000 90000 90000000000 900000000000000 90000 9000000000000000000000000000000000000				

Key:

Column Values	Meaning
ENVIRONMENT	Environment in which the archive is located
SAV-DATE	Creation date of the save version
SAV-TIME	Creation time of the save version
EXP-DATE	Logical expiration date of the save version, if stipulated; otherwise, expiration date of the save file
SFID	Save file ID of the save file containing the save version
IND C A	Indicator – Save version contains compressed data – ACL entries were also saved
USER-ID	User ID under which the save version was created
SV-NAME	Name of the save version
DESCRIPTOR	Descriptor assigned when the file was created
FILE-NAME	Path name of the file
VERS	File version at the time of backup

Column Values	Meaning
TYPE	File save type:
FULL	 File was fully saved
FULB	- File is a library which was fully backed up with SAVE-PLAM-INFO=*YES
PART	 File was partially saved
PARB	 File is a library which was partially backed up with SAVE-PLAM- INFO=*YES
CNS	- File is in catalog, but was not saved (e.g. during incremental backup)
OPE	 CNS, due to error when opening the file
MDS	 The file was modified during the backup

*Output with SELECT=*SAVE-VERSIONS and INFORMATION=*FILES* (*BACKUP, MIGRATION and BY-DIRECTORY-NAME*)

SHOW-ARCHIV ENVIRONMENT SV-NAME USER-ID		000		INFORMATI ARCHIVE-N SV-DATE EXP-DATE	0.1	0000	-0	00000000	000000 000000
SAV-DATE @@@@@@@@@	SAV-TIME @@@@@@@@@	EXP-DATE @@@@@@@@	SFID @@@@@@@@	000000000	SEL @@@@@@	BC @	IND @@@	USER-ID @@@@@@@@@	SV-NAME @@@@@@@@@
FILE-NAME @@@@@@@@@@@ @@@@@@@@@@@ @@@@@@@@@@@@				20000000000000000000000000000000000000	0000000 0000000 0000000 0000000 0000000	00 00 000 000 000 000 000 000 000 000	500 500 500 500 500 500 500 500 500 500	TYPE @@@@@ @@@@@ @@@@@ @@@@@ @@@@@ @@@@@ @@@@	
NEXT-PAGE : @@@@@@@@@@@@					0000000				

Key:

Column Values	Meaning
ENVIRONMENT	Environment in which the archive is located
SAV-DATE	Creation date of the save version
SAV-TIME	Creation time of the save version
EXP-DATE	Logical expiration date of the save version, if stipulated; otherwise, expiration date of the save file
SFID	Save file ID of the save file containing the save version
SEL MOD-F ALL-F CAT-F	Scope of backup – Incremental backup implemented – Full backup implemented – Incremental backup implemented after catalog modification
BC	Maximum backup class saved
IND C A	Indicator – Save version contains compressed data – ACL entries were also saved
USER-ID	User ID under which the save version was created
SV-NAME	Name of the save version

Column Values	Meaning				
FILE-NAME	Path name of the file				
VERS	File version at the time of backup				
TYPE FULL FULB PART PARB MIGF	 File save type: File was fully saved File is a library which was fully backed up with SAVE-PLAM-INFO=*YES File was partially saved File is a library which was partially backed up with SAVE-PLAM-INFO=*YES File migrated; catalog entry was saved 				
CATL FGGI CNS OPER	 Only the catalog entry was saved Index of a file generation group was saved File is in catalog, but was not saved (e.g. during incremental backup) CNS, due to error when opening the file 				

*Output with SELECT=*SAVE-VERSIONS and INFORMATION=*FILES (NODE-ARCHIVAL)*

SHOW-ARCHIVE (SAVE-VERSIONS) ARCHIVE-NAME = @@@@@@@@@@@@@@@@@@@ SV-NAME = @@@@@@@@ USER-ID = @@@@@@@@	INFORMATION = FILES SV-DATE = @@@@@@@@ @@@@@@@@@ EXP-DATE = @@@@@@@@ @@@@@@@@@
SAV-DATE SAV-TIME EXP-DATE SFID @@@@@@@@@@@@@@@@@@@@@@@@@@@@@@@@@@@@	IND USER-ID SV-NAME DESCRIPTOF @@@@@@@@@@@@@@@@@@@@@@@@@@@@@@@@@@@@
 NEXT-PAGE : (+, -, ++,, E) @@@@@@@@@@@@@@@@@@@@@@@@@@@@@@@@@@@@	000000000000000000000000000000000000000

Key:

Column Values	Meaning		
SAV-DATE	Creation date of the save version		
SAV-TIME	Creation time of the save version		
EXP-DATE	Logical expiration date of the node file, if stipulated; otherwise, expiration date of the save version		
SFID	Save file ID of the save file containing the save version		
IND C	Indicator – Save version contains compressed data		
USER-ID	User ID under which the save version was created		
SV-NAME	Name of the save version		
DESCRIPTOR	Descriptor assigned when the file was created		
PATH-NAME	Path name of the node file		
VERS	Version of the file at backup time		
TYPE FUL CNS OPE MDS	 Save type of the node file The node file was fully saved The node file is in the catalog but was not saved CNS due to error when opening the node file The node file was modified while being saved 		

*Output with SELECT=*SAVE-VERSIONS and INFORMATION=*FILES (NODE-BACKUP)*

SHOW-ARCHIVE (SAVE-VERSIONS) ARCHIVE-NAME = @@@@@@@@@@@@@@@@@@@@ SV-NAME = @@@@@@@@@ USER-ID = @@@@@@@@@	INFORMATIO SV-DATE EXP-DATE	= @@@@@	20000 00	000000 0	00000	900
SAV-DATE SAV-TIME EXP-DATE SFID @@@@@@@@@@@@@@@@@@@@@@@@@@@@@@@@@@@@		SEL @@@@@	BC IND @ @@@	USER-ID @@@@@@@@		-NAME @@@@@@@
				99999999 99999999 99999999 9999999 99999	VERS @@@@ @@@@ @@@@ @@@@ @@@@ @@@@ @@@@ @	TYPE @@@@@ @@@@@ @@@@@ @@@@@ @@@@@ @@@@@ @@@@
	000000000000000000000000000000000000000	0000000		00000000	00000	

Key:

Column Values	Meaning
SAV-DATE	Creation date of the save version
SAV-TIME	Creation time of the save version
EXP-DATE	Logical expiration date of the node file, if stipulated; otherwise, expiration date of the save version
SFID	Save file ID of the save file containing the save version
SEL MODIFIED ALL	Scope of backup – incremental backup was implemented – Full backup was implemented
BC	Maximum backup class that was saved
IND C	Indicator – Save version contains compressed data
USER-ID	User ID under which the save version was created
SV-NAME	Name of the save version
PATH-NAME	Path name of the node file
VERS	Version of the file at backup time

Column Values	Meaning
TYPE	Save type of the file
FULL	 The node file was fully saved
FULB	 The file is a library, which was fully saved with SAVE-PLAM- INFO=*YES
FULJ	 The job variable was saved
PART	 The file was partially saved
PARB	 The file is a library, which was partially saved with SAVE-PLAM- INFO=*YES
CNS	 The node file is in the catalog but was not saved
OPE	 CNS due to error when opening the node file
MDS	 The node file was modified while being saved

*Output with SELECT=*SAVE-VERSIONS and INFORMATION=*USER-INFORMATION*

SHOW-ARCHIV ENVIRONMENT SV-NAME USER-ID	- (0///- /	000	INFORMA ARCHIVE SV-DATE EXP-DAT	-NAME	00211 11	00 000000	90000000 9000000
SAV-DATE @@@@@@@@	SAV-TIME @@@@@@@@@	EXP-DATE @@@@@@@@	SFID @@@@@@@@@@@@@@@@@@		USER-ID @@@@@@@@@	SV-NAME @@@@@@@@@	DESCRIPTOR @@@@@@@@@@
	00000000000000000000000000000000000000		00000000000000000000000000000000000000		00000000000000000000000000000000000000		20000000000000000000000000000000000000
NEXT-PAGE :			E) @@@@@@@@@@@@@@@@@@@@@	000000		0000000000	200000000000

Column Values	Meaning
ENVIRONMENT	Environment in which the archive is located
SAV-DATE	Creation date of the save version
SAV-TIME	Creation time of the save version
EXP-DATE	Logical expiration date of the save version, if stipulated; otherwise, expiration date of the save file
SFID	Save file ID of the save file containing the save version
IND C A	Indicator – Save version contains compressed data – ACL entries were also saved
USER-ID	User ID under which the save version was created
SV-NAME	Name of the save version
DESCRIPTOR	Descriptor assigned when the file was created
USER- INFORMATION	Comments on the save version If the save version originates from another one, an additional 10th line appears which contains the creation date and time of the original save version in the following form: ORIGINAL-SAV-DATE: YY-MM-DD ORIGINAL-SAV-TIME: HH:MM:SS

<i>Output with SELECT=*SAVE-FILES a</i>	and INFORMATION=*SUMMARY
Ouipui wiin SELECI - SAVE-FILES u	ma m O M M A H O M M A H O M M A K I

ENVIRONMENT = @@@@@@@@@ ARCHIVE-NAME = @@@@@@@@@@@@@@@@@@@@@@@@@@@@@@@@@@@@					000000				
M SFID @@@@@@@@@@@@@@@@@@@@@@@@@@@@@@@@@@@@		EXP-DATE @@@@@@@@ @@@@@@@@ @@@@@@@@ @@@@@@@@ @@@@	OBS @@@ @@@ @@@ @@@ @@@ @@@ @@@ @@@ @@@ @	ACCESS @@@@@ @@@@@ @@@@@ @@@@@ @@@@@ @@@@@ @@@@	ST @@@ @@@ @@@ @@@ @@@ @@@ @@@ @@@ @@@ @		#V0L @@@@ @@@@ @@@@ @@@@ @@@@ @@@@ @@@@ @	#SV ; @@@@ @@@@ @@@@ @@@@ @@@@ @@@@ @@@@ @	

Key:

Column Values	Meaning
ENVIRONMENT	Environment in which the archive is located
М	Mark column for selecting the save versions for which a detailed view with volume information is to be specified (the branch from a detailed mask takes place in accordance with the current assignment in the NEXT-PAGE field).
NEXT-PAGE	Input field for scrolling within an environment, for leaving an environment and for specifying the return address:
+	 Next page of the current environment
-	 Previous page of the current environment
++	 Last page of the current environment
	 First page of the current environment
E	 Return to the previous environment
Blank	 Same page of the current environment
SFID	Save file ID of the displayed save file
CREA-DATE	Creation date of the save file
EXP-DATE	Expiration date of the save file
OBS YES NO	 Indication as to whether the retention period has expired Retention period has expired Retention period has not expired

Column Values	Meaning
ACCESS	Authorization to access the save file
ST PRV PUB NET TAP	Storage where the save file resides - Private disk - (S1) pubset - Net-Storage - Magnetic tape cartridge (S2)
DEVICE	Type of volume on which the save file resides
#VOL	Number of volumes ¹⁾
#SV	Number of save versions in the save file ¹⁾
#RUNS	Number of parallel runs during creation ¹⁾

¹⁾ If the number is greater than 9999, then 9999 will be displayed.

*Output with SELECT=*SAVE-FILES and INFORMATION=*VOLUMES*

SFID CREA-DATE EXP-DATE OBS ACCESS ST DEVICE #VOL #SV #RUNS @@@@@@@@@@@@@@@@@@@@@@@@@@@@@@@@@@@@	SHOW-ARCHIVE (SAVE-FILES) ENVIRONMENT = @@@@@@@@ SAVE-FILE-STATE = @@@@@@@@@@@@@ CREATED-BEFORE = @@@@@@@@@	INFORMATION = VOLUMES ARCHIVE-NAME = @@@@@@@@@@@@@@@@@@@@@ SAVE-FILE-STORAGE = @@@@@@@@@@@@@@ EXPIRATION-BEFORE = @@@@@@@@
0 = 0 = 0 = 0 = 0 = 0 = 0 = 0 = 0 = 0 =		
	000000 0000000 0000000	$\begin{array}{cccccccccccccccccccccccccccccccccccc$

Key:

Column Values	Meaning	
ENVIRONMENT	Environment in which the archive is located	
SFID	Save file ID of the displayed save file	
CREA-DATE	Creation date of the save file	
EXP-DATE	Expiration date of the save file	
OBS YES NO	 Indication as to whether the retention period has expired: Retention period has expired. Retention period has not expired. 	
ACCESS	Authorization to access the save file	
ST PRV PUB NET TAP	Storage where the save file resides: – Private disk – (S1) pubset – Net-Storage – Magnetic tape cartridge (S2)	
DEVICE	Type of volume on which the save file resides	
#VOL	Number of volumes ¹⁾	
#SV	Number of save versions in the save file ²⁾	

Column Values	Meaning
#RUNS	Number of parallel runs during creation ¹⁾
#RUN	Number of the parallel run
VOLUME	Volumes used in this parallel run. For save files on public disk or Net-Storage, if the global HSMS parameter SAVE-FILE-PROCESSING was set to *HSMS-V10-COMPATIBLE, output is as follows: <#run>: <cat_id> (for save files on Net-Storage <cat_id> is the catalog ID of the assigned pubset) For save files on S1-SM-pubset which are spread over several volume sets the output for each used volume set is: <#run>:<cat_id></cat_id></cat_id></cat_id>

¹⁾ If the number is greater than 9999, then 9999 will be displayed.
²⁾ If the number is greater than 999, then 999 will be displayed.

*Output with SELECT=*VOLUMES*

VSN	SEID	VOLUME-STATE	EXP-DATE	DEVICE	OWNER
000000	000000000000000000000000000000000000000	000000000000000000000000000000000000000	00000000	00000000	000000000
000000	000000000000000000000000000000000000000	000000000000000000000000000000000000000	00000000	000000000	000000000
000000	000000000000000000000000000000000000000	000000000000000000000000000000000000000	00000000	000000000	000000000
000000	00000000000000000	000000000000000	000000000	000000000	000000000
000000	00000000000000000	0000000000000000	000000000	000000000	000000000
000000	00000000000000000	0000000000000000	000000000	000000000	000000000
000000	00000000000000000	0000000000000000	000000000	000000000	000000000
000000	00000000000000000	0000000000000000	000000000	000000000	000000000
000000	00000000000000000	000000000000000	00000000	000000000	00000000
000000	00000000000000000	000000000000000	00000000	000000000	000000000
000000	00000000000000000	000000000000000	00000000	000000000	000000000
000000	00000000000000000	000000000000000	00000000	000000000	00000000
000000	00000000000000000	000000000000000	00000000	000000000	00000000
000000	00000000000000000	000000000000000	00000000	000000000	00000000
000000	00000000000000000	000000000000000	00000000	000000000	00000000
000000	000000000000000000	000000000000000	000000000	000000000	000000000

Key:

Column Values	Meaning
ENVIRONMENT	Environment in which the archive is located
VSN	Volume serial number
SFID	Save file ID of the save file residing on the displayed volume
VOLUME-STATE AVAILABLE IN-USE OBSOLETE FORCED- DELETE UNUSABLE	 Volume status Available Occupied by a valid save file Occupied by an obsolete save file Released before the end of the retention period Cannot be used due to an error
EXP-DATE	Volume expiration date
DEVICE	Device type of the volume
OWNER POOL OPERATOR	Volume owner – Volume belongs to the pool – Volume assigned by the operator

Output in S variables

All variables are of the data type string.

The integer values are output in string format.

*Output with SELECT=*FILES, INFORMATION=*SUMMARY/*ORIGINAL*

Name of the S variable	Content	Footnote
var(*list).USER-ID	<string 18=""></string>	
var(*list).FILE(*list).PUBSET-ID	<string 14=""></string>	
var(*list).FILE(*list).F-NAME	<string 141=""></string>	
var(*list).FILE(*list).VERSION	09999 "	
var(*list).FILE(*list).SAVE-DATE	<string 88=""></string>	
var(*list).FILE(*list).SAVE-TIME	<string 88=""></string>	
var(*list).FILE(*list).ORIGINAL-DATE	<string 88=""></string>	1)
var(*list).FILE(*list).ORIGINAL-TIME	<string 88=""></string>	1)
var(*list).FILE(*list).EXPIR-DATE	<string 88=""></string>	
var(*list).FILE(*list).SAVE-TYPE	*FULL *FULB *PART *PARB *MIGF *FGGI *CNS *OPER	

 Only for long-term archives (type ARCHIVAL) when INFORMATION=*ORIGINAL is specified.

*Output with SELECT=*FILES, INFORMATION=*VOLUMES*

Name of the S variable	Content	Footnote
var(*list).USER-ID	<string 18=""></string>	
var(*list).FILE(*list).PUBSET-ID	<string 14=""></string>	
var(*list).FILE(*list).F-NAME	<string 141=""></string>	
var(*list).FILE(*list).SAVE-DATE	<string 88=""></string>	
var(*list).FILE(*list).SAVE-TIME	<string 88=""></string>	
var(*list).FILE(*list).VOL(*list).VOL	<string 16=""></string>	

Name of the S variable	Content	Footnote
var(*list).NODE-ID	<string 148=""></string>	
var(*list).FILE(*list).F-NAME	<string 141=""></string>	
var(*list).FILE(*list).F-TYPE	*DIRW / *DIRU *XENU *REGW / *REGU *SYMW / *SYMU *DBIW / *DBIU *DBLW / *DBLU *DBOW / *DBOU *DBQW / *DBQU *DBSW / *DBSU *DBXW / *DBXU *DBYW / *DBYU	
var(*list).FILE(*list).SAVE-DATE	<string 88=""></string>	
var(*list).FILE(*list).SAVE-TIME	<string 88=""></string>	
var(*list).FILE(*list).ORIGINAL-DATE	<string 88=""></string>	1)
var(*list).FILE(*list).ORIGINAL-TIME	<string 88=""></string>	1)
var(*list).FILE(*list).EXPIR-DATE	<string 88=""></string>	
var(*list).FILE(*list).SAVE-TYPE	*FUL *CNS *OPE *MDS	

*Output with SELECT=*NODE-FILES, INFORMATION=*SUMMARY/*ORIGINAL*

 Only for long-term archives (type ARCHIVAL) when INFORMATION=*ORIGINAL is specified.

*Output with SELECT=*NODE-FILES, INFORMATION=*VOLUMES*

Name of the S variable	Content	Footnote
var(*list).NODE-ID	<string 148=""></string>	
var(*list).FILE(*list).F-NAME	<string 141=""></string>	
var(*list).FILE(*list).SAVE-DATE	<string 88=""></string>	
var(*list).FILE(*list).SAVE-TIME	<string 88=""></string>	
var(*list).FILE(*list).VOL(*list).VOL	<string 16=""></string>	

*Output with SELECT=*JV, INFORMATION=*SUMMARY/*ORIGINAL*

Name of the S variable	Content	Footnote
var(*list).USER-ID	<string 18=""></string>	
var(*list).JV(*list).PUBSET-ID	<string 14=""></string>	
var(*list).JV(*list).JV-NAME	<string 141=""></string>	
var(*list).JV(*list).SAVE-DATE	<string 88=""></string>	
var(*list).FILE(*list).ORIGINAL-DATE	<string 88=""></string>	1)
var(*list).FILE(*list).ORIGINAL-TIME	<string 88=""></string>	1)
var(*list).JV(*list).SAVE-TIME	<string 88=""></string>	
var(*list).JV(*list).EXPIR-DATE	<string 88=""></string>	

 Only for long-term archives (type ARCHIVAL) when INFORMATION=*ORIGINAL is specified.

Name of the S variable	Content	Footnote
var(*list).USER-ID	<string 18=""></string>	
var(*list).JV(*list).PUBSET-ID	<string 14=""></string>	
var(*list).JV(*list).JV-NAME	<string 141=""></string>	
var(*list).JV(*list).SAVE-DATE	<string 88=""></string>	
var(*list).JV(*list).SAVE-TIME	<string 88=""></string>	
var(*list).JV(*list).VOL(*list).VOL	<string 16=""></string>	

Name of the S variable	Content	Footnote
var(*list).SAVE-DATE	<string 88=""></string>	
var(*list).SAVE-TIME	<string 88=""></string>	
var(*list).EXPIR-DATE	<string 88=""></string>	
var(*list).SFID	<string 1515=""></string>	
var(*list).SEL-F	*MOD-F *ALL-F *CAT-F "	1)
var(*list).BACKUP-CLASS	<string 11=""></string>	1)
var(*list).INDICATOR	*C *A "	
var(*list).USER-ID	<string 18=""></string>	
var(*list).SV-NAME	<string 18=""></string>	
var(*list).DESCRIPTOR	<string 110=""></string>	2)

*Output with SELECT=*SAVE-VERSIONS, INFORMATION=*SUMMARY*

- ¹⁾ The empty character string is output for long-term archives (type ARCHIVAL).
- ²⁾ The empty character string is output for backup and migration archives (type BACKUP or MIGRATION).

Name of the S variable	Content	Footnote
var(*list).SAVE-DATE	<string 88=""></string>	
var(*list).SAVE-TIME	<string 88=""></string>	
var(*list).EXPIR-DATE	<string 88=""></string>	
var(*list).SFID	<string 1515=""></string>	
var(*list).INDICATOR	*C *A "	
var(*list).USER-ID	<string 18=""> "</string>	
var(*list).SV-NAME	<string 18=""> "</string>	
var(*list).DESCRIPTOR	<string 110=""></string>	1)
var(*list).USER-INFO	<string 1720=""></string>	
var(*list).ORIGINAL-DATE	<string 88=""></string>	1)
var(*list).ORIGINAL-TIME	<string 88=""></string>	1)

*Output with SELECT=*SAVE-VERSIONS, INFORMATION=*USER-INFORMATION*

 The empty character string is output for backup and migration archives (type BACKUP or MIGRATION).

Name of the S variable	Content	Footnote
var(*list).SAVE-DATE	<string 88=""></string>	
var(*list).SAVE-TIME	<string 88=""></string>	
var(*list).EXPIR-DATE	<string 88=""></string>	
var(*list).SFID	<string 1515=""></string>	
var(*list).SEL-F	*MOD-F *ALL-F *CAT-F "	1)
var(*list).BACKUP-CLASS	<string 1=""></string>	1)
var(*list).INDICATOR	*C *A "	
var(*list).USER-ID	<string 18=""></string>	
var(*list).SV-NAME	<string 18=""></string>	
var(*list).DESCRIPTOR	<string 110=""></string>	2)
var(*list).FILE(*list).F-NAME	<string 169=""></string>	
var(*list).FILE(*list).VERSION	09999 "	
var(*list).FILE(*list).SAVE-TYPE	*FULL *FULB *FULJ *PART *PARB *MIGF *FGGI *OPER *CNS *MDS	

*Output with SELECT=*SAVE-VERSIONS,INFORMATION=*FILES*

- ¹⁾ The empty character string is output for long-term archives (type ARCHIVAL).
- ²⁾ The empty character string is output for backup and migration archives (type BACKUP or MIGRATION).

Name of the S variable	Content	Footnote	
var(*list).SFID	<string 1515=""></string>		
var(*list).CREA-DATE	<string 88=""></string>		
var(*list).EXPIR-DATE	<string 88=""></string>		
var(*list).OBSOLET	*YES *NO "		
var(*list).ACCESS	<string 15=""> "</string>		
var(*list).STOR	*PRV *PUB *TAP		
var(*list).DEV	<string 18=""></string>		
var(*list).VOL-COUNT	19999		
var(*list).SV-COUNT	19999		
var(*list).RUN-COUNT	19999		

*Output with SELECT=*SAVE-FILES,INFORMATION=*SUMMARY*

*Output with SELECT=*SAVE-FILES,INFORMATION=*VOLUMES*

Name of the S variable	Content	Footnote
var(*list).SFID	<string 1515=""></string>	
var(*list).CREA-DATE	<string 88=""></string>	
var(*list).EXPIR-DATE	<string 88=""></string>	
var(*list).OBSOLET	*YES *NO "	
var(*list).ACCESS	<string 15=""> "</string>	
var(*list).STOR	*PRV *PUB *TAP	
var(*list).DEV	<string 18=""></string>	
var(*list).VOL-COUNT	19999	
var(*list).SV-COUNT	1999	
var(*list).RUN-COUNT	199999	
var(*list).RUN(*list).RUN-NUMBER	0999	
var(*list).RUN(*list).VOL(*list).VOL	<string 16=""></string>	

*Output with SELECT=*VOLUMES*

Name of the S variable	Content	Footnote	
var(*list).VOL	<string 16=""></string>		
var(*list).SFID	<string 1515=""></string>		
var(*list).VOL-STATE	*AVAILABLE *IN-USE *OBSOLETE *FORCED-DELETE *UNUSABLE		
var(*list).EXPIR-DATE	<string 88=""></string>		
var(*list).DEV	<string 18=""></string>		
var(*list).OWNER	*POOL *OPERATOR		

Detailed information on S variables is provided in the manual "Commands" [5].

SHOW-ARCHIVE-ATTRIBUTES Show archive attributes

This statement is used to display the attributes of an HSMS archive.

All nonprivileged users can output the attributes of an archive which does not belong to them provided that the archive is shareable or the user is co-owner of the archive directory.

In addition to output to SYSOUT or SYSLST or to a file, the statement also supports structured output to an S variable.

This statement has different formats for nonprivileged users and HSMS administrators. Privileged operands or operand values are highlighted in gray.

Format

```
      SHOW-ARCHIVE-ATTRIBUTES
      Alias: SAA

      ARCHIVE-NAME = *BY-ATTRIBUTES(...) / sfilename 1..22 without-cat-gen-vers>

      *BY-ATTRIBUTES(...)

      OWNER-ID = *OWN / *ALL / sname 1..8>

      ,ALLOWED-USAGE = *ANY / *BACKUP / *ARCHIVAL / *MIGRATION / *NODEBACKUP / *NODEARCHIVAL / *SHADOW

      ,ENVIRONMENT = *STD / *NODE-STD / *SINGLE-FEATURE / *SYSTEM-MANAGED(...)

      *SYSTEM-MANAGED(...)

      CATALOG-ID = <cat-id>

      ,INFORMATION = *SUMMARY / *ALL

      ,OUTPUT = *NONE / list-poss(2): *SYSOUT / *SYSLST

      ,STRUCTURE-OUTPUT = *SYSINF / *NONE / <composed-name 1..255>(...)

      <composed-name 1..255>(...)

      WRITE-MODE = *REPLACE / *EXTEND
```

ARCHIVE-NAME =

Specifies the archives about which information is to be displayed.

ARCHIVE-NAME = <u>*BY-ATTRIBUTES(...)</u>

The archives are selected in the specified environment by their attributes.

OWNER-ID =

The archives can be selected within the specified environment by their owner IDs.

OWNER-ID = <u>*OWN</u>

Only the archives under the user's own owner ID are selected.

OWNER-ID = *ALL

This operand value is only available to the HSMS administrator. The archives under all owner IDs are selected.

OWNER-ID = <name 1..8>

The archives under the specified owner ID are selected.

ALLOWED-USAGE =

You can restrict the selection of archives still further by archive type, i.e. by their allowed usage.

ALLOWED-USAGE = <u>*ANY</u>

The archives are selected irrespective of their usage.

ALLOWED-USAGE = *BACKUP

Only backup archives are selected.

ALLOWED-USAGE = *ARCHIVAL

Only long-term archives are selected.

ALLOWED-USAGE = *MIGRATION

Only migration archives are selected.

ALLOWED-USAGE = *NODEBACKUP

Only backup archives for node files of a BS2000-UFS (POSIX) or node S0 are selected.

ALLOWED-USAGE = *NODEARCHIVAL

Only long-term archives for node files of a BS2000-UFS (POSIX) or node S0 are selected.

ALLOWED-USAGE = *SHADOW

This operand value is only available to the HSMS administrator. Only shadow archives for node files are selected.

ARCHIVE-NAME = <filename 1..22 without-cat-gen-vers>

Name of the archive.

ENVIRONMENT =

HSMS environment of the selected archives.

ENVIRONMENT = <u>*STD</u>

Default environment for DMS archives:

- *For privileged users:* *STD is set to the value *SINGLE-FEATURE.
- *For nonprivileged users:* *STD is the environment that is associated with the user's default pubset (the default pubset is defined in the user catalog).

ENVIRONMENT = *NODE-STD

Default environment for node archives:

- For privileged users: *NODE-STD is set to the value *SINGLE-FEATURE.
- For nonprivileged users: *NODE-STD is set to the value of the environment in which the home directory of the user is defined.

ENVIRONMENT = *SINGLE-FEATURE

SF environment.

ENVIRONMENT = *SYSTEM-MANAGED(...)

The SM pubset environment specified below.

CATALOG-ID = <cat-id>

Catalog ID of the SM pubset.

INFORMATION = <u>*SUMMARY</u>

The following attributes are displayed in table format for each archive:

- owner ID
- archive name
- allowed usage of the archive
- access rights
- default values for the S2 device type.

Additional information on individual archives can be requested by marking the archive. Details on the content of the screen mask are provided in the section "Output with INFORMATION=*SUMMARY" on page 554.

INFORMATION = *ALL

All the archive attributes are output (see also CREATE-ARCHIVE). Details on the content of the screen mask are provided in the section "Output with INFORMATION=*ALL (comprises 2 screens) per archive)" on page 556.

OUTPUT =

Determines the output medium for the desired information. Output generally takes place to SYSLST for batch requests.

OUTPUT = *NONE

The information is not output in text format.

OUTPUT = <u>*SYSOUT</u>

The information is output to the logical system file SYSOUT, i.e. it is normally displayed on the screen in interactive mode.

OUTPUT = *SYSLST

The information is output to the logical system file SYSLST. Each mask comprises 43 lines.

STRUCTURE-OUTPUT =

Controls structured output in S variables (for the variable layout see page 562).

STRUCTURE-OUTPUT = <u>*SYSINF</u>

Structured output is directed to the SYSINF S variable stream.

STRUCTURE-OUTPUT = *NONE

No structured output is required.

STRUCTURE-OUTPUT = <composed-name 1..255>(...)

Name of the S variable that is to be used for the structured output.

WRITE-MODE =

Determines whether the output should replace or complement the current content of the S variables.

WRITE-MODE = <u>*REPLACE</u>

The current content of the S variable is to be replaced by the new output.

WRITE-MODE = *EXTEND

The new output extends the current content of the S variable.

Layout of the screen masks

*Output with INFORMATION=*SUMMARY*

М	OWNER-ID	ARCHIVE-NAME	USAGE	USER-ACCESS	S2-DEVICE	COMPRESS
_	000000000	00000000000000	00000000000000	0000000000000000000	000000000	00000000
_	000000000	00000000000000	00000000000000	000000000000000000000000000000000000000	000000000	00000000
_	000000000	00000000000000	00000000000000	00000000000000000000	00000000	00000000
	000000000	0000000000000	00000000000000	00000000000000000000	000000000	00000000
_	000000000	0000000000000	00000000000000	00000000000000000000	000000000	0000000
	000000000	00000000000000	000000000000000	00000000000000000000	000000000	00000000
	000000000	00000000000000	00000000000000	00000000000000000000	000000000	00000000
-	000000000	00000000000000	00000000000000	00000000000000000000	000000000	0000000
-	000000000	00000000000000	00000000000000	000000000000000000000000000000000000000	000000000	00000000
-	000000000	00000000000000	00000000000000	00000000000000000000	000000000	0000000
-	000000000	00000000000000	00000000000000	000000000000000000000000000000000000000	000000000	00000000
-	000000000	00000000000000	000000000000000000000000000000000000000	000000000000000000000000000000000000000	000000000	0000000
-	000000000	00000000000000	000000000000000000000000000000000000000	000000000000000000000000000000000000000	000000000	0000000
-	000000000	000000000000000000000000000000000000000	000000000000000000000000000000000000000	000000000000000000000000000000000000000	000000000	00000000
-	000000000	00000000000000	000000000000000000000000000000000000000	000000000000000000000000000000000000000	000000000	0000000
-	000000000	000000000000000000000000000000000000000	000000000000000000000000000000000000000	000000000000000000000000000000000000000	000000000	00000000
_	000000000	000000000000000000000000000000000000000	000000000000000000000000000000000000000	000000000000000000000000000000000000000	000000000	00000000

Key:

Column Values	Meaning
Μ	Mark column for selecting the archives for which a detailed view with all information is to be output (the branch from a detailed mask takes place in accordance with the current assignment in the NEXT-PAGE field).
NEXT-PAGE	Input field for scrolling within an environment, for leaving an environment and for specifying the return address:
+	 Next page of the current environment
-	 Previous page of the current environment
++	 Last page of the current environment
	 First page of the current environment
E	 Return to the previous environment
Blank	 Same page of the current environment
OWNER-ID	Owner ID of the displayed archive
ARCHIVE-NAME	Name of the displayed archive
USAGE	Type of usage allowed for the archive (archive type)

(part 1 of 2)

Column Values	Meaning
USER-ACCESS OWNER-ONLY ALL-USERS (WRITE) ALL-USERS (READ)	 Right of other users to access the archive Other users are not allowed to access the archive (private) Write access exists for the archive Read access exists for the archive
S2-DEVICE	Default volume type for writing to the archive:
STD	– HSMS/other volume type from the control file
COMPRESS	Compression option
NO	– Data is not compressed
YES	– Data is compressed during write operations
S1-ONLY	– Data is compressed only when written to S1

(part 2 of 2)

Output with INFORMATION=*ALL (comprises 2	' screens)	per archive)
---	------------	--------------

SHOW-ARCHIVE-ATTRIBU ENVIRONMENT = SF) = OWN	INFORMATION = FULL ALLOWED-USAGE = ANY
			S2-DEVICE COMPRESS HSM STD NO VO2
DWNER-FIELD DIRECTORY-NAME LINKED-ARCHIVE-NAME LOCATION VORMAL-USER-ACCESS RETENTION-PERIOD SAVE-DATA SAVE-PLAM-INFO REQUEST-PRIORITIES	: :A:\$TSOS.ARC : : *ANY : SAME : 3 : SO : NO	SHADO BACKUP- ADMINIST FILE-EXF SAVE-FIL	DW-COPY : WITH NEW SFID SERVER-USAGE : NO RATOR-ACCESS : WRITE IRATION-DATE : RESTRICTED E-STRUCTURE : SEVERAL-SVII MONITORING : NO
DPERATION-CONTROL: PARALLEL-RUNS NUMBER-OF-DEVICES DPERATOR-INTERACTION	: 1 : -	WRITE-CH MULTIPLE	TION : OBSOLETE-SFID IECKPOINTS : YES XING-FACTOR : - E-RETPD-UPD : NO

SHOW-ARCHIV ENVIRONMENT			= @@@@	00000	INFORMATION ALLOWED-USAG	,,,,,,,,,,,,,,,,,,,,,,,,,,,,,,,,,,,,,,,	0000000
	RCHIVE-NAME			ACCESS @@@@@@@@@@@		COMPRESS @@@@@@@@	HSMS V@@@
TAPE-CONTRC NEW-STD-SAV STD-SAVE-FI	E-FILE :	000000000000000000000000000000000000000		UNLOAD-TA BLOCKING- STREAM-MO	FACTOR	: @@@ : @@@ : @@@	
DISK-CONTRC PRIMARY-ALL SECONDARY-A	OCATION :	000000000		WRITE-CHE DESTROY-B		: @@@@@@@@ : @@@	0000000
		++,, E) @@@@@@@@@@@@@@@	2000000	00000000000			@@@@@@@@@

Column Values	Meaning
OWNER-ID	Owner ID of the displayed archive
ARCHIVE-NAME	Name of the displayed archive
USAGE	Type of usage allowed for the archive (archive type)
USER-ACCESS OWNER-ONLY ALL-USERS (WRITE) ALL-USERS (READ)	Right of other users to access the archive-Other users are not allowed to access the archive (private)-Write access exists for the archive-Read access exists for the archive
S2-DEVICE STD	Default volume type for writing to the archive HSMS/other volume type from the control file
COMPRESS NO YES S1-ONLY	Compression option – Data is not compressed – Data is compressed during write operation – Data is compressed only when written to S1
HSMS	Minimum HSMS version necessary so that all possible functions can be used for this archive. If an earlier HSMS version is used, only SHOW statements can be issued; action statements will not be possible.
OWNER-FIELD	Remark entered when the archive was created
DIRECTORY-NAME	Archive directory name
LINKED-ARCHIVE-NAME	Name of the assigned archive
SHADOW-COPY ALLOWED INHIBIT WITH-NEW-SFID	 Indicates whether the save version is automatically duplicated in a shadow archive if one is assigned. When the request is completed the save version is automatically copied to the shadow archive assigned. The save version is not automatically duplicated. The attribute has been set to *ALLOWED-AND-NEW-SFID using //MODIFY-ARCHIVE-ATTRIBUTES. The save version is automatically copied to the shadow archive assigned, always as a new save file.
LOCATION	Storage location of the archive
BACKUP-SERVER- USAGE	Specifies whether the backup server will be used to process requests
NORMAL-USER-ACCESS	Indicates the archive access rights for a remote node user who does not possess administrator privileges.
ADMINISTRATOR- ACCESS	Indicates the archive access rights for the administrator of a remote node.

Column Values	Meaning
RETENTION-PERIOD	Retention period of the archive in days or Keyword FROM-ORIG-SAVE-F for a shadow archive that was defined with RETENTION-PERIOD=*FROM-ORIGINAL-SAVE-FILE.
FILE-EXPIRATION- DATE RESTRICTED UNRESTRICTED	 Logical expiration date for archived files The logical expiration date must be a date in the retention period of the save file or volume The logical expiration date is not restricted
SAVE-DATA S0 S1-S0 S2-S1-S0	 Indicates whether just the catalog entry or the catalog entry and the data are saved for migrated files. Only the files on S0 are saved with their data. Only the files on S0 and the files migrated to S1 are saved with their data. All files are saved with their data
SAVE-FILE-STRUCTURE SINGLE-SVID SEVERAL-SVID	 Save file structure: Each save file of the archive contains only one save version Each save file of the archive contains more than one save version.
SAVE-PLAM-INFO STD NO YES	 Indicates whether or not the information about the element structure should be written to the backup volume. This additional information enables elements of a library file to be restored: The default settings for the archive apply. No information about the element structure is written to the save volume. Information about the element structure is written to the save volume.
MONITORING	Indicates monitoring in an SE Server environment.
NO	 No requests concerning the archive will be monitored unless MONITORING=*ALL is set with the MODIFY-HSMS- PARAMETERS statement or unless the user is SYSHSMS and MONITORING=*SYSHSMS-ONLY is set with MODIFY-HSMS- PARAMETERS.
STD	 The requests concerning the archive will be monitored according to the MONITORING operand of the MODIFY-HSMS- PARAMETERS statement.
REQUEST-PRIORITIES	Indicates the processing priority of read and write requests which are issued for the specified archive.
READ WRITE	 Processing priority of read requests Processing priority of write requests

(part 2 of 5)

Column Values	Meaning
AUTOMATIC-DELETION	Shows whether obsolete save files are automatically (when saving or copying) deleted (for backup and long-term archives).
NO	 Save files are not deleted automatically
OBSOLETE-SFID	 When backing up or copying obsolete save files are deleted implicitly
OBSOLETE-SVID	 When backing up or copying save versions are also deleted from the beginning of the save file in the save files that are not yet obsolete if their expiration date has been reached.
PARALLEL-RUNS	Number of parallel save tasks
WRITE-CHECKPOINTS	Indicates whether checkpoints are written to the checkpoint file during processing.
YES	 Checkpoints are written to the file.
NO	 Checkpoints are not written to the file.
NUMBER-OF-DEVICES	Number of devices available for a backup run.
MULTIPLEXING-FACTOR	Multiplexing factor per device, i.e. the number of ARCHIVE subtasks generated for this device.
OPERATOR- INTERACTION	Indicates whether messages requiring operator an response are displayed on the console.
ALLOWED	 Messages are displayed on the console.
NOT-ALLOWED	 Messages are not displayed on the console.
SAVE-FILE-RETPD-UPD	Indicates whether the expiration date of the save file is automatically modified:
YES	 If the expiration date of a save version becomes subsequent to that of the associated save file then the retention period of the save file is automatically extended.
NO	- The expiration date of the save file is not automatically modified.

(part 3 of 5)

Column Values	Meaning
Content of the next screen:	
OWNER-ID	Owner ID of the displayed archive
ARCHIVE-NAME	Name of the displayed archive
USAGE	Type of usage allowed for the archive (archive type)
USER-ACCESS OWNER-ONLY ALL-USERS (WRITE) ALL-USERS (READ)	 Right of other users to access the archive Other users are not allowed to access the archive (private) Write access exists for the archive Read access exists for the archive
S2-DEVICE STD	Default volume type for writing to the archive HSMS/other volume type from the control file
COMPRESS NO YES S1-ONLY	Compression option Data is not compressed Data is compressed during write operation Data is compressed only when written to S1
HSMS	Minimum HSMS version necessary so that all possible functions can be used for this archive. If an earlier HSMS version is used, only SHOW statements can be issued; action statements will not be possible.
UNLOAD-TAPE YES NO	 Indicates whether a magnetic tape is to be unloaded when processing has finished: The magnetic tape is unloaded. The magnetic tape is not unloaded.
NEW-STD-SAVE-FILE AT-EACH-REQUEST EACH-TAPE-SESSION IN-PERIODS PUBLIC-DISK(<catid>)</catid>	 Indicates when the archive's default save file is to be changed: The default save file is changed with each new save version. The default save file is changed at the start of each new tape session. The default save file is changed at the start of each new continuation period. A BACKUP-NODE-FILES request with reference to the standard save file is redirected to TO-STORAGE=*PUBLIC-DISK(<catid>).</catid>
BLOCKING-FACTOR	Blocking factor used to write to the save file to the magnetic tape. The value specified is the number of 2Kbyte blocks (PAM pages) which can be written to the magnetic tape in a single I/O operation.
STD-SAVE-FILE	Identification for the default save file
STREAM-MODE YES NO	 Indicates whether the data is written to the magnetic tape in streaming mode: Writing is performed in streaming mode. Writing is not performed in streaming mode.

(part 4 of 5)

Column Values	Meaning
PRIMARY-ALLOCATION	Size in PAM pages of the primary allocation for the creation of save files on the hard disk
WRITE-CHECK YES NO SAVE-FILES RESTORED-FILES	 Indicates whether a write check is to be carried out after each write operation in order to detect errors: Write check is carried out. Write check is not carried out. Write check is only carried out on save files. Write check is only carried out on restored files.
SECONDARY- ALLOCATION	Size in PAM pages of the secondary allocation for the expansion of save files on the hard disk
DESTROY-BY-DELETE YES NO	 Indicates whether the storage space released when a save file is deleted is overwritten with binary zeros: The released storage space is overwritten with binary zeros. The released storage space is not overwritten with binary zeros.

(part 5 of 5)

Output in S variables

All variables are of the data type string.

Name of the S variable	Content	Footnote
var(*list).ARCHIVE-NAME	<string 122=""></string>	
var(*list).USAGE	*BACKUP *ARCHIVAL *NODEBACKUP *NODEARCHIVAL *MIGRATION *SHADOW	
var(*list).USER-ACCESS	*OWNER-ONLY *ALL-USER(ACCESS=*WRITE) *ALL-USER(ACCESS=*READ)	
var(*list).S2-DEV-TYPE	*STD <string 18=""></string>	
var(*list).COMPRESS	*YES *NO *S1-ONLY	
var(*list).MIN-HSMS-VERSION	<string 33=""></string>	2)
var(*list).OWNER-FIELD	*NONE <string 154=""></string>	2) 2)
var(*list).SAVE-F-STRUCT	*SINGLE-SVID *SEVERAL-SVID	2) 2)
var(*list).DIR-NAME	<string 154=""></string>	2)
var(*list).SHADOW-ARCHIVE	<string 122=""></string>	2) 6)
var(*list).ORIG-ARCHIVE	<string 122=""></string>	2) 7)
var(*list).LOCATION	*ANY <string 18=""></string>	2) 2)
var(*list).BACKUP-SERVER-USAGE	*NO *STD	2) 2)
var(*list).RETENT-PERIOD	*FROM-ORIG-SAVE-F 032767	1) 2) 1) 2)
var(*list).F-EXPIR-DATE	*RESTRICT *UNRESTRICT	2) 2)
var(*list).SAVE-F-RETPD-UPDATE	*YES *NO	2) 2)

(part 1 of 3)

Name of the S variable	Content	Footnote
var(*list).ACCESS-FROM-NODE.NORMAL-USER	*NONE *READ *WRITE *SAME	2) 2) 2) 2)
var(*list).ACCESS-FROM-NODE.ADM	*NONE *READ *WRITE *SAME	2) 2) 2) 2)
var(*list).SAVE-OPT.SAVE-DATA	*S0 *S1–S0 *S2–S1–S0	2) 3) 2) 2)
var(*list).SAVE-OPT.SAVE-PLAM-INFO	*YES *NO	2) 3) 2)
var(*list).MONITORING	*NO *STD	2) 2)
var(*list).OPERATION-CONTR.PARALLEL-RUN	116 *MULTIPLEX	1) 2) 2)
var(*list).OPERATION-CONTR.NUM-OF-DEV	116	1) 2) 8)
var(*list).OPERATION-CONTR.MULTIPLEX-FACT	24 *AUTO	1) 2) 8) 2) 8)
var(*list).OPERATION-CONTR.WRITE-CHECKP	*YES *NO *MAX	2) 2) 2)
var(*list).OPERATION-CONTR.OPER-INTERACT	*ALLOW *NOT-ALLOW	2) 2)
var(*list).OPERATION-CONTR. AUTOMATIC-DELETION	*NO *OBSOLETE-SFID *OBSOLETE-SVID	
var(*list).SHADOW-CONTR.SHADOW-COP	*ALLOW *INHIBIT *WITH-NEW-SFID	2) 2) 2 6))
var(*list).TAPE-CONTR.NEW-STD-SAVE-F	*AT-EACH-REQ *EACH-TAPE-SESSION *IN-PERIOD	2) 4) 2) 4) 2) 4)
var(*list).TAPE-CONTR.CONTI-PERIOD	132767	1) 2) 5)
var(*list).TAPE-CONTR.STD-SAVE-F	*UNDEF <string 119=""></string>	2) 2)

(part 2 of 3)

Name of the S variable	Content	Footnote
var(*list).TAPE-CONTR.BLOCK-FACT	*STD *MAX 115	2) 2) 1) 2)
var(*list).TAPE-CONTR.UNLOAD-TAPE	*YES *NO	2) 2)
var(*list).TAPE-CONTR.STREAM-MODE	*YES *NO	2) 2)
var(*list).DISK-CONTR.PRIMARY-ALLOC	*STD 3650331645	2) 6) 1) 2) 6)
var(*list).DISK-CONTR.SECONDARY-ALLOC	*STD 032767	2) 6) 1) 2) 6)
var(*list).DISK-CONTR.WRITE-CHECK	*NO *YES *SAVE-F *RESTORE-F	2) 6) 2) 6) 2) 6) 2) 6)
var(*list).DISK-CONTR.DESTROY-BY-DEL	*STD *YES *NO	2) 6) 2) 6) 2) 6)
var(*list).REQ-PRIO.READ	*STD 1255	1) 2) 1) 2)
var(*list).REQ-PRIO.WRITE	*STD 1255	1) 2) 1) 2)

(part 3 of 3)

- ¹⁾ The integer values are output in string format.
- 2) Output if //SHOW-ARCHIVE-ATTRIBUTES INFORMATION=*ALL
- ³⁾ Useable output only if USAGE=*BACKUP/*ARCHIVAL; otherwise output with blank character string
- ⁴⁾ Useable output only if SAVE-FILE-STRUCTURE=*SEVERAL-SVID; otherwise output with blank character string
- ⁵⁾ Useable output only if NEW-STD-SAVE-FILE=*IN-PERIOD; otherwise output with blank character string
- ⁶⁾ Output with blank character string if USAGE=*SHADOW
- 7) Useable output only if USAGE=*SHADOW; otherwise output with blank character string
- ⁸⁾ Useable output only if PARALLEL-RUNS=*MULTIPLEXING; otherwise output with blank character string

For more detailed information on S variables, refer to the manual "Commands" [5].

SHOW-HSMS-PARAMETERS Show HSMS parameters

This statement is for the HSMS administrator only and is used to display the current or permanent HSMS parameters.

In addition to output to SYSOUT or SYSLST or to a file, the statement also supports structured output to an S variable.

Format (only for HSMS administrators)

```
      SHOW-HSMS-PARAMETERS
      Alias: SHP

      VALID-PERIOD = *SESSION / *PERMANENT
      ,OUTPUT = *NONE / list-poss(2): *SYSOUT / *SYSLST

      ,STRUCTURE-OUTPUT = *SYSINF / *NONE / <composed-name 1..255>(...)
      <composed-name 1..255>(...)

      <composed-name 1..255>(...)
      WRITE-MODE = *REPLACE / *EXTEND
```

VALID-PERIOD =

Determines whether the current or permanently valid HSMS parameters are to be displayed.

VALID-PERIOD = <u>*SESSION</u>

The HSMS parameters valid for the current session are displayed.

VALID-PERIOD = *PERMANENT

The permanently valid HSMS parameters are displayed.

OUTPUT =

Determines the output medium for the desired information. Output generally takes place to SYSLST for batch requests.

OUTPUT = *NONE

The information is not output in text format.

OUTPUT = <u>*SYSOUT</u>

The information is output to the logical system file SYSOUT, i.e. it is normally displayed on the screen in interactive mode.

OUTPUT = *SYSLST

The information is output to the logical system file SYSLST. Each mask comprises 43 lines.

STRUCTURE-OUTPUT =

Controls structured output in S variables.

STRUCTURE-OUTPUT = <u>*SYSINF</u>

Structured output is directed to the SYSINF S variable stream.

STRUCTURE-OUTPUT = *NONE

No structured output takes place.

STRUCTURE-OUTPUT = <composed-name 1..255>(...)

Name of the S variable that is to be used for the structured output.

WRITE-MODE =

Determines whether the output should replace or complement the current content of the S variables.

WRITE-MODE = <u>*REPLACE</u>

The current content of the S variable is replaced by the new output.

WRITE-MODE = *EXTEND

The new output extends the current content of the S variable.

Layout of the screen masks

The output comprises 2 masks:

SHOW-HSMS-PARAMETERS (01) VALID-PERIOD = @@@@@@@@@ HSMS-ACCOUNT : @@@@@@@@@ HSMS-VERSION : @@@@@@@@ SAVE-FILE-PROC : @@@@@@@@@@@@@@@ OPERATION-CONTROL OPERATIONAL-MODUS : @@@@@@@@@@@@ NUMBER-OF-SUBTASK : @@ COMMON-MEMORY-SIZE : @@ HSMS-SV-PORT-NUMBER : @@@@@ FILE-SIZE-DEFAULT : 00000,00000 FILE-SIZE-RESULT : @@@@@,@@@@@ MONITORING : @@@@@@@@@@@@@@@@@@@ DEFAULT-HSMS-STORAGE S1-PUBSET-ID : @@@@@@@@@@@ S2-DEVICE-TYPE : @@@@@@@@ MIGRATION-CONTROL EXCEPT-FILE FILE-INHIBIT : @@@@@@@@@@ RECALL-FROM-S2 : @@@@@@@@@@@ MAXIMUM-WAIT-TIME : @@@@ CANCEL-AT-RECALL : @@@@@@@@@@@@ BACKUP-MANDATORY : @@@@@@@@@ NEXT-PAGE : (+, -, ++, --, E)

SHOW-HSMS-PARAMETERS (02)	VALID-PERIOD = @@@@@@@@@@
REQUEST-WAIT-LIMITS DIALOG-REQUEST-TIME : @@@@@ DIALOG-EXEC-TIME : @@@@@	BATCH-REQUEST-TIME : @@@@@ BATCH-EXEC-TIME : @@@@@
DEFAULT-TAPE-CONTROL READ-CONTROL : @@@@@@@@@@@@@@ WRITE-CONTROL : @@@@@@@@@@@@@@@ EXPRESS-CONTROL : @@@@@@@@@@@@@@@@@	START-TIME PERIOD @@@@@@@@@ @@@@@ @@@@@@@@@ @@@@@ @@@@@@@@@ @@@@@ @@@@@@@@@ @@@@@ @@@@@@@@@ @@@@@ @@@@@@@@@ @@@@@ @@@@@@@@@ @@@@@
REQUEST-PRIORITIES READ WRITE IMPORT/EXPORT : @@@ @@@ BACKUP : @@@ @@@ ARCHIVAL : @@@ @@@ MIGRATION : @@@ @@@	READ WRITE IMPLICIT-RECALL : @@@ NODEBACKUP : @@@ @@@ NODEARCHIVAL : @@@ @@@ SHADOW : @@@ @@@
NEXT-PAGE : (+, -, ++,, E) @@@@@@@@@@@@@@@@@@@@@@@@@@@@@@@@@@@@	

Column Values	Meaning
VALID-PERIOD	Indicates which control parameters (current or permanent) were requested in the operand of the same name.
HSMS-ACCOUNT	Account number for accounting resources used by HSMS server tasks.
HSMS-VERSION	Shows the current HSMS version.
SAVE-FILE-PROC	Current mode of save file processing.
HSMS-V9-COMP	 Save files are created in the same way as in HSMS V9.0B and are completely supported by HSMS V9.0B. The functionality of HSMS V10.0A is not completely available.
HSMS-V10-COMP	 The functionality of HSMS V10.0A is completely available. Save files on public disk and Net-Storage created in this mode are not supported by lower versions.
OPERATION-CONTROL	Information block with the parameters for starting HSMS.
OPERATIONAL-MODUS	Indicates the HSMS operating mode.
OPERATION	 HSMS is run with the full range of functions.
SIMULATION	 All HSMS statements are permitted but action statements are only simulated.
DEFINE-SHOW	 Only HSMS statements which modify or output HSMS settings are permitted.
NUMBER-OF-SUBTASK	Number of HSMS server tasks
COMMON-MEMORY-SIZE	Minimum size of the HSMS common memory pool in 1-Mbyte segments
HSMS-SV-PORT-NUMBER	for compatibility reasons: port number which HSMS-SV uses
FILE-SIZE-DEFAULT	Primary and secondary allocation for internal HSMS files
FILE-SIZE-RESULT	Primary and secondary allocation for internal HSMS result files

(part 1 of 4)

Column Values	Meaning
MONITORING	Indicates monitoring in an SE Server environment.
NONE	 No requests are monitored regardless of the definition of the corresponding archive attribute or privilege of the user.
ALL	 All requests are monitored regardless of the definition of the corresponding archive attribute.
BY-ARCHIVE-ATTRIBUTE	 If monitoring is performed, all requests concerning archives with the attribute MONITORING=*STD are monitored.
SYSHSMS-ONLY	 If monitoring is performed, only the following requests are monitored: All requests concerning archives of the owner SYSHSMS. Requests that do not concern archives (EXPORT-/IMPORT-FILES), if the run is started under a user ID with the HSMS-ADMINISTRATOR privilege.
DEFAULT-HSMS-STORAGE	Information block with the parameters for standard S1 pubset and standard system archives of the SF environment
S1-PUBSET-ID	ID of pubset used as the default S1 pubset
S2-DEVICE-TYPE	Default device type for backups to S2
SYSMIGRATE	Name of the default system archive for migration
SYSBACKUP	Name of the default system archive for backup
SYSARCHIVE	Name of the default system archive for archival
SYSNODEBACKUP	Name of the default system archive for the backup of nodes
SYSNODEARCHIVE	Name of the default system archive for the archival of nodes
BACKUP-SERVER	Host name of the backup server

(part 2 of 4)

Column Values	Meaning
MIGRATION-CONTROL	Information block with parameters for migration
EXCEPT-FILE	Name of the except file containing the names of files to be excluded from migration
FILE-INHIBIT	Indicates whether migration inhibits set by the user are respected.
RESPECTED	 The user's migration inhibits are respected.
IGNORED	 The user's migration inhibits are ignored.
RECALL-FROM-S2	Indicates whether the BS2000 DMS may implicitly recall migrated files from storage level S2.
ALLOWED	 Permitted in batch and dialog requests.
BATCH-ONLY	 Permitted in batch requests only.
NOT-ALLOWED	 Not permitted.
CANCEL-AT-RECALL	Displays whether cancel is permitted when a file is recalled
ALLOWED	 Cancel is allowed
NOT-ALLOWED	 Cancel is not allowed
MAXIMUM-WAIT-TIME	Specification in seconds defining how long HSMS is to wait for the user's response
BACKUP-MANDATORY	Indicates whether the migration of files which have not yet been backed up is permitted or not.
REQUEST-WAIT-LIMITS	Information block with parameters for maximum wait times
DIALOG-REQUEST-TIME	Maximum wait time for HSMS to respond to a dialog request
BATCH-REQUEST-TIME	Maximum wait time for HSMS to respond to a batch request
DIALOG-EXEC-TIME	Maximum wait time for HSMS to complete a dialog request
BATCH-EXEC-TIME	Maximum wait time for HSMS to complete a batch request

(part 3 of 4)

Column Values	Meaning
DEFAULT-TAPE-CONTROL	Information block with parameters for tape processing
READ-CONTROL	Indicates tape sessions for read access.
PROCESS-REQUESTS	 Tape access is permitted at any time.
HOLD-REQUESTS	 Tape access is temporarily disabled.
BY-TAPE-SESSIONS	 Tape access according to preset chronological pattern defined by tape sessions.
WRITE-CONTROL	Indicates tape session for write access. Settings shown are the same as for READ-CONTROL.
EXPRESS-CONTROL	Indicates tape sessions for express requests. Settings shown are the same as for READ-CONTROL.
START-TIME	Start time of the tape session for READ, WRITE and EXPRESS-CONTROL
IMMEDIATELY	 Tape access is permitted as soon as the statement is issued or the HSMS session starts.
<time></time>	 Time at which tape session starts.
PERIOD	Time in minutes which is to elapse between tape sessions for READ, WRITE and EXPRESS-CONTROL
REQUEST-PRIORITIES	Information block with parameters for processing priorities of the different request types
READ	Processing priority for read requests of the request type concerned
WRITE	Processing priority for write requests of the request type concerned
IMPORT/EXPORT	Import/export requests
IMPLICIT-RECALL	Implicit recall requests (only read requests are possible here)
BACKUP	Requests for a backup archive
ARCHIVAL	Requests for a long-term archive
MIGRATION	Requests for a migration archive
NODEBACKUP	Requests for a node backup archive
NODEARCHIVAL	Requests for a node long-term archive
SHADOW	Requests for a shadow archive

(part 4 of 4)

Output in S variables

All variables are of the data type string.

Name of the S variable	Content	Footnote
var(*list).VALID-PERIOD	*SESSION *PERM	
var(*list).HSMS-ACCOUNT	*NONE <string 18=""></string>	
var(*list).SAVE-FILE-PROCESSING	*HSMS-V9- COMPATIBLE *HSMS-V10- COMPATIBLE	
var(*list).OPERATION-CONTR.OPERATION-MODE	*OPER *SIMULATION *DEFI-SHOW	
var(*list).OPERATION-CONTR.NUM-OF-SUB-TASK	099	1)
var(*list).OPERATION-CONTR.COMMON-MEM-SIZE	199	1)
var(*list).OPERATION-CONTR.HSMS-SV-PORT-NUM	165535	1)
var(*list).OPERATION-CONTR.PRI-ALLOC-DEFAULT	2432767	1)
var(*list).OPERATION-CONTR.SEC-ALLOC-DEFAULT	2432767	1)
var(*list).OPERATION-CONTR.PRI-ALLOC-RESULT	2432767	1)
var(*list).OPERATION-CONTR.SEC-ALLOC-RESULT	2432767	1)
var(*list).OPERATION-CONTR.MONITORING	*ALL *BY-ARCHIVE- ATTRIBUTE *SYSHSMS-ONLY *NONE	
var(*list).DEF-HSMS-STOR.S1-PUBSET	*UNDEF <string 14=""></string>	
var(*list).DEF-HSMS-STOR.S2-DEV-TYPE	<string 18=""></string>	
var(*list).DEF-HSMS-STOR.SYSMIGRATE	*UNDEF <string 122=""></string>	
var(*list).DEF-HSMS-STOR.SYSARCHIVE	UNDEF <string 122=""></string>	
var(*list).DEF-HSMS-STOR.SYSBACKUP	*UNDEF <string 122=""></string>	
var(*list).DEF-HSMS-STOR.SYSNODEARCHIVE	UNDEF <string 122=""></string>	

(part 1 of 3)

Name of the S variable	Content	Footnote
var(*list).DEF-HSMS-STOR.SYSNODEBACKUP	UNDEF <string 122=""></string>	
var(*list).DEF-HSMS-STOR.BACKUP-SERVER	*NONE *LOCALHOST <string 18=""></string>	
var(*list).MIGR-CONTR.EXCEPT-F	*NONE <string 154=""></string>	
var(*list).MIGR-CONTR.F-INHIBIT	*RESPECT *IGNORE	
var(*list).MIGR-CONTR.RECALL-FROM-S2	*ALLOW *BATCH-ONLY *NOT-ALLOW	
var(*list).MIGR-CONTR.CANCEL-AT-RECALL	*ALLOW *NOT-ALLOW	
var(*list).MIGR-CONTR.MAX-WAIT-TIME	103600	1) 2)
var(*list).MIGR-CONTR.BACKUP-MANDATORY	*YES *NO	
var(*list).REQ-WAIT-LIM.DIALOG-REQ-TIME	099999	1)
var(*list).REQ-WAIT-LIM.BATCH-REQ-TIME	099999	1)
var(*list).REQ-WAIT-LIM.DIALOG-EXEC-TIME	099999	1)
var(*list).REQ-WAIT-LIM.BATCH-EXEC-TIME	099999	1)
var(*list).DEF-TAPE-CONTR.READ-CONTR.STA	*PROC-REQ *HOLD-REQ *BY-TAPE-SESSION	
var(*list).DEF-TAPE-CONTR.READ-CONTR.START-TIME	*IMMED <string_18></string_18>	3) 3)
var(*list).DEF-TAPE-CONTR.READ-CONTR.PERIOD	*END-OF-DAY 11440	3) 1) 3)
var(*list).DEF-TAPE-CONTR.WRITE-CONTR.STA	*PROC-REQ *HOLD-REQ *BY-TAPE-SESSION	
var(*list).DEF-TAPE-CONTR.WRITE-CONTR.START-TIME	*IMMED <string_18></string_18>	4) 4)
var(*list).DEF-TAPE-CONTR.WRITE-CONTR.PERIOD	*END-OF-DAY 11400	4) 1) 4)
var(*list).DEF-TAPE-CONTR.EXPRESS-CONTR.STA	*PROC-REQ *HOLD-REQ *BY-TAPE-SESSION	

(part 2 of 3)

Name of the S variable	Content	Footnote
var(*list).DEF-TAPE-CONTR.EXPRESS-CONTR.START- TIME	*IMMED <string_18></string_18>	5) 5)
var(*list).DEF-TAPE-CONTR.EXPRESS-CONTR.PERIOD	*END-OF-DAY 11440	5) 1) 5)
var(*list).REQ-PRIO.IMP	1255	1)
var(*list).REQ-PRIO.EXP	1255	1)
var(*list).REQ-PRIO.IMPL-RECALL	1255	1)
var(*list).REQ-PRIO.BACKUP-READ	1255	1)
var(*list).REQ-PRIO.BACKUP-WRITE	1255	1)
var(*list).REQ-PRIO.ARCHIVAL-READ	1255	1)
var(*list).REQ-PRIO.ARCHIVAL-WRITE	1255	1)
var(*list).REQ-PRIO.MIGR-READ	1255	1)
var(*list).REQ-PRIO.MIGR-WRITE	1255	1)
var(*list).REQ-PRIO.NODEBACKUP-READ	1255	1)
var(*list).REQ-PRIO.NODEBACKUP-WRITE	1255	1)
var(*list).REQ-PRIO.NODEARCHIVAL.READ	1255	1)
var(*list).REQ-PRIO.NODEARCHIVAL.WRITE	1255	1)
var(*list).REQ-PRIO.SHADOW-READ	1255	1)
var(*list).REQ-PRIO.SHADOW-WRITE	1255	1)
var(*list).CN-CTRL.PRIM-CN-NAME	*NONE <string_148></string_148>	
var(*list).CN-CTRL.PRIM-CN-IP-ADDR	*NONE <string_115></string_115>	
var(*list).CN-CTRL.SEC-CN-NAME	*NONE <string_148></string_148>	
var(*list).CN-CTRL.SEC-CN-IP-ADDR	*NONE <string_115></string_115>	

(part 3 of 3)

- ¹⁾ The integer values are output in string format.
- ²⁾ Useable output only if CANCEL-AT-RECALL=*ALLOW; otherwise output with blank character string
- ³⁾ Useable output only if READ-CONTR.STA=*BY-TAPE-SESSION; otherwise output with blank character string
- ⁴⁾ Useable output only if WRITE-CONTR.STA=*BY-TAPE-SESSION; otherwise output with blank character string

⁵⁾ Useable output only if EXPRESS-CONTR.STA=*BY-TAPE-SESSION; otherwise output with blank character string

For more detailed information on S variables, refer to the manual "Commands" [5].

Alias: SMC

SHOW-MANAGEMENT-CLASS Show attributes of management classes

This statement is used to output the attributes of management classes which were defined for an SM pubset under HSMS control.

The statement has the same format for nonprivileged users and HSMS administrators.

Note

If a management class is protected by a guard profile which is not available, access to the management class is suppressed.

Format

```
SHOW-MANAGEMENT-CLASS

ENVIRONMENT = *SYSTEM-MANAGED(...)

*SYSTEM-MANAGED(...)

CATALOG-ID = <cat-id>

,MANAGEMENT-CLASS = *ALL / <alphanum-name 1..8>

,INFORMATION = *SUMMARY / *ALL

,OUTPUT = list-poss(2): *SYSOUT / *SYSLST
```

ENVIRONMENT =

Defines the HSMS environment in which the management class is defined.

ENVIRONMENT = *STD

This operand value is rejected for HSMS administrators.

*STD is the environment that is associated with the user's default pubset (the default pubset is defined in the user catalog).

For users whose default pubset is an SF pubset, the value *STD is rejected.

ENVIRONMENT = *SYSTEM-MANAGED(...)

A management class can only be defined in a system-managed environment.

CATALOG-ID = <cat-id>

Catalog ID of the SM pubset where the management class is defined. The SM pubset must be imported locally.

MANAGEMENT-CLASS =

The name of the management class is specified.

Nonprivileged users are only given information about management classes if they have access permission to them.

MANAGEMENT-CLASS = <u>*ALL</u>

All management classes of the specified environment are output.

MANAGEMENT-CLASS = <alphanum-name 1..8>

Explicit name of the management class in the specified environment.

INFORMATION = <u>*SUMMARY</u>

For each management class only the following attributes are output in table format:

- Name of the management class
- Protection attribute (for HSMS administrators also the name of the guard profile)
- Owner ID
- Creation date
- Date of the last modification

Details on the content of the screen mask are provided in the section "Output with INFORMATION=*SUMMARY" on page 578.

INFORMATION = *ALL

For each management class the name and all attributes are output. HSMS administrators are also shown the name of the guard profile. Details on the content of the screen mask are provided in the section "Output with INFORMATION=*ALL" on page 579.

OUTPUT =

Determines the output medium for the required information. Batch requests are always output to SYSLST.

OUTPUT = <u>*SYSOUT</u>

The information is output to the logical system file SYSOUT, i.e. normally in the dialog on the screen.

OUTPUT = *SYSLST

The information is output to the logical system file SYSLST. Each mask comprises 43 lines.

Layout of the screen masks

*Output with INFORMATION=*SUMMARY*

MANAGEMENT-CLASS	PROTECTION	OWNER	CREATION-DATE	LAST-UPDATE
00000000	000000000000000000000000000000000000000	000000000	000000000000	00000000000
00000000	000000000000000000000000000000000000000	000000000	00000000000	00000000000
00000000	000000000000000000000000000000000000000	000000000	00000000000	00000000000
00000000	000000000000000000000000000000000000000	000000000	00000000000	00000000000
90000000	@@@@@@@@@@@@@@@@@@@@@@@@@@@@@@@@@@@@@@@	000000000	00000000000	0000000000
00000000	@@@@@@@@@@@@@@@@@@@@@@@@@@@@@@@@@@@@@@@	000000000	00000000000	0000000000
00000000	@@@@@@@@@@@@@@@@@@@@@@@@@@@@@@@@@@@@@@@	000000000	00000000000	0000000000
90000000	@@@@@@@@@@@@@@@@@@@@@@@@@@@@@@@@@@@@@@@	000000000	00000000000	0000000000
90000000	@@@@@@@@@@@@@@@@@@@@@@@@@@@@@@@@@@@@@@@	000000000	00000000000	0000000000
90000000	000000000000000000000000000000000000000	000000000	00000000000	0000000000
90000000	000000000000000000000000000000000000000	000000000	00000000000	0000000000
90000000	000000000000000000000000000000000000000	000000000	00000000000	0000000000
00000000	000000000000000000000000000000000000000	000000000	00000000000	00000000000
00000000	000000000000000000000000000000000000000	000000000	00000000000	00000000000
90000000	000000000000000000000000000000000000000	00000000	00000000000	00000000000
00000000	000000000000000000000000000000000000000	00000000	00000000000	00000000000
90000000	000000000000000000000000000000000000000	000000000	00000000000	000000000000000000000000000000000000000

Column	Meaning
MANAGEMENT- CLASS	Name of the management class
PROTECTION	Protection attributes for access to the management class
OWNER	Owner of the management class
CREATION-DATE	Creation date of the management class
LAST-UPDATE	Date of the last update to the management class

*Output with INFORMATION=*ALL*

SHOW-MANAGEMENT-CLASS ENVIRONMENT = @@@@	INFORMATION = ALL
MANAGEMENT-CLASS PROTECTION @@@@@@@@@@@@@@@@@@@@@@@@@@@@@@@@@@@@	OWNER CREATION-DATE LAST-UPDATE @@@@@@@@@@@@@@@@@@@@@@@@@@@@@@@@@@@@
MIGRATION-FROM-SO-LEVEL: M UNUSED-DAYS = @@@@ MINIMUM-SIZE = @@@@@@@@@@@ MAXIMUM-SIZE = @@@@@@@@@@@@@ MINIMUM-EXTENTS = @@@@@ TO-STORAGE = @@@@@@@@@@@@@@@@@@@ BACKUP-ATTRIBUTES: RETENTION-PERIOD = @@@@@	IIGRATION-FROM-S1-LEVEL: MINIMUM-DAYS-ON-S1 = @@@@ MAXIMUM-DAYS-ON-S1 = @@@@ MINIMUM-SIZE = @@@@@@@@@@@@ TO-STORAGE = @@@@@@@@@@@@@@@@@@@@@@@@@@@@@@@@@@@
USER-INFORMATION: @@@@@@@@@@@@@@@@@@@@@@@@@@@@@@@@@@@@	000000000000000000000000000000000000000
NEXT-PAGE : (+, -, ++,, E) @@@@@@@@@@@@@@@@@@@@@@@@@@@@@@@@@@@@	

Key:

Column Values	Meaning
MANAGEMENT- CLASS	Name of the management class
PROTECTION	Protection attributes for access to the management class
OWNER	Owner of the management class
CREATION-DATE	Creation date of the management class
LAST-UPDATE	Date of the last update to the management class
MIGRATION-FROM- S0-LEVEL:	Attributes of the management class for migration from the S0 level:
UNUSED-DAYS	Minimum number of days a file must remain unused to be eligible for migration to a background level
MINIMUM-SIZE	Minimum number of PAM pages a file must have to be eligible for migration to a background level
MAXIMUM-SIZE	Maximum number of PAM pages a file must have to be eligible for migration to a background level
MINIMUM-EXTENTS	Minimum number of extents a file must have to be eligible for migration to a background level

(part 1 of 2)

Column Values	Meaning
TO-STORAGE	Background level to which the files are to be migrated.
MIGRATION-FROM- S1-LEVEL:	Attributes of the management class for migration from the S1 level:
MINIMUM-DAYS-ON- S1	Minimum number of days a save file must reside on S1 to be eligible for migration to a background level
MAXIMUM-DAYS-ON- S1	Maximum number of days a save file may reside on S1 to be eligible for migration to a background level
MINIMUM-SIZE	Minimum number of PAM pages that a save file must have in order to be eligible for migration to a background level
TO-STORAGE	Background level to which the save files on S1 level are to be migrated
BACKUP-ATTRI- BUTES:	Attributes for volume protection:
RETENTION-PERIOD	(Physical) retention period in days during which the save file and the save volumes must not be modified or deleted
USER-INFORMATION	User information about the management class

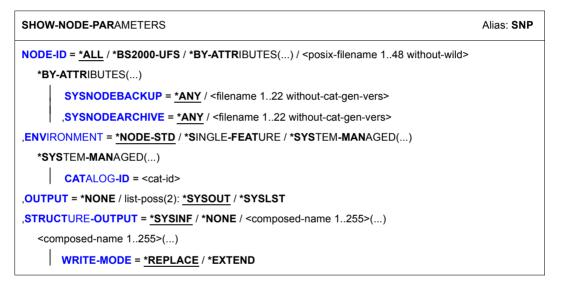
(part 2 of 2)

SHOW-NODE-PARAMETERS Show node S0 parameters

This statement is for the HSMS administrator only. It is used to display the parameters of node S0s under HSMS management.

In addition to output to SYSOUT or SYSLST or to a file, the statement also supports structured output to an S variable.

Format (only for HSMS administrators)



NODE-ID =

Determines the node S0s whose parameters are to be displayed. The node S0s must have been brought under under HSMS management with MODIFY-NODE-PARAMETERS.

NODE-ID = <u>*ALL</u>

The parameters of all node S0s under HSMS management and in the specified environment are displayed.

NODE-ID = *BS2000-UFS

The parameters of the central BS2000-UFS are displayed.

NODE-ID = *BY-ATTRIBUTES(...)

The node S0s whose parameters are to be displayed are selected by their attributes.

SYSNODEBACKUP = <u>*ANY</u>

The node S0s are selected irrespective of their default system archive for backup.

SYSNODEBACKUP = <filename 1..22 without-cat-gen-vers>

Displays only the parameters of node S0s to which the specified archive has been assigned as the default system archive for backup.

SYSNODEARCHIVE = <u>*ANY</u>

The node S0s are selected irrespective of their default system archive for long-term archival.

SYSNODEARCHIVE = <filename 1..22 without-cat-gen-vers>

Displays only the parameters of node S0s to which the specified archive has been assigned as the default system archive for long-term archival.

NODE-ID = <posix-filename 1..48 without-wild>

Name of the node S0 whose parameters are to be displayed.

ENVIRONMENT =

HSMS environment in which the selected nodes are defined.

ENVIRONMENT = <u>*NODE-STD</u>

The environment is derived from the NODE-ID operand.

For a workstation, it is the environment in which the HSMS statement MODIFY-NODE-PARAMETERS is performed.

For a privileged user under BS2000-UFS, it is the SINGLE-FEATURE environment; for the nonprivileged user *NODE-STD takes the value of the environment in which the home directory of the user is defined.

If the selected node S0s have different environments, the statement is rejected with message HSM0530. If SM environments are also used, the S0 node must be specified precisely.

ENVIRONMENT = *SINGLE-FEATURE

The statement only relates to the SF environment.

ENVIRONMENT = *SYSTEM-MANAGED(...)

The statement only relates to the specified SM pubset environment.

CATALOG-ID = <cat-id>

Catalog ID of the SM pubset for which the statement is valid.

OUTPUT =

Determines the output medium for the desired information. Output generally takes place to SYSLST for batch requests.

OUTPUT = *NONE

The information is not output in text format.

OUTPUT = <u>*SYSOUT</u>

The information is output to the logical system file SYSOUT, i.e. it is normally displayed on the screen in interactive mode.

OUTPUT = *SYSLST

The information is output to the logical system file SYSLST. Each mask comprises 43 lines.

STRUCTURE-OUTPUT =

Controls structured output in S variables (for the variable layout see page 585).

STRUCTURE-OUTPUT = <u>*SYSINF</u>

Structured output is directed to the SYSINF S variable stream.

STRUCTURE-OUTPUT = *NONE

No structured output is required.

STRUCTURE-OUTPUT = <composed-name 1..255>(...)

Name of the S variable that is to be used for the structured output.

WRITE-MODE =

Determines whether the output should replace or complement the current content of the S variables.

WRITE-MODE = <u>*REPLACE</u>

The current content of the S variable is to be replaced by the new output.

WRITE-MODE = *EXTEND

The new output extends the current content of the S variable.

Layout of the screen mask

SHOW	-NODE-PARAMETERS	NODE-ID=@@@@@@@@ SYSNODEBACKUP = SYSNODEARCHIVE = ENVIRONMENT =	= @@@@@@@@@@@@@@@@@@@@@@@@@@@@@@@@@@@@	000000	000000000000000000000000000000000000000
NO	DE			HSMS	VERSION
0	SY SNODEBACKU @@@@@@@@@@@@@@@@@@@@@@@@@@@@@@@@@@@@	@@@@@@@@@@@@@@@@@@@@@@@@@@@@@@@@@@@@@	SYSNODEARCHIVE @@@@@@@@@@@@@@@@@@@@@@@@@@@@@@@@@@@@	0	9@@
@	00000000000000000000000000000000000000	000000000000000000000000000000000000000		0	900
@	00000000000000000000000000000000000000	000000000000000000000000000000000000000		0	900
@	00000000000000000000000000000000000000	000000000000000000000000000000000000000		0	900
@	00000000000000000000000000000000000000	000000000000000000000000000000000000000		0	900
@	00000000000000000000000000000000000000	000000000000000000000000000000000000000		0	900
@	00000000000000000000000000000000000000	000000000000000000000000000000000000000		0	9@@
			000000000000000000000000000000000000000	000000	000000000000

Column Values	Meaning
NODE	Node ID of the displayed node If the node ID refers to the local BS2000-UFS, a space is placed before the ID. If the node ID refers to a remote node, an asterisk (*) is placed before the ID.
SYSNODEBACKUP STD	 Name of the system backup archive for nodes The global archive for nodes in the specified environment is assigned.
SYSNODEARCHIVE STD	 Name of the long-term system archive for nodes The global archive for nodes in the specified environment is assigned.
HSMS VERSION	The lowest version of HSMS required to be able to use all possible functions for this node. If a lower version is in use the nodes declared on the SM pubset cannot be managed.

Output in S variables

All variables are of the data type string.

Name of the S variable	Content	Footnote
var(*LIST).NODE-ID	*BS2000-UFS <string 148=""></string>	
var(*LIST).REMOTE-NODE	*YES *NO	
var(*LIST).SYSNODEBACKUP	*STD <string 122=""></string>	
var(*LIST).SYSNODEARCHIVE	*STD <string 122=""></string>	
var(*LIST).MIN-HSMS-VERSION	<string 33=""></string>	

For more detailed information on S variables, refer to the manual "Commands" [5].

SHOW-PUBSET-PARAMETERS Show SF pubset parameters

This statement is for the HSMS administrator only. It is used to display the parameters of SF pubsets provided these were set up with MODIFY-PUBSET-PARAMETERS.

In addition to output to SYSOUT or SYSLST or to a file, the statement also supports structured output to an S variable.

Format (only for HSMS administrators)

SHOW-PUBSET-PARAMETERS	Alias: SPP		
PUBSET-ID = <u>*ALL</u> / *BY-ATTRIBUTES() / <cat-id></cat-id>			
*BY-ATTRIBUTES()			
STORAGE-LEVEL = <u>*ANY</u> / *S0 / *S1			
, <mark>S1-PUB</mark> SET-ID = <u>*ANY</u> / <cat-id></cat-id>			
, SYSBACKUP = <u>*ANY</u> / <filename 122="" without-cat-gen-vers=""></filename>			
, SYSARCHIVE = <u>*ANY</u> / <filename 122="" without-cat-gen-vers=""></filename>			
<pre>,SYSMIGRATE = *ANY / <filename 122="" without-cat-gen-vers=""></filename></pre>			
,OUTPUT = *NONE / list-poss(2): <u>*SYSOUT</u> / *SYSLST			
,STRUCTURE-OUTPUT = <u>*SYSINF</u> / *NONE / <composed-name 1255="">()</composed-name>			
<composed-name 1255="">()</composed-name>			
WRITE-MODE = <u>*REPLACE</u> / *EXTEND			

PUBSET-ID =

Determines the SF pubsets and S1-SM-pubsets whose parameters are to be displayed.

PUBSET-ID = <u>*ALL</u>

The parameters of all SF pubsets and S1-SM-pubsets which are under HSMS management are displayed.

PUBSET-ID = *BY-ATTRIBUTES(...)

The SF pubsets whose parameters are to be displayed are selected by their attributes.

STORAGE-LEVEL = <u>*ANY</u>

The SF pubsets are selected irrespective of the storage level to which they are assigned. Additionally all S1-SM-pubsets are selected.

STORAGE-LEVEL = *S0

Displays only the parameters of SF pubsets assigned to storage level S0.

STORAGE-LEVEL = *S1

Displays only the parameters of SF pubsets assigned to storage level S1 and of S1-SM-pubsets.

S1-PUBSET-ID =

You can restrict the selection of the SF pubsets further according to their assigned S1 pubset.

S1-PUBSET-ID = <u>*ANY</u>

The SF pubsets are selected irrespective of their assigned S1 pubset.

S1-PUBSET-ID = <cat-id>

Selects only of SF pubsets to which the specified pubset is assigned as the S1 pubset.

SYSBACKUP = <u>*ANY</u>

The SF pubsets are selected irrespective of their default system archive for backup.

SYSBACKUP = <filename 1..22 without-cat-gen-vers>

Displays only the parameters of SF pubsets to which the specified archive is assigned as the default system archive for backup.

SYSARCHIVE = <u>*ANY</u>

The SF pubsets are selected irrespective of their default system archive for archival.

SYSARCHIVE = <filename 1..22 without-cat-gen-vers>

Selects only SF pubsets to which the specified archive is assigned as the default system archive for archival.

SYSMIGRATE = <u>*ANY</u>

The SF pubsets are selected irrespective of their default system archive for migration.

SYSMIGRATE = <filename 1..22 without-cat-gen-vers>

Selects only SF pubsets to which the specified archive is assigned as the default system archive for migration.

PUBSET-ID = <cat-id>

ID of the SF pubset or S1-SM-pubset whose parameters are to be displayed.

OUTPUT =

Determines the output medium for the desired information. Output generally takes place to SYSLST for batch requests.

OUTPUT = *NONE

The information is not output in text format.

OUTPUT = <u>*SYSOUT</u>

The information is output to the logical system file SYSOUT, i.e. it is normally displayed on the screen in interactive mode.

OUTPUT = *SYSLST

The information is output to the logical system file SYSLST. Each mask comprises 43 lines.

STRUCTURE-OUTPUT =

Controls structured output in S variables (for the variable layout see page 590).

STRUCTURE-OUTPUT = <u>*SYSINF</u>

Structured output is directed to the SYSINF S variable stream.

STRUCTURE-OUTPUT = *NONE

No structured output is required.

STRUCTURE-OUTPUT = <composed-name 1..255>(...)

Name of the S variable that is to be used for the structured output.

WRITE-MODE =

Determines whether the output should replace or complement the current content of the S variables.

WRITE-MODE = <u>*REPLACE</u>

The current content of the S variable is to be replaced by the new output.

WRITE-MODE = *EXTEND

The new output extends the current content of the S variable.

Layout of the screen mask

SHOW-PUBSET-PARAMETERS	PUBSET-ID = STORAGE-LEVEL = S1-PUBSET-ID =	000	SYSBACKUP = SYSARCHIVE = SYSMIGRATE =	000000000000000000000000000000000000000
PUBSET ST SYSBACKUP @@@@ @@@@@@@@@@@@@@@@@@@@@@@@@@@@@@@@@@@@		SY SMI GRATE @@@@@@@@@@@@@ @@@@@@@@@@@@@ @@@@@@@@	99999 99999 99999 99999 99999 99999 9999	MIGRATION @@@@@@@@@ @@@@@@@@@ @@@@@@@@@ @@@@@@@@

Column Values	Meaning
PUBSET	Pubset ID of the displayed pubset
ST S0/S1	Storage level to which the pubset is assigned – Storage levels S0, S1
SYSBACKUP STD	Name of the system backup archive – The global backup archive is assigned.
SYSARCHIVE STD	Name of the long-term system archive — The global long-term archive is assigned.
SYSMIGRATE STD	Name of the system migration archive — The global migration archive is assigned.
S1-PUBSET	ID of the S1 pubset assigned to S0 pubsets
MIGRATION	Indication of the extent to which migration is allowed for nonprivileged users
ALLOWED S2-ONLY INHIBITED	 Migration is allowed for all users Migration is allowed only to S2 Migration is allowed only for the HSMS administrator.

Output in S variables

All variables are of the data type string.

Name of the S variable	Content	Footnote
var(*LIST).PUBSET	<string_14></string_14>	
var(*LIST).STOR-LEV	*UNDEF *S0 *S1	
var(*LIST).SYSBACKUP	*STD <string_122></string_122>	
var(*LIST).SYSARCHIVE	*STD <string_122></string_122>	
var(*LIST).SYSMIGRATE	*STD <string_122></string_122>	1) 1)
var(*LIST).S1-PUBSET	*STD <string_14></string_14>	1) 1)
var(*LIST).MIGR	*ALLOW *S2-ONLY *INHIBIT	1) 1) 1)


 Useable output only if STORAGE-LEVEL=*S0; otherwise output with blank character string

For more detailed information on S variables, refer to the manual "Commands" [5].

SHOW-PUBSET-USAGE Show pubset usage

This statement is for the HSMS administrator only and is used to display the usage and assignment of one or more pubsets in an environment.

Format (only for HSMS administrators)



ENVIRONMENT = <u>*SINGLE-FEATURE(...)</u>

The statement only processes SF pubsets or S1-SM-pubsets.

PUBSET-ID = <u>*ALL</u>

The usage of all pubsets imported in master mode is displayed.

PUBSET-ID = <cat-id>

ID of the pubset whose usage is to be displayed. The pubset must be imported in master mode. It may also be an S1-SM-pubset.

INFORMATION = <u>*SUMMARY</u>

A summary containing the following information for each pubset is displayed:

- catalog ID
- storage level (S0, S1, UNDEFINED)
- total capacity in PAM pages
- percentage of used, free and migrated pages.

The following additional information is displayed for S0 pubsets:

- total number of pages migrated to S1
- number of used and free pages on the allocated S1 pubset.

Details on the content of the screen mask are provided in the section "Output with INFORMATION=*SUMMARY" on page 597.

INFORMATION = *UNUSED-DAYS(...)

A summary of the inactive files on a pubset is displayed. The period, amounting to 9999 days before the date in question, is divided into individual intervals. One line is displayed on the summary table for each interval:

- beginning and end of interval (e.g. 100-199 days)
- number of files which have not been accessed since this time
- storage space occupied by these files.

This summary does not include the following:

- migrated files
- temporary user and system files
- files which have been cataloged but not processed.

Output depends on the specifications for MINIMUM and MAXIMUM-UNUSED-DAYS. These entries define a main interval which is divided into smaller equal subintervals. The total number of files and the occupied storage space are displayed on the first line of the summary table for the files which were not accessed before MINIMUM-UNUSED-DAYS.

The same information is displayed on the last line for files which were not accessed after MAXIMUM-UNUSED-DAYS.

Details on the content of the screen mask are provided in the section "Output with INFORMATION=*UNUSED-DAYS" on page 598.

MINIMUM-SIZE = *NONE / <integer 1..2147483647 2Kbyte>

The files included in the summary can be selected according to their minimum size in PAM pages.

Unless otherwise specified, the files are selected irrespective of their minimum size.

MINIMUM-UNUSED-DAYS = <integer 0..9999 days>

Beginning of main interval (see above).

MAXIMUM-UNUSED-DAYS = <integer 0..9999 days>

End of main interval (see above).

INFORMATION = *REUSABLE-S1-SPACE(...)

Provides information about the specified SF pubset's S1 pubset. Displays a summary containing the space to be obtained through reorganization for selectable save files in the specified migration archive.

The save files are divided according to amount of unused space into intervals of 10%, i.e. 0% - 10%, 10% - 20% etc.

The following is displayed in a table for each of these intervals:

- number of save files
- number of PAM pages occupied by the save files
- number of unused PAM pages in these save files.

The total number of save files is also displayed.

Details on the content of the screen mask are provided in the section "Output with INFORMATION=*REUSABLE-S1-SPACE" on page 599.

For compressed save files, the percentage is not calculated as the ratio between unused and used pages but rather as the ratio between the number of invalid and valid files.

MINIMUM-DAYS-ON-S1 = 0 / <integer 0..9999 days>

The save files included in the summary can be selected according to the minimum number of days they have been residing on S1.

Unless otherwise specified, the save files are selected irrespective of the number of days they have been residing on S1.

MAXIMUM-DAYS-ON-S1 = 9999 / <integer 0..9999 days>

The save files included in the summary can be selected according to the maximum number of days they have been residing on S1.

Unless otherwise specified, the save files are selected irrespective of the number of days they have been on S1.

MINIMUM-SIZE = <u>*NONE</u> / <integer 1..2147483647 2KByte>

The save files included in the summary can be selected according to their minimum PAM page size.

Unless otherwise specified, the save files are selected irrespective of their size.

ARCHIVE-NAME = <u>*SYSMIGRATE</u> / <filename 1..22 without-cat-gen-vers>

Name of the migration archive.

If the archive directory is protected by a password, this password must first be entered by means of the ADD-PASSWORD command.

ARCHIVE-NAME = <u>*SYSMIGRATE</u>

Default system archive for migration (SYSMIGRATE) on the specified pubset.

INFORMATION = *MIGRATION-EVALUATION

For S0 pubsets only:

displays a summary of inconsistent migrated files. A distinction is made between the following:

- A file is not contained (with the same CFID as in the catalog) in the migration archive (NOT-IN-ARC). The file can therefore not be recalled.
- According to the catalog entry (PUB/S1), a file was migrated to storage level S1 but is not contained in a save file there.

For the specified pubset (or all of them), the inconsistent files are displayed for each user ID in a table, indicating the type of inconsistency.

Details on the content of the screen mask are provided in the section "Output with INFORMATION=*MIGRATION-EVALUATION" on page 600.

ENVIRONMENT = *SYSTEM-MANAGED(...)

The statement only processes SM pubsets.

INFORMATION-LEVEL = <u>*GLOBAL(...)</u>

The information for the specified SM pubset is output globally.

CATALOG-ID = <cat-id>

ID of the SM pubsets whose usage is to be output. The pubset must be available (imported).

INFORMATION = *REUSABLE-S1-SPACE(...)

Information is output about the S1 volume set of the specified SM pubset. An overview is displayed showing the space for selectable save files of the specified migration archive that is to be obtained for reorganization.

The save files are assigned in accordance with the size of the unused space at intervals of 10% increments, i.e. 0% - 10%, 10% - 20%.

A table is output for each of these intervals with the:

- number of save files
- number of PAM pages occupied by the save files
- number of PAM pages not used in these save files

Furthermore, the grand total of save files is also output.

Details on the content of the screen mask are provided in the section "Output with INFORMATION=*REUSABLE-S1-SPACE" on page 599.

Where save files are compressed, the percentage is calculated not as a ratio of the unused to used pages but as a ratio of the number of invalid to valid files.

MINIMUM-DAYS-ON-S1 = 0 / <integer 0..9999 days>

The save files included in the overview can be selected using the minimum number of days they have been on S1 as the selection criterion. Unless otherwise specified, the save files are selected irrespective of this information.

MAXIMUM-DAYS-ON-S1 = 9999 / <integer 0..9999 days>

The save files included in the overview can be selected using the maximum number of days they have been on S1 as the selection criterion. Unless otherwise specified, the save files are selected (more or less) irrespective of this information.

MINIMUM-SIZE = <u>*NONE</u> / <integer 1..2147483647 2Kbyte>

The save files included in the overview can be selected using their minimum size in PAM pages as the selection criterion.

Unless otherwise specified, the save files are selected irrespective of this information.

ARCHIVE-NAME = <u>*SYSMIGRATE</u> / <filename 1..22 without-cat-gen-vers>

Name of the migration archive.

If the archive directory is protected by a password, this password must be entered by means of the ADD-PASSWORD command prior to statement entry.

ARCHIVE-NAME = <u>*SYSMIGRATE</u>

Default system archive for migration (SYSMIGRATE) of the specified SM pubset.

INFORMATION = *MIGRATION-EVALUATION

An overview of the inconsistent, migrated files of the specified SM pubset is output. A distinction is made between two different possibilities:

- A file is not listed at all in the migration archive (with the same CFID as in the catalog) (NOT-IN-ARC). The file cannot therefore be recalled.
- A file was migrated to the S1 storage level according to the current S1 volume set of the SM pubset – but is not located there in a save file.

The inconsistent files are output in a table for each user ID in the specified SM pubset with specification of the type of inconsistency.

Details on the content of the screen mask are provided in the section "Output with INFORMATION=*MIGRATION-EVALUATION" on page 600.

OUTPUT =

Determines the output medium for the desired information. Output generally takes place to SYSLST for batch requests.

OUTPUT = <u>*SYSOUT</u>

The information is output to the logical system file SYSOUT, i.e. it is normally displayed on the screen in interactive mode.

OUTPUT = *SYSLST

The information is output to the logical system file SYSLST. Each mask comprises 43 lines.

Layout of the screen masks

*Output with INFORMATION=*SUMMARY*

SHOW-PU PUBSET-	BSET-USAGE ID = @@@@					INFORMA	FION = SUMMARY
PUB S @@@@ @ @@@@ @ @@@@ @ @@@@@ @ @@@@ @ @@@@ @ @@@@ @	T CAPACITY	%USED @@@@@ @@@@@ @@@@@ @@@@@ @@@@@ @@@@@ @@@@	%AVAIL @@@@@ @@@@@ @@@@@ @@@@@ @@@@@ @@@@@ @@@@	%MIG @@@@@ @@@@@ @@@@@ @@@@@ @@@@@ @@@@@ @@@@	S1-MIG @@@@@@@@@@@@ @@@@@@@@@@@@ @@@@@@@@@@	S1-USED @@@@@@@@@@@@ @@@@@@@@@@@@@ @@@@@@@@@@	S1-AVAIL @@@@@@@@@@@@ @@@@@@@@@@@@@@@@@@@@@@@
00000 0 00000 0 00000 0 00000 0 00000 0 00000 0 00000 0 00000 0 NEXT-PA	00 000000000000000000000000000000000000	00000 00000 00000 00000 00000 00000 0000				90000000000000000000000000000000000000	

Column Values	Meaning
PUBSET	Pubset ID of the displayed pubset
ST S0 S1 empty	Storage level to which the pubset is assigned with MODIFY-PUBSET- PARAMETERS – Storage level S0 – Storage level S1 (only for SF pubsets or S1-SM-pubsets) – UNDEFINED
CAPACITY	Pubset capacity in PAM pages. For S1-SM-pubsets this is the sum of capacities of all of its unrestricted volume sets except HSMS control volume set.
%USED	Percentage of used pages
%AVAIL	Percentage of free pages
%MIG	Percentage of migrated pages; set to "SLAVE" if the pubset was imported in slave mode.
S1-MIG	Number of pages migrated to S1; set to "SHRD PVS" if the pubset was imported in slave mode.
S1-USED	Number of used pages on the allocated S1 pubset or S1 volume sets (for S0 pubsets only)

Column Values	Meaning
S1-AVAIL	Number of free pages on the allocated S1 pubset or S1 volume sets (for S0 pubsets only)

*Output with INFORMATION=*UNUSED-DAYS*

SHOW-PUBSET-USAGE PUBSET-ID = @@@@		 			RMATION MUM-SIZE		JNUSED- 20000000	
	000000 0 000000 0 <td>#F @@@@@@@@@ @@@@@@@@@@@@@@@@@@@@@@@@@@</td> <td>00000 00000 00000 00000 00000 00000 0000</td> <td># @@@@@@@@@ @@@@@@@@@ @@@@@@@@@ @@@@@@</td> <td>200000 200000 200000 200000 200000 200000 200000 200000 200000 200000 200000 200000 200000</td> <td></td> <td></td> <td></td>	#F @@@@@@@@@ @@@@@@@@@@@@@@@@@@@@@@@@@@	00000 00000 00000 00000 00000 00000 0000	# @@@@@@@@@ @@@@@@@@@ @@@@@@@@@ @@@@@@	200000 200000 200000 200000 200000 200000 200000 200000 200000 200000 200000 200000 200000			
(+, -, ++,, @@@@@@@@@@@@@@@@@@@		 000000000000000000000000000000000000000		000000000		2000	0000000	00000

Column	Meaning
DAYS-NOT-USED	Interval; files are assigned to this interval according to the time they were last accessed. The interval is divided up according to the specifications for MINIMUM- and MAXIMUM-USED-DAYS.
#PAGES	Number of pages occupied by the files in this interval
#FILES	Number of files in this interval

Output with INFORMATION=*REUSABLE-S1-SPACE

PUBSET: @@@@	CAPACITY: @@@@@@@@@@@@	%USED: @@@@@	%AVAIL: @@@@@
% UNUSED-SPACE	#SAVE-FILES	#PAGES	#UNUSED-PAGES
= 100	00000	0000000000000	00000000000000
90 - 100	00000	0000000000000	00000000000000
80 - 90	00000	0000000000000	00000000000000
70 - 80	00000	0000000000000	00000000000000
60 - 70	00000	0000000000000	0000000000000
50 - 60	00000	0000000000000	0000000000000
40 - 50	00000	0000000000000	0000000000000
30 - 40	00000	0000000000000	0000000000000
20 - 30	00000	0000000000000	0000000000000
10 - 20	00000	0000000000000	0000000000000
00 - 10	00000	0000000000000	0000000000000
= 00	00000	0000000000000	0000000000000
TOTAL	@@@@@@@@	000000000000000	000000000000000

Column	Meaning
PUBSET	Pubset ID of the displayed pubset
CAPACITY	Pubset capacity in PAM pages
%USED	Percentage of used pages
%AVAIL	Percentage of free pages
% UNUSED-SPACE	Percentage of invalid save files
#SAVE-FILES	Number of save files in this interval
#PAGES	Number of pages occupied by save files in this interval
#UNUSED-PAGES	Number of pages unused by save files in this interval

Output with INFORMATION=*MIGRATION-EVALUATION

SHOW-PUBSET-USAGE	INFORMATION = MIGRATION-EVALUATION
SO-PUBSET: @@@@	S1-PUBSET: @@@@ USER-ID: @@@@@@@@@
	ERROR ©@@@@@@@@@@@@@@@@@@@@@@@@@@@@@@@@@@

Column Values	Meaning
INCONSISTENT FILE	Name of the inconsistent file
ERROR NOT-IN-ARC NO-S1-DATA S1-NOT-DEF S1 NOT-AVL ER-SEQ-NUM	 Type of inconsistency File not in migration archive File not in a save file on S1 No S1 pubset resp. S1 volume set is assigned to the specified S0 pubset in HSMS. The S1 pubset resp. S1 volume set assigned to the specified S0 pubset is not available. Incorrect tape sequence number. Use REPAIR-CATALOG-BY-EXCHANGE to correct information.

SHOW-REQUESTS Show requests

This statement is used to display requests in the request file. Each HSMS user can check the current status of his own requests. The HSMS administrator can output all requests and evaluate the load on the HSMS subsystem.

The requests displayed in the output mask can be deleted by marking them with a special delete flag (as an alternative to the DELETE-REQUEST statement).

The request file of the SF environment is managed in the home pubset, but the request file of each SM environment in the relevant SM pubset. The preset value ENVIRONMENT= *ALL causes the requests to be output from the SF environment and all existing SM environments. To obtain the requests only from a particular environment you must enter the relevant value in the ENVIRONMENT operand. Furthermore there are consequences for shared pubset operation.

Archiving and EXPORT requests are global requests which are always entered in the HSMS global request file. If only these requests are to be output the user whose standard pubset is an SM pubset must enter the value *SINGLE-FEATURE in the ENVIRONMENT operand.

COPY-SAVE-FILE requests are entered in the target environment. To output such requests therefore, you must specify the target environment in SHOW-REQUESTS.

The screen masks for the SF and the SM environment are very similar. The screen mask for the SM environment displays information about the processing inhibits on SM pubsets.

In addition to output to SYSOUT or SYSLST or to a file, the statement also supports structured output to an S variable.

This statement has different formats for nonprivileged users and HSMS administrators. Privileged operands or operand values are highlighted in gray.

Format

SHOW-REQUESTS	Alias: SHR
REQUEST-NAME = <u>*ANY</u> / <name 18=""></name>	
,ENVIRONMENT = <u>*ALL</u> / *STD / *NODE-STD / *SINGLE-FEATURE / *SYSTEM-MANAGED()
*SYSTEM-MANAGED()	
CATALOG-ID = <cat-id></cat-id>	
<pre>,REQUEST-DATE = <u>*INTERVAL() / *LATEST / <date with-compl="">()</date></u></pre>	
<u>*INTERVAL()</u>	
CREATED-BEFORE = <u>*LATEST-DATE</u> / <date with-compl=""> / <integer -999990="" <i="">days></integer></date>	
,CREATED-AFTER = <u>*EARLIEST-DATE</u> / <date with-compl=""> / <integer -999990="" days=""></integer></date>	
<date with-compl="">()</date>	
TIME = <time></time>	
,REQUEST-ORIGIN = <u>*BS2000(</u>) / *NODE-CL()	
<u>*B\$2000(</u>)	
USER-ID = <u>*OWN</u> / *ALL / <name 18=""></name>	
*NODE-CL()	
NODE-ID = <u>*ALL</u> / <posix-filename 148="" without-wild=""></posix-filename>	
,REQUEST-STATE = <u>*ANY</u> / *COMPLETED / *ACCEPTED / *STARTED / *INTERRUPTED	
,ARCHIVE-NAME = <u>*ALL</u> / <filename 122="" without-cat-gen-vers=""></filename>	
,INFORMATION = <u>*SUMMARY</u> / *ALL	
,OUTPUT = *NONE / list-poss(2): <u>*SYSOUT</u> / *SYSLST	
<pre>,STRUCTURE-OUTPUT = <u>*SYSINF</u> / *NONE / <composed-name 1255="">()</composed-name></pre>	
<composed-name 1255="">()</composed-name>	
WRITE-MODE = <u>*REPLACE</u> / *EXTEND	

REQUEST-NAME =

Serves to select the requests to be displayed using the request name as the selection criterion.

The default name specified via the action statement or assigned by HSMS is extended internally by a prefix formed by the user ID and a suffix in the form of a time stamp. Since the name by itself need not be unique, it can be used to refer to more than one request at a time.

REQUEST-NAME = <u>*ANY</u>

The requests are to be selected irrespective of their names.

REQUEST-NAME = <name 1..8>

Displays only requests with the specified name.

ENVIRONMENT =

Defines the HSMS environment from which requests are output.

ENVIRONMENT = <u>*ALL</u>

The requests from the SF environment and from all existing SM environments are output. The screen masks for information output are formatted exactly as for the output for a particular HSMS environment. If no requests can be shown for one of the environments displayed no particular message to this effect is issued. A message is output only if no requests at all can be displayed.

ENVIRONMENT = *STD

The HSMS statement relates to the default environment for DMS requests:

- For privileged users: *STD is set to the value *SINGLE-FEATURE.
- *For nonprivileged users:* *STD is the environment that is associated with the user's default pubset (the default pubset is defined in the user catalog).

ENVIRONMENT = *NODE-STD

The HSMS statement relates to the default environment for node requests:

- For privileged users: *NODE-STD is set to the value *SINGLE-FEATURE.
- *For nonprivileged users:* *NODE-STD is set to the value of the environment in which the home directory of the user is defined.

ENVIRONMENT = *SINGLE-FEATURE

Only the requests from the SF environment are output.

ENVIRONMENT = *SYSTEM-MANAGED(...)

Only the requests from the specified SM pubset environment are output.

CATALOG-ID = <cat-id>

Catalog ID of the SM pubset to which the HSMS statement applies.

REQUEST-DATE =

Serves to select the requests to be displayed using the creation date as the selection criterion.

REQUEST-DATE = <u>*INTERVAL(...)</u>

The requests to be displayed are to be selected using a time interval as the selection criterion. The interval includes all requests created between CREATED-AFTER and CREATED-BEFORE.

Unless otherwise specified, all requests, starting with the one created first (*EARLIEST-DATE) up to the one created last (*LATEST-DATE), are selected.

CREATED-BEFORE = <u>*LATEST-DATE</u>

The requests are to be displayed irrespective of whether they were created before a specific date.

CREATED-BEFORE = <date with-compl>

Displays only requests created on or before the specified date.

CREATED-BEFORE = <integer -99999..0 days>

Displays only requests created on or before the specified relative date.

CREATED-AFTER = <u>*EARLIEST-DATE</u>

The requests are to be restarted irrespective of whether they were created after a specific date.

CREATED-AFTER = <date with-compl>

Displays only requests created on or after the specified date.

CREATED-AFTER = <integer -99999..0 days>

Displays only requests created on or after the specified relative date.

REQUEST-DATE = *LATEST

Displays only the most recently generated requests.

REQUEST-DATE = <date with-compl>(...) / <integer -99999..0 days>(...)

The requests to be displayed are selected using the date and time of their creation as the selection criterion.

TIME = <time>

Time specification in the format hh:mm:ss

REQUEST-ORIGIN =

This operand is only available to the HSMS administrator.

The requests to be selected are displayed according to their place of origin: by default this is the central BS2000 host (DMS and node requests).

REQUEST-ORIGIN = <u>*BS2000(...)</u>

The requests were issued on the BS200 host by a BS2000 user.

USER-ID =

Serves to select the requests to be displayed using the user ID under which they were created as the selection criterion.

USER-ID = <u>*OWN</u>

Displays only requests created under the user's own ID (or, in the case of the HSMS administrator, under SYSHSMS).

USER-ID = *ALL

Requests from all users are to be displayed.

USER-ID = <name 1..8>

Only requests of the specified user ID are to be displayed.

REQUEST-ORIGIN = *NODE-CL(...)

This operand only exists for compatibility reasons.

REQUEST-STATE =

Selects the requests using their processing state as the selection criterion.

REQUEST-STATE = <u>*ANY</u>

Selects the requests irrespective of their processing state.

REQUEST-STATE = *COMPLETED

Displays only completed requests.

REQUEST-STATE = *ACCEPTED

Displays only requests which were accepted for processing but have not yet been started.

REQUEST-STATE = *STARTED

Displays only requests currently being processed.

REQUEST-STATE = *INTERRUPTED

Displays only requests whose processing was interrupted.

ARCHIVE-NAME =

Only for archive owners:

The requests to be displayed can be selected in the specified environment according to the archive for which they were created. In the case of requests where two archives are involved (copying), the request is assigned to the target archive.

ARCHIVE-NAME = <u>*ALL</u>

The requests to be displayed are selected irrespective of the archive.

ARCHIVE-NAME = <filename 1..22 without-cat-gen-vers>

Only requests referring to this archive are displayed.

INFORMATION =

Specifies the scope of information that is to be output.

INFORMATION = <u>*SUMMARY</u>

Summary information is output for each request. If output is sent to SYSOUT then one or more requests can be selected for full information display.

Details on the content of the screen mask are provided in the section "Output for requests which were issued at a BS2000 host (summary)" on page 608.

INFORMATION = *ALL

More detailed information is output for each request.

Details on the content of the screen mask are provided in the section "Output for requests which were issued on a BS2000 host (all information)" on page 611.

OUTPUT =

Determines the output medium for the desired information. Output generally takes place to SYSLST for batch requests.

OUTPUT = <u>*SYSOUT</u>

The information is output to the logical system file SYSOUT, i.e. it is normally displayed on the screen in interactive mode.

OUTPUT = *SYSLST

The information is output to the logical system file SYSLST. Each mask comprises 43 lines.

OUTPUT = *NONE

The information is not output in text format.

STRUCTURE-OUTPUT =

Controls structured output in S variables (for the variable layout see page 613).

STRUCTURE-OUTPUT = <u>*SYSINF</u>

Structured output is directed to the SYSINF S variable stream.

STRUCTURE-OUTPUT = *NONE

No structured output takes place.

STRUCTURE-OUTPUT = <composed-name 1..255>(...)

Name of the S variable that is to be used for the structured output.

WRITE-MODE =

Determines whether the output should replace or complement the current content of the S variables.

WRITE-MODE = <u>*REPLACE</u>

The current content of the S variable is to be replaced by the new output.

WRITE-MODE = *EXTEND

The new output extends the current content of the S variable.

Layout of the screen masks

Output for requests which were issued at a BS2000 host (summary)

//SHOW-REQUESTS ...,REQUEST-ORIGIN=*BS2000,...,INFORMATION=*SUMMARY

REQUEST-NAME = @	ORMATION=SUMMAF @@@@@@@@ @@@@@@@@	REQU	R-ID = JEST-DATE = JEST-STATE =	00000000000000000000000000000000000000	00000000
Contraction Contracti	TIME 1000000 0000000 1000000 0000000 10000000 0000000 10000000 00000000 10000000 00000000 10000000 00000000 10000000 00000000 10000000 00000000 10000000 0000000 10000000 0000000 10000000 10000000 0000000 10000000 10000000 10000000 10000000 1000000 10000000 1000000 10000000 1000000 1000000 1000000 1000000 1000000 1000000 1000000 1000000 1000000 10000000 1000000 10000000 10000000 10000000 10000000 10000000 1000000 10000000 1000000 10000000 10000000 10000000 10000000 10000000 10000000 10000000 100000000		STATE @@@@@@@@@@@ @@@@@@@@@@ @@@@@@@@@@@ @@@@	SUB-STATE @@@@@@@@@@@@@@@@@@@@@@@@@@@@@@@@@@@	
	(+, -, ++,, @@@@@@@@@@@@@@@@		 @@@@@@@@@@@@@@	200000000000000000000000000000000000000	9000000000

Key:

Column Values	Meaning
М	Mark column for selecting the requests which are either to be displayed with all their information in a separate mask or are to be deleted: file not selected = blank; delete request = "/"; all information = "?" or another character, but not "/" (the branch from a detailed mask takes place in accordance with the current assignment in the NEXT-PAGE field)
NEXT-PAGE + - ++ E Blank	 Input field for scrolling within an environment, for leaving an environment and for specifying the return address: Next page of the current environment Previous page of the current environment Last page of the current environment First page of the current environment Return to the previous environment Same page of the current environment
USER-ID	User ID under which the request was created

(part 1 of 3)

Column Values	Meaning		
DATE	Creation date of the request in the format YYYY-MM-DD		
TIME	Creation time of the request in the format HH:MM:SS		
REQUEST	Name of the request (freely selectable by the user); default names are:		
	Action statement	Default name	
	ARF#yyyy ANF#yyyy BCF#yyyy BNF#yyyy CES#yyyy IMF#yyyy CNF#yyyy CSF#yyyy MGF#yyyy MGF#yyyy RCR#yyyy RCR#yyyy RLE#yyyy RSF#yyyy UES#yyyy UES#yyyy	ARCHIVE-FILES ARCHIVE-NODE-FILES BACKUP-FILES BACKUP-NODE-FILES COPY-EXPORT-SAVE-FILE EXPORT-FILES IMPORT-FILES COPY-NODE-SAVE-FILE COPY-SAVE-FILE MIGRATE-FILES MOVE-SAVE-FILES RECALL-MIGRATED-FILES REPAIR-CATALOG-BY-RESTORE REPLACE-SAVE-FILE-BY-RESTORE RESTORE-LIBRARY-ELEMENTS RESTORE-FILES RESTORE-FILES RESTORE-NODE-FILES UPDATE-EXPORT-SAVE-FILE ask	
STATE	Request status (for details see SUBSTATE)		
INCOMPLETE	Request not accepted (error during acceptance)		
ACCEPTED	Request accepted (error during acceptance)		
STARTED	Request being processed; additional information in SUBSTATE:		
	 COLLECTED START-ARCHIVE ARCHIVE-COMPLETED START-REPORT SENT-TO-MASTER MASTER-REPLIED MASTER-NO-CONNECT MASTER-TIMEOUT 	Processed by collector request Request transferred to ARCHIVE Request completed by ARCHIVE Report creation started Request sent to master of shared pubset Reply to request received from master of shared pubset	

(part 2 of 3)

Column Values	Meaning	
STATE (cont.) STARTED	Additional information in SUBSTATE (cont.):	
	– IN-TRANSMIT – IN-DELETE	Report is ready; it just needs to be sent to the active node. Pseudo substatus ¹
COMPLETED	Request processed by HSMS; Additional information in SUBSTATE:	
	WITH-WARNINGSWITH-ERRORS	Processed with warnings Processed with errors
INTERRUPTED	Request interrupted during processing. It can be restarted after cause is elimi- nated; additional information in SUBSTATE:	
	- MASTER-TIMEOUT	Master of shared pubset has not replied (crash). Request stopped. Master of shared pubset failed to reply within specified time. Request stopped.
	- START-ARCHIVE	Request transferred to ARCHIVE
CANCELLED	Request was canceled before it was started.	
SUBSTATE	Additional information on request status (for possible values see STATE)	
HOST/TSN	Information about a possible request lock: – Blank: No current lock. – 'LOC-xxxx': The request is locked by the local host; xxx is the TSN of the executing server task (if one exists – Other string	
	BCAM name of the remote h	ost that is currently locking the request.

(part 3 of 3)

¹ If a DELETE-REQUESTS statement is issued for a request with the status "STARTED", the substatus of the request is set to "IN-DELETE" while the request is being deleted.

Output for requests which were issued on a BS2000 host (all information)

//SHOW-REQUESTS ..., REQUEST-ORIGIN=*BS2000, ..., INFORMATION=*ALL

SHOW-REQUEST INFORMATION=ALL USER-ID = @@@@@@@@@ RFOUFST-NAMF = @@@@@@@@@ENVIRONMENT = @@@@@@@@@ REQUEST-STATE = @@@@@@@@@@@ REQUEST USER-ID DATE TIME STATE SUB-STATE HOST/TSN 000000000 00000000000000000 0000000 ACTION DESCRIPTOR SIMULATED : @@@ WAITING-USER-TSN : @@@@ HSMS-VERSION : @@@ : @@@ EXPRESS CCOPY-SESSION-ID : @@@@@@@@ FROM-REMOTE : @@@ TO-MASTER-HOST : @@@@@@@@ RESTARTED : @@@ PRIORITY : @@@ NEXT-PAGE : (+, -, ++, --, E)

Key:

Column Values	Meaning
USER-ID	User ID under which the request was created
DATE	Date when the request was created
TIME	Time when the request was created
REQUEST	See key to previous screen
STATE and SUBSTATE	See key to previous screen
HOST/TSN	See key to previous screen
ACTION	HSMS statement (e.g. BACKUP-FILES) or command (e.g. IMPLICIT-RECALL)
ARCHIVE-NAME	Name of the involved archive. If no archive is involved (e.g. in the event of an implicit recall), a hyphen is output. If two archives are involved (e.g. in the event of a COPY-SAVE-FILE), only the target archive is output.

(part 1 of 2)

Column Values	Meaning	
REPORT-FILENAME	Name of the DMS file to which the report is to be output. If the user has specified *PRINTER as the output medium in the HSMS statement, *PRINTER is output. If no report has been requested, a hyphen is output.	
CONTROL-JV-NAME	Name of the job variable assigned to the request.	
DESCRIPTOR	Any user-defined text for the console.	
SIMULATED YES NO	Indicates whether the request is simulated. The request is simulated. The request is not simulated.	
WAITING-USER-TSN	If the HSMS statement was issued with WAIT-FOR- COMPLETION=*YES: TSN of the task which is waiting for the completion of the request. Otherwise: hyphen	
HSMS-VERSION	Functional version of the request. This information is useful in shared pubset configurations if different versions of the HSMS subsystem are running on the various sharers.	
EXPRESS YES NO	Indicates whether the request is processed as an express request. The request is processed as an express request. The request is not processed as an express request.	
CCOPY-SESSION-ID	If a CCOPY session is involved, its ID is output. The session is closed until completion of the CCOPY request and *CLOSED is output. If no CCOPY session is involved, a hyphen is output.	
FROM-REMOTE YES NO	Indicates whether the request was sent from a slave host. The request was sent from a slave host. The request was not sent from a slave host.	
TO-MASTER-HOST	If the request was sent to a master host for processing, this field contains the BCAM name of the master host. Otherwise a hyphen is output.	
RESTARTED YES NO	Indicates whether the request has been restarted. The request has been restarted. The request has not been restarted.	
PRIORITY 1255	Processing priority of the request The values are only available during the processing of the request.	

(part 2 of 2)

Output in S variables

All variables are of the data type string.

Name of the S variable	Content	Corresponding field in the screen mask	Footnote	
var(*LIST).USER-ID	<string 18=""></string>	USER-ID	2)	
var(*LIST).NODE-ID	<string 148=""></string>	NODE-ID	3)	
var(*LIST).USER-NUM	<integer></integer>	USER#	1) 3)	
var(*LIST).REPLY-IP-ADDR	<string 115=""></string>	REPLY-IP-ADDR	3)	
var(*LIST).PORT	<integer></integer>	PORT#	1) 3)	
var(*LIST).BSPI-ID	<string 112=""></string>	BSPI-ID	3)	
var(*LIST).REQ-NAME	<string 18=""></string>	NAME		
var(*LIST).REQ-DESCRIPTOR	<string 160=""></string>			
var(*LIST).DATE	<string 1010=""></string>	DATE		
var(*LIST).TIME	<string 88=""></string>	TIME		
var(*LIST).SIMULATION	*YES *NO	IND(1)		
var(*LIST).EXPRESS	*YES *NO	IND(2)		
var(*LIST).RESTART	*YES *NO	IND(3)		
var(*LIST).ENVIRONMENT – *SINGLE-FEATURE with SF pubset – Catid with SM pubset	*SINGLE- FEATURE <string 14=""></string>	ENVIRONMENT		
var(*LIST).FROM-REM	*YES *NO	IND(4)		
var(*LIST).STA	<string 111=""></string>	STATE		
var(*LIST).SUB-STA	<string 117=""></string>	SUB-STATE		
var(*LIST).PROCESSOR-NAME	*LOCAL <string 18=""></string>			
var(*LIST).SERVER-TSN	<string 44=""></string>	TSN		
var(*LIST).MASTER-HOST	<string 18=""></string>		5)	
var(*LIST).WAIT-USER-TSN	<string 44=""></string>		6)	
var(*LIST).ACTION	<string 33=""></string>			
var(*LIST).ARCHIVE-NAME	<string 122=""></string>		6)	

(part 1 of 2)

Name of the S variable	Content	Corresponding field in the screen mask	Footnote
var(*LIST).PRIO	<integer></integer>		1)
var(*LIST).CCOPY-SESSION-ID	<string 18=""></string>		7)
var(*LIST).CONTR-JV	*NONE <string 154=""></string>		
var(*LIST).REPORT-OUT	*PRINTER <string 154=""></string>		
var(*LIST).MIN-HSMS-VERSION	<string 33=""></string>		

(part 2 of 2)

- ¹⁾ The integer values are output in string format.
- ²⁾ Element only output if REQUEST-ORIGIN=*BS2000.
- ³⁾ Element only output if REQUEST-ORIGIN=*NODE-CL (operand value only exists for compatibility reasons).
- ⁴⁾ TSN not available.
- ⁵⁾ Useable output only if the request is sent to a master; otherwise output with blank character string
- ⁶⁾ Useable output only if relevant; otherwise output with blank character string
- ⁷⁾ Useable output only for CCOPY requests; otherwise output with blank character string

For more detailed information on S variables, refer to the manual "Commands" [5].

SHOW-SM-PUBSET-PARAMETERS Show parameters of SM pubset

This statement is for the HSMS administrator only. It outputs the parameters of an SM pubset under HSMS management.

In addition to output to SYSOUT or SYSLST or to a file, the statement also supports structured output to an S variable.

Format (only for HSMS administrators)

 SHOW-SM-PUBSET-PARAMETERS
 Alias: SSP

 SM-PUBSET-ID = <cat-id>
 ,OUTPUT = *NONE / list-poss(2): *SYSOUT / *SYSLST

 ,STRUCTURE-OUTPUT = *SYSINF / *NONE / <composed-name 1..255>(...)
 <composed-name 1..255>(...)

 WRITE-MODE = *REPLACE / *EXTEND
 WRITE-MODE = *REPLACE / *EXTEND

SM-PUBSET-ID = <cat-id>

ID of the SM pubset whose parameters are to be displayed. This pubset must be imported locally.

OUTPUT =

Determines the output medium for the required information. Batch requests are always output to SYSLST.

OUTPUT = *NONE

Output is not performed in text format.

OUTPUT = <u>*SYSOUT</u>

Output is to the logical system file SYSOUT, i.e. as a rule in the dialog on the screen.

OUTPUT = *SYSLST

Output is to the logical system file SYSLST. Each mask comprises 43 lines.

STRUCTURE-OUTPUT =

Controls structured output in S variables (for the variable layout see page 619).

STRUCTURE-OUTPUT = <u>*SYSINF</u>

Structured output is directed to the SYSINF S variable stream.

STRUCTURE-OUTPUT = *NONE

No structured output is required.

STRUCTURE-OUTPUT = <composed-name 1..255>(...)

Name of the S variable that is to be used for the structured output.

WRITE-MODE =

Determines whether the output should replace or complement the current content of the S variables.

WRITE-MODE = <u>*REPLACE</u>

The current content of the S variable is to be replaced by the new output.

WRITE-MODE = *EXTEND

The new output extends the current content of the S variable.

Layout of the screen mask

//SHOW-SM-PUBSET-PARAMETERS SM-PUBSET-ID=<cat-id>

SHOW-SM-PUBSET-PARAMETERS PUBSET-ID: @@@@ HSMS VERSION : @@@ GLOBAL-PARAMETERS DESTROY-BY-DELETE : @@@@ S1-DEFINITION S2-DEVICE-TYPE : @@@@@@@@@@@ ARCHIVAL-ENVIRONMENT : @@ MIGRATION-CONTROL MIGRATION : 0000000000 BACKUP-MANDATORY : @@@@ EXCEPT-FILE FILE-INHIBIT : @@@@@@@@@@@ NEXT-PAGE : (E)

Key:

Column Values	Meaning
HSMS VERSION	Minimum HSMS version necessary so that all possible functions can be used for this SM pubset. If an earlier HSMS version is used, all HSMS statements that use a local long-term archive will be rejected.
GLOBAL- PARAMETERS	Global parameters of this SM environment:
DESTROY-BY- DELETE = *YES = *NO	 Default value for the DESTROY-BY-DELETE parameter in the archive definition: When the save file is deleted, the released storage space is overwritten with binary zeros for data security reasons When the save file is deleted, the released storage space is not overwritten with binary zeros.
S1-DEFINITION	overwritten with binary zeros. S1 level:
S1-VOLUME-SET	 S1 volume set

(part 1 of 2)

Column Values	Meaning
S2-DEVICE-TYPE	Default device type with which the objects are to be saved to the S2 level.
SYSBACKUP	Name of the default backup archive
SYSARCHIVE	Name of the default long-term archive
ARCHIVAL- ENVIRONMENT	SF or SM pubset environment
SYSMIGRATE	Name of the default migration archive
SYSNODEBACKUP	Name of the default backup archive for node files
SYSNODEARCHIVE	Name of the default long-term archive for node files
MIGRATION- CONTROL	Parameters for migration control:
MIGRATION = *ALLOWED	 Specification as to whether and to what degree nonprivileged users may migrate files:
= *S2-ONLY = *INHIBITED	Nonprivileged users may migrate files without restriction. Nonprivileged users may only migrate files to S2. Only the HSMS administrator may migrate files.
BACKUP- MANDATORY = *YES = *NO	 Migration of files without backup: Migration of unsaved files is permitted Migration of unsaved files is not permitted
EXCEPT-FILE	 Name of the exception file with names of the files excluded from migration.
FILE-INHIBIT	 Indicates whether the migration inhibits set as file attributes by the user are respected:
= *STD = *RESPECTED = *IGNORED	The value is taken from the global HSMS parameters of the host Migration inhibits set as file attributes are respected Migration inhibits set as file attributes are not respected

(part 2 of 2)

Output in S variables

All variables are of the data type string.

Name of the S variable	Content	Footnote
var(*LIST).PUBSET	<string_14></string_14>	
var(*LIST).GLOBAL-PAR.DESTROY-BY-DEL	*YES *NO	
var(*LIST).S1-DEFI.S1-VOL-SET	*UNDEF <string_14></string_14>	
var(*LIST).S2-DEV-TYPE	*STD *UNDEF <string_18></string_18>	
var(*LIST).SYSBACKUP	*UNDEF <string_122></string_122>	
var(*LIST).SYSARCHIVE	*STD *UNDEF <string_122></string_122>	
var(*LIST).SYSARCHIVE-ENVIR	*SINGLE-FEATURE *SYS-MANAGE	1) 1)
var(*LIST).SYSMIGRATE	*UNDEF <string_122></string_122>	
var(*LIST).SYSNODEBACKUP	*UNDEF <string_122></string_122>	
var(*LIST).SYSNODEARCHIVE	*UNDEF <string_122></string_122>	
var(*LIST).MIGR-CONTR.MIGR	*ALLOW *S2-ONLY *INHIBIT	
var(*LIST).MIGR-CONTR.BACKUP-MANDATORY	*YES *NO	
var(*LIST).MIGR-CONTR.EXCEPT-F	*NONE <string_154></string_154>	
var(*LIST).MIGR-CONTR.F-INHIBIT	*STD *RESPECT *IGNORE	
var(*LIST).MIN-HSMS-VERSION	<string_33></string_33>	

 Useable output only if SYSARCHIVE=<string_1..22>; otherwise output with blank character string

SHOW-TAPE-CONTROL Show tape control parameters

This statement is for the HSMS administrator only. It displays

- the current or permanent parameter values for controlling archive-specific tape sessions
- the number of requests in an SF or SM pubset environment waiting to be processed.

In addition to output to SYSOUT or SYSLST or to a file, the statement also supports structured output to an S variable.

Format (only for HSMS administrators)

SHOW-TAPE-CONTROL	Alias: STC
ENVIRONMENT = <u>*SINGLE-FEAT</u> URE / *SYSTEM-MANAGED()	
*SYSTEM-MANAGED()	
CAT ALOG -ID = <cat-id></cat-id>	
,ARCHIVE-NAME = <u>*ALL</u> / <filename 122="" without-cat-gen-vers=""></filename>	
,REQUEST-TYPE = <u>*ANY</u> / list-poss(2): *WRITE / *READ / *EXPRESS	
,CONTROL = <u>*ANY</u> / list-poss(3): *STD / *PROCESS-REQUESTS / *HOLD-REQUESTS / *BY-TAPE-SESSIONS	
,OUTPUT = *NONE / list-poss(2): <u>*SYSOUT</u> / *SYSLST	
,STRUCTURE-OUTPUT = <u>*SYSINF</u> / *NONE / <composed-name 1255="">()</composed-name>	
<composed-name 1255="">()</composed-name>	
WRITE-MODE = <u>*REPLACE</u> / *EXTEND	

ENVIRONMENT =

Defines the HSMS environment where the selected archives are located.

ENVIRONMENT = <u>*SINGLE-FEATURE</u>

The archives are defined in the SF environment.

ENVIRONMENT = *SYSTEM-MANAGED(...)

The archives are defined in an SM pubset environment.

CATALOG-ID = <cat-id>

Catalog ID of the SM pubset to which the HSMS statement applies.

ARCHIVE-NAME = <u>*ALL</u>

The tape processing parameters for all archives in the specified environment are displayed.

ARCHIVE-NAME = <filename 1..22 without-cat-gen-vers>

Name of the archive in the specified environment for which the tape processing parameters are to be displayed.

REQUEST-TYPE =

The tape processing parameters can be selected according to the type of access.

REQUEST-TYPE = <u>*ANY</u>

The tape processing parameters are displayed irrespective of the type of access.

REQUEST-TYPE = *WRITE

Displays only tape processing parameters for write access.

REQUEST-TYPE = *READ

Displays only tape processing parameters for read access.

REQUEST-TYPE = *EXPRESS

Displays only tape processing parameters for express access.

CONTROL =

The tape processing parameters can be displayed according to the tape access control method.

CONTROL = <u>*ANY</u>

The tape processing parameters are displayed irrespective of access control.

CONTROL = *STD

Displays only tape processing parameters for accessing requests which correspond to the value of the global HSMS parameter CONTROL.

CONTROL = *PROCESS-REQUESTS

Displays only tape processing parameters for accessing requests to be processed immediately.

CONTROL = *HOLD-REQUESTS

Displays only tape processing parameters for accessing requests to be processed at a later time.

CONTROL = *BY-TAPE-SESSIONS

Displays only tape processing parameters for accessing requests in a definable time slot.

OUTPUT =

Determines the output medium for the desired information. Output generally takes place to SYSLST for batch requests.

OUTPUT = *NONE

Output is not performed in text format.

OUTPUT = <u>*SYSOUT</u>

The information is output to the logical system file SYSOUT, i.e. it is normally displayed on the screen in interactive mode.

OUTPUT = *SYSLST

The information is output to the logical system file SYSLST. Each mask comprises 43 lines.

STRUCTURE-OUTPUT =

Controls structured output in S variables (for the variable layout see page 624).

STRUCTURE-OUTPUT = <u>*SYSINF</u>

Structured output is directed to the SYSINF S variable stream.

STRUCTURE-OUTPUT = *NONE

No structured output is required.

STRUCTURE-OUTPUT = <composed-name 1..255>(...)

Name of the S variable that is to be used for the structured output.

WRITE-MODE =

Determines whether the output should replace or complement the current content of the S variables.

WRITE-MODE = <u>*REPLACE</u>

The current content of the S variable is to be replaced by the new output.

WRITE-MODE = *EXTEND

The new output extends the current content of the S variable.

Layout of the screen mask

OWNER-ID ARCHIV 0@00000000 @0000000 @000000000 @0000000 @00000000 @0000000 @00000000 @0000000 @00000000 @0000000	000000 00000	00000000 00	START-T.	PERIOD	MINPAGES	
000000000000000000000000000000000000000	000000 00000	00 00000000 00 00000000	000000000 00000000	000000 000000 000000		#REQ @@@@@@@ @@@@@@@ @@@@@@@ @@@@@@@
0000000 000000000000000000000000000000	000000 000000 000000 00000 000000 00000 000000	00000000000000000000000000000000000000	00000000 00000000 00000000 00000000	000000 000000 000000	00000000000000000000000000000000000000	000000 00000 0000000000000000000000000
0000000 000000 00000000000000000000000	000000 00000 000000 00000 000000 00000	00 0000000 00 0000000 00 00000000 00 000000	00000000 00000000 00000000	000000 000000 000000	00000000000000000000000000000000000000	000000 000000 000000
000000000 0000000 000000000 0000000 NEXT-PAGE :	@@@@@@	@@ @@@@@@@@@ 	0000000	@@@@@@@ @@@@@@@	@@@@@@@@@@@@ @@@@@@@@@@@@@	@@@@@@ @@@@@@@

Key:

Column Values	Meaning
OWNER-ID	Owner ID of the archive to be displayed
ARCHIVE-NAME	Name of the archive whose tape processing parameters are to be displayed
RQ-TYPE	Type of access whose values are to be displayed
READ	 Read request
WRITE	– Write request
EXPRESS	 Express request (HSMS administrator only)
CONTROL	Tape processing control
STD	 HSMS parameter definition applies
PROCESS	 Tape access is possible at any time
HOLD	 Tape access is placed on hold
SESSIONS	 Tape access takes place during tape sessions.
START-T.	Time at which the first tape session begins
PERIOD	Period between two tape sessions
MINPAGES	Minimum number of 2-Kbyte blocks to be written during a tape session (only for RQ-TYPE=*WRITE and CONTROL=*SESSIONS)

Column Values	Meaning
#REQ	Number of requests

Output in S variables

All variables are of the data type string.

Name of the S variable	Content	Footnote
var(*LIST).ARCHIVE-NAME	<string_122></string_122>	
var(*LIST).READ-CONTR.STA	*STD *PROC-REQ *HOLD-REQ *BY-TAPE-SESSION	
var(*LIST).READ-CONTR.START-TIME	*IMMED <string_88></string_88>	2) 2)
var(*LIST).READ-CONTR.PERIOD	*END-OF-DAY 11440	2) 1) 2)
var(*LIST).READ-CONTR.NUM-OF-REQ	<integer></integer>	1)
var(*LIST).WRITE-CONTR.STA	*STD *PROC-REQ *HOLD-REQ *BY-TAPE-SESSION	
var(*LIST).WRITE-CONTR.START-TIME	*IMMED <string_88></string_88>	3) 3)
var(*LIST).WRITE-CONTR.PERIOD	*END-OF-DAY 11440	3) 1) 3)
var(*LIST).WRITE-CONTR.MIN-PAGE	*NONE <integer></integer>	3) 1)
var(*LIST).WRITE-CONTR.NUM-OF-REQ	<integer></integer>	1)
var(*LIST).EXPRESS-CONTR.STA	*STD *PROC-REQ *HOLD-REQ *BY-TAPE-SESSION	
var(*LIST).EXPRESS-CONTR.START-TIME	*IMMED <string_88></string_88>	4) 1) 4)
var(*LIST).EXPRESS-CONTR.PERIOD	*END-OF-DAY 11440	4) 1) 4)
var(*LIST).EXPRESS-CONTR.NUM-OF-REQ	<integer></integer>	1)

- ¹⁾ The integer values are output in string format.
- ²⁾ Useable output only if READ-CONTR.STA=*BY-TAPE-SESSION; otherwise output with blank character string
- ³⁾ Useable output only if WRITE-CONTR.STA=*BY-TAPE-SESSION; otherwise output with blank character string
- ⁴⁾ Useable output only if EXPRESS-CONTR.STA=*BY-TAPE-SESSION; otherwise output with blank character string

For more detailed information on S variables, refer to the manual "Commands" [5].

START-HSMS Load HSMS

This statement for the subsystem administrator only and is used to load HSMS and define global parameters for the HSMS session. The parameters of the imported SM pubset are also loaded.

The parameters specified for START-HSMS are valid for the duration of the started HSMS session only if they are different from the parameters defined in the control file.

Format (only for subsystem administrators)

START-HSMS	Alias: STA
VERSION = <u>*STD</u> / <c-string 44=""> / <c-string 77=""></c-string></c-string>	
, OPER ATIONAL- MODUS = <u>*STD</u> / *DEFINE-SHOW / *SIMULATION / *OPERATION	
,NUMBER-OF-SUBTASKS = <u>*STD</u> / <integer 099=""></integer>	
,COMMON-MEMORY-SIZE = <u>*STD</u> / <integer 199="" <i="">Mbyte></integer>	

VERSION =

Version of the HSMS subsystem to be started. The version must be declared in the subsystem catalog.

VERSION = <u>*STD</u>

The lowest version declared for HSMS in the static system catalog is loaded.

VERSION = <c-string 4..4>

The version is specified by the version identification (format: nn.m); the characters must be numerical.

VERSION = <c-string 7..7>

The version is specified by a version identification and the update level, using the following format: nn.mxyy, where x represents a letter and the remaining characters are numerical.

OPERATIONAL-MODUS =

Determines the operating mode of HSMS for the session to be started.

OPERATIONAL-MODUS = <u>*STD</u>

HSMS is loaded in the operating mode stipulated in the HSMS control file.

OPERATIONAL-MODUS = *DEFINE-SHOW

HSMS is loaded in DEFINE/SHOW mode.

Operation is restricted to HSMS statements which modify or display HSMS control parameters and other settings.

OPERATIONAL-MODUS = *SIMULATION

HSMS is loaded in simulation mode.

All HSMS statements are allowed, but the action statements are merely simulated. In simulation mode, action statements from active nodes are rejected.

OPERATIONAL-MODUS = *OPERATION

HSMS is loaded in operational mode and all functions are available to their full extent.

NUMBER-OF-SUBTASKS = *STD / <integer 0..99>

Number of HSMS server tasks At least one server task should be assigned per default system archive.

Unless otherwise specified, the number of server tasks as defined in the HSMS control file is used.

COMMON-MEMORY-SIZE = <u>*STD</u> / <integer 1..99 Mbyte>

Size of the HSMS common memory pool in 1-Mbyte segments. Unless otherwise specified, the size of the common memory pool as defined in the HSMS control file is used.

STOP-HSMS Unload HSMS

This statement for the subsystem administrator only. It is used to terminate the HSMS session and unload HSMS.

Format (only for subsystem administrators)

STOP-HSMS

Alias: STP

COMPLETE-REQUESTS = <u>*YES</u> / *NO

,SUBSYSTEM = <u>*DELETE</u> / *HOLD

COMPLETE-REQUESTS = <u>*YES</u> / *NO

Determines whether the HSMS server tasks are still to start the requests they have already accepted but not yet started before the HSMS server tasks terminate. (One effect of the STOP-HSMS statement is in any case to prevent the HSMS server tasks from accepting any further requests.)

COMPLETE-REQUESTS = <u>*YES</u>

The HSMS server tasks will still process the requests the requests they have accepted.

COMPLETE-REQUESTS = *NO

The HSMS server tasks will no longer start the requests they have accepted but not yet started. These requests will be started automatically in the next HSMS session.

SUBSYSTEM =

Determines what DSSM is to do with the HSMS subsystem after the HSMS session has been terminated.

SUBSYSTEM = <u>*DELETE</u>

The subsystem is to be unloaded.

SUBSYSTEM = *HOLD

The subsystem is not to be unloaded, but to be set to HOLD instead; this serves to speed up the next startup.

UPDATE-EXPORT-SAVE-FILE Update save file

This statement is used to update save files created by means of the HSMS statement EXPORT-FILES using data from a specified online data set.

The files in question must satisfy the same access rules as apply to the EXPORT-FILES statement. For foreign files read access is sufficient for nonprivileged users.

This statement has different formats for nonprivileged users and HSMS administrators. Privileged operands or operand values are highlighted in gray.

Format

UPDATE-EXPORT-SAVE-FILE Alias: UES DIRECTORY-NAME = <filename 1..54 without-gen-vers> ,SAVE-FILE-ID = *LATEST / <composed-name 15..15> ,SELECT-FILES = *ALL / *NONE / *SELECTED / *FROM-FILE(...) / *FROM-LIBRARY-ELEMENT(...) / list-poss(20): <filename 1..80 without-vers with-wild> / <partial-filename 2..79 with-wild> *FROM-FILE(...) LIST-FILE-NAME = <filename 1..54 without-gen-vers> *FROM-LIBRARY-ELEMENT(...) LIBRARY = <filename 1..54 without-gen-vers> ,ELEMENT = <composed-name 1..64 with-under> ,EXCEPT-FILES = *NONE / *FROM-FILE(...) / *FROM-LIBRARY-ELEMENT(...) / list-poss(20): <filename 1..80 without-vers with-wild> / <partial-filename 2..79 with-wild> *FROM-FILE(...) LIST-FILE-NAME = <filename 1..54 without-gen-vers> *FROM-LIBRARY-ELEMENT(...) LIBRARY = <filename 1..54 without-gen-vers> ,ELEMENT = <composed-name 1..64 with-under>

(part 1 of 4)

```
,SELECT-JV = *NONE / *ALL / *FROM-FILE(...) / *FROM-LIBRARY-ELEMENT(...) /
              list-poss(20): <filename 1..80 without-gen-vers with-wild> / <partial-filename 2..79 with-wild>
  *FROM-FILE(...)
        LIST-FILE-NAME = <filename 1..54 without-gen-vers>
  *FROM-LIBRARY-ELEMENT(...)
        LIBRARY = <filename 1..54 without-gen-vers>
       .ELEMENT = <composed-name 1..64 with-under>
.EXCEPT-JV = *NONE / *FROM-FILE(...) / *FROM-LIBRARY-ELEMENT(...) /
              list-poss(20): <filename 1..80 without-gen-vers with-wild> / <partial-filename 2..79 with-wild>
  *FROM-FILE(...)
        LIST-FILE-NAME = <filename 1..54 without-gen-vers>
  *FROM-LIBRARY-ELEMENT(...)
        LIBRARY = <filename 1..54 without-gen-vers>
       ,ELEMENT = <composed-name 1..64 with-under>
,ADD-FILES-AND-JV = *NO / *YES(...)
  *YES(...)
        ADD-FILE-NAMES = *OWN / *ALL / *NONE / *SELECTED / *FROM-FILE(...) / list-poss(20):
                             <filename 1..80 without-vers with-wild> / <partial-filename 2..79 with-wild>
          *FROM-FILE(...)
              ADD-LIST-FILE-NAME = <filename 1..54 without-gen-vers>
       ,EXCEPT-FILE-NAMES = *NONE / *FROM-FILE(...) / list-poss(20):
                             <filename 1..80 without-vers with-wild> / <partial-filename 2..79 with-wild>
          *FROM-FILE(...)
             LIST-FILE-NAME = <filename 1..54 without-gen-vers>
       ,SUPPORT = *ANY / *PUBLIC-DISK / *PRIVATE-DISK(...) / *TAPE
          *PRIVATE-DISK(...)
              VOLUMES = *ALL / list-poss(150): <vsn 1..6>
       ,ADD-JV-NAMES = *NONE / *OWN / *ALL / *FROM-FILE(...) / list-poss(20):
                          <filename 1..80 without-gen-vers with-wild> / <partial-filename 2..79 with-wild>
          *FROM-FILE(...)
              ADD-LIST-FILE-NAME = <filename 1..54 without-gen-vers>
       ,EXCEPT-JV-NAMES = *NONE / *FROM-FILE(...) / list-poss(20):
                          <filename 1..80 without-gen-vers with-wild> / <partial-filename 2..79 with-wild>
          *FROM-FILE(...)
              LIST-FILE-NAME = <filename 1..54 without-gen-vers>
```

(part 2 of 4)

```
,PASSWORDS = *NONE / *SECRET-PROMPT / list-poss(63): <c-string 1..4> / <x-string 1..8> /
              <integer -2147483648..2147483647>
,COMPRESS-FILES = *NO / *YES
,SAVE-DIRECTORY = *NO / *YES
,OUTPUT-SAVE-FILE = *NEW(...) / *CONTINUE(...)
  *NEW(...)
       RETENTION-PERIOD = 0 / <integer 0..16383 days>
       ,USER-ACCESS = *ALL-USERS / *OWNER-ONLY
       ,SAVE-FILE-PASSWORD = *NONE / *SECRET-PROMPT / <c-string 1..4> / <x-string 1..8> /
                                <integer -2147483648..2147483647>
  *CONTINUE(...)
       SAVE-FILE-ID = *LATEST / <composed-name 15..15>
,TO-STORAGE = *TAPE(...)
  *TAPE(...)
       VOLUMES = *FROM-POOL / *FROM-OPERATOR / list-poss(100): <vsn 1..6>
       ,DEVICE-TYPE = *STD / <device>
       ,LOCATION = *ANY / <alphanum-name 1..8>
,OPERATION-CONTROL = *STD / *PARAMETERS(...)
  *PARAMETERS(...)
       REQUEST-NAME = *STD / <name 1..8>
       ,REQUEST-DESCRIPTOR = *NONE / <text 1..60>
       ,EXPRESS-REQUEST = *NO / *YES
       ,CONTROL-JV= *NONE / <filename 1..54 without-gen-vers>
       ,WAIT-FOR-COMPLETION = *NO / *YES
       ,CATALOG-ID-MODE = *YES / *NO
       ,PARALLEL-RUNS = 1 / <integer 1..16>
       ,WRITE-CHECKPOINTS = *YES / *NO
       ,OPERATOR-INTERACTION = *NOT-ALLOWED / *ALLOWED
```

(part 3 of 4)

,TAPE-CONTROL = <u>*STD</u> / *PARAMETERS(...)
 *PARAMETERS(...)
 BLOCKING-FACTOR = <u>*STD</u> / sinteger 15..15 2Kbyte> / *MAX
 ,UNLOAD-TAPE = <u>*NO</u> / *YES
,PERFORMANCE-ANALYSIS = <u>*NO</u> / *YES(...)
 *YES(...)
 SEPARATOR = <u>;</u> / <c-string 1..1>
,REPORT = <u>*SUMMARY</u> / *FULL / *NONE
,OUTPUT = <u>*PRINTER</u> / *MAIL / *LIBRARY-ELEMENT(...) / sfilename 1..54 without-gen-vers>
 *LIBRARY-ELEMENT(...)
 LIBRARY = sfilename 1..54 without-gen-vers>
 ,ELEMENT = <composed-name 1..64 with-under>

(part 4 of 4)

DIRECTORY-NAME = <filename 1..54 without-gen-vers>

The directory specified is used in the export run. The nonprivileged caller must be owner or co-owner of this file.

SAVE-FILE-ID =

Save file which is to be copied.

If the save file is copied into an existing save file (see the OUTPUT-SAVE-FILE=*CONTINUE(...) operand, page 642), the save file ID may not be the same as the save file ID of the output file (the default value *LATEST may not be used for both save files).

SAVE-FILE-ID = <u>*LATEST</u>

The save file of the most recently created archive is to be copied.

SAVE-FILE-ID = <composed-name 15..15>

The specified save file is to be copied. The save file ID must be specified in the format S.yymmdd.hhmmss

SELECT-FILES =

Serves to specify the files to be copied from the save file.

Note

With a file which can be selected both by SELECT-FILES and ADD-FILES (in other words the file is both in the save file and on disk), the version on disk is copied.

SELECT-FILES = <u>*ALL</u>

All files are to be copied from the save file.

SELECT-FILES = *NONE

No files are copied from the save file.

SELECT-FILES = *SELECTED

The path names of the files to be copied are to be taken from a list that was compiled within the same HSMS run by means of the HSMS statement SELECT-FILE-NAMES.

SELECT-FILES = *FROM-FILE(...)

The path names of the files to be copied are to be taken from a file. The nonprivileged caller must be owner or co-owner of this file. This list file must be a SAM file with variable-length records containing one path name per record. The list file can be created, for instance, by means of the HSMS statement SELECT-FILE-NAMES or the BS2000 command SHOW-FILE-ATTRIBUTES.

LIST-FILE-NAME = <filename 1..54 without-gen-vers>

Path name of the list file.

SELECT-FILES = *FROM-LIBRARY-ELEMENT(...)

The path names of the files to be copied are taken from a PLAM library element (type S). The library element consists of records of variable length and contains a path name for each record. Only upper-case letters may be used.

LIBRARY = <filename 1..54 without-gen-vers>

Name of the PLAM library.

ELEMENT = <composed-name 1..64 with-under>

Name of the type-S element. The element with the highest existing version is used.

SELECT-FILES = list-poss(20): <filename 1..80 without-vers with-wild> / <partial-filename 2..79 with-wild>

The path names of the files to be copied are specified directly. A list of up to 20 names may be specified.

The file names may be specified as fully or partially qualified names, with or without a catalog/user ID. If required, the file name is extended by the user ID of the request and the default catalog ID of the user ID.

The files can alternatively be selected using wildcards. Note, however, that only the HSMS administrator may use wildcards for user ID specification.

The wildcards are replaced in accordance with the file names listed in the archive directory.

EXCEPT-FILES =

Serves to specify files that are to be excluded from copying. In migration archives, the selection can be further restricted by means of the MIGRATION-STATE operand.

EXCEPT-FILES = <u>*NONE</u>

All files from the save file specified in the SELECT-FILES operand are to be copied.

EXCEPT-FILES = *FROM-FILE(...)

The path names of the files to be excluded from copying are to be taken from a file. The nonprivileged caller must be owner or co-owner of this file. This list file must be a SAM file with variable-length records containing one path name per record. The list file can be created, for instance, by means of the BS2000 command SHOW-FILE-ATTRIBUTES.

LIST-FILE-NAME = <filename 1..54 without-gen-vers>

Path name of the list file.

EXCEPT-FILES = *FROM-LIBRARY-ELEMENT(...)

The path names of the files not to be copied are taken from a PLAM library element (type S). The library element consists of records of variable length and contains a path name for each record. Only upper-case letters may be used.

LIBRARY = <filename 1..54 without-gen-vers>

Name of the PLAM library.

ELEMENT = <composed-name 1..64 with-under>

Name of the type-S element. The element with the highest existing version is used.

EXCEPT-FILES = list-poss(20): <filename 1..80 without-vers-with-wild> / <partial-filename 2..79 with-wild>

The path names of the files to be excluded from copying are specified directly. A list of up to 20 names may be specified.

The first character of the file names must not be a hyphen. The file names may be specified as fully or partially qualified names, with or without a catalog/user ID. If required, the file name is extended by the user ID of the request and the default catalog ID.

The files can alternatively be selected using wildcards. Note, however, that only the HSMS administrator may use wildcards for user ID specification because only the HSMS administrator is allowed to specify other user IDs. Wildcards are replaced using the file names contained in the archive directory.

SELECT-JV =

Serves to specify the job variables to be copied from the save file. The selection made here applies to all save versions of the save file that are to be copied.

SELECT-JV = <u>*NONE</u>

No job variables are to be copied from the save file.

SELECT-JV = *ALL

All job variables are to be copied from the save file.

SELECT-JV = *FROM-FILE(...)

The path names of the files to be copied are to be taken from a file. The nonprivileged caller must be owner or co-owner of this file. This list file must be a SAM file with variable-length records containing one path name per record.

LIST-FILE-NAME = <filename 1..54 without-gen-vers>

Path name of the list file.

SELECT-JV = *FROM-LIBRARY-ELEMENT(...)

The path names of the job variables to be copied are taken from a PLAM library element (type S). The library element consists of records of variable length and contains a path name for each record. Only upper-case letters may be used.

LIBRARY = <filename 1..54 without-gen-vers> Name of the PLAM library.

ELEMENT = <composed-name 1..64 with-under>

Name of the type-S element. The element with the highest existing version is used.

SELECT-JV = list-poss(20): <filename 1..80 without-gen-vers-with-wild> / <partial-filename 2..79 with-wild>

The path names of the job variables to be copied are specified directly. A list of up to 20 names may be specified. The job variables can alternatively be selected using wildcards.

EXCEPT-JV =

Serves to specify job variables that are to be excluded from copying. The selection specified here applies to all save versions of the save file that is to be copied.

EXCEPT-JV = <u>*NONE</u>

All job variables specified in the SELECT-JV operand are to be copied.

EXCEPT-JV = *FROM-FILE(...)

The path names of the job variables to be excluded from copying are to be taken from a file. The nonprivileged caller must be owner or co-owner of this file. This list file must be a SAM file with variable-length records containing one path name per record.

LIST-FILE-NAME = <filename 1..54 without-gen-vers>

Path name of the list file.

EXCEPT-JV = *FROM-LIBRARY-ELEMENT(...)

The path names of the job variables not to be copied are taken from a PLAM library element (type S). The library element consists of records of variable length and contains a path name for each record. Only upper-case letters may be used.

LIBRARY = <filename 1..54 without-gen-vers>

Name of the PLAM library.

ELEMENT = <composed-name 1..64 with-under>

Name of the type-S element. The element with the highest existing version is used.

EXCEPT-JV = list-poss(20): <filename 1..80 without-gen-vers with-wild> / <partial-filename 2..79 with-wild>

The path names of the job variables to be excluded from copying are specified directly. A list of up to 20 names may be specified. The first character of the job variable names must not be a hyphen.

The job variables can alternatively be selected using wildcards.

ADD-FILES-AND-JV =

You can specify whether, in addition to the files and job variables which are copied from the save file using SELECT-FILES or SELECT-JV, further files and job variables should be exported from disk.

ADD-FILES-AND-JV = <u>*NO</u>

No files or job variables are exported in addition.

ADD-FILES-AND-JV = *YES (...)

Files and/or job variables are exported in addition.

ADD-FILE-NAMES =

The files to be exported are specified. The selection can be restricted via the operands EXCEPT-FILE-NAMES and SUPPORT.

Note

If a file can be selected with either SELECT-FILES or ADD-FILES (which means that the file is already on the input save file and still on the hard disk), the version on the hard disk is copied to the output save file.

ADD-FILE-NAMES = <u>*OWN</u>

All files of the user's own ID residing on any imported pubset (except for shared SF pubsets for which the home computer is the slave) are exported.

ADD-FILE-NAMES = *ALL

All files residing on any imported pubset (except for shared SF pubsets for which the home computer is the slave) are exported.

ADD-FILE-NAMES = *NONE

No files are exported.

ADD-FILE-NAMES = *SELECTED

The path names of the files to be exported are to be taken from a list that was compiled within the same HSMS run by means of the HSMS statement SELECT-FILE-NAMES.

ADD-FILE-NAMES = *FROM-FILE(...)

The path names of the files to be exported are to be taken from a file. The nonprivileged caller must be owner or co-owner of this file. This list file must be a SAM file with variable-length records containing one path name per record. The list file can be created, for instance, by means of the HSMS statement SELECT-FILE-NAMES or the BS2000 command SHOW-FILE-ATTRIBUTES.

ADD-LIST-FILE-NAME = <filename 1..54 without-gen-vers>

Path name of the list file.

ADD-FILE-NAMES = list-poss(20): <filename 1..80 without-vers-with-wild> / <partial-filename 2..79 with-wild>

The path names of the files to be exported are specified directly. A list of up to 20 names may be specified.

The file names may be specified as fully or partially qualified names, with or without a catalog/user ID. If required, the file name is extended by the user ID of the request and the default catalog ID of the user ID.

The files can alternatively be selected using wildcards. Note, however, that only the HSMS administrator may use wildcards for user ID specification. In the case of shared pubsets, the replacement of wildcards for catalog IDs does not refer to SF pubsets for which the home computer is the slave.

The following applies to file generations: when specifying fully qualified file names, the specification of a generation number (version) is permissible. Only the specified generations will be exported.

EXCEPT-FILE-NAMES =

Serves to specify files that are to be excluded from export.

EXCEPT-FILE-NAMES = <u>*NONE</u>

All files specified with the FILE-NAMES operand are to be exported.

EXCEPT-FILE-NAMES = *FROM-FILE(...)

The path names of the files to be excluded from export are to be taken from a file. The nonprivileged caller must be owner or co-owner of this file. This list file must be a SAM file with variable-length records containing one path name per record. The list file can be created, for instance, by means of the BS2000 command SHOW-FILE-ATTRIBUTES.

File names must be in uppercase only.

LIST-FILE-NAME = <filename 1..54 without-gen-vers>

Path name of the list file.

EXCEPT-FILE-NAMES = list-poss(20):

<filename 1..80 without-vers-with-wild> /<partial-filename 2..79 with-wild> The path names of the files to be excluded from export are specified directly. A list of up to 20 names may be specified.

The first character of the file names must not be a hyphen. The file names may be specified as fully or partially qualified names, with or without a catalog/user ID. If required, the file name is extended by the user ID of the request and the default catalog ID.

The files can alternatively be selected using wildcards. Note, however, that only the HSMS administrator may use wildcards for user ID specification because only the HSMS administrator is allowed to specify other user IDs. In the case of shared pubsets, the replacement of wildcards for catalog IDs does not refer to SF pubsets for which the home computer is the slave.

The following applies to file generations: when specifying fully qualified file names, the specification of a generation number (version) is permissible. Only the specified generations will be exported.

SUPPORT =

The files to be exported can be selected according to the volumes on which they reside.

SUPPORT = <u>*ANY</u>

The files are exported irrespective of the volume on which they reside.

SUPPORT = *PUBLIC-DISK

Restricts export to files residing on public volumes.

SUPPORT = *PRIVATE-DISK(...)

Restricts export to files which reside on private disks and which have been imported, i.e. recorded in the catalog of a pubset.

VOLUMES = <u>*ALL</u>

Files on all (imported) private disks are exported.

VOLUMES = list-poss(150): <vsn 1..6>

Volume serial numbers of private disks. All files having at least one extent to the specified disks are exported.

SUPPORT = *TAPE

Only the catalog entries of tape files are exported.

ADD-JV-NAMES =

Serves to specify the job variables to be exported.

ADD-JV-NAMES = ***NONE**

No job variables are exported.

ADD-JV-NAMES = *OWN

All job variables of the user's own ID residing on any imported pubset (except for shared SF pubsets for which the home computer is the slave) are exported.

ADD-JV-NAMES = *ALL

All job variables residing on any imported pubset (except for shared SF pubsets for which the home computer is the slave) are exported.

ADD-JV-NAMES = *FROM-FILE(...)

The path names of the job variables to be exported are to be taken from a file. The nonprivileged caller must be owner or co-owner of this file. This list file must be a SAM file with variable-length records containing one path name per record.

ADD-LIST-FILE-NAME = <filename 1..54 without-gen-vers>

Path name of the list file.

ADD-JV-NAMES = list-poss(20): <filename 1..80 without-vers-with-wild> / <partial-filename 2..79 with-wild>

The path names of the job variables to be exported are specified directly. A list of up to 20 names may be specified.

The job variables can alternatively be selected using wildcards. In the case of shared pubsets, the replacement of wildcards for catalog IDs does not refer to SF pubsets for which the home computer is the slave.

EXCEPT-JV-NAMES =

Serves to specify job variables that are to be excluded from export.

EXCEPT-JV-NAMES = <u>*NONE</u>

No job variable is to be excluded from export.

EXCEPT-JV-NAMES = *FROM-FILE(...)

The path names of the job variables to be excluded from export are to be taken from a file. The nonprivileged caller must be owner or co-owner of this file. This list file must be a SAM file with variable-length records containing one path name per record.

LIST-FILE-NAME = <filename 1..54 without-gen-vers>

Path name of the list file.

EXCEPT-JV-NAMES = list-poss(20):

<filename 1..80 without-vers-with-wild> /<partial-filename 2..79 with-wild>

The path names of the job variables to be excluded from export are specified directly. A list of up to 20 names may be specified. The first character of the job variable names must not be a hyphen.

The job variables can alternatively be selected using wildcards. In the case of shared pubsets, the replacement of wildcards for catalog IDs does not refer to SF pubsets for which the home computer is the slave.

PASSWORDS = *NONE / *SECRET-PROMPT / list-poss(63): <c-string 1..4> / <x-string 1..8> / <integer -2147483648..2147483647>

If a file or job variable which is to be exported using ADD-FILE-NAMES or replaced using SELECT-FILES is protected by a password, the passwords must be specified here. The HSMS administrator can export files and job variables without specifying passwords. If a save file protected by a password is to be updated, the password must also be specified here. The PASSWORDS operand has the following special characteristics:

- The password entered is not logged.
- The input field is automatically blanked out in an interactive dialog.
- In unguided dialog and foreground procedures, the entry *SECRET or ^ permits concealed input of the password.

COMPRESS-FILES = ***NO** / *YES

Determines whether or not data is compressed before being written to the output volume.

SAVE-DIRECTORY = <u>*NO</u> / *YES

Determines whether or not the directory is written to the export volume as the last file in the export run.

OUTPUT-SAVE-FILE =

Defines the save file to which the exported files are to be written.

OUTPUT-SAVE-FILE = <u>*NEW(...)</u>

The exported files are to be written to a new save file. The following attributes for this save file can be defined here:

RETENTION-PERIOD = 0 / <integer 0..16383 days>

Physical retention period in days. During this period, neither the save file nor the save volume may be modified or deleted.

USER-ACCESS = <u>*ALL-USERS</u>

The save file is created as a shareable file. The data can be imported under a different user ID.

USER-ACCESS = *OWNER-ONLY

The save file is created as a non-shareable file. The data can be imported only under the same user ID.

SAVE-FILE-PASSWORD = <u>*NONE</u> / *SECRET-PROMPT / <c-string 1..4> / <x-string 1..8> / <integer -2147483648..2147483647>

The save file to be created can be assigned a password which must be entered when the file is continued or imported.

The SAVE-FILE-PASSWORD operand has the following special characteristics:

- The password entered is not logged.
- The input field is automatically blanked out in an interactive dialog.
- In unguided dialog and foreground procedures, the entry *SECRET or ^ permits concealed input of the password.

OUTPUT-SAVE-FILE = *CONTINUE(...)

The save file that can be specified through the following entries is to be continued. The save file from which the user wishes to copy may not be specified (see the SAVE-FILE-ID operand, page 632). The default *LATEST may not be used for both save files.

SAVE-FILE-ID = <u>*LATEST</u>

The most recently created save file is continued.

SAVE-FILE-ID = <composed-name 15..15>

The specified save file is continued. The save file ID must be specified in the format S.yymmdd.hhmmss

TO-STORAGE = <u>*TAPE(...)</u>

The files are exported to tape. The volumes can be defined in greater detail; if several volumes are specified, they all must be of the same device type.

VOLUMES = <u>*FROM-POOL</u>

The volumes are taken from the volume pool of the specified archive or the associated MAREN pool.

VOLUMES = *FROM-OPERATOR

The volumes are to be allocated by the operator on request.

VOLUMES = list-poss(100): <vsn 1..6>

List of volume serial numbers, which will be requested in the specified order.

DEVICE-TYPE = <u>*STD</u> / <device>

Device type of the requested volumes. The device type must belong to the class "TAPE". Only device types known in the system are accepted. In interactive mode, DEVICE-TYPE=? calls up a list of the available device types.

The default value is the value defined with the S2-DEVICE-TYPE operand of the MODIFY-HSMS-PARAMETERS statement if OUTPUT-SAVE-FILE=NEW(...) or the device type of the device previously used if OUTPUT-SAVE-FILE=CONTINUE(...).

LOCATION = <u>*ANY</u> / <alphanum-name 1..8>

Location used for requesting volumes. This location must be known to MAREN. If the location manager is in use, the location should be properly defined in MARENLM. Otherwise MAREN ignores the specified value.

If MAREN is not in use, you must specify for LOCATION the value *ANY.

LOCATION = <u>*ANY</u>

No location is to be used.

OPERATION-CONTROL =

Enables you to define certain parameters for the execution of the export run.

OPERATION-CONTROL = <u>*STD</u>

The default values of the operands described below apply.

OPERATION-CONTROL = *PARAMETERS(...)

The following operands which control the export run can be modified:

REQUEST-NAME = <u>*STD</u> / <name 1..8>

Request name that can be used in the request management statements (DELETE-REQUESTS, RESTART-REQUESTS and SHOW-REQUESTS) to refer to this request. The name is extended internally by a prefix derived from the user ID (or SYSHSMS for the HSMS administrator) and a suffix in the form of a time stamp.

Unless otherwise specified, the request name is formed by the short code "UES#" and the TSN of the calling user task yyyy as follows: UES#yyyy.

REQUEST-DESCRIPTOR = <u>*NONE</u> / <text 1..60>

It is possible to enter any text that describes the request in more detail. This text is displayed at the operator console when the request is started. The text can be output using the HSMS statement SHOW-REQUESTS.

EXPRESS-REQUEST = <u>*NO</u> / *YES

This operand is only available to the HSMS administrator.

Determines whether tape access is to take place during the sessions defined for express requests.

CONTROL-JV = <u>*NONE</u> / <filename 1..54 without-gen-vers>

Specifies the name of a job variable that HSMS supplies with various values corresponding to important actions performed by HSMS/ARCHIVE.

The nonprivileged caller must be owner or co-owner of this job variable. The user issuing the request can query the job variable to obtain an overview of the current processing status. How to use the job variable is described in detail in the "HSMS Vol. 1" manual [1] in the section "Job variable for request monitoring".

WAIT-FOR-COMPLETION = <u>*NO</u> / *YES

Specifies whether the user wishes to wait until processing of his or her request has been completed (synchronous processing) or whether control is to be returned to the user after the validity of the HSMS statement has been checked (asynchronous processing). The maximum wait times for batch tasks and interactive tasks are different and are determined by preset global HSMS parameters.

Interactive tasks are permitted to carry out synchronous HSMS statement processing during tape sessions only.

CATALOG-ID-MODE = <u>*YES</u> / *NO

Determines whether the data is written to the save file with or without a catalog ID (according to the CATID parameter in ARCHIVE).

PARALLEL-RUNS = 1 / <integer 1..16>

Number of save tasks (ARCHIVE subtasks) running in parallel.

There must be two tape devices available for each task. Unless otherwise specified, only one save task is running.

For further information on parallel processing, see the "HSMS Vol. 1" manual [1].

WRITE-CHECKPOINTS = <u>*YES</u> / *NO

Defines whether any checkpoints are to be written to the ARCHIVE checkpoint file during processing; these checkpoints permit a request to be restarted following an interruption (state INTERRUPTED).

Unless otherwise specified, the preset value from the archive definition applies.

OPERATOR-INTERACTION = <u>*NOT-ALLOWED</u> / *ALLOWED

Determines whether messages requiring an operator response are to be output at the console (*ALLOWED) or not (*NOT-ALLOWED). If *NOT-ALLOWED applies, HSMS performs default handling (see the description of the PARAM statement in the "ARCHIVE" manual [2]).

TAPE-CONTROL =

Defines the parameters which are relevant for export to tape.

TAPE-CONTROL = <u>*STD</u>

The default values of the operands described below apply.

TAPE-CONTROL = *PARAMETERS(...)

The parameters relevant for export to tape can be modified as follows:

BLOCKING-FACTOR = <u>*STD</u> / <integer 15..15 2Kbyte> / *MAX

Blocking factor to be used for writing the save file to tape, specified as the number of 2-Kbyte blocks (PAM pages) written to tape in a single input/output operation. As the higher blocking factor means that the occupancy level of the volume and the tape processing performance improve, values below 15 should not be selected. When the default value *STD is selected, the default values of the ARCHIVE parameters apply (BLOCK-SIZE-TAPE for tapes, BLOCK-SIZE-T-C for magnetic tape cartridges).

*MAX selects the maximum blocking factor possible in the current BS2000 version. Currently this is the value 128.

UNLOAD-TAPE = <u>*NO</u> / *YES

Specifies whether or not tapes are to be unloaded after processing.

PERFORMANCE-ANALYSIS =

Specifies whether a statistics file is to be produced for each ARCHIVE subtask. ARCHIVE writes a new line to this statistics file:

- when it opens a save file ARCHIVE.SAVE.FILE.
- when it closes this save file.
- whenever it begins saving or restoring a new file.
- every 2 seconds while it is saving/restoring.

This gives a detailed overview of the ARCHIVE activities taking place during the save and restore operations.

PERFORMANCE-ANALYSIS = <u>*NO</u>

No statistics file is to be produced.

PERFORMANCE-ANALYSIS = *YES(...)

A statistics file is to be produced for each ARCHIVE subtask.

SEPARATOR = ; / <c-string 1..1>

Character that is inserted between the different fields in the statistics files. This enables programs such as EXCEL or LOTUS to differentiate the different fields. The default value is ";". This corresponds to the EXCEL default setting.

REPORT =

Determines whether a report is to be output for this export request and to determine the scope of this report.

REPORT = <u>*SUMMARY</u>

A summary of the results of the export request, including any error messages, is to be output.

REPORT = *FULL

A full report is to be output, including a list of all exported files.

REPORT = *NONE

No report is to be output.

OUTPUT =

Specifies where the report is to be output.

OUTPUT = <u>*PRINTER</u>

The report for this export request is to be printed.

OUTPUT = *MAIL

The report for this export request is sent as an email attachment to the address which is entered in the caller's user entry. If it is not possible to send the report by email, it is printed out.

OUTPUT = *LIBRARY-ELEMENT(...)

The report for this export request is edited and output to the specified PLAM library element (type P). If this is not possible, the report is printed out.

LIBRARY = <filename 1..54 without-gen-vers>

Name of the PLAM library.

ELEMENT = <composed-name 1..64 with-under>

Name of the element. A type P element is created with a version which contains the user ID plus the date and time.

OUTPUT = <filename 1..54 without-gen-vers>

The report for this export request is to be prepared for printing and written to the specified file.

If the file already exists, the following applies:

- if it is a non-empty SAM file, it is continued
- if not, the report is printed.

For nonprivileged callers the report files must be under the user's own user ID. If not, co-ownership is a prerequisite.

Glossary

action statement

Statement issued to HSMS which, in order to be processed, requires I/Os to and from user files. The following are action statements: ARCHIVE-FILES, ARCHIVE-NODE-FILES, BACKUP-FILES, BACKUP-NODE-FILES, COPY-EXPORT-SAVE-FILE, COPY-NODE-SAVE-FILE, COPY-SAVE-FILE, EXPORT-FILES, IMPORT-FILES, LIST-VOLUMES, MIGRATE-FILES, MOVE-SAVE-FILES, RECALL-MIGRATED-FILES, REPAIR-CATALOG-BY-RESTORE, REPLACE-SAVE-FILE-BY-RESTORE, RESTORE-FILES, SELECT-FILE-NAMES, SELECT-JV-NAMES, SELECT-NODE-FILES, UPDATE-EXPORT-SAVE-FILE

additional mirror unit

 \rightarrow BCV data volume or \rightarrow clone unit

archival

Long-term saving of selected files, e.g. for product liability or revision security reasons. The files are deleted from the processing level once they have been saved.

ARCHIVE

BS2000 software product which saves files and job variables logically. ARCHIVE has an internal interface with HSMS and implements the \rightarrow HSMS action statements.

archive

Management unit for files under HSMS management, consisting of the archive definition and the associated archive directory (directory file). Archives are addressed via their \rightarrow owner ID and the archive name.

HSMS makes a distinction between various archive types:

For DMS files: archives for \rightarrow data backup (backup archives), \rightarrow archival (long-term archives) \rightarrow migration (migration archives) and \rightarrow shadow archives. *For node files:* archives for node backup (node backup archives) and node archi-

For node files: archives for node backup (node backup archives) and nod val (node long-term archives).

An archive can be private, i.e. only available to the \rightarrow archive owner, or public, i.e. available to all users.

archive directory

File used for managing the objects saved in an archive, i.e. files, job variables, \rightarrow save files, \rightarrow save versions and the \rightarrow volume pool, and implemented as an ARCHIVE directory file (\rightarrow ARCHIVE).

archive owner

Users have the right to create archives by means of the CREATE-ARCHIVE statement. The creator of an archive is the archive owner. Only the HSMS administrator may enter any user ID in the archive name, using the CREATE-ARCHIVE statement. In doing this, the corresponding user becomes the archive owner.

archive type

Determines the basic HSMS function for which an archive is to be used.

backup

The regular creation of copies of the data inventory for the restoration of data lost due to hardware or software errors or inadvertent deletion, etc. This facility can also be used to reorganize disk storage.

backup archive

HSMS archive used for backup.

backup class

Save level assigned to a file and entered in the catalog; this level is used to determine the frequency with which the file is backed up. Possible values are *A, *B, *C, *D and *E. Files of backup class *A are backed up with each backup run. Files with backup class *E are saved only if MAXIMUM-BACKUP-CLASS=*E was specified explicitly.

backup monitor

 \rightarrow BS2000 Backup Monitor

backup server

Backup server for workstations which are connected to the local BS2000-UFS (POSIX) via NFS.

BCV data volume

Additional \rightarrow mirror disk in a \rightarrow disk storage system system which can be split off for other purposes (backups, test operations etc.) without impairing current operation. A BCV data volume is also referred to as an Additional Mirror Unit.

BS2000 Backup Monitor

The BS2000 backup monitor is an SE management application which is integrated into the **Applications** main menu of the SE Manager. The BS2000 backup monitor provides information on the status of the backup requests which were assigned in the SE server's BS2000 systems with the software products HSMS and FDDRL.

BS2000 file

Specifies a file which is created and processed exclusively by BS2000. BS2000 files have been processed on Net-Storage (FILE-TYPE=BS2000) since BS2000/OSD-BC V9.0. They reside directly on a Net-Storage volume. Open systems may only access them in read mode.

BS2000-UFS

UNIX file system residing on a BS2000 server (POSIX).

Cataloged-Not-Saved (CNS)

Indicates that a file was not saved either because an incremental backup was performed and the file had not been changed since the previous backup, or because an error (e.g. open error) prevented it from being saved.

CFID

Coded File ID \rightarrow internal file name

client

Computer that accesses the services of another computer (\rightarrow server) via the network. Any one computer can simultaneously function as a client requesting services from other computers and as a server offering services to other computers.

see also \rightarrow HSMS client

client/server architecture

System architecture in which computing capacities and applications are distributed over \rightarrow clients and \rightarrow servers.

Client functions are typically performed by PCs, workstations and \rightarrow UNIX systems.

Server functions are primarily performed by mainframes and UNIX systems subject to certain constraints.

Client and server systems can be combined as required; in principle, any client has access to any server.

clone unit

A clone unit is the copy of an (original) unit at a particular time (Point-in-Time Copy) which, depending on the disk storage system, is created by the component EquivalentCopy, TimeFinder/Clone or SnapViewClone. Following activation, the unit and the clone unit are separated from each other, and applications can access both.

CNS

 \rightarrow Cataloged-Not-Saved

coded file ID

 \rightarrow internal file name

collector request

Request for migration to S2 or requests for archival in the \rightarrow standard save file of a system archive can be combined in a collector request unless they were issued by the HSMS administrator. The requests are then executed together (thus reducing the number of tape access and positioning operations) but HSMS still outputs separate request-specific reports. An aborted collector request must be restarted by the HSMS administrator.

Concurrent Copy

Option of the HSMS statement BACKUP-FILES which permits BS2000 files to be modified during a backup.

computer network

Organization of several computers interconnected via a physical line with the purpose of permitting peer-to-peer data exchange between these computers. A distinction is made between local computer networks (\rightarrow LAN) and non-local computer networks (\rightarrow WAN).

continuation period

Period of time during which the standard save file of an archive is continued. The continuation period may have any length between a day and a month.

control file

File under user ID SYSHSMS that contains the HSMS control parameters and the archive definitions.

On system managed storage, the control file is located under the SYSHSMS user ID of an SM pubset; it contains the control parameters for this SM pubset.

co-ownership

Nonprivileged users can also work with files and job variables of which they are co-owners.

data

Within the context of HSMS, files, job variables and catalog entries of files (on magnetic tape cartridge or private disk).

data transfer

The transfer of files, job variables or catalog entries from files to other BS2000 systems or other user IDs, implemented by exporting data to magnetic tape cartridge and then importing it to the destination.

default system archive

→ Archive assigned globally to the entire system or to specific SF/SM pubsets and accessed unless another archive is specifically specified. There is a separate default system archive for each of the basic HSMS functions → migration (→ SYSMIGRATE), → backup (→ SYSBACKUP), → archival (→ SYSARCHIVE), node backup (→ SYSNODEBACKUP) and node archival (→ SYSNODEARCHIVE).

directory

Part of a UNIX file system that serves to group and organize files and directories.

directory file

A term used synonymously for \rightarrow archive directory; for more detailed information about the structure of a directory file, see "Directory file", in the "ARCHIVE" manual [2].

disk storage system

External disk system. Mirroring functions (e.g. backing up Snapsets) can be used in BS2000 for disk storage systems which the BS2000 host component SHC-OSD manages.

ETERNUS disk system

 \rightarrow disk storage system of the company Fujitsu Technology Solutions.

Ethernet

Standardized method of computer interconnection used to build \rightarrow local area networks (LAN).

except file

File maintained by the system administrator, containing the (fully or partially qualified) names of the files which are to be exempted from migration. The names are stored in the except file.

export

Writing date to magnetic tape cartridge for the purpose of \rightarrow data transfer.

express request

Category of requests restricted to the HSMS administrator for which special \rightarrow tape sessions can be defined.

file expiration date

 \rightarrow retention period for the save version in a long-term archive.

file system

Hierarchical collection of \rightarrow directories and files forming a tree structure. The origin of this tree structure is referred to as the \rightarrow root directory (/). All other directories are branches of this tree. Each file of a file system is accessible via exactly one path of this file system.

HSMS

Hierarchical Storage Management System: BS2000 software product offering such functions as \rightarrow migration, \rightarrow backup, \rightarrow archival, and \rightarrow data transfer, implemented in a \rightarrow storage hierarchy and in \rightarrow archives.

HSMS administrator

User enjoying the HSMS administrator privilege. This privilege is granted to any user working under the user ID SYSHSMS and under TSOS. The HSMS administrator can use all HSMS functions without restrictions. The following are typical HSMS administrator tasks: managing the storage hierarchy, creating the default system archives, system backup and control of tape processing.

HSMS client

 \rightarrow passive HSMS client

HSMS functions

 \rightarrow HSMS

HSMS run

Period of time between starting the HSMS program and terminating it with END.

HSMS session

Period of time between loading subsystem HSMS (with /START-SUBSYSTEM or //START-HSMS) and unloading it (with /STOP-SUBSYSTEM or //STOP-HSMS); see also \rightarrow SM pubset session.

implicit recall

Automatic recall of migrated files as a result of attempts, on the part of DMS, to access these files, as opposed to \rightarrow recall requested via an HSMS statement.

import

The loading of exported data to the destination during \rightarrow data transfer.

inactive date

Date on which a file was last accessed.

inactive files

Files with a high \rightarrow inactive date, i.e. files which have not been referenced for a long time, are obvious candidates for \rightarrow migration.

internal file name

Internal name (CFID) listed in the catalog along with the file name; this name uniquely identifies the file and is modified each time the file is altered. It is transferred in the FSTAT macro but not output with SHOW-FILE-ATTRIBUTES.

invalid file

 \rightarrow Migrated file which is still contained in the \rightarrow save file of the \rightarrow migration archive, but which was already recalled, overwritten or deleted on processing level S0.

LAN (Local Area Network)

Hardware configuration of a local \rightarrow network consisting of data display terminals and other devices installed in proximity to one another, e.g. in the same building. The proximity permits the use of simple transmission technology and thus transmission at higher speed and lower cost.

Depending on national legislation, the boundaries of the user's premises may constitute the boundaries of the LAN. A LAN may be connected to other \rightarrow computer networks as a private subnetwork and thus become part of a larger network such as a WAN.

Synonyms: local computer network, local network.

level

 \rightarrow storage hierarchy

locally available

 \rightarrow pubset

local computer

The computer at which the user is working. All other computers in a \rightarrow computer network are \rightarrow remote computers for that user. Once a user has connected up with a remote computer, that computer becomes that user's local computer.

long-term archive

HSMS archive used for archival.

master computer

Computer on which all the DMS management functions of a \rightarrow shared pubset are executed.

MDS

 \rightarrow Modified-during-save

migrated file

A migrated file is a file whose data has been deleted from the processing level but whose catalog entry remains on this level. The catalog entry indicates the background level to which the data was migrated.

migration

Moving \rightarrow inactive files from the processing level to a background level without deleting the catalog entry.

migration archive

HSMS archive used for migration.

mirror disk

Disk set consisting of at least two disks having identical contents.

Modified-during-save

Indicates that $a \rightarrow$ node file was opened by another user while being saved.

monitoring

If HSMS is linked to the application SM2, SM2 users can better monitor migration or recall activities. The resulting information can result in the migration parameters having to be reset.

MPVS

Multiple public volume set: public volumes distributed over several \rightarrow pubsets. It is possible to assign specific pubsets to specific users.

multiplexing operation

Multiplexing operation is only available for HSMS backup server functions, i.e. for backing up and restoring files at remote workstations. In this operating mode, multiple ARCHIVE subtasks can simultaneously share the same MTC devices and magnetic tape cartridges in parallel. This ensures enhanced performance and the optimum utilization of MTC devices and guarantees that magnetic tape cartridges are optimally filled.

network

A complex structure of lines and control units that provides data communication services.

Net-Storage

The storage space provided by a Net-Server in the computer network and released for use by external servers. Net-Storage can be a file system or also only a node in the Net-Server's file system.

Net-Storage file

Specifies a file which is created on a Net-Storage volume. On Net-Storage a distinction is made between two file types: BS2000 file and node file.

NFS (Network File System)

BS2000 software product that permits distributed data storage in a heterogeneous \rightarrow computer network. It enables users to access remote files as if they were residing on their \rightarrow local computer.

NFS is thus used for connecting systems. Furthermore, the automatic and reliable BS2000 data saving functions can be made available for the files of such systems via NFS.

node

Computer (workstation or PC) connected to a computer network.

node backup archive

HSMS archive used to \rightarrow back up node files.

node file

Meaning in Net-storage context:

Specifies a Net-Storage file (FILE-TYPE=NODE-FILE) which can be created and processed both by BS2000 and open systems. Node files are supported in BS2000 OSD/BC V10.0 and higher. They reside on a Net-Storage volume in a user-specific directory (nake of the user ID), and the file names comply with the BS2000 naming conventions.

Meaning for UNIX workstations:

Node files are files or \rightarrow directories in a UNIX file system (UFS) of a UNIX workstation. When implementing \rightarrow NFS, node files are understood to be the files or \rightarrow directories of a workstation which can be accessed via

 \rightarrow BS2000-UFS. Node files are case-sensitive.

node long-term archive

HSMS archive for the \rightarrow archival of node files.

node S0

Designates a remote \rightarrow file system mounted on the "HSMS" node of a \rightarrow local BS2000-UFS by the system administrator. The local BS2000-UFS is also considered as a node S0.

owner ID

Upon creation of an archive, the user ID of the \rightarrow archive owner is stored as the owner ID in the HSMS control file.

The owner ID SYSHSMS is assumed if the HSMS administrator creates an archive without specifying an owner ID.

passive HSMS client

For UNIX workstations:

The software product \rightarrow NFS is required in addition.

A passive HSMS client is mounted using \rightarrow NFS in BS2000's POSIX files system. \rightarrow Backup/archiving takes place using HSMS with the BACKUP-NODE-FILES or ARCHIVE-NODE-FILES statement. No additional software is required on the node.

path name

Under \rightarrow UNIX, each file and each \rightarrow directory is identified by a unique path name. The path name designates the position of the file or the directory within the \rightarrow file system as well as indicating how the file/directory can be accessed. The path name is formed by the names of a file's or directory's parent directories, starting with the \rightarrow root directory, and its own name. The names of the individual directories are separated by a slash.

(Example: c:dir1/dir2/protocol)

UNIX distinguishes between absolute and relative path names.

pool

 \rightarrow volume pool

protection attributes

Security-relevant attributes of an object (file, job variable, etc.) which determine the type and scope of access to this object. Examples of file protection attributes are: ACCESS, USER-ACCESS, AUDIT DEAD DASSWORD, WRITE DASSWORD, EXEC DASSWORD, DETENTION

READ-PASSWORD, WRITE-PASSWORD, EXEC-PASSWORD, RETENTION-PERIOD, BASIC-ACL and GUARD.

pubset

Public volume set: set of public disks which belong together and may, for instance, have a common catalog. A pubset is considered to be locally available once its catalog and data have been imported (IMPORT-PUBLIC). A pubset is identified by a one- to four-character ID.

recall

To move migrated files back from a background level to the processing level \rightarrow S0. The recall can be started explicitly using the RECALL-MIGRATED-FILES statement or implicitly by opening the file.

remote computer

A \rightarrow network comprises remote and \rightarrow local computers. All computers in a network other than the one at which the user is working are remote computers for that user. Users can communicate with all remote computers in the network. Once a user has connected up with a remote computer, that computer becomes that user's local computer.

reorganization

HSMS function used primarily to reorganize the migration archive, i.e. to reshuffle save files without transferring \rightarrow invalid files.

When long-term archives are reorganized, only save versions whose \rightarrow file expiration date has not yet been reached are copied. Obsolete save versions are not accepted.

However, HSMS can also reorganize \rightarrow pubsets and private disks (\rightarrow backup).

repository

 \rightarrow archive directory for node files

request

Generated for the processing of \rightarrow action statements and in connection with \rightarrow implicit recall. All requests are entered in the \rightarrow request file.

request file

File under the SYSHSMS user ID containing the requests. It is from this file that the tasks which process the \rightarrow action statements are started.

restore

To move data from an HSMS archive back to the processing level \rightarrow S0.

retention period

Period of time during which data modification or deletion is prohibited. The (physical) retention period prevents save files and save volumes from being overwritten during this time, while the (logical) retention period defined by the file expiration date prevents files from being modified or deleted.

root directory

Main directory of a tree-structured \rightarrow file system which constitutes the origin of all other \rightarrow directories. The root directory must be present in any file system.

S0

Online processing level, implemented by disk storages with short access times. Its management units are the pubsets.

S1

Online background level, implemented by disk storages (possibly with more capacity and longer access times than \rightarrow S0); its management units are the pubsets.

S1-SM-pubset

An SM pubset which is used as S1 storage level of SF pubsets. This ensures that the storage space available for backup and migration at storage level S1 is no longer limited to the size of an SF pubset of 4TB, but can almost be 1000TB in size.

S2

Offline background level implemented by archives on magnetic tape cartridges.

save

Generally speaking the copying of data to a \rightarrow save file, irrespective of the basic function used. Also used as a synonym for \rightarrow backup.

save, logical

To read data from one or more volumes and write it contiguously to one or more volumes.

save, physical

Block-by-block copying of the entire data of a volume, including the volume labels, to another volume, so that the contents and structure of the second are identical to those of the original volume.

save file

"Receptacle" for saved files and job variables. The save file contains one or more \rightarrow save versions and consists of a set of volumes which all have the same owner and \rightarrow retention period. The distinction between save file and save versions is introduced with HSMS, where it is possible to manage several save versions in a single save file in conjunction with archival, migration and node backup. Only entire save files can be released. Each save file is identified by a save file ID (\rightarrow SFID) formed by the date and time of its creation.

save version

Result of a backup or archival request. The save version is internally identified by an SVID (save version ID). The user can refer to it via its creation date or the name assigned to it at creation.

server

Computer providing services to other computers (\rightarrow clients) in a network.

SFID

Identifies a \rightarrow save file; the save file ID has the following format: S.yymmdd.hhmmss

SF pubset

Abbreviation for "single-feature pubset". An SF pubset consists of a set of public disk storages with a shared catalog. It is defined by its catalog ID.

An SF pubset is not the same as an \rightarrow SM pubset.

SF pubset environment

Set of HSMS parameters which are specific to all \rightarrow SF pubsets. The SF pubset environment includes the parameters of the global control file and the global request file.

shadow archive

Archive that is linked to a \rightarrow backup or \rightarrow long-term archive. A shadow archive holds the automatically created copies of data which is stored in a backup or long-term archive.

shared pubset

Pubset that can be accessed simultaneously by more than one computer.

sharers

Computers that have simultaneously imported a particular pubset (\rightarrow shared pubset).

single-feature pubset

 \rightarrow SF pubset

SM pubset

Abbreviation for system-managed pubset. The DMS object SM pubset consists of a set of \rightarrow volume sets. An SM pubset is not the same as an \rightarrow SF pubset. The term SM pubset is also used in this manual to denote \rightarrow "SM pubset under HSMS control".

SM pubset not under HSMS control

SM pubset that was not declared for HSMS and can therefore also not be managed by HSMS.

SM pubset under HSMS control

Closed container that holds both the data and the metadata. In this manual also often simply referred to as \rightarrow SM pubset.

SM pubset session

For HSMS, the time from the start of the HSMS subsystem (or the import of the SM pubset if this is done later) to the time the HSMS subsystem is stopped (or the SM pubset is exported if this is done later).

SM pubset environment

Set of HSMS parameters that are specific to an \rightarrow SM pubset. The SM pubset environment includes the parameters of the SM pubset control file and the SM pubset request file.

Snapset

Copy of a \rightarrow pubset on additional \rightarrow mirror disks (Snap disks) which as of BS2000/OSD-BC V7.0 can be created as a pubset backup in a \rightarrow disk storage system with SHC-OSD. Files and job variables can be restored from a Snapset using a DMS command.

standard save file

Save file to which \rightarrow backups for an \rightarrow archive are written unless otherwise specified.

storage hierarchy

Assignment of storage units to different storage levels, depending on their availability, access time and storage costs (\rightarrow S0, \rightarrow S1, \rightarrow S2).

storage level

 \rightarrow storage hierarchy

SYSARCHIVE

 \rightarrow default system archive for \rightarrow archival.

SYSBACKUP

 \rightarrow default system archive for \rightarrow backup.

SYSMIGRATE

 \rightarrow default system archive for \rightarrow migration.

SYSNODEARCHIVE

 \rightarrow default system archive for \rightarrow archival of \rightarrow node files.

SYSNODEBACKUP

 \rightarrow default system archive for \rightarrow backup of \rightarrow node files.

system archive

 \rightarrow default system archive

system-managed pubset

 \rightarrow SM pubset

system startup

Loading of the BS2000 operating system software. The following variants exist: AUTOMATIC-STARTUP, DIALOG-STARTUP and FAST-STARTUP. The variants are differentiated by their automation and ability to retain the settings of the preceding system startup. Synonym: system initialization

TAPE

Volumes of the class "TAPE" are assigned to storage level \rightarrow S2, these are magnetic tapes with a recording density of 1600 bpi (T1600) and 6250 bpi (T6250) as well as magnetic tape cartridges (TAPE-C2, TAPE-C3, etc.).

tape session

Period of time during which the I/Os to and from \rightarrow S2 are processed.

UFS (UNIX File System)

Component of \rightarrow NFS providing access to local file systems.

UNIX

Interactive operating system developed by Bell Laboratories in 1969 for use in small computers but meanwhile used in all computer classes. Since only the central UNIX kernel is hardware-dependent, UNIX can be installed on a wide range of systems of different manufacturers.

valid file

 \rightarrow Migrated file which, up to now, has not been recalled or deleted or overwritten on the processing level. It is marked as a migrated file in the catalog (# before its name).

volume pool

Set of volumes managed by an archive and registered in the directory. Volumes required for save requests are normally fetched from the free volume pool of the archive.

volume set

Set of disks that can be addressed by their volume set ID. Several volume sets make up an \rightarrow SM pubset.

WAN (Wide Area Network)

 \rightarrow Computer network not restricted to a limited area. A WAN may include several \rightarrow LANs.

Abbreviations

ACB	Answer Control Block
ACL	Access Control List
ACS	Alias Catalog Service
AML	Automatic Media Library
ASCII	American Standard Code for Information Interchange
BACL	Basic Access Control List
BCAM	Basic Communication Access Method
BCV	Basic Continuance Volumes
BLS	Binder Loader Starter
catid	CATalog IDentifier
CCOPY	Concurrent COPY
CFID	Coded File ID
CHKPT	CHecKPoinT
CL	CLient
CNS	Cataloged Not Saved
DAB	Disk Access Buffer
DCAM	Data Communication Access Method
DEFLUID	DEFauLt User ID
DFS	Distributed File System
DMS	Data Management System
DSECT	Dummy SECTion
DSSM	Dynamic SubSystem Management
EBCDIC	Extended Binary Coded Decimal Interchange Code
EDT	EDiTor
EOF	End Of File
EOV	End Of Volume
FACS	File Access Control System

FARMTSAV	File ARchiving MeTadata SAVe
FCB	File Control Block
FDDRL	Fast Disk Dump and ReLoad
FGG	File Generation Group
FHS	Format Handling System
FIFO	First In First Out
FTP	File Transfer Protocol
GCF	Generic Catalog Facility
GS	Global Storage
GUARDS	Generally Usable Access contRol aDministration System
HIPERFILE	HIgh PERformance FILE
HIPLEX	Highly Integrated system comPLEX
HSMS	Hierarchical Storage Management System
IFG	Interactive Format Generator
IMON	Installation MONitor
INOP	INOPerable (device status)
IDRC	Improved Data Recording Capability
ISAM	Indexed Sequential Access Method
JV	JobVariable
K-format	Key format
KB	KiloByte
LMS	Library Maintenance System
MAREN	Volume archiving system in computer networks (German abbreviation)
MIP	Message Improvement Processing
MPVS	Multiple Public Volume Set
MRSCAT	master CATalog
MSCF	Multiple System Control Facility
MSG	MeSsaGe
MTC	Magnetic Tape Cartridge
NDM	Nucleus Device Management
NFS	Network File System
NK-format	NonKey format
OPS	Output Presentation Services

OSD	Open Server Dimension (up to now: Open Systems Direction)
PAM	Primary Access Method
PCS	Performance Control Subsystem
PFA	Performant File Access
POSIX	Portable Open System Interface for UNIX
PVS	Public Volume Set (Pubset)
RAID	Redundant Array of Independent Disks
RFA	Remote File Access
ROBAR	ROBot ARchive
ROD	Rewriteable Optical Disk
RSO	Remote Spool Output
RU	Release Unit
SAM	Sequential Access Method
SDF	System Dialog Facility
SECOS	SEcurity COntrol System
SF pubset	Single-Feature pubset
SHC	Storage Host Component
SM pubset	System-Managed pubset
SMS	System-Managed Storage
SNMP	Simple Network Management Protocol
SOLIS	SOftware suppLy and Information System
SPVS	Shared Public Volume Set
SFID	Save File IDentification
SRDF	Symmetrix Remote Data Facility
SRPM	System Resources and Privileges Management
SV	SerVer
SVID	Save Version IDentification
SYSSII	Structure and Installation Information
TCP/IP	Transmission Control Protocol / Internet Protocol
TEMPFILE	TEMPorary FILE
TFT	Task File Table
TIAM	Terminal Interactive Access Method
TLS	Tape Library System

TPR	Task PRivileged
TSN	Task Sequence Number
TSOS	Time Sharing Operating System
TU	Task Unprivileged
UDS	Universal Database System
UFS	UNIX File System
VOL	VOlume header Label
VSN	Volume Serial Number
WORM	Write Once Read Multiple (optical disk)

Related publications

You will find the manuals on the internet at *http://manuals.ts.fujitsu.com*. You can order manuals which are also available in printed form at *http://manualshop.ts.fujitsu.com*.

- HSMS V10.0A (BS2000)
 Hierarchical Storage Management System
 Volume 1: Functions, Management and Installation
 User Guide
- [2] ARCHIVE (BS2000) User Guide
- [3] SDF (BS2000) SDF Dialog Interface User Guide
- [4] BS2000 OSD/BC Introductory Guide to DMS User Guide
- [5] BS2000 OSD/BC Commands User Guide
- [6] SDF-P (BS2000) Programming in the Command Language User Guide
- [7] SECOS (BS2000) Security Control System User Guide

Index

Α

access authorization for archive 183, 298 account number 313 action statement 649 additional mirror unit see BCV data volume 649 archival 649 defining expiration date 40, 59 defining runtime parameters 44, 59 deleting node file 57 save file 58 save version 40.58 ARCHIVE 649 archive 649 access authorization 183, 298 adding volumes 292 defining runtime parameters 190, 303 directory name 185 expiration date 186 information on archived files 490 information on archived job variables 490 information on archived node files 490 information on attributes 550 information on files 497 information on job variables 507 information on node files 502 information on save files 490, 510 information on save versions 509 information on volumes 512 outputting information on objects 490 remote access 184, 298 removing volumes 292 retention period 186, 299 save options 188 showing contents 490

archive attributes defining 179 displaying 550 for shadow archive 305 modifying 295 showing 550 ARCHIVE checkpoint file 130, 174, 190, 239, 304.384.415.644 archive definition deletina 213 showing 550 archive directory 185, 650 displaying 490 managing volume pool 285 modifying 285 modifying additional information of a save version 285 restoring 247 saving 36, 77, 128 saving when exporting 235, 641 saving when moving 348 showing 490 archive owner 650 archive type 182, 650 ARCHIVE-FILES statement 29 ARCHIVE-NODE-FILES statement 50 archiving deleting files 38 deleting job variables 38 files 29 node files 50 attributes, defining for an archive 179

В

BACKUP 64

backup 650 files 64 iob variables 64 node files 96 on Net-Storage 42, 86 backup archive 82, 106, 650 for BS2000 files 182 for node files 183 backup class 76, 650 backup run 129 backup server 650 BACKUP-FILES statement 64 BACKUP-NODE-FILES statement 96 BCV data volume 650 blocking factor 91, 111, 130, 147, 174, 193, 239, 307.353.645 BS2000 backup monitor 651 BS2000-Datei 651 BS2000-UFS 651

С

catalog ID transferring from save file 259 transferring to save file 238 Cataloged-Not-Saved (CNS) 651 CFID 651 client 651 client/server architecture 651 clone unit 652 CNS (save type) 652 co-ownership 652 coded file ID, see CFID 652 collector request 652 COMMON-MEMORY-SIZE 313 Concurrent Copy 652 Concurrent Copy function 86 continuation period 307, 652 control file 652 converting PAM key 255, 406 copy run, checkpoints 174 COPY-EXPORT-SAVE-FILE statement 117 COPY-NODE-SAVE-FILE statement 133 COPY-SAVE-FILE statement 151

copying defining runtime parameters 129, 146, 172 node save files 133 rules 177 save files 117, 151 saving archive directory 36, 128 correctina file inconsistencies through exchange 368 file inconsistencies through restore 371 correcting inconsistencies of migrated files 368, 371 REPAIR-CATALOG-BY-EXCHANGE 368 REPAIR-CATALOG-BY-RESTORE 371 CREATE-ARCHIVE statement 179 CREATE-MANAGEMENT-CLASS statement 197 CREATE-SM-PUBSET-PARAMETERS statement 202

D

data backup defining runtime parameters 89, 108 defining storage level 107 deleting files 81 deleting job variables 81 deleting node files 106 on pubset 108, 172 on storage level S2 107 save file 82, 106 save version 107 writing checkpoints 110 data compression archive attribute 187 when copying save files 128 when exporting 237 when migrating 275 when restoring 383 when saving 84 data saving defining storage level 41, 84 on private disk 85 on S1 pubset 42, 85 on storage level S2 41, 84 database 77

default archive for node backup 209 default backup archive 206 default long-term archive 207 for nodes 210 default long-term system archive for BS2000 files 316, 317 for node files 317 default migration archive 208 default primary allocation HSMS result files 314 internal HSMS files 314 default S1 pubset 316 default secondary allocation internal HSMS files 314 default system archive 653 for archival 495 for archival of node files 496 for backup 495 for backup of node files 496 for long-term archival (SYSARCHIVE) 39 for long-term archival (SYSNODEARCHIVE) 58 for migration 495 for migration (SYSMIGRATE) 278 default system backup archive for BS2000 files 316 for node files 317 default system migration archive for BS2000 files 317 DEFINE mode 627 defining save version 40, 58, 107 DELETE-ARCHIVE statement 213 **DELETE-MANAGEMENT-CLASS** statement 215 DELETE-REQUESTS statement 216 deleting archive definition 213 management class 215 save file 285 device type (archive attribute) 187

dialog selection of files, archival 47 of job variables, archival 48 selecting files from an archive 468 selecting files via catalog IDs 467 selecting job variables from an archive 479 selecting job variables via catalog IDs 478 when migrating from S0 283 when restoring files 418 when restoring job variables 419 directory 185, 653 directory file 185, 653 displaying archive attributes 550 archive contents 490 archive directory 490 HSMS parameters 565 DMS request, recover 365 document references 13 drawing up a job variable list 469

Е

element structure 421 END statement 221 ETERNUS (disk storage system) 653 except file 318, 653 expiration date 497 archival 40, 59 long-term archive 186 export 654 from Net-Storage 230 EXPORT-FILES statement 222 exporting defining runtime parameters 237, 643 deleting file 234 deleting job variable 234 files 222 files and job variables 222 job variables 222 saving archive directory 235, 641 writing checkpoints 239, 644 express request 654

F file

archive 29 backing up 64 deleting after archiving 38 deleting after backup 81 deleting after export 234 exporting 222 importing 242 information from an archive 490 information on inconsistencies 594 migrating 266 migrating from S0 270 online backup 77 overwriting when importing 256 overwriting when restoring 407 renaming when backing up 71 reorganizing 391, 408 restoring 391 transferring attributes to save file 233 file attributes when restoring 407 file compression, archive attribute 301 file expiration date 654 file modification during backup 86 file names list compiling 453 temporary 466 file names, selecting 453 file system 654 file tree 56, 103, 142, 440, 488, 503 file version 497 files importing 242 full backup 74 node files 104

Н

HSMS global parameters 626 load 626 statements 15 terminating run 221 HSMS administrator 654 HSMS common memory pool 314, 627

HSMS control file 627 presettings 323 HSMS control parameters, modifying 310 HSMS parameters displaying 565 global 626 showing 565 HSMS presettings 323 HSMS run 654 HSMS server task, number 313, 627 HSMS session 654 start 626 stop 628 HSMS statements, overview 15 HSMS tasks, account number 313 HSMS-SV (software product) port number 314

I

implicit recall 319, 655 import 655 import files coming from Net-Storage 251 to Net-Storage 252 IMPORT-FILES statement 242 importing defining runtime parameters 259 exported files 242 exported job variables 242 files and job variables 242 inactive files 655 inconsistencies correcting through exchange 368 correcting through restore 371 outputting information 594 incremental backup 73, 104 with modified catalog entries 74, 105 information on archive objects 490 on HSMS parameters 565 on management classes 576 on node S0 parameters 581 on requests from a BS2000 host 608 input save file 144 internal file name 655 invalid file 655

J

```
job variable
backing up 64
deleting after archiving 38
deleting after backup 81
deleting after export 234
importing 242
information from an archive 490
overwriting when importing 256
overwriting when restoring 407
reorganizing 391
transferring attributes to save file 233
job variables
exporting 222
importing 242
restoring 391
```

L

library element renaming when restoring 425 restoring 421 LIST-VOLUMES statement 263 listing volumes defining runtime parameters 264 loading HSMS 626 location (archive attribute) 188 lock information for node directories 292 long-term archive 656 default system archive 39, 58 for BS2000 files 182 for node files 57, 183 of node files 50

Μ

management class attributes for backup 326 attributes for migration 325 define 197 defining migration attributes 199 defining protection attributes 200 defining save attributes 200 delete 215 modifying 324 output attributes 576 protection attributes 327 MDS (Modified-during-save) 656 meta data 87 MIGRATE-FILES statement 266 migrated file, recalling 355 migrated files 656 migrating files 266 migrating from S0, dialog selection 283 migration 266, 656 according to file size 273 correcting inconsistencies through exchange 368 correcting inconsistencies through restore 371 defining runtime parameters 279 except file 318 from S0 270 from S2 278 releasing storage space 274 replacing save file 378 replacing save file by restore 381 to S1 275 to S2 275 migration archive 278, 656 for BS2000 files 183 recall file 363 reorganizing 266 migration control, defining parameters 211 migration inhibit ignoring 212, 274, 319 observing 212, 274, 318 Modified-during-save 656 MODIFY-ARCHIVE statement 285

MODIFY-ARCHIVE-ATTRIBUTES statement 295 MODIFY-HSMS-PARAMETERS statement 310 MODIFY-MANAGEMENT-CLASS statement 324 MODIFY-NODE-PARAMETERS statement 328 MODIFY-PUBSET-PARAMETERS statement 331 MODIFY-SM-PUBSET-PARAMETERS statement 335 MODIFY-TAPE-CONTROL statement 341 modifying archive attributes 295 archive directory 285 HSMS control parameters 310 node S0 parameters 328 SF pubset parameters 331 tape processing parameters 341 MOVE-SAVE-FILES statement 345 moving defining runtime parameters 351 node save files 345 save files 345 saving archive directory 348 multiplexing factor 190 multiplexing operation 110, 190, 657

Ν

```
net server 7
Net-Storage 7, 657
export file 230
import files 251, 252
no migration 266
restore catalog entry 403
restore data 403
restore files 400
save catalog entry 78
save data 78
save data 78
save files 76
Sicherungsdatei 538, 539
storage level 42, 86
NO-S1-DATA 594, 596
node 657
```

node archive 182 restoring directory 263 updating directory 263 node backup archive 657 node directory, removing logical lock 292 node file 658 archiving 50 backing up 96 deleting after archival 57 deleting after backup 106 full backup 104 information from an archive 490 overwriting when restoring 442 renaming 142 renaming before restoration 441 restoring 433 selecting 480 node file tree 56, 103, 142, 440, 488, 503 node long-term archive 658 node request, recover 365 node S0 658 modifying parameters 328 placing under HSMS management 328 redefining parameter values 328 node S0 parameters, showing 581 node save file copying 133, 345 moving 345 NOT-IN-ARC 594, 596

0

operand description 27 operand hierarchy 25 original save file 144, 169 output attributes of management classes 576 output save file 144 owner ID 658

Ρ

parameters of a node S0, modifying 328 of node S0, modifying 328 output parameters of an SM pubset 615 partial backup 73 PLAM library, saving element structure 78, 189, 303 port number 314 post-processing on workstation 110 Preface 7 preprocessing on workstation 110 primary allocation 91, 175, 194, 308 processing priority 195, 309, 320 processing state 219 protection attributes when restoring 407 pubset showing usage 591 pubset parameters, showing 586

Q

quick migration 266

R

Readme file 9 README file for HSMS 9 recall 659 implicit 319 interrupt mechanism 319 RECALL-MIGRATED-FILES statement 355 recalling defining runtime parameters 360 migrated files 355 RECOVER-REQUESTS statement 365 recovering DMS request 365 node request 365 recovery of a request 365 releasing storage space 274, 406 remigration 266 remote computer 659 renaming file before restoring 398 when copying save files 162 when exporting 228 when importing 249

renaming iob variable before restoring 405 when copying save files 165 when exporting 232 when importing 254 when saving 80 reorganization 266, 278, 391, 408, 659 of migration archives 163 REPAIR-CATALOG-BY-EXCHANGE statement 368 **REPAIR-CATALOG-BY-RESTORE** statement 371 REPLACE-SAVE-FILE-BY-EXCHANGE statement 378 **REPLACE-SAVE-FILE-BY-RESTORE** statement 381 replacing save files REPLACE-SAVE-FILE-BY-EXCHANGE 378 REPLACE-SAVE-FILE-BY-RESTORE 381 report archival request 46, 61 copy request 148, 176 export request 131, 240, 646 import request 261 migration request 281 move request 354 recall request 362 restore request 416, 431, 449 restore run 385 save request 92, 112 when modifying the directory definition 293 repository 264, 659 request 659 continuing after interruption 387 origin 219, 605 processing state 605 recover 365 restarting 387 showing 601 request file 216, 601, 660

request monitoring archival 44, 60 copy request 129 copy run 173 copying save files 146 data backup 89, 109 recall request 361 when exporting 238 when exporting (update) 643 when importing 259 when migrating 280 when moving a save version 352 when restoring 383, 414, 429 when restoring node files 447 request name archival 44, 59 copy request 129 copying save files 146 data backup 89, 108 export run 238, 643 import run 259 migration run 279 moving 351 recall request 361 restore run 383, 414, 447 restore run (library element) 429 when deleting requests 217 RESTART-REQUESTS statement 387 restarting requests 387 restore 660 RESTORE-FILES statement 391 RESTORE-LIBRARY-ELEMENTS statement 421

RESTORE-NODE-FILES statement 433 restorina defining runtime parameters 383, 414, 446 dialog selection of files 418 dialog selection of job variables 419 files 391 iob variables 391 library element 421 migrated file 403 node files 433 overwriting file 407 overwriting job variable 407 overwriting node file 442 PLAM element 421 releasing storage space 406 renaming file 398 renaming job variable 405 renaming library element 425 renaming node file 441 setting file attributes 407 writing checkpoints 384, 415 retention period 660

S

S0 (storage level) 660 S1 (storage level) 660 S1 pubset 42, 85 S1-SM-pubset 331, 660 S2 (storage level) 660 S2 storage level 41, 84, 107 save 660 logical 660 physical 661 save file 661 continuing 40, 58, 83, 107, 127, 144, 170, 236. 350. 642 copying 117, 151, 278, 345, 632 copying, defining storage level 145 creating 82 deleting 285 deleting from the archive 289 extending retention period 291 for archived node files 58 for saved files and job variables 82 for saved node files 106 forced delete 290 information from an archive 490 moving 345 obsolete 290 password 122 reorganizing 278 replacing by another 378 replacing through restore 381 retention period 82, 106, 127, 144, 169, 348, 349 standard save file 83 structure 256 updating 629 when copying 144 save file ID 120 save options archive attribute 188, 302 defining 77 save type 497 save version 137, 661 copying 157 for restoration 409 modifying additional information 285 SAVE-PLAM-INFO 78 archive attribute 189 saving archive directory 77 secondary allocation 92, 175, 194, 308 SELECT-FILE-NAMES statement 453 SELECT-JV-NAMES statement 469 SELECT-NODE-FILES statement 480

selecting file names 453 iob variable names 469 node files 480 server 661 SEVERAL-SVID environment 256 SF pubset parameters modifying 331 showing 586 SF pubset, defaults with import 334 SFID 661 shadow archive 183, 661 data backup 90, 110 duplicating 352 long-term archival 45, 60 SHOW mode 627 SHOW-ARCHIVE statement 490 SHOW-ARCHIVE-ATTRIBUTES statement 550 SHOW-HSMS-PARAMETERS statement 565 SHOW-MANAGEMENT-CLASS statement 576 SHOW-NODE-PARAMETERS statement 581 SHOW-PUBSET-PARAMETERS statement 586 SHOW-PUBSET-USAGE statement 591 SHOW-REQUESTS statement 601 SHOW-SM-PUBSET-PARAMETERS statement 615 SHOW-TAPE-CONTROL statement 620 showing HSMS parameters 565 node S0 parameters 581 requests 601 SF pubset parameters 586 Sicherungsdatei auf Net-Storage 538, 539 simulation mode 627 SINGLE-SVID structure 256 SM pubset convert 202 modify parameters 335 output parameters 615 under HSMS control 202, 662 SM pubset parameters, presettings 340 Snapset 662 standard save file 83, 306, 662

START-HSMS statement 626 statement formats 27 statistics file archival 45, 60 data backup 92, 112 when copying 131 when copying save files 148, 175 when exporting 240 when exporting (update) 645 when importing 260 when migrating 280 when moving 353 when recalling 362 when restoring 385, 416 when restoring library elements 431 when restoring node files 449 STOP-HSMS statement 628 stopping HSMS sessions 628 storage hierarchy 663 storage level 663 for data backup 107 when copying save files 145 when saving data 41, 84 storage space release 255 storage type file selection criterion 75, 229, 250, 400, 401, 402.459 SYSARCHIVE 663 SYSARCHIVE (default system archive) 39 SYSBACKUP 663 SYSMIGRATE 663 SYSMIGRATE (default system archive) 278 SYSNODEARCHIVE 663 SYSNODEARCHIVE (default system archive) 58 SYSNODEBACKUP 663 system archive 663

Т

tape processing archive-specific modification of parameters 341 control parameters 315 tape processing parameters, modifying 341 tape session 663 tape sessions 341 for express requests 344 for read accesses 342 for write accesses 343 terminating an HSMS run 221 time of backup 497

U

UNCHANGED (operand value) 27 UPDATE-EXPORT-SAVE-FILE statement 629 updating a save file 629

۷

valid file 664 volume pool 664 managing 285 volume selection upon file backup 75 volumes, list 263

W

wait times for HSMS processing 320 writing checkpoints 130