Version 5 Release 4

IBM OMEGAMON for Db2 Performance Expert on z/OS Messages and Troubleshooting Guide



2020-09-23 edition

This edition applies to Version 5 Release 4 of IBM[®] OMEGAMON for DB2[®] Performance Expert on z/OS (product number 5655-W37) and to all subsequent releases and modifications until otherwise indicated in new editions.

[©] Copyright International Business Machines Corporation 2005, 2020.

US Government Users Restricted Rights – Use, duplication or disclosure restricted by GSA ADP Schedule Contract with IBM Corp.

© Rocket Software Inc. 2016, 2020.

Contents

About this information	V
Chapter 1. OMEGAMON for Db2 Performance Expert overview	1
Where to find information	
Service updates and support information	
Accessibility features	
How to send your comments	
Chapter 2. Messages	5
Introduction to OMEGAMON XE for DB2 PE messages	
The layout of message descriptions	
The structure of message numbers	
When you contact IBM support	
BPOK - Buffer Pool Analyzer messages	
DGOK - Workstation client messages	
DGOP - Performance Warehouse messages	
FPEA - Accounting report set messages	
FPEB - User-Tailored Reporting messages	
FPEC - Background Control messages	
FPEE - Exception Processing messages	
FPEF - Interactive Report Facility messages	
FPEI - I/O Activity report set messages	
FPEJ - Installation and Configuration messages	
FPEL - Locking report set messages	
FPEM - Online Monitor messages	
FPEN - Record Trace messages	
FPEP - Spreadsheet Input Data Generator	
FPEQ - Buffer Pool Analyzer messages	
FPER - SQL Activity report set messages	
FPES - Statistics report set messages	
FPET - Utility Activity report set messages	
FPEU - Utility Services messages	
FPEV - Data Server messages	
FPEW - System Parameters report set messages	
FPEX - Audit report set messages	
FPEY - Explain report set messages	
FPEZ - Migrate/Convert function messages	
KDP - Tivoli Enterprise Monitoring Agent (TEMA) for DB2 messages	
KO2A - Anomaly Detection Messages	
KO2D - D5API Collection for TEP and Enhanced 3270UI	
KO2E - Object Analysis messages	
KO2H - Near-Term History Data Collector messages	
KO2I - D5API Framework messages	
KO2M - ISPF messages	
KO2O - VTAM Display Logic messages	
KO2R - Capture Server messages	
KO2S - Storage Manager messages	
KO2X - Cross-Memory Module messages	
KO2Z - OMEGAMON PE Subsystem messages	416

Chapter 3. Troubleshooting and support	465
Troubleshooting during installation	
Error in RKLVLOG - connection failed	
Troubleshooting commands	
DUMP command	466
TAPECOPY command	467
Creating a diagnostic report	
Responding to dialog boxes	470
Troubleshooting for Performance Expert Client	
Troubleshooting for Performance Warehouse	471
Solving code-page problems when accessing Performance Warehouse	471
Restarting the OMEGAMON Collector	
Running a CONVERT step with an incorrect data set	
Troubleshooting empty reports	471
Product legal notices	475
Index	479

About this information

IBM OMEGAMON for Db2 Performance Expert on z/OS (also referred to as OMEGAMON for Db2 Performance Expert) is a performance analysis, monitoring, and tuning tool for Db2 on z/OS[®] environments.

The document is part of the OMEGAMON for Db2 Performance Expert documentation library which provides instructions for installing, configuring, and using OMEGAMON for Db2 Performance Expert and is designed to help database administrators, system programmers, application programmers, and system operators perform these tasks:

- Plan for the installation of OMEGAMON for Db2 Performance Expert
- Install and operate OMEGAMON for Db2 Performance Expert
- Customize your OMEGAMON for Db2 Performance Expert environment
- Diagnose and recover from OMEGAMON for Db2 Performance Expert problems
- Design and write applications for OMEGAMON for Db2 Performance Expert
- Use OMEGAMON for Db2 Performance Expert with other DB2 products

Tip: To find the most current version of this information, always use <u>IBM Knowledge Center</u>, which is updated more frequently than PDF books.

Chapter 1. OMEGAMON for Db2 Performance Expert overview

OMEGAMON for Db2 Performance Expert is a performance analysis, monitoring, and tuning tool for Db2 on z/OS environments that enables you to perform a variety of tasks such as reporting, trend analysis, and buffer pool analysis.

Where to find information

The OMEGAMON for Db2 Performance Expert documentation set includes the following documents.

Full documentation library (Knowledge Center)

SC27-8803

The OMEGAMON for Db2 Performance Expert Knowledge Center library includes all OMEGAMON for Db2 Performance Expert content.

https://www.ibm.com/support/knowledgecenter/SSUSPS_5.4.0/kdp54/kdp54_welcome.html

Program Directory

GI19-5019

http://publibfp.dhe.ibm.com/epubs/pdf/i1950190.pdf

Full documentation library (PDF)

SC27-8803

The IBM OMEGAMON for Db2 Performance Expert User's Guide PDF includes all of the OMEGAMON for Db2 Performance Expert content. It is the PDF version of the Knowledge Center library.

https://www.ibm.com/support/knowledgecenter/SSUSPS_5.4.0/kdp54/kdpuge4.pdf

The OMEGAMON for Db2 Performance Expert documentation is also divided into smaller individual documents for ease-of-use. These documents contain a subset of the topics in the full documentation library.

Planning, Customization, and Migration Guide

GH12-7072

https://www.ibm.com/support/knowledgecenter/SSUSPS_5.4.0/kdp54/ko2cc540.pdf

Buffer Pool Analyzer User's Guide

SH12-7075

https://www.ibm.com/support/knowledgecenter/SSUSPS_5.4.0/kdp54/bpobp540.pdf

Reporting User's Guide

SH12-7071

https://www.ibm.com/support/knowledgecenter/SSUSPS_5.4.0/kdp54/ko2ru540.pdf

Classic Interface User's Guide

SH12-7068

https://www.ibm.com/support/knowledgecenter/SSUSPS_5.4.0/kdp54/ko2ci540.pdf

ISPF Client User's Guide

SH12-7070

https://www.ibm.com/support/knowledgecenter/SSUSPS_5.4.0/kdp54/ko2mi540.pdf

Enhanced 3270 User Interface User's Guide

SH12-7074

https://www.ibm.com/support/knowledgecenter/SSUSPS_5.4.0/kdp54/ko2ui540.pdf

Performance Expert Client User's Guide

SH12-7069

https://www.ibm.com/support/knowledgecenter/SSUSPS_5.4.0/kdp54/ko2mp540.pdf

Report Reference

SH12-7065

https://www.ibm.com/support/knowledgecenter/SSUSPS_5.4.0/kdp54/ko2rr540.pdf

Report Command Reference

SH12-7066

https://www.ibm.com/support/knowledgecenter/SSUSPS_5.4.0/kdp54/ko2rc540.pdf

Parameter Reference

SH12-7073

https://www.ibm.com/support/knowledgecenter/SSUSPS_5.4.0/kdp54/ko2pr540.pdf

Messages and Troubleshooting Guide

GH12-7067

https://www.ibm.com/support/knowledgecenter/SSUSPS_5.4.0/kdp54/ko2me540.pdf

Other documents

These OMEGAMON for Db2 Performance Expert documents are available for users who need information about special topics.

Quick Start Guide - GI19-5019

Quick start information for the SQL Dashboard and the end-to-end SQL monitoring functions.

http://publibfp.dhe.ibm.com/epubs/pdf/h1270640.pdf

DB2 Performance Expert for Multiplatforms

SG24-6867

A guide to installing, configuring, and using OMEGAMON for Db2 Performance Expert.

http://www.redbooks.ibm.com/redbooks/pdfs/sg246470.pdf

Service updates and support information

You can access support information for IBM Tivoli[®]OMEGAMON[®] for Db2 Performance Expert on z/OS and IBM OMEGAMON for Db2 Performance Monitor on z/OS on the Support home website, or you can use the IBM Support Assistant.

Support home

On the <u>Support home</u> website, you can find service updates and support information including software fix packs, PTFs, Frequently Asked Questions (FAQs), technical notes, troubleshooting information, and downloads.

Accessibility features

Accessibility features help people with a physical disability, such as restricted mobility or limited vision, or with other special needs, to use software products successfully. This Knowledge Center is developed to comply with the accessibility requirements of software products according to Section 508 of the Rehabilitation Act of the United States.

The accessibility features in this Knowledge Center enable users to do the following tasks:

- Use assistive technologies, such as screen-reader software and digital speech synthesizer, to hear what is displayed on the screen. In this Knowledge Center, all information is provided in HTML format. Consult the product documentation of the assistive technology for details on using assistive technologies with HTML-based information.
- Operate specific or equivalent features using only the keyboard.
- Magnify what is displayed on the screen.

In addition, all images are provided with alternative text so that users with vision impairments can understand the contents of the images.

Navigating the interface by using the keyboard

Standard shortcut and accelerator keys are used by the product and are documented by the operating system. Refer to the documentation provided by your operating system for more information.

Magnifying what is displayed on the screen

You can enlarge information in the product windows using facilities provided by the operating systems on which the product is run. For example, in a Microsoft Windows environment, you can lower the resolution of the screen to enlarge the font sizes of the text on the screen. Refer to the documentation provided by your operating system for more information.

How to send your comments

Your feedback is important in helping to provide the most accurate and high-quality information.

If you have any comments about this information or any other documentation, you can complete and submit the *Reader Comment Form*.

Chapter 2. Messages

This section provides explanations and possible user actions for each OMEGAMON for Db2 PE and PM message.

"Introduction to OMEGAMON XE for DB2 PE messages" on page 5 "When you contact IBM support" on page 8 "BPOK - Buffer Pool Analyzer messages" on page 9 "DGOK - Workstation client messages" on page 13 "DGOP - Performance Warehouse messages" on page 31 "FPEA - Accounting report set messages" on page 41 "FPEB - User-Tailored Reporting messages" on page 46 "FPEC - Background Control messages" on page 52 "FPEE - Exception Processing messages" on page 89 "FPEF - Interactive Report Facility messages" on page 93 "FPEI - I/O Activity report set messages" on page 113 "FPEJ - Installation and Configuration messages" on page 115 "FPEL - Locking report set messages" on page 119 "FPEM - Online Monitor messages" on page 120 "FPEN - Record Trace messages" on page 181 "FPEP - Spreadsheet Input Data Generator" on page 182 "FPEQ - Buffer Pool Analyzer messages" on page 185 "FPER - SQL Activity report set messages" on page 187 "FPES - Statistics report set messages" on page 188 "FPET - Utility Activity report set messages" on page 190 "FPEU - Utility Services messages" on page 191 "FPEV - Data Server messages" on page 196 "FPEW - System Parameters report set messages" on page 268 "FPEX - Audit report set messages" on page 269 "FPEY - Explain report set messages" on page 269 "FPEZ - Migrate/Convert function messages" on page 283 "KDP - Tivoli Enterprise Monitoring Agent (TEMA) for DB2 messages" on page 285 "KO2D - D5API Collection for TEP and Enhanced 3270UI" on page 299 "KO2E - Object Analysis messages" on page 301 "KO2H - Near-Term History Data Collector messages" on page 308 "KO2I - D5API Framework messages" on page 318 "KO2M - ISPF messages" on page 335 "KO2O - VTAM Display Logic messages" on page 335 "KO2R - Capture Server messages" on page 399 "KO2S - Storage Manager messages" on page 411 "KO2X - Cross-Memory Module messages" on page 416 "KO2Z - OMEGAMON PE Subsystem messages" on page 416

Introduction to OMEGAMON XE for DB2 PE messages

This information lists all messages and provides additional explanations and possible user actions for each message. The messages are listed in alphanumeric sequence. This section introduces the message layout and describes the structure of message numbers.

The layout of message descriptions

Messages are described according to the following layout:

Message number and message text, as provided by the system

The message number is described in "The structure of message numbers" on page 6.

The message text provides a short description of the event or problem. Many actual messages contain one or more variable text parts. These parts are shown as numbered message variables in message texts (for example, $\langle V1 \rangle$). The texts for the variables are given in the explanation of the messages. Variable text for workstation client messages is shown as numbered message variables within curly braces, for example {1}.

Explanation

A more detailed explanation of the message, or additional information about the message.

System Action

A description of how the system responds to the event that caused this message. This part might be intentionally missing, if obvious.

User Response

A description of possible user actions to solve the problem. This part might be intentionally missing, if obvious.

The structure of message numbers

Message numbers have fourfold structure that consists of prefix, subcomponent identifier, number, and severity code.

Prefix

A three-character prefix that identifies the product or major component that issues a message.

BPO

The Buffer Pool Analyzer program prefix.

DGO

Prefix that identifies workstation client messages.

FPE

The OMEGAMON XE for DB2 PE program prefix (components from former IBM DB2 Performance Expert product).

KDP

The Tivoli Enterprise Monitoring Agent (TEMA) for DB2 program prefix

K02

The OMEGAMON XE for DB2 PE program prefix (components from the former OMEGAMON II product).

Subcomponent identifier

A one-character subcomponent identifier that identifies the subcomponent within a product or major component. For example, in message FPEA1242I, the A identifies the Accounting subcomponent in OMEGAMON XE for DB2 PE.

BPO messages use a single subcomponent identifier **K**, which means that all Buffer Pool Analyzer messages start with **BPOK**.

DGO messages use a single subcomponent identifier **K**, which means that all workstation client messages start with **DGOK**.

FPE messages use the following subcomponent identifiers:

Α

Accounting

В

User-Tailored Reporting (part of Batch feature)

```
С
```

Background control

Е

Exception processing

Installation and customization

F

Interactive Report Facility (part of Batch feature)

Ι

I/O activity

J

Locking

Μ

Online Monitor

R

SQL activity

S

Statistics

т

Utility activity

U

Utility services

v

Data Server

W

System Parameters report set

Х

Audit

Υ

Explain

Ζ

Migrate/Convert function

KDP messages do not have explicit subcomponent identifiers.

KO2 messages use the following subcomponent identifiers:

A

Reserved for Application Trace Facility (ATF)

С

Reserved for Interface, Cross-Memory, Display Module

D

Reserved for Data Analysis Module

Е

Object Analysis

Н

Near-Term History Data Collector

I

Reserved for D5API Framework

Μ

ISPF

- 0
- VTAM[®] Display Logic
- Ρ
- Reserved for D5API Collectors
- R

Capture Server

S

Т

Storage Manager

Reserved

U

Reserved for Utility I/O and Data Conversion Routines

Х

Cross-Memory Module

Ζ

OMPE Subsystem

Message number

A unique number within the range of messages from a subcomponent.

Severity

An appending single-letter code that indicates the severity of the message.

I

Informational message that does not require any user action.

W

Warning message that should be analyzed to determine whether the condition can effect the results. Usually, a warning message does not prevent the system from execution.

Е

Error message that can be corrected by an appropriate user action (for example, by correcting a command syntax error).

S

Severe error message that results from an abnormal condition and in the abandonment of processing for a command. Other commands in a job stream may still be executed.

U

Unrecoverable error message that results from an abnormal condition and in the abandonment of processing for the entire job. Most internal errors fall into this category.

When you contact IBM support

If you discover an error or receive a message where the user response is "Contact IBM support", collect the following data before contacting IBM support to assist in determining the cause of the errors:

- The complete list of PTFs and maintenance PUT tapes installed, for DB2 and OMEGAMON XE for DB2 PE.
- The complete dump listing from SYSABEND or SYSUDUMP.
- All error messages, some of which might contain DB2 return codes and reason codes. To interpret the DB2 codes, read *DB2 Messages and Codes*.
- The listing of the SYSLOG data set for the period of time spanning the failure.

If the problem originated in the background (Batch) execution of a report, also collect:

- The complete run listing (including all steps), JCL command stream, SYSPRINT log, job summary log, trace record distribution report, and system parameters report, if available.
- The complete report or trace listing in question.

If the problem originated in the Host Online Monitor, the IRF, or the foreground execution of a report, also collect the following data:

- The complete list of PTFs and maintenance PUT tapes installed for ISPF, in addition to OMEGAMON XE for DB2 PE and DB2.
- The listing of the ISPF log for the session involved in the problem.
- The panel ID, the message number and text of any error messages, and a description of the sequence of events immediately preceding the error.

If the problem originated in OMEGAMON Collector, also collect the following data:

- The SYSPRINT log
- The History data set
- The Exception Events data set
- An SVCDUMP of both the OMEGAMON Collector and the user experiencing the problem when the problem occurred, or as soon after as possible.

With any reported problem, the input data might be needed to perform further problem determination. Save the following data sets:

• The files that were input to the foreground or background execution of OMEGAMON XE for DB2 PE reporting. Save the SMF, GTF, DPMOUT, or Host Online Monitor data sets that were used as input to the report.

Note: If a report problem was experienced when executing in foreground, it might be easier to document the problem by executing the same report with the same input data in background to gather the necessary information.

• The Exception Threshold data set. If the problem involves exception processing, save the contents of this data set from the time of the problem onwards.

BPOK - Buffer Pool Analyzer messages

BPOK5000	The bpd file does not contain all required information.	Explanation {0}	
Explanation		User response	
The bpd file was Buffer Pool Analy	generated with an earlier version of /zer.	Edit column 'Use objects to valid b	r-defined' to map the respective ouffer pools.
User response		BPOK5003	The value supplied for {0} is not a valid decimal number.
Update your host version of Buffer Pool Analyzer and			valid decimal number.
generate new bp		Explanation	
BPOK5001	The size for one or more objects is unknown.	A valid decimal r optionally a dot.	number consists of digits and
Explanation		User response	
These objects are treated as if they had size zero.		Type a valid decimal number in the corresponding	
		field.	machumber in the corresponding
User response			Negative numbers are not allowed
Use the RUNSTA object sizes.	TS tools on a regular basis to initialize	BPOK5004	Negative numbers are not allowed for total sizes.
BPOK5002	One or more objects are not placed	Explanation	
	correctly.	Negative number allowed.	rs for storage amounts are not

Specify storage amounts by using positive numbers.

BPOK5005 The sum of virtual sizes cannot be zero.

Explanation

A system without storage does not work correctly.

User response

Specify a virtual pool size and, optionally, a hiperpool size.

BPOK5006 The program cannot process the data.

Explanation

Contents of column {0} for chart {1} cannot be loaded.

User response

If the problem persists, contact IBM support.

BPOK5007 The directory {0} does not exist.

Explanation

The directory was not created or was deleted.

BPOK5008 No data view selected.

Explanation

There is no data view that has the focus.

User response

Select a data view or generate one by double-clicking on a suitable leaf in the tree. Then try again the operation.

BPOK5009	The file that you opened is
	corrupted.

Explanation

Record type is not valid: {0}. Possible values are: 'D', 'B', 'O', 'S'. Processing stopped.

User response

The file was generated in a wrong way, was corrupted during transfer, or was transferred by FTP in a mode other than binary mode.

BPOK5010	The file that you opened is
	corrupted.

Explanation

The record type is not registered: {0}. Record types are registered by a previous create/load statement pair. Processing stopped.

User response

The file was probably generated in a wrong way.

BPOK5011 The value supplied for {0} is not a valid integer.

Explanation

Integers consist of digits only.

User response

Enter a valid integer and try again.

BPOK5012	The value supplied for {0} is out of
	range.

Explanation

The range is from {1} to {2}.

User response

Enter a number within the range and try again.

BPOK5013 The relation between the minimum and the maximum value is incorrect.

Explanation

The maximum value must be greater than the minimum value.

User response

Correct the numbers accordingly.

BPOK5014	Do you want to save your changed pattern file?
BPOK5015	One or more values of the characteristics data are not valid.

Explanation

{0}

User response

Correct the values accordingly.

BPOK5017 All data values in the requested data view are zero.

Explanation

Empty data views are not created.

BPOK5018	Do you want to permanently delete the report?
BPOK5023	The system is out of memory.

Explanation

The size of the available memory is smaller than the size of the memory required to open the selected input file.

User response

Close all applications that are currently not needed. Then try again the operation.

BPOK5024	Sorting by table headers will be
	disabled. A very large number of
	objects are displayed and sorting
	would be slow.

Explanation

The amount of data to sort is so great that the sort would take too long.

BPOK5033	The buffer pool data file is not
	compatible.

Explanation

The selected buffer pool data file cannot be used for Object Placement because it was generated with a version of Performance Expert or Buffer Pool Analyzer that is no longer supported.

User response

Use bpd files that were created on a host with a supported version of Performance Expert or Buffer Pool Analyzer.

BPOK5034	Parsing of buffer pool data file
	failed.

Explanation

The selected file is not a valid buffer pool data file.

User response

Select buffer pool data files (*.bpd) as input to Object Placement.

BPOK5035 No entry from list of recommended patterns is selected.

Explanation

A pattern file is required to map objects to buffer pools.

User response

Select an entry from the list of recommended patterns.

BPOK5036	No entry from list of user-defined
	patterns is selected.

Explanation

A pattern file is required to map objects to buffer pools.

User response

Select an entry from the list of user-defined patterns.

BPOK5037	No write access to {0}.

Explanation

To overwrite an existing file, write access is required.

User response

Choose a new name for a file to be created or select a file with write access to be overwritten.

BPOK5038 The bpd files do not contain any data about DB2 table spaces or indexes that can be used for the DBID/OBID translation.

Explanation

This can happen, for example, if you collect trace data by using SMF or GTF.

User response

When you collect trace data by using SMF or GTF, also collect catalog information by using one of the trace collection methods of Buffer Pool Analyzer. Then generate a bpd file from both input data sets.

BPOK5100 Incorrect file transfer mode ASCII was used.

Explanation

The file has been damaged by downloading it in the wrong mode.

User response

Download the file again specifying BINARY mode.

BPOK5101 Invalid Collect Report Data record format used.

Explanation

The file was created with STANDARD record format specified.

User response

Create a new trace file specifying SHORT record format.

BPOK5102	Invalid file type.
----------	--------------------

Explanation

The file is a Buffer Pool Analysis bpd file, which cannot be used for simulation.

User response

Simulation requires a trace file created with the Buffer Pool Analysis Collect Report Data function in SHORT format.

BPOK5103	Invalid file type and incorrect file
	transfer mode ASCII was used.

Explanation

The file is a damaged Buffer Pool Analysis bpd file, which has been damaged by downloading it in the wrong mode.

User response

Simulation requires a trace file created with the Buffer Pool Analysis Collect Report Data function in SHORT format. It must be downloaded in BINARY mode.

BPOK5104 Invalid file format.

Explanation

The file is not a valid Buffer Pool Analysis trace file. It may have been created using the Performance Monitor Collect Report Data function.

User response

Simulation requires a trace file created with the Buffer Pool Analysis Collect Report Data function in SHORT format.

BPOK5199 Unknown file format.

Explanation

The file is not a known file format.

User response

Simulation requires a trace file created with the Buffer Pool Analysis Collect Report Data function in SHORT format.

BPOK5800 Wrong date format.

Explanation

The date you have typed has the wrong format.

User response

Use this date format: {0} or press the **Reset** button.

BPOK5801	The start date is later than the
	begin date.

Explanation

Change a date or press the **Reset** button.

BPOK5802	One Date lies out of the recorded
	time frame.

Explanation

Change the dates or press the **Reset** button.

BPOK5803	One of the selected files is not a
	bpd file.

Explanation

Remove this file.

BPOK5804 Parsing Process failed.

Explanation

File {0} cannot be parsed. It is corrupted or not a bpd file.

```
BPOK5805 File exists. New file name has been generated for the result.
```

Explanation

The intended file name $\{0\}$ could not be used for the output. The reason for that is that a file with that name already exists. To ensure uniqueness the name $\{1\}$ has been generated for the target.

```
BPOK5806 Invalid buffer pool name(s) {0}
entered.
```

Explanation

The name(s) {0} are not valid DB2 buffer pool name(s).

Change the buffer pool name(s) in the rule(s) and retry the last action.

BPOK5807 BPD file used for object placement does not match the selected trace file.

Explanation

Object placement recommendations cannot be used.

User response

Select a matching trace file.

BPOK5902 The connection to CIMOM failed.

Explanation

CIM stored procedures returns error code: 2

BPOK5903	The connection to the database
	failed.

Explanation

CIM stored procedures returns error code: 3

BPOK5905	The access to CIMOM was
	disabled.

Explanation

CIM stored procedures returns error code: 5

BPOK5906	The monitored DB2 instance is not
	active.

Explanation

CIM stored procedures returns error code: 6

BPOK5907 The monitored DB2 instance is not started.

DGOK - Workstation client messages

DGOK200	Specify the elapsed time in the
	format HH:MM:SS.
DGOK201	Specify an elapsed time value
	from 00:00:00 through 99:59:59.
DGOK202	Specify the number of records to
	be collected as an integer between
	0 and 2147483647.
DGOK203	No free slot to run the trace. Try
	again later.
DGOK204	No slot is configured. Contact your
	database administrator.

Explanation

CIM stored procedures returns error code: 7

BPOK5908 An SQL error occurred.

Explanation

CIM stored procedures failed with error code 8. The remote instance is not active or cannot be reached.

BPOK6000 Internal buffer pool analysis error.

Explanation

You tried to open a buffer pool data (bpd) file with one of the Buffer Pool Analyzer client-based functions, but the bpd file cannot be opened or properly preprocessed. The file might be damaged, does not contain data in the required format (Short or Standard) or data type (Summary or Detail), or was not created by means of the **BPACTIVITY FILE** command.

User response

Create a new bpd file, or use another bpd file. If the problem persists, contact IBM support.

If this error occurs when you use the File Transfer Protocol (FTP), also check whether your file transfer program provides the RDW and NORDW command options. If the default is RDW, it might cause a fourbyte record descriptor record to be included in the data set being downloaded from the host to the client (which might then cause message BPOK6000). Specify the NORDW command option to avoid the creation of the descriptor record.

BPOK7000	The selected DB2 Connect
	gateway is currently not active.
	Switch to history mode and select
	a date and time at which the DB2
	Connect gateway was active.

DGOK206	The selected thread stopped before the trace started.
DGOK207	The selected thread stopped. The report was generated.
DGOK208	A timeout occurred during report generation. Re-create the report.
DGOK210	File dgoksqla.xml is corrupted or not accessible. Contact IBM.
DGOK211	Do you want to delete the trace, job summary, DPMLOG, and trace data sets on the host?

DGOK221	Specify a value between 00:00:00 and 12:00:00 for the elapsed time.
DGOK222	SQL Activity Tracing was stopped. No report was generated.
DGOK223	Specify the flush interval in the format HH:MM:SS.
DGOK224	Specify a value between 00:00:00 and 12:00:00 for the flush interval.
DGOK225	SQL Activity Tracing is not supported in history mode.

In Statistics and Thread, select the snapshot data closest to the time when the error occurred.

DGOK226 Performance Expert Server did not create any output data set.

Explanation

OMEGAMON Collector configuration might not be correct.

User response

Check the SYSPRINT output of the OMEGAMON Collector job or the system log of the host where OMEGAMON Collector is running.

DGOK227 SQL Activity cannot be launched because no database alias is defined for Performance Warehouse.

Explanation

SQL Activity utilizes Collect Report Data, which is now integrated and runs under control of Performance Warehouse.

User response

Use the Performance Warehouse page of the Modify Properties window and define a database alias for Performance Warehouse.

DGOK228 SQL Activity was stopped by Performance Expert Server.

Explanation

OMEGAMON Collector was restarted.

User response

Restart SQL Activity.

DGOK230	Specify a value greater than zero
	for the data set size.
	ior the data set size.
DGOK231	Specify one or more data
	categories.
	categories.
DGOK232	Specify a value between 7 and
	16385 for the OP buffer size.
	10305 for the OF burlet size.
DGOK233	Specify a valid stop condition.
DGOK234	Specify a trace command.
DGOK235	Specify a member name of the
	DSG.
	53.
DGOK600	An authority problem occurred
	when the DB2 command was
	executed.
	CACCULCUI

Explanation

You have insufficient authority to perform the commands.

User response

Verify your authorization scheme. If required, contact your DB2 administrator to extend your authority.

DGOK601 Syntax error.

Explanation

The syntax of the command is incorrect.

User response

Correct the error and try again. See the *DB2* Command *Reference*.

```
DGOK650 DB2 Performance Expert is already started.
```

Explanation

Only one DB2 Performance Expert session can run at a time.

User response

Use the DB2 Performance Expert session that is running.

DGOK651 DB2 Performance Expert is already started.

Explanation

Only one DB2 Performance Expert session can run at a time.

Use the DB2 Performance Expert session that is running.

DGOK700	Statement is not explainable.
DGOK702	Your request cannot be performed because you did not specify the local database alias.

Explanation

Data Studio needs the local database alias of the monitored DB2 subsystem to perform your request.

User response

Specify the local database alias on the DB2 Subsystem page of the DB2 System Properties window.

```
DGOK713 Data Studio is not started.
```

Explanation

The Data Studio is installed but not started. You need to start Data Studio in order to being able to explain the SQL Statement.

User response

Start the Data Studio.

DGOK714 Exception encountered during Data Studio or Optim[™] Query Workload Client usage.

Explanation

An internal exception occurred.

User response

Contact IBM support.

```
DGOK720 Tuning request complete: Job
Name {JOB ID} Tuning Jobs URL:
{URL}
```

Explanation

Data Server Manager single query tuning request processed successfully.

User response

Open the link in browser to inspect tuning output for the given Job Name.

DGOK721 Failed to connect Data Server Manager (DSM)

Explanation

Data Server Manager connection service returned an error message: *additional_error_message_text*

User response

Check the error message and the data entered when configuring the subsystem for DSM integration (DSM information tab in Db2 System Properties window).

```
DGOK722 Exception encountered during
Data Server Manager processing
```

Explanation

An internal Exception occurred.

User response

Contact IBM Technical Support (check diagnostics trace).

DGOK723	Data Server Manager tuning
	request call failed

Explanation

Tuning WebService call could not complete successfully.

User response

Contact IBM Technical Support.

DGOK724 Creation of DSM connection profile failed

Explanation

The Data Server Manager Tuning WebService was not able to implicitly create the subsystem connection profile.

User response

Make sure the subsystem URL parameter is specified correctly.

DGOK725 No EXPLAIN provider is available to explain the query

Explanation

Data Server Manager (DSM) and Data Studio are not configured/installed on the system.

User response

Install/configure DSM or Data Studio. If both DSM and Data Studio are available, DSM is used to explain the query.

DGOK750

Could not launch browser with Db2zAI System Assessment link Status: {0} Assessment URL: {1}

Explanation

The browser path in the db2pm.prop file is not valid or is incorrect.

User response

Verify that the **browser** property is set correctly in the db2pm.prop file. You can view the current status of the Db2zAI System Assessment by manually copying the provided link into a browser window.

DGOK751 Db2zAI failed to launch Status: {0} Message: {1}

Explanation

IBM Db2[®] AI for z/OS[®] System Assessment tool failed to launch.

There might be missing or incorrect parameters specified on the configuration tab for this Db2 subsystem. You might see the message:

Unable to get Db2zAI Connection Name for DB2_IDENTIFIER/SYSTEM_NAME=<DSG-member>/ <LPAR-name>

when launching the Db2zAI System Assessment API. Possible reasons for this message might be:

- A non-existent Db2zAI connection for this subsystem
- The group and member values in the Subsystem Configuration dialog (Db2 Subsystem tab) are not present.

User response

On the Db2zAI configuration tab, correct the parameters that are listed in the error message and relaunch the assessment.

If the group and member values in the Subsystem Configuration dialog (Db2 Subsystem tab) are not present, use the **Retrieve** button to retrieve group and member values or enter the values manually.

For configured Data Sharing members and groups, Db2zAI requires that the Data Sharing Group name be passed to the System Assessment API call.

DGOK752	Unexpected connection error
	Message: {0}

Explanation:

An unexpected connection error has occurred during the launch of the IBM Db2[®] AI for z/OS[®] System Assessment tool.

User response:

Check the IBM Db2[®] AI for z/OS[®] server (host) status and the server properties that are specified on the Db2zAI configuration tab.

DGOK753	Assessment period specification is
	incorrect Message: {0}

Explanation

An incorrect assessment period was specified in the Root Cause Analysis dialog.

User response

Specify a time range in the format MM/DD/YY, HH:MM:SS AM/PM.

DGOK754 Unexpected JSON parse error Message: {0}

Explanation

The port that was specified in the **SA Port** field on the Db2zAI configuration tab is not a valid Db2zAI port. Verify the Db2zAI port that should be used and specify it in the **SA Port** field.

User response

Specify the correct **SA Port** value on the Db2zAI parameters configuration tab and relaunch the assessment.

DGOK755 Unexpected I/O error Message: {0}

Explanation

An unexpected API content access exception occurred during the launch of the IBM Db2[®] AI for z/OS[®] System Assessment tool.

User response

Check the IBM Db2[®] AI for z/OS[®] server (host) status and the server properties that are specified on the Db2zAI configuration tab.

DGOK1000 Time interval specification is incorrect.

Explanation

A valid time interval is between 00:00:06 and 09:59:59.

Specify a time interval between 00:00:06 and 09:59:59.

DGOK1001	The time interval must have the
	format HH:MM:SS.

Explanation

The time interval must have the format HH:MM:SS.

User response

Specify a time interval in the format HH:MM:SS, for example, 00:00:30, 00:01:00, or 01:00:00.

DGOK1002	History snapshots are not
	available.

Explanation

A history snapshot does not exist on the host.

User response

Try again later.

DGOK1003 DB2 Performance Expert Server supports single sort only.

Explanation

The version of OMEGAMON Collector installed on the host does not support multiple sort.

User response

Install the latest version of OMEGAMON Collector.

DGOK1004	The request timed out. Try again later.
DGOK1005	The HTML browser cannot be opened.

Explanation

The browser path specified in the Configuration window is not correct.

User response

Specify a correct path in the Location field on the Preferences page of the Configuration window.

DGOK1006	Restart the application to make your accessibility change effective.
DGOK1400	The area for the output data is too small. The output data is truncated.

	The request resulted in a DB2 abend. Restart the DB2 instance
DGOK1402	The authorization exit in DB2 Performance Expert Server is active. It did not return data.
DGOK1403	A severe error occurred in the authorization exit. Standard authorization checks were used. Verify your authorization exit code.
DGOK1404	The DB2 command failed.
Explanation	
correctly. Possi	2 command was not processed ible reasons are authorization failure, nd, syntax error, or exceeded output
User response	
-	ax and ensure that you have the ority to perform this command.
DGOK1405	A dynamic statement cache erro
	occurred.
Explanation	-
Explanation You have qualit the statement o	occurred. fied a statement that was not found in
You have qualif	occurred. fied a statement that was not found in
You have qualit the statement o	occurred. fied a statement that was not found in cache.
You have quality the statement of DGOK1406 Explanation For IFCID 316, statements did	occurred. fied a statement that was not found in cache. No data returned. data was not returned because the
You have quality the statement of DGOK1406 Explanation For IFCID 316, statements did	occurred. fied a statement that was not found in cache. No data returned. data was not returned because the not match the qualification criteria, o che was empty. Data sharing group only: at least
You have qualify the statement of DGOK1406 Explanation For IFCID 316, statements did because the ca	occurred. fied a statement that was not found in cache. No data returned. data was not returned because the not match the qualification criteria, o che was empty. Data sharing group only: at least
You have qualify the statement of DGOK1406 Explanation For IFCID 316, statements did because the can DGOK1407 Explanation The specified n	occurred. fied a statement that was not found in cache. No data returned. data was not returned because the not match the qualification criteria, o che was empty. Data sharing group only: at least one DB2 member did not respon
You have qualify the statement of DGOK1406 Explanation For IFCID 316, statements did because the ca DGOK1407 Explanation The specified n	occurred. fied a statement that was not found in cache. No data returned. data was not returned because the not match the qualification criteria, o che was empty. Data sharing group only: at least one DB2 member did not respondent member is not a member of the group, currently not running.
You have quality the statement of DGOK1406 Explanation For IFCID 316, statements did because the carbon DGOK1407 Explanation The specified n the member is User response	occurred. fied a statement that was not found in cache. No data returned. data was not returned because the not match the qualification criteria, o che was empty. Data sharing group only: at least one DB2 member did not respondent member is not a member of the group, currently not running.

Explanation

The request contained IFCID 254, but a group buffer pool is not connected. The member or subsystem did not return data.

User response

Configure the group buffer pool and try again.

DGOK1409

The authorization verification failed.

Explanation

Possible reasons are:

- Your user ID or password is not correct.
- The performance database of the PE Server subtask does not exist.
- Your user ID does not have monitor 1 or monitor 2 authority.
- You are not authorized to use the KO2PLAN plan.

User response

Verify and correct the possible reasons. Note that user ID and password are case-sensitive.

DGOK1410 DB2 BIND is missing. DB2 Performance Expert Server needs a BIND against DB2.

Explanation

OMEGAMON Collector was changed or updated without the necessary bind against DB2.

User response

Issue the BIND command, then restart OMEGAMON Collector.

DGOK1411 DB2 error.

Explanation

The DB2 request failed, data is not returned.

User response

See the console log for detailed information.

DGOK1412 The maximum number of 500 users is reached or exceeded.

User response

Try again later.

DGOK1413 The returned data is too large. The request was canceled.

DGOK1414 The request was rejected.

Explanation

History data has not yet been collected.

User response

Ensure that the collection of history data is enabled and configured correctly.

DGOK1415 The request was rejected.

Explanation

The history data you requested no longer exists.

User response

Select a more recent history snapshot.

DGOK1416	DB2 Performance Expert Server
	authorization exit error.

Explanation

The authorization exit did not finish correctly.

User response

Check your authorization exit code, then try again.

DGOK1417 This function must be licensed.

Explanation

This feature is only available if you have a full license.

User response

Purchase a full license to use this feature.

DGOK1418 The DB2 subsystem is not started or cannot communicate.

Explanation

OMEGAMON Collector is running, but the monitored DB2 system is not responding.

User response

Start the DB2 system and ensure that it is responding.

DGOK1419	Logon failed due to CAF connect
	error.

Explanation

Your logon request was not processed because the connection to Call Attach Facility (CAF) failed.

Verify your DB2 authorization and check the system log for more information.

DGOK1420	Logon failed due to CAF open
	error.

Explanation

Your logon request was not be processed because the Call Attach Facility (CAF) reported an open error.

User response

Verify your DB2 authorization and check the system log for more information.

DGOK1421 The maximum number of TCP/IP sessions is exceeded.

Explanation

The maximum number of TCP/IP sessions specified in OMEGAMON Collector startup parameter was exceeded.

User response

Close one or more sessions or increase the startup parameter value.

DGOK1422 DB2 is out of memory.

Explanation

The memory or subsystem did not return data.

User response

Restart the DB2 system and ensure that enough memory is available.

DGOK1423 Monitor trace class 1 is not active.

Explanation

The member or subsystem did not return data.

User response

Enable the Monitor trace class 1 in the startup parameter, then try again.

DGOK1424 You are not authorized to receive monitor trace class 2 information.

User response

Ask your administrator for the necessary privileges.

```
DGOK1425 The CAF connect failed. The request was rejected.
```

Explanation

OMEGAMON Collector cannot verify your authorization because the connection to the Call Attach Facility (CAF) failed.

User response

Check the z/OS system log for more information.

DGOK1426 The CAF open failed. The request was rejected.

Explanation

OMEGAMON Collector cannot verify your authorization because a Call Attach Facility (CAF) session cannot be opened.

User response

Check the system log for more information.

```
DGOK1427 CRDSTCM does not contain the required DEST(OPX) section.
```

Explanation

The **START TRACE** command sent to OMEGAMON Collector did not contain a DEST(OPX) section, which is necessary to perform this operation.

User response

Add this section to your command or have it generated.

```
DGOK1428 Incorrect DSORG. See log.
```

Explanation

The data set disposition mode is incorrect. For example, 'Append' was specified for a data set that does not exist.

User response

Use the correct mode when writing to a data set. The mode depends on whether a data set exists.

DGOK1429	Incorrect RECFM. See log.
DGOK1430	Incorrect LRECL. See log.
DGOK1431	SMS dynamic allocation error. See log.

Explanation

An SMS data set cannot be opened to receive data.

See the console log for details.

DGOK1432	The data set is not cataloged. See log.Catalog the data set, then try again.
DGOK1433	The data set already exists. See log.Try another disposition mode such as 'Append' or 'Overwrite'.
DGOK1434	A catalog error occurred. See log.
DGOK1435	A dynamic allocation error occurred. See log.
DGOK1436	An open error occurred. See log.
DGOK1437	Buffer shortage.

Explanation

OMEGAMON Collector has reached the maximum number of API function calls that can be handled simultaneously.

User response

Try again later.

DGOK1438	Internal DB2 Performance Expert
	Server error.

Explanation

The storage allocation for buffers failed.

DGOK1439 The history request was denied	ed.
---	-----

Explanation

The snapshot did not exist in history or was overwritten.

User response

Specify a different time frame.

DGOK1440 No more information is available.

Explanation

OMEGAMON Collector has been restarted. The data for this application is lost and cannot be recovered.

User response

Log off from this subsystem, then log on again.

DGOK1441 Not logged on to DB2 Performance Expert Server

Explanation

The client application has called an API function without being logged on to OMEGAMON Collector.

DGOK1442 Snapshot data was not received from the host.

Explanation

OMEGAMON Collector did not return any data.

User response

Check that OMEGAMON Collector is started.

DGOK1443 The instance is not connected to a DB2 Performance Expert Server. The connection failed.

Explanation

OMEGAMON Collector did not return any data.

User response

Check that OMEGAMON Collector is started.

DGOK1444 DB2 is out of memory.

Explanation

During a DB2 IFI request, DB2 reported a failure obtaining memory.

User response

If you are monitoring a DB2 V7, ensure that APAR PQ58341, PTF UQ66442 is applied. If you are connected to a Data Server of DB2 PM V7, ensure that APAR PQ60353, PTF UQ65800 is applied. If the problem persists, contact IBM support.

DGOK1445 The DB2 connection was lost.

Explanation

OMEGAMON Collector lost its connection to DB2. Possible reason: The thread was canceled or has stopped.

User response

Log off, then log on again. If the problem persists, contact IBM support.

DGOK1446 Server timeout.

Explanation

Server did not respond in the expected time.

Try again later.

DGOK1447 DB2 returned incorrect READS data, the request was canceled.

User response

Contact DB2 support.

DGOK1448 DB2 Performance Expert Server is currently not available, or the wrong port number was specified.

Explanation

This error can occur when you configured a new DB2 and entered a wrong port number in the "Retrieve DB2PM Databases" step.

User response

Verify the port number of your OMEGAMON Collector, and correct it if necessary. Otherwise, restart OMEGAMON Collector.

DGOK1450 Internal DB2 Performance Expert Server error. DB2 Performance Expert Server ran out of memory.

Explanation

The OMEGAMON Collector could not obtain memory.

User response

This can be a temporary problem. Retry the operation. If the problem persists, ask the MVS[™] operator to enlarge the region size of the Data Server and restart the Data Server. If the problem still persists, contact IBM support.

DGOK1451	DB2 Performance Expert Server is not correctly configured or is not started.	
DGOK1452	The system name cannot be resolved. (UnknownHostException)	

Explanation

The current system is not available or is wrong.

User response

Correct the system name for the current DB2 system, then try again.

DGOK1453 No data retrieved by the server.

Explanation

The Data Server has stopped or was not started. Snapshot related stored procedure does not work.

User response

Restart the Data Server. If the problem persists, stop the Data Server and DB2, then restart DB2 and the Data Server. Wait about one minute before repeating the request from the client.

```
DGOK1454 To perform this function a JDBC driver is needed.
```

Explanation

The JDBC DB2 driver cannot be found in the Java[™] classpath. This problem can occur if DB2 Performance Expert was installed before DB2, or if DB2 was reinstalled into a new directory after Performance Expert was installed.

```
DGOK1455 You are not authorized to access the DB2 PM database tables.
```

User response

Ask your administrator to add your user ID to the DB2 group authorized to work with the Data Server. Check thatthe Data Server is correctly configured or is started.

```
DGOK1456 DB2 or DB2 Performance Expert
Server is not started, the
monitored instance is not enabled,
or DB2 is not started locally.
```

Explanation

- The DB2 instance (local or on a server) is not started.
- The Data Server (on which your DB2PM database is located) is not started.
- A monitored instance was disabled.
- The network connection might be lost.

User response

Start the correct service, or enable the instance to be monitored in the Data Server configuration.

DGOK1457 User ID not valid.

Explanation

Logon failed because the specified user ID is not valid.

User response

Correct the user ID.

DGOK1458 Wrong password.

Explanation

Logon failed because the specified password is wrong.

User response

Correct the password.

DGOK1459 Password expired.

Explanation

Logon failed because the specified password expired.

User response

Specify a new password on the host.

DGOK1460 New password not valid.

Explanation

Logon failed because the new password is not valid.

User response

Correct your password on the host.

DGOK1461 User ID not in group.

Explanation

Logon failed because the specified user ID is not defined to the specified group.

User response

Specify another group ID or ask your administrator to add you to the specified group ID.

DGOK1462 Password revoked.

Explanation

Logon failed because the specified password has been revoked.

User response

Ask your administrator to reset your password. Then log on to the host and specify a new password.

DGOK1463 User ID revoked from group.

Explanation

Logon failed because access to the specified group has been revoked.

User response

Ask your administrator to give you access to the specified group again.

DGOK1464 The DB2 subsystem is not available, or the connection was terminated when you canceled a thread using the Cancel Thread command.

User response

Log off from this DB2 subsystem and then log on again.

DGOK1465 Error when cataloging the database.

Explanation

A user might have attempted to execute a command without having the proper authority, or the specified DB2 connection alias is not correct.

DGOK1466	The communication with the monitored remote instance failed. The remote instance might be down or unreachable.	
DGOK1467	The maximum number of concurrent databases have already been started.	

User response

To start more databases, increase the value of the DB2 parameter NUMDB (maximum number of concurrently active databases).

DGOK1468	Saving the threshold set failed because of SQL error: {0}
DGOK1469	The stored procedures were not registered correctly or are not accessible.

User response

Reconfigure the server.

DGOK1470	The maximum number of client connections that can be started has already been reached.
DGOK1471	The monitored instance is not enabled.

Explanation

The performance database for the monitored instance was not found at the Data Server.

Enable the monitored instance with PE Config and try again.

DGOK2100 Thread Details cannot be opened.

Explanation

Thread Details cannot be opened because the table data is incorrect.

User response

Try again. If the problem persists, contact IBM support.

DGOK2101 Thread stopped.

Explanation

incorrect.

support.

DGOK3301

Explanation

User response

The table data is incorrect.

persists, contact IBM support.

User response

The selected thread stopped or was terminated.

{0} Details cannot be opened because the table data is

{0} cannot be canceled.

DB2 Performance Expert Server

information is not available.

Try again. If the problem persists, contact IBM

DGOK2501	There is no help available.	– Install the latest Data Server.	
DGOK3300	{0} Details cannot be opened.	DGOK3309	SQL activity tracing cannot be
Explanation			started in GLOBAL view.

Explanation

In GLOBAL view, the list of applications and their performance counter values are aggregated for all database partitions. However, an SQL activity trace can only be created for a single partition.

User response

Select a single partition or the entire instance (GROUP) from the "Show Data for" list and then start SQL activity tracing for an application.

DGOK3500 Data Sharing Group information is not available.

Explanation

The subsystem is not a member of a data sharing group.

DGOK3501 History data for the specified date and time is not available.

Explanation

Data for the date and time specified was probably overwritten by more recent data.

User response

Wait until the new timestamp list is loaded to see the oldest snapshot.

DGOK3502 History data is not available.

The Data Server information cannot be received.

Explanation

DGOK3302

User response

Close the application, then try again. If the problem persists, contact IBM support.

Close the application and try again. If the problem

DGOK3303 The selected {0} stopped or was terminated.

DGOK3304 DB2 Performance Expert Server supports single qualifiers only.

Explanation

The version of the Data Server that is installed on the host does not support more than one qualifier.

User response

Install the latest Data Server.

DGOK3305	This filter already exists.	
DGOK3306	Check at least one item in Thread Type.	
DGOK3308	DB2 Performance Expert Server does not support SQL activity tracing.	
User response		
Install the latest Data Server		

Explanation

The request was rejected. History data is not available.

User response

Try again later or restart the Data Server by using the history option.

DGOK3503 Data is not available.

Explanation

The request cannot be processed because data is not available. Possible reasons:

- Snapshot did not exist or was overwritten.
- History data does not exist.
- The thread was stopped or terminated.
- The filter has no data.

User response

Respecify the filters and qualification criteria, or specify a different snapshot.

DGOK3504	Function is not supported in demo
	mode.

User response

Disable the demo mode, log on to a subsystem, and try again.

DGOK3505	Details window is not visible in
	Group View.

Explanation

The selected data is not visible in Group View mode.

User response

Select a member and try again, or close the Details Window.

DGOK3506	The group scope request might take longer because the server has more than 10 members. Should your request be performed?
DGOK3507	Global or group view is not valid in this context.
DGOK3600	The specified file name is not valid.

User response

The file is empty or read-only.

DGOK3601	Logon is not possible, the selected DB2 Performance Expert Server {0} is not running.
DGOK3602	The specified subsystem is not configured.
User response	
Add this subsys then try again.	tem to the System Overview window,
DGOK3603	The specified configuration file is not valid.
User response	
The file does no not a correct co	t exist, is empty, cannot be read, or is nfiguration file.
DGOK3604	A DB2 system with the same name is already defined.

If this is the system that you are currently configuring, no further action is required. Otherwise, edit the system or instance name and provide a unique name.

DGOK3605	Type numbers in this field.
DGOK3606	You cannot log on to the selected DB2 system ({0}) because there is currently no information available about its status.

User response

Wait until the Server Status column in the DB2 system status table shows an up arrow next to the selected DB2 subsystem. Then try to log on again.

DGOK3607	The multiplier must be greater
	than zero.

Explanation

A multiplier has been set to zero or one of the history types does not exist in the DB2PM.HISTORYDATA table.

User response

Set another multiplier value.

DGOK3608	The DB2 Connection alias ({0}) is
	not correct.

Explanation

The DB2 Connection alias name was not specified, is longer than eight characters, or contains a character that is not valid.

User response

Specify a valid DB2 Connection alias.

DGOK3609	The snapshot trace or history
	parameter cannot be set.

Explanation

The parameter does not exist in the DB2PM.PARAMETER table.

DGOK3610 The selected DB2PM database is not receiving DB2 Connect/ gateway information.

Explanation

A DB2PM database can only receive data about a DB2 Connect gateway if Performance Expert Agent for DB2 Connect Monitoring (PE Agent) is installed, configured, and activated at DB2 Connect/gateway. For more details, see *Installation and Configuration*.

User response

Select a DB2PM database receiving DB2 Connect/ gateway information or, if you want to use the selected DB2PM database, install, configure, and activate Performance Expert Agent for DB2 Connect Monitoring (PE Agent) at the appropriate DB2 Connect/gateway.

DGOK3611	This function is not available on multi-partition instances.
DGOK3612	The Performance Warehouse Server is currently not available.

User response

Start the Performance Warehouse server using the Performance Warehouse page of the Modify Properties window.

DGOK3613	Your password or group is too long. Specify a password up to 100 characters or a group of up to eight characters.
DGOK3614	The DB2 system you want to add already exists in this folder.
DGOK3615	A folder with this name already exists. Specify a different name.
DGOK3616	A copy of this DB2 system already exists in this folder.

DGOK3617 To import a DB2 system, you must be logged off from all DB2 systems that are defined to DB2 Performance Expert Client.

User response

Log off from the DB2 systems to which you are logged on, then try again.

DGOK3618	To perform this function, you must first log on to a DB2 system.
DGOK3620	No DB2PM database is selected or all DB2 instances are defined to DB2 Performance Expert Client.
DGOK3621	One or more database aliases already exist in the DB2 Catalog (ie {0}).
DGOK3622	The specified DB2 Performance Expert Server does not monitor any DB2 instances.

User response

To enable the Data Server to monitor a DB2 instance, you must first configure this instance. For information about how to configure an instance, see *Installation and Configuration*.

DGOK3623	The trace is activated but the trace
	level is 0.

Explanation

Trace data can only be collected with a trace level greater 0.

User response

Specify a trace level from 1 to 5 when you activate a trace.

DGOK3629	You cannot specify any history data storage settings because this parameter does not exist in the DB2PM.PARAMETER or DB2PM.PWHDATA table.
DGOK3630	You specified one or more wrong values for the history data storage settings.

User response

For the storage interval, specify a number from 1 through 24. For the interval for summarizing the history data, specify a number from 1 through 96.

For the start date for history storage, specify a valid date in the form mm.dd.yyyy.

DGOK3631	For the {0} field, specify a value greater than zero.
DGOK3632	You specified a wrong value for the history data storage settings.

User response

For the interval for summarizing the history data, specify a number from 1 through 96.

The interval must be equal to, or greater than, the recording interval you specified on the History page.

DGOK3634	Specify {0}.
DGOK3635	Verify that the e-mail is received in the destination In-Box. If not, verify the specified e-mail (SMTP) server address.
DGOK3636	The database alias ({0}) is not supported by DB2.

Explanation

You cannot specify the host name of your workstation as database alias. This is a DB2 restriction.

User response

Specify another database alias.

DGOK3637	The shortcut ({0}) references a DB2 system that is already deleted. Therefore, this shortcut will be deleted.
DGOK3638	Some monitor switches are not set on "{0}". Therefore, part of the information is not available.

Explanation

One or more of the following monitor switches are not set: {1}

- BUFFERPOOL (DFT_MON_BUFPOOL): Number of reads and writes, time taken.
- LOCK (DFT_MON_LOCK): Lock wait times, deadlocks.
- SORT (DFT_MON_SORT): Number of heaps used, sort performance.
- STATEMENT (DFT_MON_STMT): Start and stop time, statement identification.
- TABLE (DFT_MON_TABLE): Measure of activity (rows read and written).

- UWO (DFT_MON_UOW): Start and end times, completion status.
- TIMESTAMP (DFT_MON_TIMESTAMP): Timestamps.

User response

Set the monitor switches for which you want to see data.

DGOK3639	The library for cataloging
	databases could not be loaded
	successfully. Some multiplatform
	tasks such as defining a DB2
	instance are disabled.
	databases could not be loaded successfully. Some multiplatfor tasks such as defining a DB2

User response

This message also pops up if the client is started in a 64-bit instance, but with a 32-bit JRE. Then, you cannot even log on to a monitored system. Install a 64-bit enabled JRE and restart the client.

DGOK3640	The server task is not valid; a
	logoff has been performed.

Explanation

The client received a return code 8 with reason code X'64' from the data collector task. The data collector returns this error if the user's started task is in an invalid and unrecoverable state. The most common reason is that the data collector ran out of memory. The client cannot recover from this situation because all subsequent requests against the server lead to the same error.

Logging off and on usually frees some resources and allows the user to continue for a while. However, over time, the error recurs.

User response

Stop and restart the data collector.

	DGOK3641	A recording interval of less than 30 seconds can cause performance problems at Performance Expert Server. In addition, it can happen that Performance Expert Server does not collect each snapshot. It is recommended that you specify a recording interval of at least 30 seconds. Do you want to leave the recording interval at less than 30 and continue?
--	----------	---

DGOK3642 User Exit Program/Script missing

Specify the path to the User Exit Program/Script.

DGOK3643 The PE Server subtask tries to call your User Exit Program/Script

User response

Verify that your User Exit Program/Script is called.

DGOK3644	DB2 Visual Explain V8 does not support DB2 9.
DGOK3663	Cannot use an active Performance Warehouse connection to schedule SQL Activity trace processing.

Explanation

Under certain circumstances, the Performance Expert Client can do an implicit connect to the Performance Warehouse however this is not always possible.

User response

Before you start an SQL activity trace, log in to the Performance Warehouse for the Db2 subsystem.

DGOK4000	Wrong values for WARNING or
	PROBLEM thresholds.

Explanation

The values for WARNING and PROBLEM thresholds are not valid. Possible reasons:

- The WARNING value is greater than or equal to the PROBLEM value.
- The WARNING or PROBLEM values are not specified.
- The PROBLEM value is less than or equal to the WARNING value.

User response

Specify valid threshold values.

DGOK4001	The name for the current threshold is missing.
DGOK4002	The author for current threshold is missing.
DGOK4003	The threshold cannot be copied.

Explanation

A threshold with the same specification already exists.

User response

For an exception field, only two threshold configurations with identical filter criteria are allowed. The criteria can be active and inactive.

DGOK4004 The status cannot be changed.

Explanation

The status cannot be changed to the active state of the current threshold.

User response

The status cannot be changed to active because another active threshold already exists. For an exception field, only one active threshold configuration is allowed.

DGOK4005 The XML file is corrupted.

Explanation

The menu item cannot be found because the XML file is corrupted.

User response

File gui_exceptionmain.xml is corrupted or not accessible. Reinstall the program or contact your IBM representative.

DGOK4006	The XML file is corrupted.
----------	----------------------------

Explanation

The toolbar item cannot be found because the XML file is corrupted.

User response

File gui_exceptionmain.xml is corrupted or not accessible. Reinstall the program or contact your IBM representative.

DGOK4007	Exception Event was started successfully.
DGOK4008	Exception Event was stopped successfully.
DGOK4009	To start exception processing, you must first log on to a DB2 system.
DGOK4010	This Thread does not exist anymore.
DGOK4011	The connection to this subsystem is missing.

Explanation

You must be logged on to the subsystem to receive the event details information.

User response

Log on to the subsystem.

DGOK4012 No Threshold set selected.	DGOK4012	No Threshold set selected.
-------------------------------------	----------	----------------------------

Explanation

Periodic Exception Processing requires a Threshold set.

User response

Select a Threshold set with the Threshold set combo box. Create one, if no one exists.

DGOK4013	Exception Event(s) occurred.
DGOK4014	Periodic Exception(s) start(s).
DGOK4015	Periodic Exception(s) stop(s).
DGOK4016	Periodic Exception(s) refreshed.
DGOK4017	Periodic Exceptions refreshed and stopped.
DGOK4018	The selected Threshold set is empty.

Explanation

For starting Periodic Exception Processing, a Threshold set with at least one active Threshold is necessary.

User response

Add an active Threshold to the Threshold set.

DGOK4019	To start periodic exception processing on <i>db2_system</i> , select a threshold set that contains at least one active threshold that is supported by Performance Expert Server.
DGOK4020	To view more information on this exception, you must be logged on to the DB2 system that produced the exception.
DGOK4021	No exception field selected

Explanation

No exception field selected.

User response

Select an exception field.

DGOK4022	Interval is missing.
DGOK4023	{0} is missing.
DGOK4024	E-mail address is not valid.
DGOK4025	Contact with name {0} already exists. Overwrite it?
DGOK4026	Do you want to delete the selected contact?
DGOK4027	No contact selected.
DGOK4028	The value in the {0} field is not valid.

Explanation

The value in the $\{0\}$ field is not valid, whereby $\{0\}$ is the label of a numeric entry field.

User response

Specify a number from {1} through {2}, whereby {1} is the minimal and {2} is the maximum value.

DGOK4029 The name for the sound file is missing or is not correct.

Explanation

The name for the sound file is missing or is not correct.

User response

Specify an existing sound file.

```
DGOK4030 Your e-mail specifications are not correct or are not complete.
```

Explanation

Your e-mail specifications are not correct or are not complete.

User response

To send exception notifications by e-mail, do the following:

- 1. Specify your e-mail address.
- 2. Select the destination e-mail address.
- 3. If the e-mail (SMTP) server requires authentication, select the appropriate check box and specify your server user ID and your password.

```
DGOK4032 For periodic exception processing
on db2_system, the thresholds for
```

the following exception fields are disregarded: *exception_field_list*

Explanation

The thresholds for the listed exception fields are defined in the selected threshold set but are not active or are not supported by the PE Server subtask.

DGOK4033 Exception event processing cannot be started for '{0}'.

Explanation

Exception event processing is disabled on the Data Server.

User response

Enable exception event processing on the Exception page of the Data Server Properties window for '{0}'.

DGOK4034	Exception event processing cannot
	be started for '{0}'.

Explanation

Event monitoring is disabled for all monitored databases.

User response

Enable event monitoring for at least one monitored database by configuring the Data Server.

```
DGOK4035 Periodic exception processing cannot be started for '{0}'.
```

Explanation

Periodic exception processing is disabled on the Data Server.

User response

Enable periodic exception processing on the Exception page of the Data Server Properties window for '{0}'.

DGOK4036	The threshold set contains thresholds for operating system counters. These thresholds become active only if the CIM server was enabled during the configuration of Performance Expert Server and the collection of history data is enabled (on the History page of the Performance Expert Server Properties window).
DGOK4037	Exception event processing has been deactivated for "{0}"

		because it was disabled on Performance Expert Server.	
	DGOK4038	Periodic exception processing has been deactivated for "{0}" because it was disabled on Performance Expert Server.	
-	DGOK4039	Detailed information for this exception event is no longer available.	

Explanation

Detailed information about exception events is stored in a log on the Data Server. If the number of exception events in this log exceeds {0}, the oldest exception event entries are removed from the log. The exception event for which you requested detailed information is among those that are already removed from the log.

DGOK4101	The recording of diagnostic
	information stopped.Do you want
	to send the recorded information?
	to send the recorded information?
DGOK4102	The recording of diagnostic
	information stopped.Do you want
	to save the recorded information?
	to save the recorded information?
DGOK4103	The diagnostic information is
	recorded.Do you want to stop the
	recording and send the diagnostic
	information?
DGOK4104	The diagnostic information is
	recorded.Do you want to stop the
	recording and save the diagnostic
	information?
DGOK4105	The diagnostic information was
DUCKTIO	recorded Do you want to cond it?
	recorded.Do you want to send it?
DGOK4106	The diagnostic information was
	recorded.Do you want to save it?
	-
DGOK4107	The diagnostic information was
	not sent.Do you want to delete it?
DGOK4108	The diagnostic information was
200101200	not saved.Do you want to delete
	-
	it?
DGOK4109	The selected file already exists.Do
	you want to overwrite it?
	-
DGOK4110	The diagnostic information cannot
	be sent.Do you want to save it?
	-
DGOK4111	The diagnostic information cannot
	be sent.Do you want to save it
	again?
DGOK4112	The recording of the diagnostic
	information cannot be started.

DGOK4113	The recording of the diagnostic information cannot be stopped.	User response Ensure that you ha	ave added databases for monitoring
DGOK5026 Incorrect timestamp value {0}. Explanation		to your monitored instance during configuration of the Data Server (peconfig). Further, from Performance Expert Client, check the properties of the monitored	
Entry does not	correspond to format mask {1}.	enabled. Finally, c	the storage of history data is letermine whether sufficient time ow for the completion of at least one
User response Correct the value.		storage interval. If required, allow for some extra time and try again later.	
DGOK5027	Partition field entry {0} not valid.	DGOK5032	File name not correct.
Explanation		Explanation	
-	The entry for partition filtering is not a valid regular operating system.		
licor rosponço		User response	
User response Enter an asterisk or a correct regular expression, for example: {1}		Repeat the Save operation and provide a valid file name.	
DGOK5028Start and end times do not match.		DGOK5033	The buffer pool data file is not compatible.
Explanation The end time {0} must be later than start time {1}. User response		Explanation	
		The selected buffer pool data file cannot be used for	
		Object Placement because it was generated with a version of Performance Expert or Buffer Pool Analyzer	
Correct the start time or the end time.		that is no longer supported.	
DGOK5029 The provided template is unusable.		User response	
Explanation		Use bpd files that were created on a host with a supported version of Performance Expert or Buffer Pool Analyzer.	
The template does not belong to the set of valid templates.		DGOK5034	Parsing of buffer pool data file failed.
User response		Explanation	
Use a valid template.		The selected file is not a valid buffer pool data file.	
DGOK5031 No performance data exist for any database of the monitored instance. Explanation		User response	
		Select buffer pool data files (* . bpd) as input to Object Placement.	
		DGOK5902	CIMOM connection failed.

No database is configured for monitoring, or the monitored instance has not been set up to store history data in the Performance Warehouse, or the monitored instance has been set up to store history data but the end of the first storage interval has not been reached.

Explanation

CIM stored procedures returns error code: 2

DGOK5903 Database connection failed.

Explanation CIM stored procedures returns error code: 3		DGOK5907	Monitored DB2 instance not started.
DGOK5905	CIMOM access disabled.	 Explanation	
Explanation		CIM stored procedures returns error code: 7	
CIM stored procedures returns error code: 5		DGOK5908	SQL Error occurred.
DGOK5906	Monitored DB2 instance not	 Explanation	
Explanation	active.		cedures failed with error code 8. The e might be down or unreachable.

DGOP - Performance Warehouse messages

CIM stored procedures returns error code: 6

DGOP1	Insufficient information to establish a database connection to Performance Warehouse.	DGOP10	The Performance Warehouse tables are not found.				
		Explanation					
Explanation One or more of the following data is missing:		Possible reasons are: 1. Database schema DB2PM does not contain the					
				 Database u 	iser ID	Performance Warehouse tables.	
 Password Database alias JDBC driver name 		 A SCHEMALIST parameter is used to limit data retrieval. The specified database alias refers to a performance database of Performance Expert Version 3.1 or later. 					
				Before you can connect to Performance Warehouse, you must specify a database user ID, password, database alias, and JDBC driver.		User respons	e
							database alias on Performance Expert Performance Expert Server.
DGOP2	Delete the selected object from Performance Warehouse?	 Check the file db2cli.ini for any SCHEMALIST parameter specifications to limit the list of schem that are used for data retrieval. Beginning with Performance Expert Version 3.1, you can no longer add a Performance Warehouse system manually. Add the Performance Expert Server on which the Performance Warehouse resides to your Performance Expert Client and op Performance Warehouse from the System Overvi window. 					
DGOP3	Exit the application?						
DGOP7	There is currently no help available.						
DGOP8	Specify a database alias for the DB2PM database.						
DGOP9	The database schema DB2PM not found.						
Explanation	vas connected that does not contain the	DGOP11	Performance Expert Client and Performance Expert Server are not compatible.				
	nema DB2PM.		-				
		Explanation					

User response

Check the database alias configuration on Performance Expert Client and the Data Server.

The following list of properties helps to determine the Client and Server versions: {0}

User response

Install the compatible versions of Performance Expert Client and Performance Expert Server.

DGOP12 Performance Warehouse only supports partitioned database systems with one partition.

Explanation

Performance Warehouse tried to connect to a partitioned database system with multiple database partitions.

DGOP13 The partition number of the singlepartition database must be 0.

Explanation

Performance Warehouse only supports partitioned database systems with one partition. This partition must have partition number 0.

DGOP14 Performance Warehouse cannot check whether it is compatible with Performance Expert Server.

Explanation

To check whether Performance Warehouse is compatible with the Data Server installed, specific version information is required. N/P is shown for the information that is missing:{0}

User response

Check whether the Data Server is installed correctly. Install the compatible versions of Performance Expert Client and the Data Server.

DGOP15	Performance Warehouse could not
	be connected automatically.

Explanation

No database alias is defined for Performance Warehouse.

User response

Use the Performance Warehouse page of the Modify Properties window to define a database alias for Performance Warehouse.

DGOP16	The specified database alias
	belongs to a DB2PM database on
	{0}.

Explanation

None.

User response

Delete the created node. Then open the New Performance Warehouse window and create a Performance Warehouse on {0} using the specified database alias.

DGOP17	Performance Warehouse is not
	available.

Explanation

Possible reasons are:

- The PE Server subtask installation is still in progress or incomplete.
- The database alias that you specified in the New Performance Warehouse window does not reference a Performance Warehouse.
- The specified database alias refers to a performance database of a Performance Expert version 3.1 or later.

User response

- 1. Check the status of the PE Server subtask installation.
- 2. If the installation completed successfully, use the Client Configuration Assistant of DB2 to check the database alias that you specified.
- 3. Beginning with Performance Expert Version 3.1, you can no longer add a Performance Warehouse system manually. Add the Performance Expert Server on which the Performance Warehouse resides to your Performance Expert Client and open Performance Warehouse from the System Overview window.

DGOP18	Are you sure you want to remove this Performance Warehouse from the tree view?
DGOP19	The process has been scheduled and activated. {0}{0} Click Process Executions in the folders pane of the Performance Warehouse window to view the progress of the process.
DGOP20	The Performance Warehouse Client cannot be initialized because of temporary inconsistencies of {0} templates.

Explanation

Message parameter {0} is either process, query, or rule-of-thumb.

This error occurs in rare cases when the set of templates is edited by another user while the Performance Warehouse Client initializes. To avoid inconsistencies, the connection is terminated.

User response

Retry to connect.

DGOP1001	Specify a name for the process group.
DG0P1002	Specify a unique name for the process group.
DGOP1005	The process group cannot be deleted because one or more of its processes have the status 'active'.

User response

Check the status of all processes and change it to 'in definition', if necessary. Then delete the process group.

DGOP1101	Specify a name for the process.
DG0P1102	Process name already exists.

Explanation

You attempted to create a process with a name that already exists in this group.

User response

Choose a different process name.

Note that the currently selected view might not show all processes in this group.

DG0P1105	The process cannot be deleted
	because it has the status 'active'.

User response

Change the process status to 'in definition', then delete the process.

DGOP1106 The process cannot be renamed because it has the status 'active'.

User response

Change the process status to 'in definition', then rename the process.

DGOP1107 You cannot add more steps to the selected process.

Explanation

You tried to add a step to this process but this step does not fit the step sequence of the process. For example, on the Trace on z/OS page, a process can consist of only one step of type CRD. Additional steps are not allowed.

User response

See *Monitoring Performance from the Workstation* for more information about processes and allowed steps and step sequences.

DGOP1108 You cannot add any steps to the selected process because the process has the status 'active'.

User response

Change the process status to 'in definition'. Then add the step.

DGOP1109 The process cannot be activated because it does not contain any steps.

User response

Add one or more steps to the process. Then activate the process.

DGOP1110	This process is a template and
	cannot be edited.

Explanation

You can use templates only as a basis for your own processes.

User response

Copy this process to another process group, then edit it.

```
DGOP1111 The process cannot be copied
because a private process group
does not exist yet.
```

Explanation

A process cannot be copied to a public process group. It can only be copied to a private process group.

User response

Create a private process group and then copy the process to it.

DGOP1113 The specified process schedule cannot be stored because the

schedule string exceeds the maximum length of {0} characters.

Explanation

Your current schedule definition produces a string that is {1} characters long. This string is made up as follows: {2}{2}Hours:\t{3} characters{2}Minutes:\t{4} characters{2}Days:\t{5} characters{2}Months:\t{6} characters{2}Years:\t{7} characters

User response

Reduce the length of the schedule string by reducing the complexity of the schedule. For example, specify fewer intervals or fewer individual values.

DGOP1114 The status of the process cannot be changed because the process is running.

User response

Wait until the process has finished or cancel the process. Then try to change the process status.

DGOP1202	Specify an input data set for the step.
DGOP1204	This step belongs to a process that has the status 'active' and therefore cannot be edited.

User response

Change the process status to 'in definition'.

DGOP1205 The step cannot be copied because an appropriate private process does not exist yet.

Explanation

A step can only be copied to a private process if it fits the step sequence of that process. The position of the copied step has to be the same in the source and target step sequences. You can only copy steps to the end of the target step sequence.

User response

Create a process or modify a process such that the step to be copied fits. Then copy the step.

DGOP1206 The step cannot be deleted because the process containing the step has the status 'active'.

User response

Change the process status to 'in definition', then delete the step.

DGOP1207 This step is a template and cannot be edited.

Explanation

You can use templates as a basis for your own steps.

User response

Copy this step to another process. Then edit it.

DG0P1209	The data set name is not valid.

Explanation

A data set name must comply with the following syntax: dsname, dsname(member) or dsname(generation). When you specify a member, the member name must have one through eight alphanumeric characters, with the first character being a letter. When you specify a generation, the generation must be a one-, two-, or three-digit number that is less than, or equal to, 255 and is preceded by a dash (-), for example -111, -23, or -3. If it is 0, you can omit the dash. Each digit can be a number from 0 through 9.

User response

Specify a valid data set name.

DGOP1449 Alias not found.

Explanation

The database alias is wrong or does not exist.

A new alias definition might not be recognized by the client.

You have multiple DB2 instances installed on your workstation, and the DB2 catalog entries are defined in a DB2 instance other than the currently used instance.

User response

Correct the database alias for the currently used DB2 system, then try again.

Close and restart the workstation client, then try again.

If you have multiple DB2 instances installed on your workstation, you can force the DB2 instance to be used by specifying the command "set DB2INSTANCE=<your_instance>" in file db2pe.bat, respectively .db2pe under UNIX. DGOP1514 The process has been scheduled. {0}{0} To run the process: Change the process status from "in definition" to "active" in the Process Properties window.

Explanation

The Data Server only checks the schedule of activated processes.

DGOP1601	Specify at least one input data set for the report.
DGOP1602	To create a report, add at least one command with at least one subcommand to the REPORT pane.
DGOP1603	Add a REPORT or SAVE subcommand to the STATISTICS command.

Explanation

When you add the REDUCE subcommand, you must also add the REPORT or SAVE subcommand.

DGOP1604	When you select the Use threshold data set check box in a REPORT, TRACE, or FILE command options pane, you must specify at least one exception threshold data set in the Current [®] data set specification pane.
	Add a REPORT or SAVE

DGOP1605 Add a REPORT or SAVE subcommand to the ACCOUNTING command.

Explanation

When you add the REDUCE subcommand, you must also add the REPORT or SAVE subcommand.

DGOP1606	Specify a correct range value. The generic form (*) can be used only as last character in a range value.
DGOP1607	Specify a name for the input data set.
DGOP1608	Under Temporary DFSORT work file, type a value in both fields or leave both fields empty.
DGOP1609	Under Temporary trace work file, type a value in both fields or leave both fields empty.
DGOP1610	The list of input data sets exceeds 175 characters.

User response

Remove one or more input data sets from the list.

DG0P1611	Specify minimum and maximum
	values for the range.
DGOP1612	Specify a value.
DGOP1613	Specify a unique name for the
	input data set.
DGOP1614	Specify a value that is unique in
	the list of values.
DGOP1615	Delete the selected command
	including its subcommands.
DG0P1706	The filter criteria shown in the
	Include field exceed 250
	characters.

User response

Display the Include/Exclude Filter window and remove one or more filter criteria.

DGOP1707	The filter criteria shown in the Exclude field exceed 250
	characters.

User response

Display the Include/Exclude Filter window and remove one or more filter criteria.

DG0P1806	The filter criteria shown in the
	Include field exceed 250
	characters.

User response

Display the Include/Exclude Filter window and remove one or more filter criteria.

DGOP1807	The filter criteria shown in the
	Exclude field exceed 250
	characters.

User response

Display the Include/Exclude Filter window and remove one or more filter criteria.

DGOP1855	The filter criteria shown in the Include field exceed 250
	characters.

User response

Display the Include/Exclude Filter window and remove one or more filter criteria.

DGOP1856 The filter criteria shown in the Exclude field exceed 250 characters.

User response

Display the Include/Exclude Filter window and remove one or more filter criteria.

DGOP1857	The filter criteria shown in the
	Order field exceed 200 characters.

User response

Display the Order Filter window and remove one or more filter criteria.

DGOP1858	The filter criteria shown in the Top
	field exceed 250 characters.

User response

Display the Top Filter window and remove one or more filter criteria.

DGOP1859	If a check box is selected under Filter options, you must select at least one top field.
DGOP1951	Specify a name for the group or list.
DGOP1952	The name you specified for the group or list is not correct.

Explanation

A group or list name can consist of up to eight characters without embedded spaces and must begin with a character from A to Z. The second to eight characters can be one of the following: A-Z, _, #, \$, 0-9, @

User response

Specify a correct group or list name.

DGOP1953	Specify a group or list name that is unique within the report.
DGOP1954	Add at least one subcommand to the GROUP or LIST command.
DGOP1955	Specify at least one value for the selected group or list.
DGOP1956	The values shown in the Group values or List values field exceed 50 characters.

User response

Specify shorter values for the group or list or delete one or more values.

DG0P3001	Rule-of-thumb group name is
	missing.

Explanation

Every rule-of-thumb group needs a name.

User response

Specify a rule-of-thumb group name.

DG0P3002	The rule-of-thumb group name is
	not unique.

Explanation

A rule-of-thumb group with this name already exists.

User response

Specify a unique rule-of-thumb group name.

```
DGOP3101 Rule of thumb cluster name is missing.
```

Explanation

Every rule of thumb cluster needs a name.

User response

Specify a rule of thumb cluster name.

```
DGOP3102 The rule of thumb cluster name is not unique.
```

Explanation

A rule of thumb cluster with this name exists already in the specified rule-of-thumb group.

User response

Specify a unique rule of thumb cluster name.

```
DGOP3105 This rule-of-thumb cluster is a template and cannot be edited.
```

Explanation

You can use templates as a basis for your own rule-of-thumb clusters.

User response

Copy this rule-of-thumb cluster to another rule-of-thumb group and edit it.

DGOP3106 The rule-of-thumb cluster cannot be copied because a private ruleof-thumb group does not exist yet.

Explanation

A rule-of-thumb cluster cannot be copied to a public rule-of-thumb group. It can only be copied to a private rule-of-thumb group.

User response

Create a private rule-of-thumb group and then copy the rule-of-thumb cluster to it.

DGOP3107 The additional column expression of the rule-of-thumb cluster is too long.

Explanation

An additional column expression of the rule-of-thumb cluster can contain a maximum of 400 characters.

User response

Specify a shorter additional column expression of the rule-of-thumb cluster.

DGOP3108	The filter expression of the rule-
	of-thumb cluster is too long.

Explanation

A filter expression of the rule-of-thumb cluster can contain a maximum of 3 000 characters.

User response

Specify a shorter filter expression of the rule-of-thumb cluster.

DGOP3109 The additional column expression of the rule-of-thumb cluster is syntactically wrong.

Explanation

An additional column expression of the rule-of-thumb cluster must be a comma-separated list of table columns.

User response

Specify a correct comma-separated list of table columns.

DGOP3110 The additional column expression of the rule-of-thumb cluster is syntactically wrong.

Explanation

Each column of the additional column expression must belong to a table of a value expression of a contained rule of thumb.

User response

Specify a correct comma-separated list of table columns.

DGOP3111 The additional column expression of the rule of thumb contains redundant columns.

Explanation

All columns of the additional column expression must not occur in a value expression of a contained rule of thumb.

User response

Specify a correct comma-separated list of table columns.

```
DGOP3204 The rule-of-thumb cannot be
copied because an appropriate
private rule-of-thumb cluster does
not exist yet.
```

Explanation

A rule-of-thumb cannot be copied to a public rule-ofthumb cluster. It can only be copied to a rule-ofthumb cluster that has the same type as the rule-ofthumb to be copied. The rule-of-thumb that you want to copy must be the first rule-of-thumb in the target private rule-of-thumb cluster or be of the same type as the rule-of-thumbs that already exist in that cluster.

User response

Create a private rule-of-thumb cluster and then copy the rule-of-thumb to it.

DGOP3205 The value expression of the rule of thumb is missing.

Explanation

Every rule of thumb needs a value expression.

User response

Specify a value expression for the rule of thumb.

DG0P3206	The warning threshold of the rule
	of thumb is missing.

Every rule of thumb needs a warning threshold.

User response

Specify a warning threshold for the rule of thumb.

DGOP3207 The problem threshold of the rule of thumb is missing.

Explanation

Every rule of thumb needs a problem threshold.

User response

Specify a problem threshold for the rule of thumb.

DGOP3209	The value expression of the rule of
	thumb is too long.

Explanation

A rule of thumb value expression can contain a maximum of 800 characters.

User response

Specify a shorter rule of thumb value expression.

DGOP3210	The warning threshold of the rule
	of thumb is too long.

Explanation

A rule of thumb warning threshold can contain a maximum of 18 characters.

User response

Specify a shorter rule of thumb warning threshold.

DGOP3211 The problem threshold of the rule of thumb is too long.

Explanation

A rule of thumb problem threshold can contain a maximum of 18 characters.

User response

Specify a shorter rule of thumb problem threshold.

DG0P3212	The additional column expression
	of the rule of thumb is too long.

Explanation

An additional column expression of the rule of thumb can contain a maximum of 400 characters.

User response

Specify a shorter additional column expression of the rule of thumb.

DGOP3213	The warning recommendation of
	the rule of thumb is too long.

Explanation

A rule of thumb warning recommendation can contain a maximum of 128 characters.

User response

Specify a shorter rule of thumb warning recommendation.

DGOP3214 The problem recommendation of the rule of thumb is too long.

Explanation

A rule of thumb problem recommendation can contain a maximum of 128 characters.

User response

Specify a shorter rule of thumb problem recommendation.

DGOP3215 The value expression of the rule of thumb is syntactically wrong.

Explanation

A rule of thumb value expression must be an arithmetic expression.

User response

Specify a correct arithmetic expression.

DGOP3216 The additional column expression of the rule of thumb is syntactically wrong.

Explanation

An additional column expression of the rule of thumb must be a comma-separated list of table columns.

User response

Specify a correct comma-separated list of table columns.

DGOP3217 The warning threshold of the rule of thumb is syntactically wrong.

A rule-of-thumb warning threshold must be a number.

User response

Specify a decimal number or an integer.

DGOP3218	The warning threshold of the rule
	of thumb is syntactically wrong.

Explanation

A rule-of-thumb warning threshold must be a number.

User response

Specify a decimal number or an integer.

DGOP3219	The problem threshold of the rule
	of thumb is syntactically wrong.

Explanation

A rule-of-thumb problem threshold must be a number.

User response

Specify a decimal number or an integer.

DG0P3220	The problem threshold of the rule
	of thumb is syntactically wrong.

Explanation

A rule-of-thumb problem threshold must be a number.

User response

Specify a decimal number or an integer.

DGOP3221 This rule of thumb is a template and cannot be edited.

Explanation

You can use templates as a basis for your own rules of thumb.

User response

Copy this rule of thumb to another rule-of-thumb cluster and edit it.

DGOP3222 The additional column expression of the rule of thumb is syntactically wrong.

Explanation

Each column of the additional column expression must belong to a table used in the value expression.

User response

Specify a correct comma-separated list of table columns where each column belongs to a table used in the value expression.

DGOP3223 The additional column expression of the rule of thumb contains redundant columns.

Explanation

Each column of the additional column expression must not occur in the value expression.

User response

Specify a correct comma-separated list of table columns where each column does not occur in the value expression.

DGOP4003	No data returned for this analysis filter.
DGOP4005	The minimum length of a variable name is 2 characters.

Explanation

A valid name of a variable consists of a colon followed by alphanumeric characters.

DGOP4006	The rules-of-thumb cluster is
	empty.

Explanation

The cluster contains no rules of thumb.

User response

Create at least one rule in the empty cluster.

DGOP4007 You have not specified a value for one or more of these variables: {0}. Are you sure that you want to proceed?

Explanation

No values or empty string values have been assigned to the variables shown on the message text.

User response

Enter correct values for these variables.

Explanation

The attention value for the selection is null.

User response

Make a selection with attention values OK, problem, or warning.

DGOP4102	Column details not available for
	the current view.

Explanation

There are no attention values for the selected ROT that qualify for current view.

User response

Extend the view to Warning or All, respectively.

DGOP4103	Row details not available for the
	current view.

Explanation

There are no attention values for the selected ROT that qualify for current view.

User response

Extend the view to Warning or All, respectively.

DGOP4104	No entries qualify for the selected view.
DGOP4105	Column details are only available for columns referring to a timestamp or to rules of thumb.

Explanation

The selected column has no column details. For example: the column refers to an additional matrix column that is specified in the cluster definition.

User response

Select the timestamp column to get row details or a column with the name of a rule of thumb to get column details.

DG0P4200	There is currently no help available.
DGOP5003	Delete the selected output data set from Performance Warehouse?
DGOP5004	Type of selected log entry does not match with rule of thumb or query.
DGOP6001	The query group name is missing.

Explanation

A query group name is not specified, or a name that contains only white-space characters is specified.

User response

Specify a correct query group name.

DG0P6002	The query group name is not
	unique.

Explanation

A query group with this name already exists.

User response

Specify a unique query group name.

Explanation

A query name is not specified, or a name that contains only white-space characters is specified.

User response

Specify a correct query name.

```
DGOP6102 The query name is not unique.
```

Explanation

A query with this name already exists.

User response

Specify a unique query name.

DGOP6105 This query is a template and cannot be edited.

Explanation

You can use templates as a basis for your own queries.

User response

Copy this query to another query group and edit it.

DG0P6106	The query cannot be copied
	because a private query group
	does not exist yet.

Explanation

A query cannot be copied to a public query group. It can only be copied to a private query group.

User response

Create a private query group and then copy the query to it.

DGOP6107	The query expression (SELECT
	statement) is missing.

A query expression (SELECT statement) must be specified.

User response

Specify a query expression (SELECT statement).

DGOP6109 The query expression must start with SELECT.

Explanation

A query expression must start with SELECT.

User response

Specify a SELECT statement as query expression.

DGOP6502 The file cannot be opened.

Explanation

Reasons why the file cannot be opened include:

- The file exists, but in another directory.
- The file or directory is write-protected.
- The file does not exist and cannot be created.

User response

Select another file name and try again.

DGOP6503 The file cannot be opened.

Explanation

An I/O exception occurred while opening the file.

User response

Select another file name and try again.

DG	OP6504	Cannot create temporary file in default temporary-file directory {0}.
Ex	planation	
	emporary file c nporary-file dir	cannot be created in the default rectory.
Us	er response	
	eck the file wri curity propertie	te permissions in the directory es.
DG	OP6505	A file with the name {0} already exists. Do you want to overwrite it?
– Ex	planation	
	e file chosen al nfirmed.	ready exists and will be overwritten if
Us	er response	
		on if you want the file to be rwise click the No button.
DG	OP6506	Sorting using the column header

GOP6506 Sorting using the column header only affects the currently scrollable rows.

Explanation

The result table shows only a part of the whole result set. Sorting using the column header only affects the result table, not the whole result set.

User response

To sort the whole result set, use the ORDER BY clause in the SQL query.

FPEA - Accounting report set messages

FPEA0600S

EXCEPTIONAL CONDITION OCCURRED WHILE PROCESSING ACCOUNTING. MAIN STORAGE ALLOCATION FAILED. RETURN CODE <V1>

Explanation

There was insufficient storage available to continue processing.

• *<V1>* is the GETMAIN return code.

User response

Increase the region size, and rerun the job.

FPEA0610S EXCEPTIONAL CONDITION OCCURRED WHILE PROCESSING ACCOUNTING. MAIN STORAGE RELEASE FAILED

Explanation

An attempt to release storage failed.

User response

Rerun the job. If the problem recurs, contact IBM support.

FPEA0700S VSAM <V1> FUNCTION FAILED ON DDNAME <V2>. VSAM RETURN CODE <V3>. REASON CODE <V4>

Explanation

A VSAM function failed.

- <V1> is the name of the VSAM function that failed.
- <*V*2> is the ddname for which the function failed.
- *<V3>* is the VSAM return code.
- <V4> is the VSAM reason code.

User response

See the VSAM documentation.

FPEA0750S PUT FUNCTION FAILED ON DDNAME <V1> WHILE EXTERNALIZING REDUCED RECORDS

Explanation

An error occurred when writing records to the accounting REDUCE work data set.

• <V1> is the ddname.

User response

Check for system messages detailing the problem.

FPEA0800I THE ALLOCATED SPACE FOR ACWORK WAS SUFFICIENT. <V1> BYTES HAVE BEEN WRITTEN TO THE ACWORK DATA SET, CONSUMED BY <V2> RECORDS WITH AN AVERAGE LENGTH OF <V3> AND A MAXIMUM RECORD LENGTH OF <V4>.

Explanation

Input trace data is successfully reduced. The space for the temporary work data set with ddname ACWORK was sufficient to hold all reduced data records.

- <V1> is number of bytes written to ACWORK.
- <*V2>* is the number of reduced data records (of variable lengths) written to ACWORK.
- *<V3>* is the average record length of the reduced data records.
- <*V4>* is the maximum record length of the reduced data records.

User response

The values provided by this message might help to adjust the allocated ACWORK space for ACCOUNTING REDUCE processing. For more information, see the description of REDUCE CALCULATE in the *Reporting User's Guide*.

FPEA0801S INSUFFICIENT SPACE WAS ALLOCATED FOR ACWORK. COMPLETELY REDUCED DATA WOULD REQUIRE AN ACWORK OF <V1> BYTES, CONSUMED BY <V2> RECORDS WITH AN AVERAGE LENGTH OF <V3> AND A MAXIMUM RECORD LENGTH OF <V4>.

Explanation

Failure to reduce all input trace data because of insufficient space for the temporary work data set with ddname ACWORK. No output data is written. However, the job continues to determine the necessary ACWORK space.

- *<V1>* is the number of bytes ACWORK would require to hold all reduced records (provided it is of sufficient size).
- *<V2>* is the number of reduced data records (of variable lengths) that would be written to ACWORK (provided it is of sufficient size).
- *<V3>* is the average record length of the reduced data records that has to be expected.
- *<V4>* is the maximum record length of the reduced data records that has to be expected.

User response

Allocate more space to ACWORK and rerun the job. Allocate about 20% more space than indicated by <V1>. You might specify sufficient primary and secondary work space as options in the SPACE parameter of the ACWORK DD statement. If necessary, specify a multi-volume data set for ACWORK. For more information refer to the *Reporting User's Guide*.

FPEA0803I	THE INPUT TRACE INCLUDES
	IFCID 233, 380, OR 381 WHICH IS
	USED TO IDENTIFY A STORED
	PROCEDURE OR USER-DEFINED
	FUNCTION MAIN ROUTINE. A
	REPORT BY ACTNAME TAKES
	ACCOUNT OF NESTED CALLS BY
	ACCUMULATING DATA FOR EACH
	MAIN ROUTINE INCLUDING ITS
	SUBROUTINES.

IFCID 233, 380, or 381 was found in the input trace and is used for the calculation that is requested by the command ORDER(ACTNAME).

Note:

- IFCID 380 or 381 is preferred, if available, because it uses less system resources when collecting trace data.
- Stored Procedures (SP) and User-Defined Functions (UDF) can be identified.
- Data of subprograms that were called by Stored Procedures or User-Defined Functions are reflected in the output of the main program.
- The report has a view on data by activity type and name, but not by each package. That is why the following package counters of subprograms are not taken into account:
 - 1. The occurrence of subprograms
 - 2. The number of package allocations (switches)
 - 3. The number of rollup threads

This approach also affects some package averages.

FPEA0804I IFCID 233, 380, OR 381 WAS NOT FOUND IN THE INPUT TRACE. THE CALCULATION BY ACTIVITY NAME TREATS SUBPROGRAMS OF A STORED PROCEDURE OR USER-DEFINED FUNCTION AS SEPARATE ACTIVITIES.

Explanation

The calculation that is requested by the command ORDER(ACTNAME) is limited to the usage of IFCID 3 and IFCID 239. These are the standard Accounting IFCIDs for reporting a thread and a package. The main program of a Stored Procedure or User-Defined Function treats their subprograms as separate activities.

FPEA1242I ACCOUNTING SAVE COMPLETE

Explanation

Accounting SAVE processing is completed.

User response

None.

FPEA1245I ACCOUNTING FILE COMPLETE. <V1> RECORDS WRITTEN TO DDNAME <V2>

Explanation

Accounting FILE processing is completed.

- *<V1>* is the number of records written by the FILE subcommand.
- *<V2>* is the ddname used by the FILE subcommand.

User response

None.

FPEA1246S UNSUCCESSFUL ATTEMPT WRITING TO FILE DATA SET FOR ACCOUNTING

Explanation

An error occurred while writing data to the Accounting File data set.

User response

Check for system messages detailing the problem.

FPEA1247W	ACCOUNTING TRACE NUMBER
	<v1>. ACCOUNTING TRACE FOR</v1>
	THIS DB2 SUBSYSTEM IS
	SUPPRESSED. RECORDS FROM
	MORE THAN ONE DB2 SUBSYSTEM
	ARE PRESENT IN THE INPUT
	DATA SETS AND
	PRESORTED(ACCEPT) IS
	SPECIFIED

Explanation

When PRESORTED(ACCEPT) is specified, each Accounting trace shows a single subsystem. This message is issued to identify the trace whose records were ignored.

• *<V1>* identifies the trace to which the message refers, by the order of the corresponding TRACE subcommand.

Note that, depending on the operational situation, an additional line indicating the location, group, subsystem ID, member, date, and time may be displayed immediately following the message number.

User response

To produce traces for more than one location with PRESORTED(ACCEPT), request a separate trace for each location, specifying multiple TRACE subcommands. Use the INCLUDE option to control which location's data will appear in a trace. Alternatively, specify PRESORTED(NO); this allows any number of locations to be included in a single trace.

FPEA1248I

ACCOUNTING *<V1>* NUMBER *<V2>*. THE REQUESTED TOP LIST FOR THIS DB2 SUBSYSTEM WAS NOT PRODUCED BECAUSE THE *<V1>* DOES NOT CONTAIN ANY NONZERO VALUES IN THE SPECIFIED FIELDS

Explanation

The input data set contained all null or zero values for the top fields for the location specified.

- <V1> is REPORT or TRACE.
- <*V2>* identifies the report or trace to which the message refers, by the order of the corresponding REPORT or TRACE subcommand.

Note that, depending on the operational situation, an additional line indicating the location, group, subsystem ID, member, date, and time may be displayed immediately following the message number.

User response

None.

FPEA2252I ACCOUNTING FIELD <V1> WAS NOT CALCULATED. A BEGIN TIME WAS ZERO OR THE RESULT WOULD HAVE BEEN NEGATIVE

Explanation

A DB2 application time cannot be calculated because the begin time was either zero or greater than the end time.

• *<V1>* is the field name.

This message may also occur for fields that are not part of the IBM-provided default report layouts, that is, for fields that are provided via the User-Tailored Reporting feature (UTR).

Note that, depending on the operational situation, an additional line indicating the location, group, subsystem ID, member, date, and time may be displayed immediately following the message number.

User response

None.

FPEA2253I ACCOUNTING FIELD </1> WAS NOT CALCULATED A TOTAL OF </2> TIMES. A BEGIN TIME WAS ZERO OR THE RESULT WOULD HAVE BEEN NEGATIVE

Explanation

A DB2 application time cannot be calculated because the begin time was either zero or greater than the end time.

- *<V1>* is the field name.
- <*V*2> is the number of times this event occurred.

User response

None.

FPEA4500S INITIALIZATION FAILED FOR ACCOUNTING LIST. INSUFFICIENT STORAGE AVAILABLE

Explanation

There was insufficient storage available to continue processing.

User response

Increase the region size, and rerun the job.

FPEA4530INUMBER OF ORPHANED DBATSFOR LOCATION <V1> IS <V2>

Explanation

The message is printed either at the end of the job for every location if there are any orphaned DBATs, or when the maximum number of orphaned DBATs for all LUWIDs has been exceeded.

- <V1> is the location.
- *<V2>* is the number of orphaned DBATs.

User response

If the message is printed at end-of-file, no response is required. If the maximum number has been exceeded, do one of the following:

- Provide the missing data.
- Exclude DBATs performed on behalf of non-DB2 requesters.
- Check the job summary log whether the Accounting traces started and ended at approximately the same time. If they did not, run the job again using the beginning and end times of the shortest Accounting trace.

FPEA4531I GENERAL ACCOUNTING DATA FOR LUWID INSTANCE <V1> IS MISSING. IFCID 3 IS MISSING

The package overflow data from an IFCID 239 record cannot be matched with the corresponding IFCID 3. Multiple occurrences of this message indicate incomplete input.

• *<V1>* is the LUWID instance number.

User response

Check the input and filters.

FPEA4532I ACCOUNTING DATA FOR A NUMBER OF PACKAGES FOR LUWID <V1> IS MISSING. ONE OR MORE IFCID 239 IS MISSING

Explanation

Some package overflow data on IFCID 239 record(s) was missing. Multiple occurrences of this message indicate incomplete input.

• <V1> is the LUWID number.

User response

Check the input and filters.

FPEA4533S AN ERROR OCCURRED WHILE ACCESSING A VIRTUAL STORAGE DATA STORE. THE REFERENCE IS <V1>, THE TEXT RETURNED FROM THE DATA STORE IS <V2>

Explanation

An unexpected event occurs while manipulating records in virtual storage. The most likely cause is that insufficient virtual storage is available. Either the program has requested excessive virtual storage, or the region requested was too small or was not satisfied because of the installation limit.

- *<V1>* is the reference of the virtual storage data store.
- *<V2>* is the text returned from the data store.

User response

Excessive use of virtual storage may be caused by incomplete data being passed to the Accounting subcomponent. One such case arises when related IFCID 3 and 239 records cannot be matched, another when records belonging to the same distributed logical unit of work cannot be matched in a merged trace or report. Ensure that both IFCID 3 and 239 are being included and, if MERGE has been specified, that data for all locations is present. If the data is complete and the problem cannot be resolved by specifying a larger region size, contact IBM support.

FPEA4534I COORDINATING PARALLEL TASK FOR LUW INSTANCE <V1> IS NOT REPORTED AS NOT ALL INFORMATION FOR ASSISTING PARALLEL TASKS FROM MEMBER <V2> IS AVAILABLE

Explanation

The number of assisting parallel tasks belonging to the coordinating parallel task does not match the received number of assisting parallel tasks. A thread is only reported if the coordinating parallel task and all corresponding assisting parallel tasks are available in the job input.

- *<V1>* is the LUW instance of the incomplete task.
- *<V2>* is the member name of the missing assisting task.

User response

If you wish that the thread is reported, ensure that all IFCID 3 records are available for the coordinating parallel tasks and the assisting parallel tasks.

FPEA4535I	DATA SECTION <v1>, SECTION</v1>
	NUMBER <i><v2>, <v< i="">3>. HAS</v<></v2></i>
	LENGTH <v4> INSTEAD OF</v4>
	EXPECTED LENGTH <v5>. FIELD</v5>
	VALUES MIGHT BE INVALID.

Explanation

An incompatibility exists between DB2 and OMEGAMON XE for DB2 PE IFC records.

- <V1> is the data section name
- <V2> is the data section number within the IFC
- <*V*3> is the IFC number
- <V4> is the found length of the data section
- *<V5>* is the expected length of the data section as defined in the current DB2 macro.

User response

Upgrade DB2 and OMEGAMON XE for DB2 PE to the latest PTFs. Collect new trace data after upgrading and rerun OMEGAMON XE for DB2 PE.

FPEA4536IINCONSISTENT DATA FOUND FOR
LUW: NETWORK ID <V1>,
LOGICAL UNIT <V2>, INSTANCE
<V3> WITH ACCOUNTING
TIMESTAMP <V4>.IFCID 239
INCLUDES QXPK, QBUF, AND

QTXA SECTIONS ALTHOUGH THE QWACPARR FLAG OF IFCID 3 IS ON. THE FLAG DENOTES ROLLUP, BUT ROLLUP DATA SHOULD NOT CONTAIN THESE SECTIONS.

Explanation

The job input includes inconsistent data. General package data is normally accompanied by the additional package level accounting sections QXPK, QBUF, and QTXA. In case of rollup, only a single package section is expected without the additional sections, and the QWACPARR flag is being set on. At least one record has been found for which these conditions do not match. Use the following parameters to identify the missing task in an Accounting trace:

- <V1> is the LUW network ID of the missing task.
- *<V2>* is the LUW logical unit of the missing task.
- <V3> is the LUW instance of the missing task.
- *<V4>* is the Accounting timestamp of the missing task.

User response

Save the job input and output and contact IBM support.

FPEA4537I	INCONSISTENT DATA FOUND FOR
	LUW: NETWORK ID <i><v1></v1></i> ,
	LOGICAL UNIT <v2>, INSTANCE</v2>
	<v3> WITH ACCOUNTING</v3>
	TIMESTAMP <v4>.IFCID 239</v4>
	DOES NOT INCLUDE ALL QXPK,
	QBUF, AND QTXA SECTIONS
	ALTHOUGH QWACPARR FLAG OF
	IFCID 3 IS OFF. THE FLAG
	DENOTES NO ACTIVE ROLLUP,
	THEREFORE SECTIONS ARE
	MISSING.

Explanation

The job input includes inconsistent data. General package data is normally accompanied by the

additional package level accounting sections QXPK, QBUF, and QTXA. In case of rollup, only a single package section is expected without the additional sections, and the QWACPARR flag is being set on. At least one record has been found for which these conditions do not match. Use the following parameters to identify the missing task in an Accounting trace:

- *<V1>* is the LUW network ID of the missing task.
- *<V2>* is the LUW logical unit of the missing task.
- <V3> is the LUW instance of the missing task.
- <*V*4> is the Accounting timestamp of the missing task.

User response

Save the job input and output and contact IBM support.

FPEA4538I	A RECORD HAS BEEN DROPPED
	FROM FURTHER PROCESSING
	BECAUSE IT CANNOT BE
	ASSIGNED TO A KNOWN IFCID 3
	TYPE. NETWORK ID <v1>,</v1>
	LOGICAL UNIT <v2>, INSTANCE</v2>
	<v3> WITH ACCOUNTING</v3>
	TIMESTAMP <v4>.</v4>

Explanation

An IFCID 3 trace record does not satisfy one of several well defined conditions of DB2. The record cannot be identified. Therefore it is excluded from the requested processes.

- *<V1>* is the LUW network ID of the failing record.
- <*V*2> is the LUW logical unit of the failing record.
- <V3> is the LUW instance of the failing record.
- *<V4>* is the Accounting timestamp of the unknown record.

User response

None.

FPEB - User-Tailored Reporting messages

FPEB000	This command is not recognized	FPEB003	<v1> command not valid in this panel</v1>
Explanation			
The command entered could not be recognized.		Explanation	
		The specified	command is not valid in this panel.
User response	e	• <i><v1></v1></i> is the	command that is not valid.
Enter a valid c	ommand.		

User response

Enter a valid command for this panel.

FPEB010

An error occurred during an ISPF <V1> service in module <V2>

Explanation

An ISPF error has occurred.

- <V1> is the ISPF service name.
- *<V2>* is the internal module.

User response

Exit, then restart the application. If the problem recurs, contact IBM support.

FPEB020 Select a number between 1 and 4

Explanation

None.

User response

Enter 1, 2, 3, or 4.

FPEB021 Valid DPMPARMS data set name must be entered

Explanation

Either the specified DPMPARMS data set does not exist, or the specified name is not valid.

User response

Enter the name of a valid DPMPARMS data set.

FPEB022 No layouts exist to modify

Explanation

There were no layouts available to be modified.

User response

This message only occurs if you have not installed the user-tailored reporting feature correctly.

FPEB023	Select a layout using one of the
	following characters: <v1></v1>

Explanation

Either no selection was made from the list, more than one item was selected from the list, or a character other than / or a country-designated character was used to select a list item.

• <*V1>* is/and the country-designated character.

User response

Select the layout you require from the list by entering / or a country-designated character.

FPEB024 Select one or more items to be modified using one of the following characters: <V1>

Explanation

Either no selection was made from the list, or a character other than / or a country-designated character was used to select a list item.

• <V1> is/and the country-designated character.

User response

Select the item or items you require from the list by entering / or a country-designated character.

FPEB025	Duplicate order column numbers
	entered, so no renumbering has
	occurred

Explanation

The same number was entered in more than one order column.

User response

Change the numbers in the order column.

FPEB026	Block configuration selection must
	be 1 (yes) or 2 (no)

Explanation

You have selected an block configuration that is not valid.

User response

Enter 1 or 2.

```
FPEB027 FILLER length must be between 1
and 132
```

Explanation

The specified FILLER length is not valid.

User response

Enter a FILLER length between 1 and 132.

FPEB028 Internal storage error. Not enough elements of SELECTED_BLK have been allowed for

Too many blocks have been selected for processing.

User response

Select fewer blocks.

FPEB029 Internal storage error. Not enough elements of SELECTED_CAT have been allowed for

Explanation

Too many categories have been selected for processing.

User response

Select fewer categories.

FPEB030 The cursor must be positioned on a selected list entry when using the FILLER command

Explanation

The FILLER was added after the row containing the cursor. This row must be a selected row.

User response

Position the cursor on a selected row before issuing the FILLER command.

FPEB031 No blocks can be modified

Explanation

An internal error occurred.

User response

Select a different layout. If the problem recurs, contact IBM support.

FPEB032No fields for the nominated block
and category can be modified

Explanation

You cannot modify the fields of the nominated block and category.

User response

Select a different block or category.

FPEB033 No table rows for the nominated block and category can be modified

Explanation

You cannot modify the table rows of the nominated block and category.

User response

Select a different block or category.

FPEB034	No table columns for the
	nominated block and category can be modified

Explanation

You cannot modify the table columns of the nominated block and category.

User response

Select a different block or category.

FPEB035	No field qualifiers for the
	nominated block can be modified

Explanation

You cannot modify the field qualifiers of the nominated block and category.

User response

Select a different block.

FPEB036 Changes have been accepted. Press Enter again to continue

Explanation

If you have made any changes, the panel is redisplayed showing the changes.

User response

Press Enter again to continue.

FPEB037 Changes have been accepted. EXIT again to continue

Explanation

If you have made any changes, the panel is redisplayed showing the changes.

User response

Press F3 (Exit) again to continue.

FPEB038 Order must be a number from 1 to 99998. Blank or 99999 to exclude item

None.

User response

Enter a number from 1 to 99 998 to select an item. Blank out or enter 99999 to exclude an item.

FPEB039 Changes for items with a nonnumeric order number have been ignored

Explanation

You have entered a nonnumeric value in the ORDER column of the IRF/UTR panel. The value has been ignored.

User response

Change the value in the ORDER column or press the same key to continue processing.

FPEB040 Layout name must be entered

Explanation

None.

User response

Enter a layout name (1 to 6 characters).

FPEB041 Layout description must be entered

Explanation

None.

User response

Enter a layout description (1 to 32 characters).

FPEB042 Specify if each new record is to start on a new page

Explanation

None.

User response

Enter 1 if each record is to start on a new page, or 2 if not.

FPEB043 The layout has been saved

Explanation

The layout has been saved into the DPMPARMS data set.

User response

None.

FPEB044 The layout has not been saved

Explanation

You have canceled layout changes.

User response

None.

FPEB049 Error stowing the DPMPARMS layout member

Explanation

An error occurred during stowing the DPMPARMS directory entry.

User response

Add more directory blocks to the DPMPARMS data set, and try again.

FPEB070 Tailored layout has been migrated to the current version

Explanation

You have selected a user-tailored layout contained in the DPMPARMS data set that belongs to an earlier release. It was automatically migrated to the installed release.

User response

None.

```
FPEB071 While migrating a tailored layout,
an ISPF <V1> service call failed
with a return code of <V2>
```

Explanation

An ISPF error has occurred.

- *<V1>* is the ISPF service name.
- *<V2>* is the return code from this service.

User response

Exit, then restart the application. If the problem recurs, contact IBM support.

FPEB080	Browse data set dynamic
	allocation has reason code x' <v1>'</v1>

An attempt to dynamically allocate a temporary browse data set failed.

• *<V1>* is the reason code in hexadecimal notation returned by the dynamic allocation service.

User response

See *MVS Messages and Codes* (or the corresponding manual of the MVS version you have installed) for assistance. If the problem recurs, see your system programmer or contact IBM support.

FPEB081 Browse data set could not be opened

Explanation

An attempt to open the temporary browse data set has failed.

User response

Check for system messages detailing the problem. Try again, and if the problem recurs, see your system programmer or contact IBM support.

FPEB082 DPMPARMS data set received LMINIT error - <*V1>*

Explanation

A problem occurred during allocation of the DPMPARMS data set.

• *<V1>* is the ISPF long message returned by the LMINIT service.

User response

Check for system messages detailing the problem. Try again, and if the problem recurs, see your system programmer or contact IBM support.

FPEB083 DPMPARMS data set received LMOPEN error - <V1>

Explanation

A problem occurred while opening the DPMPARMS data set for write access.

• *<V1>* is the ISPF long message returned by the LMOPEN service.

User response

Check for system messages detailing the problem. Try again, and if the problem recurs, see your system programmer or contact IBM support.

FPEB084	Error reading the DPMPARMS
	layout member

Explanation

An attempt to read the DPMPARMS layout member has failed.

User response

Check for system messages detailing the problem. Try again, and if the problem recurs, see your system programmer or contact IBM support.

FPEB085 Error writing the DPMPARMS layout member

Explanation

An attempt to write the layout member to the DPMPARMS data set has failed.

User response

Check for system messages detailing the problem. Try again, and if the problem recurs, see your system programmer or contact IBM support.

FPEB086	DPMPARMS data set dynamic
	allocation has reason code x' <v1>'</v1>

Explanation

An attempt to dynamically allocate the DPMPARMS data set failed.

• *<V1>* is the reason code in hexadecimal notation returned by the dynamic allocation service.

User response

See *MVS Messages and Codes* (or the corresponding manual of the MVS version you have installed) for assistance. If the problem recurs, see your system programmer or contact IBM support.

```
FPEB087 Storage for the user layout could
not be allocated
```

Explanation

An attempt to allocate virtual storage for the user layout to be stored has failed.

User response

Check for system messages detailing the problem. Try again, and if the problem recurs, see your system programmer or contact IBM support.

FPEB088	Storage for the modified layout
	could not be allocated

An attempt to allocate virtual storage for the modified layout to be stored has failed.

User response

Check for system messages detailing the problem. Try again, and if the problem recurs, see your system programmer or contact IBM support.

FPEB089 DPMPARMS data set could not be opened

Explanation

An attempt to open the DPMPARMS data set has failed.

User response

Check for system messages detailing the problem. Try again, and if the problem recurs, see your system programmer or contact IBM support.

FPEB091 ISPF browse failed

Explanation

An ISPF error has occurred attempting to BROWSE the generated layout.

User response

Exit, then restart the application. If the problem recurs, contact IBM support.

FPEB092 UTR layout print service failed

Explanation

An attempt to write to the browse data set has failed.

User response

Check for system messages detailing the problem. Try again, and if the problem recurs, see your system programmer or contact IBM support.

FPEB093 The requested layout could not be loaded

Explanation

An attempt to load a default layout into virtual storage has failed.

User response

Check for system messages detailing the problem. Try again, and if the problem recurs, see your system programmer or contact IBM support.

FPEB094	Browse data set received LMINIT
	error - <v1></v1>

Explanation

A problem occurred during allocation of the temporary browse data set.

• *<V1>* is the ISPF long message returned by the LMINIT service.

User response

Check for system messages detailing the problem. Try again, and if the problem recurs, see your system programmer or contact IBM support.

Explanation

A problem occurred while opening the temporary browse data set.

• *<V1>* is the ISPF long message returned by the LMOPEN service.

User response

Check for system messages detailing the problem. Try again, and if the problem recurs, see your system programmer or contact IBM support.

FPEB096	Default layout does not belong to
	this version of DB2 Performance
	Expert

Explanation

A default layout from an earlier version was detected.

User response

Use one of the default layouts supplied with the current version.

FPEB097 Layout generation has failed, so no sample report has been produced

Explanation

An attempt to generate the layout in virtual storage has failed.

User response

Rerun the job. If the problem recurs, contact IBM support.

FPEB098 User layout does not belong to the current product version

A user layout from an earlier version was detected.

User response

Create a new user default for the current product version.

FPEB099	Some delay can be expected while
	the layout is generated

FPEC - Background Control messages

FPEC0002U	SYSPRINT COULD NOT BE	• <v1> is the VSAM returned in the VSAM returned</v1>
	OPENED	 <v2> is the reason cod</v2>

Explanation

An error occurred when opening SYSPRINT.

User response

See your system programmer for assistance.

FPEC0008U UNABLE TO INITIALIZE LOCATION QUEUE

Explanation

An error occurred during initialization.

User response

Rerun the job. If the problem recurs, contact IBM support.

FPEC0020I **INTERNAL ERROR: UNABLE TO** PRODUCE MESSAGE <V1>. **INTERNAL ERROR CODE </2>**

Explanation

An error occurred when writing an error message.

- <V1> is the number of the message.
- <V2> is the internal error code.

User response

Rerun the job. If the problem recurs, contact IBM support and quote the internal error code.

FPEC0021S THE MESSAGE HANDLER WAS **UNABLE TO WRITE A MESSAGE TO** THE JOB SUMMARY VSAM FILE. VSAM RETURN CODE <V1>, **REASON CODE </2>**

Explanation

An error occurred when writing an error message.

Explanation

The layout is being generated in virtual storage.

User response

None.

- Jrn code.
- de.

User response

See the VSAM documentation.

FPEC0022S	UNABLE TO WRITE HEADINGS TO
	FILE <i><v1></v1></i>

Explanation

An internal exception occurred within DB2 PM.

• <*V1>* is the name of the file.

User response

Rerun the job. If the problem recurs, contact IBM support.

FPEC0023S **UNABLE TO WRITE A MESSAGE TO** FILE <V1>

Explanation

An error occurred when writing a message to an output data set.

• <V1> is the name of the file.

User response

Check for system messages detailing the problem.

Explanation

An error occurred when writing a message to a report.

• *<V1>* is the name of the report.

User response

Check for system messages detailing the problem.

FPEC0600U

MAIN STORAGE ALLOCATION FAILED DURING INITIAL SETUP OF ENVIRONMENT

Explanation

A storage constraint was experienced during execution.

User response

Increase the region size and rerun the job.

FPEC0610W CORRELATION TRANSLATION RECORD <V1>: OFFSET FIELD MUST BE NUMERIC IN THE RANGE OF 0 TO 11

Explanation

<*V1>* indicates the row number in the CORRDATA member of the DPMPARMS data set where the error occurred.

The values in the fields Name Offset and Number Offset indicate the location where the correlation name or the correlation number begins.

To ensure the correct specification of the parameters, you can use the Correlation Translation Data Set editor.

User response

Specify a numeric value in the range of 0 to 11 to indicate the location where the correlation name or the correlation number begins.

FPEC0611W CORRELATION TRANSLATION RECORD <V1>: LENGTH FIELD MUST BE NUMERIC IN THE RANGE OF 1 TO 8

Explanation

<*V1>* indicates the row number in the CORRDATA member of the DPMPARMS data set where the error occurred.

The values in the fields Name Length and Number Length indicate the length of the correlation name or the correlation number. The length of the correlation name or the correlation number must not exceed 8 bytes including the offset.

To ensure the correct specification of the parameters, you can use the Correlation Translation Data Set editor.

User response

Specify a numeric value in the range of 1 to 8 to indicate the length of the correlation name or the correlation number including the offset.

FPEC0612W CORRELATION TRANSLATION RECORD <V1>: LENGTH VALUE REQUIRED

Explanation

<*V1>* indicates the row number in the CORRDATA member of the DPMPARMS data set where the error occurred.

The value for the fields Name Length or Number Length is missing. The length of the correlation name or the correlation number must not exceed 8 bytes including the offset.

To ensure the correct specification of the parameters, you can use the Correlation Translation Data Set editor.

User response

Specify a numeric value in the range of 1 - 8 to indicate the length of the correlation name or the correlation number including the offset value.

FPEC0613W CORRELATION TRANSLATION RECORD <V1>: OFFSET VALUE REQUIRED

Explanation

<*V1>* indicates the row number in the CORRDATA member of the DPMPARMS data set where the error occurred.

The value for the fields Name Offset or Number Offset is missing.

To ensure the correct specification of the parameters, you can use the Correlation Translation Data Set editor.

User response

Specify a numeric value in the range of 1 - 11 to indicate the location where the correlation name or the correlation number begins.

FPEC0614W CORRELATION TRANSLATION RECORD <V1>: SUM OF OFFSET AND LENGTH CANNOT EXCEED 12 BYTES

<*V1>* indicates the row number in the CORRDATA member of the DPMPARMS data set where the error occurred.

The length of the correlation name or the correlation number must not exceed 12 bytes including the offset value.

To ensure the correct specification of the parameters, you can use the Correlation Translation Data Set editor.

User response

Correct the input record. This error would never occur if the correlation translation data set editor had been used.

FPEC0615W CORRELATION TRANSLATION RECORD <V1>: CONNECTION TYPE REQUIRED

Explanation

The specification of the connection type is missing.

<*V1>* indicates the row number in the CORRDATA member of the DPMPARMS data set where the error occurred.

To ensure the correct specification of the parameters, you can use the Correlation Translation Data Set editor.

User response

In the Connection Identifier field, specify the 8-byte connection name that is used by DB2 to identify your environment, for example, CICS, TSO, or IMS.

FPEC0901S SORT HAS ENCOUNTERED AN ERROR DURING EXECUTION THAT DID NOT ALLOW IT TO COMPLETE SUCCESSFULLY

Explanation

None.

User response

Check the SYSOUT file for SORT error messages. See the appropriate Sort documentation for further information. Correct the input and rerun the job.

FPEC0902I SORT HAS ISSUED AT LEAST ONE INFORMATIONAL MESSAGE DURING PROCESSING. CHECK SYOUT FOR DETAILS

Explanation

Sort issued one or more informational or warning messages during processing because one or more single input records were incomplete or not valid. The affected records were discarded by the sort and processing continued. All other records were processed successfully.

User response

Look at the SYSOUT to see any messages issued by Sort.

One or two incomplete records in several thousand should not make a noticeable difference to any report produced. If too many records were discarded, input data could be incomplete.

FPEC0903I INPUT DATA SET APPEARS TO BE TERSED

Explanation

The data read from the input data set shows characteristics of being compressed with TERSE.

User response

If you are sure that the data set specified in the INPUTDD statement is not compressed, ignore this message. Otherwise, uncompress the data set and try again.

```
FPEC0904W STORAGE ALLOCATION FAILED.
NO SMF DECOMPRESSION
POSSIBLE.
```

Explanation

The batch reporting utility identified a DB2 SMF trace record that is compressed. The allocation of storage to prepare the decompression fails because of insufficient storage.

User response

DB2 allows compression of SMF trace records, which are decompressed by the batch reporting utility. In this case a corrupted SMF record caused a failure in the storage allocation. If the problem persists, contact your DB2 administrator.

FPEC0905W COMPRESSED RECORD HAS AN INVALID LENGTH. NO SMF DECOMPRESSION POSSIBLE.

An SMF record has a maximum length of 32 KB. The batch reporter identified a record that exceeds this length. The record is invalid.

User response

Contact your DB2 administator.

FPEC0906W CSRCESRV QUERY FAILS WITH RC=<V1>. NO DECOMPRESSION POSSIBLE.

Explanation

The batch reporting utility identified a DB2 SMF trace record that is compressed. For the decompression the z/OS compression utility CSRCESRV is used. In this case the QUERY service failed.

User response

Check the IBM documentation that describes CSRCESRV SERVICE=QUERY. The return code gives an explanation why the QUERY failed.

FPEC0908W CSRCESRV EXPAND FAILS WITH RC=<V1>. NO DECOMPRESSION POSSIBLE.

Explanation

The batch reporting utility identified a DB2 SMF trace record that is compressed. For the decompression the z/OS compression utility CSRCESRV is used. In this case the EXPAND service failed.

User response

Check the IBM documentation that describes CSRCESRV SERVICE=EXPAND. The return code gives an explanation why the EXPAND failed.

FPEC0909I NUMBER OF DECOMPRESSED SMF RECORDS: <V1>

Explanation

The batch reporting utility provides the number of decompressed SMF records.

User response

None.

FPEC0910E NO REPORTS HAVE BEEN PRODUCED DUE TO PREVIOUS ERRORS

Explanation

None.

User response

Correct the input and rerun the job.

FPEC0999I EXECUTION COMPLETE. RETURN CODE <V1>

Explanation

Performance Expert execution completed.

• *<V1>* is the return code.

User response

For return codes other than 0, evaluate the preceding messages for possible problem reasons.

FPEC1002SOPEN FAILED FOR RESERVEDDDNAME V1>

Explanation

The specified ddname is reserved and cannot be used in its current context.

• *<V1>* is the ddname in error.

User response

Correct the JCL and rerun the job.

FPEC1003S OPEN FAILED FOR DDNAME <V1>, DDNAME IN USE

Explanation

A ddname is specified twice (or more) with conflicting purposes.

• *<V1>* is the ddname for which the error occurred.

User response

Correct the JCL and rerun the job.

```
FPEC1004E REQUIRED DDNAME <V1>
MISSING
```

Explanation

A required ddname was not in the JCL for the job.

• *<V1>* is the missing ddname.

User response

Correct the input and rerun the job.

FPEC1005S OPEN FAILED FOR DDNAME <//1>

An error occurred when opening a data set. The data set exists, but cannot be opened.

• <V1> is the ddname.

User response

Check for system messages detailing the problem.

FPEC1006E UNABLE TO DYNAMICALLY ALLOCATE DDNAME <V1>. RETURN CODE <V2>, REASON CODE <V3>

Explanation

The listed ddname cannot be allocated dynamically.

- <V1> is the ddname to be allocated.
- *<V2>* is the return code from DYNALLOC.
- <V3> is the reason code returned from DYNALLOC.

User response

See *MVS Messages and Codes* (or the corresponding manual of the MVS version you have installed) for an explanation of the return code and reason code.

FPEC1007S	UNABLE TO READ FROM SYSIN
	DATA SET

Explanation

An error occurred while attempting to read from the SYSIN data set.

User response

Check for accompanying messages to correct the error.

FPEC1008S UNABLE TO REALLOCATE SYSIN FOR DB2 LOAD

Explanation

An attempt was made to reallocate SYSIN DD. While the first step (free SYSIN) was successful, the second step (dynamically allocate SYSIN) returned an error.

User response

See your system programmer for assistance.

FPEC1009S UNABLE TO ALLOCATE SYSPRINT FOR DB2 LOAD

Explanation

An error occurred when allocating SYSPRINT.

User response

See your system programmer for assistance.

FPEC1400E ERROR LOADING LOCDATA MEMBER DETAILS

Explanation

An internal error occurred while loading the timezone details from the LOCDATA member of the DPMPARMS data set.

User response

Rerun the job. If the problem recurs, contact IBM support.

FPEC1401E ERROR LOADING MAINPACK MEMBER DETAILS

Explanation

An internal error occurred while loading the mainpack details from the MAINPACK member of the DPMPARMS data set.

User response

Rerun the job. If the problem recurs, contact IBM support.

FPEC1700S VSAM <V1> FUNCTION FAILED ON DDNAME <V2>. VSAM RETURN CODE <V3>, REASON CODE <V4>

Explanation

A VSAM function failed.

- <V1> is the name of the VSAM function that failed.
- *<V2>* is the ddname for which the function failed.
- <V3> is the VSAM return code.
- <V4> is the VSAM reason code.

User response

See the appropriate VSAM documentation.

FPEC1990IAPPLICATION CANCELED DUE TO
ERRORS LISTED ABOVE

Explanation

Errors occurred during processing.

User response

Examine other messages to determine the cause of the error.

FPEC1997I SYNTAX CHECK OF COMMAND STREAM COMPLETE. ASSOCIATED PROCESSING HAS NOT BEEN SCHEDULED AS NO EXEC COMMAND HAD BEEN SPECIFIED

Explanation

The syntax of the command stream was checked, but no additional processing was performed, because there was no EXEC command.

User response

None.

FPEC1998I SYNTAX CHECK OF COMMAND STREAM COMPLETE. ASSOCIATED PROCESSING HAS NOT BEEN SCHEDULED DUE TO ERRORS DETAILED ABOVE

Explanation

The syntax of the command stream was checked, but no additional processing was performed because of errors in system initialization.

User response

See the error messages listed.

FPEC1999I SYSTEM INITIALIZATION COMPLETE. RETURN CODE

Explanation

System initialization is completed.

• *<V1>* is the return code from the system initialization component.

User response

If the return code is zero, no action is required. If the return code is not zero, check other messages to determine the cause of the error.

FPEC2001I	COMMAND INPUT FROM DDNAME
	<v1></v1>

Explanation

The application is reading command input from the specified ddname.

• <V1> is the ddname.

User response

None.

FPEC2004E </1> VALUE INVALID, VALID RANGE IS </2> TO </3>

Explanation

The input value is outside the permissible range.

- <V1> is the input value.
- *<V2>* is the lower limit of the valid range.
- *<V3>* is the upper limit of the valid range.

User response

Correct the input and rerun the job.

FPEC2005E	<v1> IS AN UNRECOGNIZABLE</v1>
	REPORTING IDENTIFIER
	KEYWORD. INPUT IGNORED
	FROM <v1> TO NEXT COMMAND,</v1>
	SUBCOMMAND, OR OPTION
	KEYWORD

Explanation

An identifier keyword cannot be recognized. Input was ignored between the error and the next valid command, subcommand, or option.

• *<V1>* is the unrecognizable keyword.

User response

Correct the input and rerun the job.

FPEC2006E	INSTALLATION IS INCOMPLETE
-----------	----------------------------

Explanation

The licence FMID for OMEGAMON XE for DB2 PE or OMEGAMON XE for DB2 PM is not correctly installed.

User response

If errors occurred during installation, correct them and try to use the product again.

If OMEGAMON XE for DB2 PE or OMEGAMON XE for DB2 PM installed without errors, and you followed the recommended installation and customization procedures, and the problem persists, contact IBM support.

FPEC2009E <V1> PARAMETER MUST BE ALPHANUMERIC

Explanation

The parameter can only contain the characters in the range A to Z, and 0 to 9.

• *<V1>* is the keyword in error.

User response

Correct the input and rerun the job.

FPEC2010E <V1> HAS ALREADY BEEN SPECIFIED

Explanation

A command was specified more than once in the same command stream.

• <*V1>* is the command that was specified more than once.

User response

Remove the occurrences of <V1> except for one.

FPEC2011E <V1> IS AN UNRECOGNIZABLE TOP PARAMETER KEYWORD. INPUT IGNORED FROM <V1> TO NEXT COMMAND, SUBCOMMAND, OR OPTION KEYWORD

Explanation

A TOP parameter keyword cannot be recognized. Input was ignored between the error and the next valid command, subcommand, or option.

• *<V1>* is the unrecognizable keyword.

User response

Correct the input and rerun the job.

FPEC2012E<V1> VALUE <V2> INVALID. VALID
RANGE <V3> TO <V4>

Explanation

The supplied value of the OMEGAMON XE for DB2 PE identifier is not valid.

- <V1> is the OMEGAMON XE for DB2 PE identifier.
- <V2> is the value supplied.
- *<V3>* is the lower limit of the valid range.
- *<V4>* is the upper limit of the valid range.

User response

Correct the input and rerun the job.

FPEC2013E </V1> VALUE </2> IS NOT NUMERIC

Explanation

The value supplied in the INCLUDE/EXCLUDE or GROUP/LIST specification for the OMEGAMON XE for DB2 PE identifier shown must be numeric.

- *<V1>* is the identifier.
- <V2> is the value supplied.

User response

Correct the INCLUDE/EXCLUDE or GROUP/LIST specification and rerun the job.

FPEC2014E<V1> PARAMETER <V2> IS AN
INVALID DDNAME

Explanation

The parameter supplied is not a valid ddname.

- <V1> is the option.
- *<V2>* is the value supplied.

User response

Correct the input and rerun the job.

```
FPEC2101ERIGHT PARENTHESIS INSERTEDTO COMPLETE V1> COMMAND
```

Explanation

A closing parenthesis is missing from the end of a command.

• *<V1>* is the command with the missing parenthesis.

User response

Correct the input and rerun the job.

FPEC2102E GROUP/LIST NAME MUST BE ALPHANUMERIC

Explanation

The GROUP/LIST supplied contains characters other than A-Z or 0-9.

User response

Correct the specification and rerun the job.

FPEC2104E UNEXPECTED END OF FILE ENCOUNTERED IN <V1> COMMAND

Explanation

The end of the command data set was encountered before the end of the command stream. This error is most commonly caused by a missing closing parenthesis at the end of the command stream.

• *<V1>* is the command where end of file was encountered.

User response

Correct the input and rerun the job.

FPEC2105E INVALID INPUT ENCOUNTERED IN <V1> COMMAND. INPUT IGNORED FROM <V2> TO NEXT COMMAND, SUBCOMMAND, OR OPTION KEYWORD

Explanation

A not valid command was encountered. The input between the error and the next valid command was ignored.

- *<V1>* is the command where the incorrect input was encountered.
- <*V*2> is the incorrect input.

User response

Correct the input and rerun the job.

FPEC2106E <V1> IS AN UNRECOGNIZABLE COMMAND KEYWORD. INPUT IGNORED FROM <V1> TO NEXT COMMAND, SUBCOMMAND, OR OPTION KEYWORD

Explanation

An unrecognizable command was encountered. Input was ignored between the error and the next recognizable command.

• *<V1>* is the text of the unrecognizable command.

User response

Correct the input and rerun the job.

FPEC2107E </1>MUST PRECEDE ALL OTHER COMMANDS

Explanation

• *<V1>* is the CASE command, which must be specified before any other command.

User response

Specify the CASE command first.

FPEC2114W	DISTRIBUTE COMMAND
	KEYWORD IS NO LONGER
	SUPPORTED. INPUT IGNORED
	FROM DISTRIBUTE TO NEXT
	COMMAND, SUBCOMMAND, OR
	OPTION KEYWORD.

Explanation:

The DISTRIBUTE command is no longer used.

User response

None.

FPEC2115W SPREADSHEETDD OPTION KEYWORD IS NO LONGER SUPPORTED. INPUT IGNORED FROM SPREADSHEETDD TO NEXT COMMAND, SUBCOMMAND, OR OPTION KEYWORD.

Explanation:

The SPREADSHEETDD FILE subcommand option keyword is no longer used for STATISTICS.

User response:

Use the Spreadsheet input data generator functionality instead.

```
FPEC2151E RIGHT PARENTHESIS EXPECTED
TO CLOSE <V1> SPECIFICATION.
<V2> ENCOUNTERED
```

Explanation

A closing parenthesis is missing from the end of an INCLUDE/EXCLUDE or GROUP/LIST specification.

- *<V1>* is INCLUDE, EXCLUDE, GROUP, or LIST.
- *<V2>* is the string encountered where the right parenthesis was expected.

User response

Correct the specification.

FPEC2152E </V1> INVALID FOR GROUP

Explanation

A GROUP specification cannot be made for the identifier shown.

• *<V1>* is the identifier supplied.

User response

Remove the GROUP specification.

FPEC2153E <V1> IS INVALID FOR AN <V2> SPECIFICATION FOR THIS COMMAND/FUNCTION COMBINATION

Explanation

The identifier shown is not valid for an INCLUDE/ EXCLUDE specification for the command and function associated.

• *<V1>* is the identifier supplied.

• <*V2>* is INCLUDE or EXCLUDE.

User response

Remove the specification.

FPEC2154E <V1> IS AN INVALID VALUE FOR THREADTYPE

Explanation

The value supplied for THREADTYPE in an INCLUDE/ EXCLUDE or GROUP/LIST specification is incorrect.

• *<V1>* is the incorrect value that was supplied.

User response

See the *Report Command Reference* for a list of valid values for THREADTYPE. Correct the specification and rerun the job.

FPEC2155E INCLUDE/EXCLUDE ALREADY SPECIFIED FOR *<V1>*

Explanation

An INCLUDE or EXCLUDE specification has already been made for the identifier shown within the same command and function.

• *<V1>* is the identifier supplied.

User response

Remove the duplicate INCLUDE or EXCLUDE specification.

FPEC2156E <V1> IS AN INVALID VALUE FOR REQUESTTYPE

Explanation

The value supplied for REQUESTTYPE in an INCLUDE/ EXCLUDE or GROUP/LIST specification is not valid.

• <V1> is the incorrect value that was supplied.

User response

See the *Report Command Reference* for a list of valid values for REQUESTTYPE. Correct the specification and rerun the job.

FPEC2157EVALUE <V1> SUPPLIED FOR <V2>
IS TOO LONG

Explanation

The value supplied for the identifier shown in an INCLUDE/EXCLUDE or GROUP/LIST specification is too long.

- *<V1>* is the value the length of which is too long.
- <V2> is the identifier supplied.

User response

See the *Report Command Reference* for the maximum permitted length for a value of this identifier.

FPEC2158EGENERIC VALUES FOR <V1> ARE
NOT PERMITTED

Explanation

Generic values are not permitted for the identifier shown, because they have no meaning.

• <V1> is the identifier supplied.

User response

Remove the generic value.

FPEC2159E <V1> IS AN INVALID VALUE FOR RESOURCETYPE

Explanation

The value supplied for RESOURCETYPE in an INCLUDE/EXCLUDE or GROUP/LIST specification is not valid.

• *<V1>* is the incorrect value that was supplied.

User response

See the *Report Command Reference* for a list of valid values for RESOURCETYPE. Correct the specification and rerun the job.

FPEC2160E <V1> IS AN INVALID VALUE FOR TYPE

Explanation

An INCLUDE/EXCLUDE or GROUP/LIST specification was made with an unknown type.

• *<V1>* is the unknown type.

User response

See the *Report Command Reference* for a list of valid types. Correct the specification and rerun the job.

FPEC2163ETHE USE OF > OR < IN <V1>VALUES IS INVALID

Explanation

The use of > or < for the indicated identifier is not valid.

• *<V1>* is the identifier that was supplied.

Correct the specification and rerun the job.

FPEC2164E THE * IN A RANGE SPECIFICATION MUST BE THE LAST CHARACTER SPECIFIED

Explanation

A generic value has been supplied for a range in an INCLUDE/EXCLUDE or GROUP/LIST specification. This generic value specifies multiple ranges, not a single range.

User response

Ensure that any generic value supplied for either a range from or a range to only has an asterisk (*) as the last character in the 'range from' or 'range to' value. This ensures that the range specification only defines a single range.

FPEC2165E VALUE </1> VALUE SUPPLIED FOR A HEX VALUE IS THE WRONG LENGTH OR CONTAINS CHARACTERS OTHER THAN 0-9 OR A-F

Explanation

An identifier, the values of which should be supplied in an INCLUDE/EXCLUDE or GROUP/LIST specification as hexadecimal, has been supplied a value that is either too long or has characters other than 0-9 or A-F.

• <V1> is the invalid hexadecimal value supplied.

User response

Correct the input and rerun the job.

FPEC2166E RANGE IS NOT PERMITTED FOR IDENTIFIER <V1>

Explanation

A range specification for the shown identifier is not possible. $\langle V1 \rangle$ is the supplied include/exclude identifier.

User response

Change the range specification to an enumeration of values or use the asterisk to match multiple values.

FPEC2167ERANGE OPERATOR <V1> IS NOT
VALID FOR IDENTIFIER <V2>

Explanation

The numeric range operators 'GT', 'GE', 'LT', and 'LE' are not valid for the specified OMEGAMON XE for DB2

PE identifier. *<V1>* is the specified include/exclude identifier.

User response

Change the specification. Use operator 'R' instead to specify a range of values.

FPEC2201E RIGHT PARENTHESIS INSERTED TO COMPLETE <V1> SUBCOMMAND

Explanation

A closing parenthesis was missing in a subcommand.

 <V1> is the subcommand where the parenthesis was missing.

User response

Correct the input.

FPEC2202ETHE </1> SUBCOMMAND HAS
ALREADY BEEN SPECIFIED </2>
TIMES FOR THIS COMMAND, THE
SPECIFICATION IS IGNORED

Explanation

There are more than the maximum number of occurrences of a subcommand.

- *<V1>* is the subcommand in error.
- *<V2>* is the maximum number of occurrences.

User response

Correct the input and rerun the job.

FPEC2203E	<v1> SUBCOMMAND IS INVALID</v1>
	FOR <v2>. INPUT IGNORED FROM</v2>
	< <i>V1></i> TO NEXT COMMAND,
	SUBCOMMAND, OR OPTION
	KEYWORD

Explanation

The subcommand is not available with the command. For example, the REDUCE subcommand is not available with the RECTRACE command. Input was ignored between the error and the next valid command or subcommand.

- *<V1>* is the subcommand.
- <*V*2> is the command.

User response

Correct the input and rerun the job.

FPEC2204E UNEXPECTED END OF FILE ENCOUNTERED IN <V1> SUBCOMMAND

Explanation

The end of the input file was encountered before the end of the command stream. This error is most commonly caused by a missing closing parenthesis at the end of the command stream.

• *<V1>* is the subcommand where end of file was encountered.

User response

Correct the input and rerun the job.

FPEC2205EINVALID INPUT ENCOUNTERED IN
<V1> SUBCOMMAND. INPUT
IGNORED FROM <V2> TO NEXT
COMMAND, SUBCOMMAND, OR
OPTION KEYWORD

Explanation

A subcommand contains invalid input.

- *<V1>* is the subcommand that contains the error.
- *<V2>* is the invalid input.

User response

Correct the input and rerun the job.

FPEC2206E <V1> IS AN UNRECOGNIZABLE SUBCOMMAND KEYWORD. INPUT IGNORED FROM <V1> TO NEXT COMMAND, SUBCOMMAND, OR OPTION KEYWORD

Explanation

An unrecognizable keyword was encountered. Input was ignored between the error and the next valid command or subcommand.

• *<V1>* is the text of the unrecognizable subcommand keyword.

User response

Correct the input and rerun the job.

FPEC2301I RIGHT PARENTHESIS INSERTED TO COMPLETE <*V1>* OPTION

Explanation

A closing parenthesis is missing.

• <*V1>* is the option where the parenthesis is missing.

User response

Correct the input.

FPEC2302E </V1> OPTION ALREADY SPECIFIED FOR THIS SUBCOMMAND

Explanation

A subcommand option occurred more than once.

• *<V1>* is the repeated option.

User response

Correct the input and rerun the job.

FPEC2303E	<v1> OPTION IS INVALID FOR</v1>
	<v2> <v3>. INPUT IGNORED</v3></v2>
	FROM <v1> TO NEXT COMMAND,</v1>
	SUBCOMMAND, OR OPTION
	KEYWORD

Explanation

You cannot use the subcommand option in its current context. For example, you cannot use ORDER subcommand option with the STATISTICS command and its REPORT subcommand.

- *<V1>* is the subcommand option.
- <V2> is the command.
- *<V3>* is the subcommand.

User response

Correct the input and rerun the job.

FPEC2304E UNEXPECTED END OF FILE ENCOUNTERED IN </1>

Explanation

The end of the input file was encountered before the end of the command stream. This error is most commonly caused by a missing closing parenthesis at the end of the command stream.

• *<V1>* is the option where end of file was encountered.

User response

Correct the input and rerun the job.

FPEC2305EINVALID INPUT ENCOUNTERED IN
<V1> OPTION. INPUT IGNORED
FROM <V2> TO NEXT COMMAND,
SUBCOMMAND, OR OPTION
KEYWORD

The syntax of an option is incorrect.

- *<V1>* is the name of the option.
- *<V2>* is the invalid input.

User response

Correct the input and rerun the job.

FPEC2306E<V1> IS AN UNRECOGNIZABLE
OPTION KEYWORD. INPUT
IGNORED FROM <V1> TO NEXT
COMMAND, SUBCOMMAND, OR
OPTION KEYWORD

Explanation

An unrecognizable option keyword was encountered. Input was ignored between the unrecognizable input and the next valid command, subcommand, or option.

• *<V1>* is the unrecognizable keyword.

User response

Correct the input and rerun the job.

FPEC2307E <V1> IS AN INVALID <V2> PARAMETER

Explanation

A keyword cannot be used in its current context. For example, DETAIL is not valid with RECTRACE(TRACE(LEVEL)).

- *<V1>* is the invalid keyword.
- <*V*2> is the option that contains the invalid keyword.

User response

Correct the input and rerun the job.

FPEC2308E <V1> MAXIMUM SPECIFICATION EXCEEDED, EXTRA PARAMETERS IGNORED

Explanation

There are more values for an option than allowed. For example, you can only specify three values for REPORT(ORDER). The first three values are accepted, and any subsequent values are ignored.

• *<V1>* is the option containing a not valid number of values.

User response

Correct the input and rerun the job.

FPEC2309E<V1> IS AN UNRECOGNIZABLE
LEVEL KEYWORD. INPUT
IGNORED FROM <V1> TO NEXT
COMMAND, SUBCOMMAND, OR
OPTION KEYWORD

Explanation

An unrecognizable keyword was encountered in the LEVEL option of a REPORT or TRACE subcommand. Input between the error and the next valid command, subcommand, or option was ignored.

• *<V1>* is the unrecognizable keyword.

User response

Correct the input and rerun the job.

 FPEC2310E
 DUPLICATE INPUT ENCOUNTERED

 IN <V1> OPTION. INPUT IGNORED

 FROM <V2> TO NEXT COMMAND,

 SUBCOMMAND, OR OPTION

 KEYWORD

Explanation

A duplicate option was specified, which is not allowed. Input is ignored between the error and the next command, subcommand, or option. Note that AUTHID and PRIMAUTH are treated as the same option. So are PACKAGE and PROGRAM. If both options are specified, they are duplicate.

- *<V1>* is the name of the option.
- *<V2>* is the duplicate input.

User response

Correct the input and rerun the job.

FPEC2311E INVALID DATE SPECIFIED IN <V1> OPTION

Explanation

The specified date is not valid. The date can be in the format *mm/dd/yy* where *mm* is an integer in the range 1 to 12, *dd* is an integer in the range 1 to 31 and valid for the month and year, and *yy* is an integer in the range 01 to 99. However, depending on the DATEFORMAT parameter, the date can also be specified in a different format.

• *<V1>* is the option that contains the invalid date.

User response

Correct the input and rerun the job.

FPEC2312EINVALID TIME SPECIFIED IN <V1>FPEC2316IOPTIONOPTION

Explanation

The specified time is not valid. The time must be in the format *hh:mm:ss.th* where *hh* is an integer in the range 0 to 23, *mm* and *ss* are integers in the range 0 to 59, and *th* is an integer in the range 0 to 99. Trailing zeros can be omitted.

• *<V1>* is the option that contains the invalid time.

User response

Correct the input and rerun the job.

FPEC2313E<V1> IS AN UNRECOGNIZABLETYPE KEYWORD. INPUT IGNOREDFROM <V1> TO NEXT COMMAND,SUBCOMMAND, OR OPTIONKEYWORD

Explanation

The keyword specified for TYPE cannot be recognized.

• <V1> is the unrecognized keyword.

User response

Correct the input and rerun the job.

FPEC2314I REQUESTTYPE IS TRANSLATED INTO THE APPROPRIATE TYPE

Explanation

The OMEGAMON XE for DB2 PE identifier REQUESTTYPE is no longer used and is therefore replaced by its equivalent TYPE.

User response

You might want to change the keyword REQUESTTYPE to TYPE and the type to its equivalent, for example, CLAIM to CLAIMREQ.

FPEC2315E INCLUDE/EXCLUDE(TYPE) ON TRACE LEVELS OTHER THAN DETAIL IS NOT VALID

Explanation

The INCLUDE/EXCLUDE(TYPE) parameter in a command specification is not valid for a TRACE LEVEL other than DETAIL.

User response

Change the TRACE LEVEL to DETAIL or remove the INCLUDE/EXCLUDE(TYPE) parameter.

DUE TO THE EXCLUDE SPECIFICATION ON TYPE THE INCLUDE(REQUESTTYPE) CANNOT BE TRANSLATED. THE EXCLUDE(REQUESTTYPE) IS IGNORED

Explanation

Both EXCLUDE(TYPE) and INCLUDE(REQUESTTYPE) were specified in a LOCKING TRACE command. The EXCLUDE(TYPE) is executed and INCLUDE(REQUESTTYPE) is ignored.

User response

Correct the specification.

FPEC2317INOT ALL TYPES ARE APPLICABLETO THE V1> SUBCOMMAND

Explanation

The LOCKING command with subcommand $\langle V1 \rangle$ and subcommand option INCLUDE or EXCLUDE is used, however, for the OMEGAMON XE for DB2 PE identifier TYPE (used with INCLUDE or EXCLUDE) an event type is specified that is not applicable with the $\langle V1 \rangle$ subcommand.

• *<V1>* is the subcommand used with the LOCKING command.

User response

See the *Report Command Reference* for an explanation of OMEGAMON XE for DB2 PE identifiers and identifiers used with the INCLUDE or EXCLUDE subcommand option.

FPEC2318E TYPE IS NOT VALID FOR INCLUDE OR EXCLUDE WITHIN A LOCKING REPORT

Explanation

INCLUDE/EXCLUDE(TYPE) was specified within a LOCKING REPORT command. This is not valid.

User response

FPEC2319I REQUESTTYPE IS NO LONGER SUPPORTED FOR INCLUDE OR EXCLUDE WITHIN A LOCKING REPORT. REQUESTTYPE OPTION FOR INCLUDE/EXCLUDE IS IGNORED

INCLUDE/EXCLUDE(REQUESTTYPE) was specified within a LOCKING REPORT command. This is no longer supported. The specification is ignored.

User response

None. However, you may wish to remove the INCLUDE/EXCLUDE specification for this command.

FPEC2322I INCLUDE/ EXCLUDE(REQUESTTYPE) ON TRACE LEVELS OTHER THAN DETAIL IS IGNORED

Explanation

INCLUDE/EXCLUDE(REQUESTTYPE) was specified within a LOCKING TRACE command. This is no longer supported. The specification is ignored.

User response

None. However, you may wish to remove the INCLUDE/EXCLUDE specification for this command or change LEVEL to DETAIL.

FPEC2323I </V1> IS AN AMBIGUOUS ABBREVIATION IN THIS CONTEXT. </V2> IS ASSUMED

Explanation

The abbreviated option or parameter $\langle V1 \rangle$ is specified in SYSIN. However, $\langle V1 \rangle$ is too short to be unambiguous and can match more than one possible option or parameter. $\langle V2 \rangle$ is assumed for further processing.

User response

If the assumed option or parameter is not correct, specify a longer abbreviation or the full name.

FPEC2341E DDNAME <V1> EXCEEDS 8 CHARACTERS

Explanation

The value specified for a ddname option contains more than eight characters.

• <V1> is the ddname.

User response

Correct the input and rerun the job.

FPEC2342E LAYOUT <V1> EXCEEDS 8 CHARACTERS

Explanation

The value specified for the LAYOUT option contains more than eight characters.

• *<V1>* is the LAYOUT.

User response

Correct the input and rerun the job.

```
FPEC2343E GROUP/LIST NAME <V1>
EXCEEDS 8 CHARACTERS
```

Explanation

The value specified for the GROUP/LIST name contains more than eight characters.

• <V1> is the LAYOUT.

User response

Correct the input and rerun the job.

Explanation

The value specified for LEVEL cannot be used in the current context. For example, RECTRACE(LEVEL(DETAIL)) is not valid.

User response

Correct the input and rerun the job.

FPEC2371E INVALID TYPE PARMS FOR REQUESTED FUNCTION

Explanation

The value specified for TYPE cannot be used in the current context. For example, TRANSIT(REPORT(TYPE(AUTHFAIL))) is not valid.

User response

Correct the input and rerun the job.

FPEC2401E INCLUDE/EXCLUDE FOR <V1> INVALID. INPUT IGNORED FROM <V1> TO NEXT COMMAND, SUBCOMMAND, OR OPTION KEYWORD

Explanation

A keyword or value specified in INCLUDE/EXCLUDE cannot be used in the specified context. For example, you cannot use INCLUDE/EXCLUDE(IFCID) with the ACCOUNTING command. Input is ignored between the invalid keyword and the next valid command, subcommand, or option.

• <V1> is the keyword that cannot be used with INCLUDE/EXCLUDE.

User response

Correct the input and rerun the job.

FPEC2402E LOCATION IS NOT PERMITTED FOR GROUP. INPUT IGNORED FROM LOCATION TO NEXT COMMAND, SUBCOMMAND, OR OPTION KEYWORD

Explanation

You cannot use the LOCATION identifier with the GROUP command.

User response

Correct the input and rerun the job.

FPEC2403E GROUP COMMANDS CANNOT CONTAIN REFERENCES TO OTHER GROUP DEFINITIONS. INPUT IGNORED FROM G TO NEXT COMMAND, SUBCOMMAND, OR OPTION KEYWORD

Explanation

A group cannot contain a group.

User response

Correct the input and rerun the job.

FPEC2404E REQLOC IS NOT PERMITTED FOR GROUP. INPUT IGNORED FROM REQLOC TO NEXT COMMAND, SUBCOMMAND, OR OPTION KEYWORD

Explanation

You cannot use the REQLOC identifier with the GROUP command.

User response

Correct the input and rerun the job.

FPEC2405E

<V1> SPECIFICATION HAS NO ASSOCIATED VALUES. SPECIFICATION REJECTED

Explanation

No values were supplied for the GROUP or LIST specification.

• *<V1>* is GROUP or LIST.

User response

Correct the input and rerun the job.

FPEC2501EINVALID TIMEZONE PARAMETER

Explanation

The value specified for TIMEZONE is not valid. Specify the time adjustment in the form *+hh:mm* or *-hh:mm*, where *hh* is an integer in the range 0 to 23, and *mm* is an integer in the range 0 to 59. Trailing zeros can be omitted.

User response

Correct the input and rerun the job.

FPEC2502EINVALID PAGESIZE PARAMETER

Explanation

The value specified for PAGESIZE is not valid. Specify an integer in the range 50 to 999.

User response

Correct the input and rerun the job.

FPEC2503E </V1> OPTION ALREADY SPECIFIED FOR GLOBAL

Explanation

An option keyword was specified twice in the GLOBAL command.

• *<V1>* is the keyword that was specified twice.

Note that GLOBAL(DB2ID(XXXX)) is interpreted as GLOBAL(INCLUDE(DB2ID(XXXX))).

User response

Correct the input and rerun the job.

FPEC2504I RECHOLD OPTION IS OBSOLETE AND IS IGNORED

Explanation

None.

User response

None.

FPEC2505E <V1> IS AN INVALID DB2ID

Explanation

The value specified for DB2ID is not valid.

• *<V1>* is the invalid value.

User response

Correct the input and rerun the job.

FPEC2506E <V1> IS AN INVALID LOCATION

Explanation

The value specified for LOCATION is not valid.

• *<V1>* is the invalid value.

User response

Correct the input and rerun the job.

FPEC2508ENO TIMEZONE PARAMETERSAVAILABLE FOR <V1>

Explanation

A location has been specified with the TIMEZONE option that is not listed in the LOCDATA member of DPMPARMS.

• *<V1>* is the invalid location.

User response

Specify a valid location with TIMEZONE, or add the specified location to LOCDATA.

FPEC2509E </V1> IS AN UNRECOGNIZED PRESORTED KEYWORD. INPUT IGNORED FROM </1> TO NEXT COMMAND KEYWORD

Explanation

An invalid parameter was supplied with PRESORTED option.

• *<V1>* is the invalid keyword.

User response

Specify a valid keyword with PRESORTED option.

FPEC2510I GLOBAL LOCATION/DB2ID OPTION NO LONGER SUPPORTED. MAKE AN APPROPRIATE GLOBAL INCLUDE SPECIFICATION. SPECIFICATION IGNORED

Explanation

The GLOBAL LOCATION and GLOBAL DB2ID options are not supported in this version.

User response

Correct the input.

FPEC2511E	<v1> IS AN UNRECOGNIZED</v1>
	SPANINC KEYWORD. INPUT
	IGNORED FROM <v1> TO NEXT</v1>
	COMMAND KEYWORD

Explanation

An invalid keyword was supplied with the SPANINC subcommand. *<V1>* is the invalid keyword.

User response

Specify a valid keyword with SPANINC subcommand.

FPEC2513IOPTION DSETSTAT IS NO LONGER
SUPPORTED FOR STATISTICS
<V1> SUBCOMMAND IN
CONJUNCTION WITH OPTION
INTERVAL(X), X > 0. OPTION
DSETSTAT IS IGNORED.

Explanation

Statistics interval processing with intervals > 0 can only be applied to IFCIDs 1, 2, 225 and 369 that are externalized by DB2 every minute. IFCID 199 externalization is controlled by system parameter STATIME and may range from 1 to 60 minutes. *<V1>* is the REPORT or SAVE command.

User response

Remove the DSETSTAT option from the subcommand.

FPEC2555E LEVEL OPTION HAS BEEN SPECIFIED WITH LAYOUT, SORTBY, SUMMARIZEBY, OR WORKLOAD. POTENTIALLY AMBIGUOUS SPECIFICATION REJECTED

Explanation

The old LEVEL option is internally translated into LAYOUT, SORTBY, SUMMARIZEBY, or WORKLOAD specifications as appropriate. If LEVEL is supplied with any of these options, the specification is rejected.

User response

Correct the specification and rerun the job.

FPEC2602E R

RANGE TO VALUE IS GREATER THAN RANGE FROM VALUE

Explanation

A range specified in INCLUDE or EXCLUDE is not valid.

User response

Correct the input and rerun the job.

FPEC2603E GROUP/LIST BY <V1> INVALID. INPUT IGNORED FROM <V2> TO NEXT COMMAND, SUBCOMMAND, OR OPTION KEYWORD

Explanation

The identifiers shown are not valid with GROUP or LIST.

- <V1> is the identifier.
- <V2> is the next identifier.

User response

Correct the input and rerun the job.

FPEC2604E <V1> PREVIOUSLY SPECIFIED FOR INCLUDE/EXCLUDE. INPUT IGNORED FROM <V1> TO NEXT COMMAND, SUBCOMMAND, OR OPTION KEYWORD

Explanation

The same identifier keyword was used more than once with INCLUDE or EXCLUDE. A keyword can be used once in either INCLUDE or EXCLUDE.

• <V1> is the identifier.

User response

Correct the input and rerun the job.

FPEC2701E<V1> OPTION ALREADY
SPECIFIED FOR <V2> COMMAND

Explanation

An option keyword cannot be used in its current context. It has already been used with this command.

- *<V1>* is the duplicated option keyword.
- *<V2>* is the command that contains the duplicated keyword.

User response

Correct the input and rerun the job.

FPEC2702E OPTION <V1> MISSING IN <V2> COMMAND

Explanation

A required option has not been specified with this command.

- *<V1>* is the required option.
- <V2> is the command in which the option is missing.

User response

Correct the input and rerun the job.

```
FPEC2703E <V1> OPTION INVALID FOR <V2>
COMMAND
```

Explanation

An option keyword cannot be used with this command. For example, RECTRACE(TRACE(TYPE)).

- <V1> is the invalid option keyword.
- *<V2>* is the command that contains the invalid keyword.

User response

Correct the input and rerun the job.

FPEC2704I </V1> IS NOT AVAILABLE TO </2>. INPUTDD IS ASSUMED

Explanation

A not valid ddname was specified on the EXEC option of the DUMP or TAPECOPY command. INPUTDD is the only valid ddname for the EXEC option. The command is processed using INPUTDD.

- *<V1>* is the invalid ddname.
- <V2> is DUMP or TAPECOPY.

User response

Specify INPUTDD on the EXEC option, or do not specify the EXEC option.

FPEC2750I ORDER OPTION NO LONGER AVAILABLE FOR SQL ACTIVITY

Explanation

The SQLTRACE ORDER is no longer supported and has been ignored.

User response

Correct the input.

FPEC2851I OBSOLETE TYPE FOUND, TYPE IGNORED

Explanation

COMMAND, SQL, and UNASSIGNED are obsolete types, but one of these was entered.

User response

Enter a valid type.

FPEC2860E </V1> IS AN UNRECOGNIZABLE SORTBY PARAMETER. INPUT IGNORED FROM </V1> TO NEXT COMMAND KEYWORD

Explanation

An unrecognizable SORTBY parameter has been supplied.

• *<V1>* is the unrecognizable SORTBY parameter.

User response

Correct the input and rerun the job.

FPEC2861E <V1> IS AN INVALID SORTBY PARAMETER FOR THIS COMMAND. INPUT IGNORED FROM <V1> TO NEXT COMMAND, SUBCOMMAND, OR OPTION KEYWORD

Explanation

The SORTBY parameter supplied is not valid for this command.

• *<V1>* is the unrecognizable SORTBY parameter.

User response

Correct the input and rerun the job.

FPEC2862E <V1> IS AN UNRECOGNIZABLE SUMMARIZEBY PARAMETER. INPUT IGNORED FROM <V1> TO NEXT COMMAND KEYWORD

Explanation

An unrecognizable SUMMARIZEBY parameter has been supplied.

 <V1> is the unrecognizable SUMMARIZEBY parameter.

User response

Correct the input and rerun the job.

FPEC2864I LAYOUT <V1> SUPPLIED IS LONGER THAN SIX CHARACTERS. OPTION IGNORED

Explanation

The LAYOUT parameter supplied is too long.

• *<V1>* is the LAYOUT parameter supplied.

User response

Correct the input.

FPEC2865E </V1> IS AN UNRECOGNIZABLE WORKLOAD PARAMETER. INPUT IGNORED FROM </1> TO NEXT COMMAND KEYWORD

Explanation

An unrecognizable WORKLOAD parameter has been supplied.

• <V1> is the unrecognizable WORKLOAD parameter.

User response

Correct the input and rerun the job.

FPEC2866E	NONE SPECIFICATION FOR
	WORKLOAD CONFLICTS WITH
	OTHER WORKLOAD PARAMETERS.
	WORKLOAD SPECIFICATION
	REJECTED

Explanation

WORKLOAD (NONE) has been supplied with another WORKLOAD parameter. This ambiguous specification is rejected.

User response

Correct the WORKLOAD option and rerun the job.

FPEC2867I LEVEL SPECIFICATION FOR ACCOUNTING SUPERSEDED IN THIS RELEASE BY THE LAYOUT, EXCEPTION/NOEXCEPTION, AND MERGE/NOMERGE OPTIONS

Explanation

The LEVEL option of the ACCOUNTING command has been replaced by the other options shown.

User response

Correct the input as required.

FPEC2868I

LEVEL SPECIFICATION FOR STATISTICS SUPERSEDED IN THIS RELEASE BY THE LAYOUT AND EXCEPTION/NOEXCEPTION OPTIONS

Explanation

The LEVEL option of the STATISTICS command has been replaced by the other options shown.

User response

Correct the input as required.

FPEC2869I LEVEL SPECIFICATION FOR SQLACTIVITY SUPERSEDED IN THIS RELEASE BY THE SUMMARIZEBY AND WORKLOAD OPTIONS

Explanation

The LEVEL option of the SQLACTIVITY command has been replaced by the other options shown.

User response

Correct the input as required.

FPEC2870I SUMMARIZEBY(OCCURRENCE) IN REPORT WOULD PROVIDE EXCESSIVE DETAIL. SPECIFICATION IGNORED

Explanation

The use of SUMMARIZEBY by OCCURRENCE in REPORT is considered excessive.

User response

Correct the input and rerun the job.

FPEC2871E SCOPE PARAMETER <V1> SUPPLIED IS INVALID. SPECIFICATION REJECTED

Explanation

An invalid parameter was passed for the SCOPE option.

• *<V1>* is the invalid parameter.

Valid options are MEMBER or GROUP.

User response

Correct the input and rerun the job. For further information, see the *Report Command Reference*.

FPEC2872E SORT FIELD <V1> IS INVALID BECAUSE A SORT FIELD IDENTIFIER HAS ALREADY BEEN SPECIFIED

Explanation

A sort field has already been specified with the SORTBY option of the ORDER parameter. Only one sort field is allowed. *<V1>* is the redundant sort field.

User response

Remove redundant sort field specifications from the BPACTIVITY command.

FPEC2873E IDENTIFIER <V1> IS NOT ALLOWED. A SORT FIELD IDENTIFIER HAS ALREADY BEEN SPECIFIED. THE SORT FIELD HAS TO BE THE LAST PARAMETER IN THE SORTBY OPTION.

Explanation

The specified identifier is not valid because a sort field has already been specified. The sort field is always the last value specified with the SORTBY option.

User response

Correct the SORTBY option of the BPACTIVITY command so that the order identifiers are listed first and the sort field is the last value.

FPEC2874E SORTBY IDENTIFIER <V1> EXCEEDS MAXIMUM COUNT OF IDENTIFIERS. COUNT OF IDENTIFIERS IN SORTBY OPTION MUST BE LESS THAN THE COUNT OF IDENTIFIERS IN ORDER OPTION.

Explanation

You cannot specify more SORTBY identifiers than the number of identifiers specified for the ORDER option.

User response

Correct the SORTBY option so that it contains fewer identifiers than the ORDER option.

FPEC2875E SORTBY IDENTIFIER *<V1>* DOES NOT MATCH IDENTIFIER *<V2>* AT THE MATCHING POSITION OF THE ORDER OPTION.

Specified SORTBY identifiers must match the specified identifiers for the ORDER option. $\langle V1 \rangle$ is the specified SORTBY identifier, $\langle V2 \rangle$ is the specified ORDER identifier at the same position.

User response

Correct the identifiers for the SORTBY option to match the identifiers for the ORDER option.

FPEC2876E SORT FIELD IDENTIFIER <V1> IS NOT ALLOWED FOR LEVEL (<V2>).

Explanation

Sort fields cannot be specified for all levels of reporting. The specified identifier is not valid for this report level. $\langle V1 \rangle$ is the sort field specified with the SORTBY option, $\langle V2 \rangle$ is the report level specified with the LEVEL option.

User response

Correct the SORTBY option and use a supported sort field for the selected LEVEL.

FPEC2877E ORDER PARAMETER MUST BE BPID-QPAGESET FOR LEVEL(SUMMARY)

Explanation

For summary reports only ORDER parameter BPID-PAGESET is allowed.

User response

Correct the ORDER parameter.

FPEC2878E NO SORT FIELD PARAMETER SPECIFIED WITH THE SORTBY OPTION. THE LAST PARAMETER IN THE SORTBY OPTION MUST BE A SORT FIELD.

Explanation

No sort field was specified with the SORTBY option.

User response

Correct the SORTBY option.

FPEC2879E The REPORT subcommand must be used with the LEVEL(SUMMARY) option if FILE LEVEL(SUMMARY) is also specified

Explanation

FILE LEVEL(SUMMARY) results in detailed data being removed from the input stream. Detail data is required by the REPORT subcommand if LEVEL(DETAIL) is specified or if the LEVEL option is not specified, because DETAIL is the default value. Therefore these combinations are not supported.

User response

Correct the input and rerun the job.

FPEC2902E INVALID DELIMITER FOUND IN FIELD COMMAND

Explanation

The delimiter used in the FIELD command is not valid.

User response

Correct the input and rerun the job.

END OF FILE ENCOUNTERED READING SQL STATEMENT. ENSURE THAT STATEMENT IS TERMINATED BY ";"

Explanation

FPEC2908E

An SQL statement was not terminated with a semicolon (;).

User response

Correct the input and rerun the job.

FPEC2909E SQL STATEMENT SUPPLIED EXCEEDS 32700 BYTES. STATEMENT TRUNCATED

Explanation

SQL statements that exceed 32700 bytes are truncated. Truncated SQL statements most likely cause processing errors.

User response

Use an SQL statement that does not exceed 32700 bytes and rerun the job.

FPEC2910EINVALID INPUT <V1> IN EXPLAIN<V2> COMMAND

Explanation

The value supplied in the EXPLAIN command is not valid.

• *<V1>* is the invalid input.

- PLAN
- PACKAGE
- QMFQUERY
- QUERYNO
- SQLSTATEMENT.

Correct the input.

FPEC2911E UNEXPECTED END OF FILE ENCOUNTERED IN EXPLAIN COMMAND

Explanation

The specified EXPLAIN command is not complete.

User response

Complete the EXPLAIN command specification. See the *Report Command Reference* for EXPLAIN syntax diagrams.

FPEC2912E UNEXPECTED KEYWORD FOLLOWS EXPLAIN. PLAN, PACKAGE, QMFQUERY, QUERYNO, OR SQLSTATEMENT EXPECTED

Explanation

The supplied EXPLAIN keyword is not valid.

User response

Correct the input. Valid keywords are:

- PLAN
- PACKAGE
- QMFQUERY
- QUERYNO
- SQLSTATEMENT.

FPEC2913E

PLAN NAME EXPECTED BUT <V1> ENCOUNTERED

Explanation

An invalid plan name was supplied.

• <V1> is the invalid plan name.

User response

Enter a valid plan name.

FPEC2914E PLANNAME PARAMETER <V1> SUPPLIED IS TOO LONG

Explanation

<V1> is the invalid plan name parameter.

The length of this value must not exceed 8 characters.

User response

Specify a value with a maximum length of 8 characters.

FPEC2915E PACKAGE EXPECTED BUT <V1> ENCOUNTERED

Explanation

An invalid package was supplied.

• *<V1>* is the invalid package.

User response

Enter a valid package.

FPEC2916EQUERY NUMBER EXPECTED BUT<V1> ENCOUNTERED

Explanation

A not valid query number was supplied.

• <V1> is the invalid query number.

User response

Enter a valid query number.

 FPEC2917E
 SQL STATEMENT EXPECTED BUT

 <V1> ENCOUNTERED

Explanation

A not valid SQL statement was supplied.

• *<V1>* is the invalid string supplied.

User response

Enter a valid SQL statement.

FPEC2918EEXPLAIN <V1> OPTION <V2>
ALREADY SPECIFIED

Explanation

- <V1> is the EXPLAIN keyword.
- <V2> is the option.

In the list of options, $\langle V2 \rangle$ is detected two or more times, however, this option can be specified only once.

Remove all specifications of option *<V2>* except for one.

FPEC2919E OPTION <V1> NOT VALID FOR EXPLAIN <V2>

Explanation

A not valid option was supplied with the EXPLAIN keyword.

- *<V1>* is the invalid option.
- <*V*2> is the EXPLAIN keyword.

User response

Correct the input.

FPEC2920E BOTH COLLECTION AND PACKAGE ID MUST BE SUPPLIED FOR AN EXPLAIN PACKAGE REQUEST

Explanation

None.

User response

Specify a collection ID and a package ID for the EXPLAIN PACKAGE specification.

FPEC2921E ONE OR MORE OF THE COMPONENTS OF THE PACKAGE SPECIFICATION EXCEED THE PERMITTED MAXIMUM

Explanation

For the parameters Location, Collection.and Package_ID, the maximum length is 18 characters. For the parameter Package_Version_ID, the maximum length is 39 characters.

User response

Specify values within the limit for the maximum length.

FPEC2922E QUERY NUMBER *<V1>* SUPPLIED IS TOO BIG

Explanation

The query number supplied is longer than 10 characters. Such a number cannot identify a PLAN_TABLE row.

• <V1> is the query number supplied.

User response

Correct the input and rerun the job.

FPEC2940E ACCTYPE PARAMETER </1> SUPPLIED IS INVALID. VALID ACCTYPE VALUES ARE: ALL, MATCHING, NONMATCH, OR TABSCAN

Explanation

None.

• *<V1>* is the invalid ACCTYPE parameter supplied.

User response

Enter a valid ACCTYPE parameter.

FPEC2941ETHE SPECIFIED VALUE <V1> FOR
THE DBRM PARAMETER IS TOO
LONG.

Explanation

<*V1>* is the invalid value for the DBRM parameter. This value must not exceed 8 characters.

User response

Specify a value with a maximum length of 8 characters.

FPEC2942E THE SPECIFIED VALUE *<V1>* FOR THE DBRM PARAMETER IS INVALID.

Explanation

<*V1>* is the invalid value for the DBRM parameter. This value must be alphabetic.

User response

Specify an alphabetic value for the DBRM parameter.

FPEC2943E FORCE PARAMETER <V1> SUPPLIED IS INVALID. VALID FORCE VALUES ARE: YES OR NO

Explanation

None.

• *<V1>* is the invalid FORCE parameter.

User response

Enter YES or NO.

FPEC2944E FIRST PARAMETER <V1> SUPPLIED IS INVALID. FIRST

PARAMETER MUST BE NUMERIC IN THE RANGE 0 - 9999999

Explanation

None.

• *<V1>* is the invalid FIRST parameter.

User response

Enter a value in the range 0 to 9 999 999.

FPEC2945E FORMAT PARAMETER <V1> SUPPLIED IS INVALID. VALID FORMAT VALUES ARE: YES OR NO

Explanation

<V1> is the invalid FORMAT parameter.

User response

Enter YES or NO.

FPEC2946E GEN PARAMETER *<V1>* SUPPLIED IS INVALID. GEN MUST BE NUMERIC IN THE RANGE 1 - 99

Explanation

<V1> is the invalid GEN parameter.

User response

Enter a value in the range 1 to 99.

FPEC2947E HOSTVAR PARAMETER <V1> SUPPLIED IS INVALID. VALID HOSTVAR VALUES ARE: YES OR NO

Explanation

<V1> is the invalid HOSTVAR parameter.

User response

Enter YES or NO.

FPEC2948E SSID PARAMETER <V1> SUPPLIED IS TOO LONG

Explanation

<V1> is the invalid value for the SSID parameter. This value must not exceed 4 characters.

User response

Specify a value with a maximum length of 4 characters.

FPEC2949E

INDEXES PARAMETER *<V1>* SUPPLIED IS INVALID. VALID INDEXES VALUES ARE: ALL, YES, OR NO

Explanation

None.

• <V1> is the invalid INDEXES parameter.

User response

Enter ALL, YES, or NO.

FPEC2950E LAST PARAMETER <*V1*> SUPPLIED IS INVALID. LAST PARAMETER MUST BE NUMERIC IN THE RANGE 0 - 9999999

Explanation

None.

• *<V1>* is the invalid LAST parameter.

User response

Enter a value in the range 0 to 9 999 999.

FPEC2951E LOCATION PARAMETER <V1> SUPPLIED IS INVALID. LOCATION VALUE MUST BE ALPHABETIC

Explanation

None.

• *<V1>* is the invalid LOCATION parameter.

User response

Correct the input.

FPEC2952E LOCATION PARAMETER <V1> SUPPLIED IS TOO LONG

Explanation

<*V1>* is the invalid value for the LOCATION parameter. This value must not exceed 16 characters.

User response

Specify a value with a maximum length of 16 characters.

FPEC2953E	LEVEL PARAMETER <v1></v1>
	SUPPLIED IS INVALID. VALID
	LEVEL VALUES ARE: DETAIL,
	BASIC, INDEXES, KEYDIST, SQL,
	SUMMARY, OR NORAWXPL

None.

• *<V1>* is the invalid LEVEL parameter.

User response

Enter one of the valid LEVEL parameters listed in the message.

FPEC2954E PACKAGES PARAMETER <V1> SUPPLIED IS INVALID. VALID PACKAGES ARE: ALL, YES, OR NO

Explanation

None.

• <V1> is the invalid PACKAGES parameter.

User response

Enter ALL, YES, or NO.

FPEC2955E SQLID PARAMETER <V1> SUPPLIED IS INVALID. SQLID VALUE MUST BE ALPHABETIC

Explanation

None.

• *<V1>* is the invalid SQLID parameter.

User response

Correct the input.

FPEC2956E SQLID PARAMETER <V1> SUPPLIED IS TOO LONG

Explanation

<*V1>* is the invalid value for the SQLID parameter. This value must not exceed 8 characters.

User response

Specify a value with a maximum length of 8 characters.

FPEC2957E PLANNAME PARAMETER <V1> SUPPLIED IS INVALID. PLANNAME VALUE MUST BE ALPHABETIC

Explanation

None.

• *<V1>* is the invalid PLANNAME parameter.

User response

Correct the input.

FPEC2958E PLANNAME PARAMETER <V1> SUPPLIED IS TOO LONG

Explanation

None.

• <V1> is the invalid PLANNAME parameter.

User response

Correct the input.

FPEC2959E AUTHID PARAMETER <//1>
SUPPLIED IS TOO LONG

Explanation

None.

• *<V1>* is the invalid AUTHID parameter.

User response

Correct the input.

FPEC2960E TABLE PARAMETER <V1> SUPPLIED IS TOO LONG

Explanation

None.

• *<V1>* is the invalid TABLE parameter.

User response

Correct the input.

FPEC2961E OWNER PARAMETER *<V1>* SUPPLIED IS INVALID. OWNER VALUE MUST BE ALPHABETIC

Explanation

A not valid OWNER parameter was specified.

• *<V1>* is the OWNER parameter supplied.

User response

Correct the input and rerun the job.

FPEC2962E OWNER PARAMETER <//1>
SUPPLIED IS TOO LONG

Explanation

None.

• <V1> is the OWNER parameter supplied.

Correct the input and rerun the job.

FPEC2963E PACKLIMIT PARAMETER <V1> SUPPLIED IS INVALID. PACKLIMIT VALUE MUST BE NUMERIC IN THE RANGE 0 TO 99999

Explanation

An invalid PACKLIMIT parameter was specified.

• *<V1>* is the PACKLIMIT parameter supplied.

User response

Specify a value from 0 through 99 999 for the PACKLIMIT parameter.

FPEC2964E DEGREE PARAMETER </1>
SUPPLIED IS INVALID. VALID
DEGREE VALUES ARE: ANY, DSJ,
ESJ, OR 1

Explanation

A not valid DEGREE parameter was supplied.

• *<V1>* is the DEGREE parameter supplied.

User response

Correct the input by supplying one of the listed values and rerun the job.

FPEC2965E INDATABASE PARAMETER *<V1>* SUPPLIED IS INVALID. INDATABASE VALUE MUST BE ALPHABETIC

Explanation

A not valid INDATABASE parameter was supplied.

• *<V1>* is the invalid INDATABASE parameter supplied.

User response

Correct the input and rerun the job.

FPEC2966E INDATABASE PARAMETER </1> SUPPLIED IS TOO LONG

Explanation

The INDATABASE parameter supplied exceeds the maximum allowable length of 18 characters.

• *<V1>* is the invalid INDATABASE parameter supplied.

User response

Correct the input and rerun the job.

FPEC2967E KEYDICTIONARY PARAMETER </1> SUPPLIED IS INVALID. VALID KEYDICTIONARY VALUES ARE: YES OR NO

Explanation

None.

• *<V1>* is the invalid KEYDICTIONARY parameter supplied.

User response

Enter YES or NO, respectively Y or N.

FPEC2968E REPLACE PARAMETER <V1> SUPPLIED IS INVALID. VALID REPLACE VALUES ARE: YES OR NO

Explanation

None.

• <V1> is the invalid REPLACE parameter supplied.

User response

Enter YES or NO, respectively Y or N.

FPEC2969E	DATABASE PARAMETER <v1></v1>	
	SUPPLIED IS TOO LONG	

Explanation

The DATABASE parameter supplied exceeds the maximum allowable length of 18 characters.

• *<V1>* is the invalid DATABASE parameter supplied.

User response

Correct the input and rerun the job.

FPEC2990I PARM SPECIFICATION OBSOLETE IN THIS RELEASE. SPECIFICATION IGNORED

Explanation

The PARM command is no longer used.

User response

None.

FPEC3001E ERROR INITIALIZING CORRELATION PROCESSING

An error was found in the correlation translation data set.

User response

Correct the input and rerun the job.

FPEC3011E </V1> <V2> FROM DATE/TIME IS EQUAL TO OR LATER THAN TO DATE/TIME

Explanation

The specified FROM date and time is equal to or later than the TO date and time.

- *<V1>* is the command that contains the error.
- <*V*2> is the subcommand that contains the error.

User response

Correct the input and rerun the job.

FPEC3012E REQUESTED FUNCTIONAL SPECIFICATION FOR *<V1>* IS IMPROPER

Explanation

The combination of commands would not give a result. There are probably commands missing from the input, or an improper subcommand combination has been specified.

• *<V1>* is the command containing the combination.

User response

Correct the input and rerun the job.

FPEC3014E SAVE REQUESTED FOR <V1> HAS BEEN CANCELED BECAUSE NO REDUCE WAS REQUESTED

Explanation

A SAVE subcommand was not processed because there was no new data to save. This message is printed if there are only RESTORE, REPORT, and SAVE subcommands in the command stream.

• *<V1>* is the command that contains the SAVE subcommand.

User response

Correct the input and rerun the job.

FPEC3017E DATA FROM RESTORE DDNAME <V1> IS FOR <V3>. <V2> DATA IS EXPECTED

Explanation

The data in the restore data set is not from the report set being processed. For example, the command being processed is ACCOUNTING(RESTORE), and the restore data set contains statistics data.

- *<V1>* is the ddname for the restore data.
- *<V2>* is the name of the report set being processed.
- <V3> is the report set to which the data belongs.

User response

Correct the input and rerun the job.

FPEC3018E <V1> DATA HAS WRONG PRODUCT VERSION. MIGRATION REQUIRED BEFORE USE

Explanation

The data in the restore data set is not compatible with this release. Data from earlier versions must be migrated before being restored.

• *<V1>* is the ddname for the restore data.

User response

Use the save-file utility MIGRATE function to change the data to the correct format.

FPEC3019I<V1> RESTORE DATA BOUNDARY
DIFFERENT TO REDUCE. <V2>
REDUCE BOUNDARY SET TO <V3>

Explanation

The boundary used to reduce the data in the restore data set was different to the REDUCE(BOUNDARY) specification in the job stream. When combining restored data and newly reduced data, the boundary of restored data must be the same as newly reduced data. The REDUCE(BOUNDARY) is adjusted to match the boundary of the restored data, and processing continues.

- <V1> is the ddname for the restore data.
- <*V2*> is the report set containing the incorrect setting for BOUNDARY.
- <V3> is the adjusted value for REDUCE(BOUNDARY).

User response

Correct the input if required.

FPEC3020I </1> RESTORE DATA INTERVAL DIFFERENT TO REDUCE. </2> REDUCE INTERVAL SET TO </3>

The interval used to reduce the data in the restore data set was different to the REDUCE(INTERVAL) specification in the job stream. When combining restored data and newly reduced data, the interval of restored data must be the same as newly reduced data. The REDUCE(INTERVAL) is adjusted to match the boundary of the restored data, and processing continues.

- *<V1>* is the ddname for the restore data.
- <V2> is the report set containing the incorrect setting for INTERVAL.
- <*V*3> is the adjusted value for REDUCE(INTERVAL).

User response

Correct the input if required.

FPEC3021E <*V1> <V2>* TO TIME CANNOT BE 00:00:00.00

Explanation

00:00:00.00 is a not valid TO time.

- *<V1>* is the command that contains the invalid time.
- *<V2>* is the subcommand that contains the invalid time.

User response

Correct the input and rerun the job.

FPEC3022EDATA FROM DDNAME IS NOTRECOGNIZED

Explanation

The data in the restore data set is unrecognizable.

• *<V1>* is the ddname for the restore data.

User response

Supply the correct file or an empty file for the specified ddname, and rerun the job.

FPEC3026I </V1> REPORT COMMAND REQUIRES MERGE DATA. MERGE OPTION SET ON FOR REDUCE

Explanation

REDUCE(MERGE) was automatically set on.

• *<V1>* is the report set command.

User response

None.

FPEC3027I <V1> SAVE REQUESTED AND RESTORE FILE CONTAINS MERGE DATA. MERGE OPTION SET ON FOR REDUCE

Explanation

The Save data set contains merged data. The MERGE option was automatically set on for REDUCE to maintain a complete set of merged data in the Save data set.

• *<V1>* is the report set command.

User response

None.

FPEC3028E <V1> RESTORE FILE DOES NOT CONTAIN MERGE DATA REQUIRED FOR REPORT COMMAND

Explanation

The report cannot be generated from the restored file.

• <V1> is the report set command.

User response

Specify MERGE in the REDUCE subcommand and reduce the data again.

FPEC3029I SYSPRMDD REPLACEMENT SPECIFIED IN GLOBAL BUT NO DD STATEMENT FOR *<V1>* SUPPLIED

Explanation

The GLOBAL SYSPRMDD option has been supplied to override the System Parameters report ddname, but the ddname supplied has not been specified in the JCL.

• *<V1>* is the overriding ddname supplied.

User response

Correct the JCL as required.

FPEC3030E SYSPRMDD OPTION IN GLOBAL COMMAND IS INVALID WHEN SYSPARMS COMMAND IS USED

Explanation

When the new SYSPARMS command is used to request a system parameters trace or execute a file operation, the GLOBAL option SYSPRMDD is no longer allowed to redefine the ddname for the system parameters trace.

Remove the SYSPRMDD option from the GLOBAL command if you use the SYSPARMS command. To request a system parameters trace, use the SYSPARMS TRACE command with the appropriate ddname.

FPEC3031E SYSTEM PARAMETERS DDNAME <V1> IS INVALID WHEN SYSPARMS COMMAND IS USED

Explanation

In the past, the system parameters ddname statement (or its equivalent specified via GLOBAL

SYSPRMDD(newdd)) was used to request a system parameters trace in batch reports. Now you can achieve the same by using the new SYSPARMS command with its TRACE option. If you use this new command, you can no longer use the old system parameters ddname statement in the same JCL step. You must decide for either the SYSPARMS command or the system parameters ddname statement.

• *<V1>* is the system parameters ddname you have specified in your JCL.

User response

Remove the SYSPRMDD line and, if specified, the GLOBAL option SYSPRMDD from your JCL and use the SYSPARMS TRACE command instead.

FPEC3032I <V1> SHOULD NO LONGER BE USED. USE THE SYSPARMS TRACE COMMAND INSTEAD

Explanation

This message is displayed when your JCL contains a system parameters ddname statement (or an equivalent command renamed by the GLOBAL option SYSPRMDD) to start a system parameters trace. Use the SYSPARMS with the trace TRACE option.

• <*V1>* is the system parameters ddname you have specified in your JCL.

User response

None, but you should remove the SYSPRMDD line and, if specified, the GLOBAL option SYSPRMDD from your JCL and use the SYSPARMS TRACE command instead.

FPEC3033W DISTDD OPTION IN GLOBAL COMMAND IS NO LONGER SUPPORTED. OPTION WILL BE IGNORED DURING GLOBAL COMMAND PROCESSING.

Explanation:

The option DISTDD is no longer used in the GLOBAL command.

User response:

None.

FPEC3034E USAGE OF SYTRCDD1 NOT ALLOWED IN SYSPRMDD GLOBAL OPTION

Explanation

SYTRCDD1 is a reserved name for the SYSPARMS command. It cannot be used in the SYSPRMDD GLOBAL option.

User response

Correct your input JCL. Either use another ddname in GLOBAL SYSPRMDD or use the SYSPARMS command (preferably).

FPEC3151E<V1> REFERENCE <V2> FOR <V3>
CANNOT BE FOUND

Explanation

The GROUP or LIST reference indicated for the identifier shown has not been supplied.

- *<V1>* is GROUP or LIST.
- *<V2>* is the GROUP or LIST name.
- <V3> is the identifier.

User response

Correct the input and rerun the job.

FPEC3152E NESTING LEVEL OF GROUPS/ LISTS WITHIN AN INCLUDE/ EXCLUDE HAS EXCEEDED </1>

Explanation

There are too many GROUP or LIST specifications within an INCLUDE or EXCLUDE specification.

User response

Correct the specification and rerun the job.

FPEC3153E	CIRCULAR REFERENCE OR
	MULTIPLE REFERENCE TO <v1></v1>
	<v2> <v3> WITHIN INCLUDE/</v3></v2>
	EXCLUDE SPECIFICATION FOR
	< <i>V4> <v5></v5></i> NUMBER <i><v6></v6></i>

Explanation

A GROUP or a LIST definition contains a reference to itself.

- <V1> is the identifier.
- <V2> is GROUP or LIST.
- <V3> is the GROUP or LIST name.
- *<V4>* is the report set command where the circular reference was detected.
- *<V5>* is the function where the circular reference was detected.
- *<V6>* is the number, for example 2, of the 2nd such function in the report set command specified.

Correct the input and rerun the job.

FPEC3154E FIELD REFERENCE <V1> CANNOT BE FOUND

Explanation

The field reference indicated cannot be found.

• <V1> is the field reference.

User response

Correct the input and rerun the job.

FPEC3155E CIRCULAR REFERENCE OR MULTIPLE REFERENCE TO <V1> <V2> <V3> WITHIN GLOBAL INCLUDE/EXCLUDE SPECIFICATION

Explanation

A GROUP or LIST reference within a GLOBAL INCLUDE/EXCLUDE specification contains a reference to itself.

- <V1> is the identifier.
- <V2> is GROUP or LIST.
- *<V3>* is the GROUP or LIST name.

User response

Correct the input and rerun the job.

FPEC4000E RECORD PROCESSING PHASE HAS BEEN UNSUCCESSFUL

Explanation

The record processing phase did not complete its function successfully.

User response

Check for messages detailing the problem.

FPEC4001E RECORD PROCESSING

INITIALIZATION FAILED FOR <V1>

Explanation

The initialization of record processing failed for the specified report set.

• *<V1>* is the name of the report set.

User response

Check for messages detailing the problem.

FPEC4002E <V1> FAILED DURING THE RECORD PROCESSING PHASE

Explanation

The record processing phase of the specified report set failed. Processing terminates at the end of the record processing phase or after the record processing phases of other report set specifications, if present in the job.

• *<V1>* is the name of the report set.

User response

Check for messages detailing the problem. If the problem recurs, contact IBM support.

FPEC4004EINVALID RDW FOUND IN RECORD
<F1>. PROCESSING TERMINATED

Explanation

The record processing terminated because invalid input record with RDW=0 was encountered.

• *<F1>* is the number of the invalid input record.

User response

Try to copy input data set with invalid RDW encountered to another data set. It should fix the problem.

FPEC4003I RECORD PROCESSING TERMINATION FAILED FOR <V1>

Explanation

The termination of record processing failed for the specified report set. Processing continues.

• *<V1>* is the name of the report set.

User response

Check for system messages detailing the problem.

FPEC4005I NUMBER OF RECORDS PROCESSED WITHOUT A CPU HEADER WAS <V1>

Explanation

The DB2 CPU header was not present in some (or all) input records. TCB times cannot be calculated without the CPU header.

• *<V1>* is the number of records where the CPU header was expected but not present.

Note that, depending on the operational situation, an additional line indicating the location, group, subsystem ID, member, date, and time may be displayed immediately following the message number.

User response

The CPU header is written by DB2 when it generates the instrumentation data. Ensure that the CPU header is requested in the START TRACE command. See the description of the DB2 **START TRACE** command in the *Reporting User's Guide* for more information about when the CPU header is required.

FPEC4010I NUMBER OF RECORDS PROCESSED WITHOUT A CORRELATION HEADER WAS <V1>

Explanation

The DB2 correlation header was not present in some (or all) input records. DB2 cannot obtain the correlation ID and other information when the correlation header is not present.

• *<V1>* is the number of records that did not have a correlation header.

Note that, depending on the operational situation, an additional line indicating the location, group, subsystem ID, member, date, and time may be displayed immediately following the message number.

User response

The correlation header is written by DB2 when it generates the instrumentation data. Ensure that the correlation header is requested in the DB2 **START TRACE** command. See the *Report Reference* for more information about when the correlation header is required.

```
FPEC4015I NUMBER OF RECORDS FROM
UNSUPPORTED RELEASES OF DB2
WAS <V1>
```

Explanation

The input data contained instrumentation data from a DB2 version that is not supported by this product.

• *<V1>* is the number of instrumentation records that were discarded.

User response

None.

```
FPEC4020I NUMBER OF RECORDS FROM
UNSUPPORTED PRODUCT
RELEASES WAS <V1>
```

Explanation

The input data contained data from other OMEGAMON XE for DB2 PE or OMEGAMON XE for DB2 PM versions that could not be processed.

• *<V1>* is the number of records discarded.

User response

None.

FPEC4025I NUMBER OF INCOMPLETE GTF SPANNED RECORDS DISCARDED WAS <V1>

Explanation

The record length used by GTF cannot accommodate the longer DB2 instrumentation records, so GTF splits the data over a number of records. The program did not find all the record segments necessary to reconstruct the DB2 instrumentation record and discarded the incomplete data.

• <V1> is the number of records discarded.

User response

None.

FPEC4030W IFCID <V1>. DATA SECTION <V2>. REPEATING GROUP <V3>. FIELD <V4> HAS A LENGTH OF <V5>. EXCEEDING THE ALLOWED LENGTH OR EXCEEDING THE DATA SECTION LENGTH <V6>. FIELD <V4> IS IGNORED FROM FURTHER PROCESSING.

Explanation

For some IFCIDs, DB2 provides long names with variable length.

For a particular data section field, the internal integrity validation for a long string failed. Processing continues assuming that a long name is not provided.

- <V1> is the DB2 IFCID number.
- <V2> is the name of the data section.
- <*V3>* is the repeating group number of the DB2 data section.
- <*V4>* is the name of the field within the DB2 data section.
- *<V5>* is the value for the length of the long name that is found in the DB2 data section.
- *<V6>* is the value of the length of the DB2 data section.

User response

Contact IBM Support to validate the data that is supplied by DB2.

FPEC4035W MORE THAN *<V1>* LONG STRINGS QUALIFYING FOR UNIQUE NAME PROCESSING FOUND IN THE INPUT DATA. THIS CAN INDICATE AN INPUT DATA PROBLEM. UNIQUE NAME PROCESSING HAS BEEN SUSPENDED TO PREVENT PERFORMANCE DEGRADATION.

Explanation

This message might be displayed in conjunction with message FPEC4030W.

The Batch Reporter program complements long names with the unique short names to be presented correctly in the reports and traces. However, if too many pairs of long names and short names are accumulated, the Batch Reporter performance might degrade considerably.

A reasonable number of internally stored unique long names is exceeded. Processing continues, however, instead of adding unique short names, the long names are truncated and added as short names.

<*V1>* is the number of internally stored unique long names.

User response

Contact IBM Support to validate the data that is supplied by DB2.

FPEC4040W DATABASE/PAGESET <V1> HAS TRANSLATION DATA MISSING BETWEEN <V2> AND <V3>. TRANSLATIONS TO <V4> MAY

HAVE BEEN MADE WHERE THE ACTUAL NAMES WERE *<V5>*

Explanation

Some DBID/OBID translation data is missing. The DBID or OBID changed, but the exact time of the change is unknown. DBIDs and OBIDs may have been translated based on the old data rather than the new.

- <V1> is the name of the database or page set.
- <*V2>* is the timestamp of the last record before the missing data.
- <*V3>* is the timestamp of the first record after the missing data.
- <V4> is the old name.
- <V5> is the new name.

Note that, depending on the operational situation, an additional line indicating the location, group, subsystem ID, member, date, and time may be displayed immediately following the message number.

User response

None.

FPEC4045W DATABASE/PAGESET TRANSLATION ROUTINE DETECTED <*V1>* MISSING IFCID=107 OPEN RECORDS

Explanation

DBID/OBID translation data is missing. Some translations may not have been made correctly.

This message is printed if open and close records for a DBID or OBID are out of sequence. For example, this message is printed if there are two successive close records for the same DBID or OBID. There could be a gap in the input data, or records may have been lost during collection.

• *<V1>* is the number of missing IFCID 107 records.

Note that, depending on the operational situation, an additional line indicating the location, group, subsystem ID, member, date, and time may be displayed immediately following the message number.

User response

None.

FPEC4050W	DATABASE/PAGESET
	TRANSLATION ROUTINE
	DETECTED <v1> MISSING</v1>
	IFCID=107 CLOSE RECORDS

DBID/OBID translation data is missing. Some translations may not have been made correctly.

This message is printed if open and close records for a DBID or OBID are out of sequence. For example, this message is printed if there are two successive open records for the same DBID or OBID. There could be a gap in the input data, or records may have been lost by SMF or GTF.

• <V1> is the number of missing IFCID 107 records.

Note that, depending on the operational situation, an additional line indicating the location, group, subsystem ID, member, date, and time may be displayed immediately following the message number.

User response

None.

FPEC4055W DATABASE/PAGESET TRANSLATION ROUTINE WAS UNABLE TO PERFORM <V1> TRANSLATIONS

Explanation

Some (or all) DBIDs and OBIDs could not be translated to their eight-character name. This is most commonly caused by missing IFCID 105 or IFCID 107 data. DB2 Trace may not have been started correctly, or the records could have been lost.

• *<V1>* is the number of translations that could not be performed.

Note that, depending on the operational situation, an additional line indicating the location, group, subsystem ID, member, date, and time may be displayed immediately following the message number.

User response

None.

FPEC4060IDB2 START TRACE NUMBER <V1>
DB2 SUBSYSTEM ID = <V2> TEXT
= <V3>

Explanation

A DB2 **START TRACE** command was detected.

- *<V1>* is the trace number.
- <V2> is the DB2 subsystem ID.
- *<V3>* is the text of the command.

Note that, depending on the operational situation, an additional line indicating the location, group,

subsystem ID, member, date, and time may be displayed immediately following the message number.

User response

None.

FPEC4065I DB2 STOP TRACE NUMBER <V1> DB2 SUBSYSTEM ID = <V2> TEXT = <V3>

= <V3>

Explanation

A DB2 STOP TRACE command was detected.

- *<V1>* is the trace number.
- <V2> is the DB2 subsystem ID.
- *<V3>* is the text of the command.

Note that, depending on the operational situation, an additional line indicating the location, group, subsystem ID, member, date, and time may be displayed immediately following the message number.

User response

None.

```
FPEC4070I LOCATION <V1> HAS RECORDS
FOR MORE THAN ONE DB2
SUBSYSTEM. RECORDS FROM
SUBSYSTEM <V2> PROCESSED,
OTHER SUBSYSTEMS REJECTED
```

Explanation

Two (or more) different DB2IDs were detected with the same DB2 location name. Records for the second (or subsequent) DB2 subsystem were not processed.

- *<V1>* is the location name.
- <V2> is the first DB2ID for the DB2 location.

User response

None.

```
FPEC4075U LOCATION LIST HAS NOT BEEN
INITIALIZED BY RECORD
PROCESSING
```

Explanation

An internal processing error occurred.

User response

Rerun the job. If the problem recurs, contact IBM support.

FPEC4080U

INITIALIZATION FAILED FOR RECORD PROCESSING LIST 1. INSUFFICIENT STORAGE AVAILABLE

Explanation

There was not sufficient storage available to continue processing.

User response

Increase the region size and rerun the job.

FPEC4085U EXCEPTIONAL CONDITION OCCURRED WHILE RECORDING A SUMMARY. INSUFFICIENT STORAGE AVAILABLE

Explanation

There was not sufficient storage available to continue processing.

User response

Increase the region size and rerun the job.

FPEC4090U EXCEPTIONAL CONDITION OCCURRED WHILE RECORDING AN OPEN. INSUFFICIENT STORAGE AVAILABLE

Explanation

There was not sufficient storage available to continue processing.

User response

Increase the region size and rerun the job.

FPEC4095U EXCEPTIONAL CONDITION OCCURRED WHILE RECORDING A CLOSE. INSUFFICIENT STORAGE AVAILABLE

Explanation

There was not sufficient storage available to continue processing.

User response

Increase the region size and rerun the job.

FPEC4100U INSUFFICIENT STORAGE AVAILABLE FOR GTF RECORD WORKAREA

Explanation

There was not sufficient storage available to continue processing.

User response

Increase the region size and rerun the job.

FPEC4105U EXCEPTIONAL PROCESSING CONDITION WHILE GENERATING RECORD PROCESSING LIST 2. VLIST RETURN CODE *<V1>*

Explanation

There was not sufficient storage available to continue processing.

• <V1> is the VLIST return code.

User response

Increase the region size and rerun the job.

FPEC4115U INITIALIZATION FAILED FOR RECORD PROCESSING LIST 3. INSUFFICIENT STORAGE AVAILABLE

Explanation

There was not sufficient storage available to continue processing.

User response

Increase the region size and rerun the job.

FPEC4120U EXCEPTIONAL PROCESSING CONDITION WHILE GENERATING RECORD PROCESSING LIST 3. INSUFFICIENT STORAGE AVAILABLE

Explanation

There was not sufficient storage available to continue processing.

User response

Increase the region size and rerun the job.

FPEC4135U	INITIALIZATION FAILED FOR
	RECORD PROCESSING LIST 4.
	INSUFFICIENT STORAGE
	AVAILABLE

There was not sufficient storage available to continue processing.

User response

Increase the region size and rerun the job.

FPEC4140U EXCEPTIONAL PROCESSING CONDITION WHILE GENERATING RECORD PROCESSING LIST 4. INSUFFICIENT STORAGE AVAILABLE

Explanation

There was not sufficient storage available to continue processing.

User response

Increase the region size and rerun the job.

FPEC4150E TRACE RECORD COULD NOT BE CONVERTED FROM UNICODE TO EBCDIC. CONVERSION SERVICES MAY NOT BE INSTALLED CORRECTLY.

Explanation

A trace record from DB2 using Unicode strings was encountered and could not be converted to EBCDIC for further processing and presentation.

User response

Check that the z/OS Support for Unicode is installed correctly and provides conversions from CCSID 1208 to the destination EBCDIC CCSID.

FPEC4200E OUT-OF-SEQUENCE RECORD FOUND. ACE ADDRESS: <V1> IFCID: <V2>

Explanation

PRESORTED has been specified in the GLOBAL command, but the input data set has not previously been sorted, and an out-of-sequence record has been detected.

- *<V1>* is the ACE address of the out-of-sequence record.
- <V2> is the IFCID of the out-of-sequence record.

Note that, depending on the operational situation, an additional line indicating the location, group, subsystem ID, member, date, and time may be displayed immediately following the message number.

User response

If this record is required, rerun the job without the PRESORTED option.

FPEC4205EAN OUT-OF-SEQUENCE RECORDHAS BEEN FOUND

Explanation

PRESORTED (ENFORCE) has been specified on the GLOBAL command, but the input data set has not previously been sorted, and an out-of-sequence record has been detected. The processing is terminated.

User response

Do one of the following:

- Specify PRESORTED (ACCEPT) to ignore out-ofsequence records and rerun the job.
- Omit the keyword PRESORTED from the GLOBAL command and rerun the job.
- Sort the input data set before invoking DB2 PM and use the sorted data as input.

FPEC4210W NUMBER OF OUT-OF-SEQUENCE RECORDS WAS <V1>

Explanation

GLOBAL PRESORTED (ACCEPT) has been specified, but out-of-sequence records were encountered in the input data.

• <V1> is the number of records discarded.

Note that, depending on the operational situation, an additional line indicating the location, group, subsystem ID, member, date, and time may be displayed immediately following the message number.

User response

Check the message log for details of the records discarded. If necessary, rerun the job without the PRESORTED option.

```
FPEC4215W NUMBER OF OUT-OF-SEQUENCE
RECORDS FOR IFCID <V1> WAS
<V2>
```

Explanation

The program was executed specifying the GLOBAL PRESORTED(ACCEPT) option and out-of-sequence records were encountered. This message shows the number of out-of-sequence records of each IFCID which were encountered. It is recommended that the PRESORTED(ACCEPT) option is only used with the Accounting report set. Out-of-sequence records of other report sets are ignored, and the integrity of the output may be in doubt.

A record is out of sequence if its key (location, timestamp) is less than that of the record with the highest key already processed.

- <V1> is the IFCID.
- <*V*2> is the number of out-of-sequence records.

Note that, depending on the operational situation, an additional line indicating the location, group, subsystem ID, member, date, and time may be displayed immediately following the message number.

User response

When running accounting, no response is necessary. If the ignored out-of-sequence records were required by the report set you requested, rerun the job specifying PRESORTED(NO).

```
FPEC4220WNUMBER OF INVALID RECORDSFOR IFCID V1> WAS
```

Explanation

The program encountered one or more IFCIDs that do not comply with the Db2 definitions. There can be several reasons for this, such as missing data sections or unexpected data section length. The <V1> is the IFCID and <V2> is the number of non-compliant IFCIDs encountered. The accompanying FPEC4225I message advises adding ERRDMPDD DD card to dump invalid IFCIDs.

User response

If necessary, collect diagnostics information in ERRDMPDD DD and provide it to IBM for problem analysis.

FPEC4225I ADD ERRDMPDD DD CARD TO REPORT TRACE DATA IN ERROR

Explanation

This message accompanies message FPEC4220W and appears if no ERRDMPDD DD card supplied for the invalid IFCIDs dumping.

User response

Supply the ERRDMPDD DD card to collect diagnostics information and then contact IBM Technical Support.

FPEC5000E MERGE PROCESSING PHASE HAS BEEN UNSUCCESSFUL

Explanation

The merge processing phase did not complete successfully.

User response

Check for messages detailing the problem.

FPEC5001E	MERGE PROCESSING
	INITIALIZATION FAILED FOR
	<v1></v1>

Explanation

The initialization of merge processing failed for the specified report set.

• <V1> is the name of the report set.

User response

Check for messages detailing the problem.

FPEC5002E<V1> FAILED DURING THE MERGEPROCESSING PHASE

Explanation

The merge processing phase of the specified report set failed. Processing terminates at the end of the merge processing phase or after the merge processing phases of other report set specifications, if present in the job.

• <V1> is the name of the report set.

User response

Check for messages detailing the problem. If the problem recurs, contact IBM support.

FPEC5003I MERGE PROCESSING TERMINATION FAILED FOR <V1>

Explanation

The termination of merge processing failed for the specified report set. Processing continues.

• *<V1>* is the name of the report set.

User response

Check for messages detailing the problem.

FPEC6000E REPORT PROCESSING PHASE HAS BEEN UNSUCCESSFUL

Explanation

The report processing phase did not complete its function successfully.

Check for messages detailing the problem.

FPEC6001E REPORT PROCESSING INITIALIZATION FAILED FOR <V1>

Explanation

The initialization of report processing failed for the specified report set.

• *<V1>* is the name of the report set.

User response

Check for messages detailing the problem.

FPEC6002E </1> FAILED DURING THE REPORT PROCESSING PHASE

Explanation

The report processing phase of the specified report set failed. Processing terminates at the end of the report processing phase or after the report processing phases of other report set specifications, if present in the job.

• *<V1>* is the name of the report set.

User response

Check for messages detailing the problem. If the problem recurs, contact IBM support.

FPEC6003I REPORT PROCESSING TERMINATION FAILED FOR <V1>

Explanation

The termination of report processing failed for the specified report set. Processing continues.

• <*V1>* is the name of the report set.

User response

Check for messages detailing the problem.

FPEC6005S AN ERROR OCCURRED WHILE READING THE RESTORE FILE <V1>. VSAM RETURN CODE <V2>, REASON CODE <V3>

Explanation

None.

- *<V1>* is the name of the RESTORE file.
- <V2> is the VSAM return code.
- *<V3>* is the reason code.

User response

See the appropriate VSAM documentation.

FPEC6010S OPEN FAILED FOR SAVE FILE <V1>, DDNAME IN USE

Explanation

A ddname is specified twice (or more) with conflicting purposes.

• *<V1>* is the name of the Save File data set.

User response

Correct the JCL and rerun the job.

FPEC6011S	OPEN FAILED FOR SAVE FILE
	<v1></v1>

Explanation

An error occurred when opening a data set. The data set exists, but could not be opened.

• <V1> is the name of the Save File data set.

User response

See the previous messages detailing the problem.

FPEC6012STHE INITIAL WRITE TO THE SAVEFILE <V1> FAILED. VSAM RETURNCODE <V2>, REASON CODE <V3>

Explanation

An internal processing error occurred during execution.

- *<V1>* is the ddname for the Save data set.
- <V2> is the VSAM return code.
- <V3> is the VSAM reason code.

User response

See the appropriate VSAM documentation.

FPEC9101S </V1> <V2> USER-TAILORED LAYOUT <V3> COULD NOT BE FOUND, AND IS NOT A RECOGNIZED DEFAULT LAYOUT

Explanation

The user-tailored layout specified does not exist in your DPMPARMS data set.

- *<V1>* is the name of the report set.
- <*V*2> is the function.
- <V3> is the layout name.

Ensure the layout is copied to the DPMPARMS data set.

FPEC9102S </V1> <V2> DEFAULT LAYOUT <V3> COULD NOT BE FOUND WITH THE EXPECTED LOAD MODULE NAME OF <V4>

Explanation

None.

- <V1> is the name of the report set.
- <*V*2> is the function.
- *<V3>* is the layout name.
- <V4> is the load module name.

User response

See your system programmer.

FPEC9103S </V1> <V2> LAYOUT <V3> REQUIRES A MINIMUM PAGE SIZE OF <V4>, THE GLOBAL PAGESIZE IS <V5>

Explanation

None.

- <V1> is the name of the report set.
- <*V*2> is the function.
- *<V3>* is the layout name.
- *<V4>* is the global page size required.
- *<V5>* is the current global page size.

User response

Either tailor the layout to use less space, or increase the global page size.

FPEC9104S MEMBER *<V1>* APPEARS IN DPMPARMS, BUT IS NOT A VALID USER-TAILORED LAYOUT

Explanation

The member *<V1>* was not generated using the UTR feature, and cannot be used.

User response

Generate the layout using UTR.

FPEC9105S MEMBER <V1> IS A CORRUPT USER-TAILORED LAYOUT

Explanation

The member *<V1>* has been edited outside the UTR feature.

User response

Re-create the layout using UTR.

FPEC9106S UNABLE TO ALLOCATE STORAGE TO PERFORM USER-TAILORED REPORTING

Explanation

There was insufficient storage available to continue processing.

User response

Increase the region size and rerun the job.

FPEC9107S UNABLE TO ACCESS THE DPMPARMS PDS DIRECTORY WHEN SEARCHING FOR A USER-TAILORED LAYOUT

Explanation

This is an I/O problem.

User response

See the previous messages detailing the problem.

FPEC9108S MEMBER <V1> APPEARS IN THE DPMPARMS DIRECTORY BUT COULD NOT BE LOCATED IN THE PDS

Explanation

The PDS is corrupt.

• *<V1>* is the DPMPARMS member name.

User response

Re-create the PDS.

FPEC9109S MEMBER <V1> COULD NOT BE READ FROM THE DPMPARMS PDS

Explanation

This is an I/O problem.

• *<V1>* is the DPMPARMS member name.

User response

See the previous messages detailing the problem.

FPEC9110S

<V1> <V2> DEFAULT LAYOUT <V3> CANNOT BE LOADED BECAUSE LOAD MODULE NAME <V4> DOES NOT BELONG TO THE CURRENT PRODUCT VERSION

Explanation

A default layout from an earlier version was detected.

- *<V1>* is the name of the report set.
- <*V*2> is the function.
- *<V3>* is the layout name.
- <*V*4> is the load module name.

User response

Use one of the default layouts supplied with this product.

FPEC9200I <V1> REDUCE COMPLETED. SUMMARY OF REDUCED DATA FOLLOWS

Explanation

None.

• *<V1>* is the name of the report set.

User response

None.

FPEC9201I <V1> REDUCE COMPLETED. NO DATA WAS REDUCED

FPEE - Exception Processing messages

FPEE0001E	EXCEPTION PROCESSING	Explanation
	TERMINATED ABNORMALLY. INTERNAL ERROR IN MODULE	An attempt to write an exception file record failed.
	<v1>, ERROR CODE <v2></v2></v1>	• <i><v1></v1></i> is the ddname for which the failure occurred.
		 <v2> is the return code.</v2>

Explanation

An internal processing condition occurred during execution.

- <*V1>* is the name of the module.
- <*V*2> is the error code.

User response

Rerun the job. If the problem recurs, contact IBM support and quote the error code.

FPEE0012E FILE RECORD WAS NOT WRITTEN. DDNAME = <V1>, RETURN CODE = <V2>

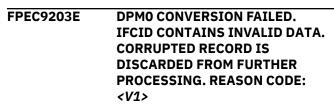
Explanation

None.

• *<V1>* is the name of the report set.

User response

None.



Explanation

An input record contains incorrect data. This input record is discarded from further processing. The corresponding subsystem ID and the record timestamp are included in your JOBSUMDD.

• <*V1>* is the reason code

User response

Check whether your input data is damaged. For example, transmission errors might be the reason for damaged input data. If possible, recollect the data.

If the error remains, specify ERRDMPDD in your Job to collect the corrupted input data in a service dataset. For further details, see Reporting Command Reference.

If the problem persists, contact IBM support.

User response

Check that the DD statement for the ddname is valid. and that there is sufficient space available.

FPEE0014I **EXCEPTIONS LOG FILE** COMPLETE. <V1> RECORDS WRITTEN TO DDNAME <V2>

Explanation

Exception log file processing is completed.

<V1> is the number of records written.

• *<V2>* is the ddname to which the records were written.

User response

None.

FPEE0600S EXCEPTIONAL CONDITION OCCURRED WHILE PROCESSING EXCEPTIONS. LIST STORAGE ALLOCATION FAILED

Explanation

Not enough storage was available to continue exception processing.

User response

Increase the region size.

FPEE0610S EXCEPTIONAL CONDITION OCCURRED WHILE PROCESSING EXCEPTIONS. LIST STORAGE RELEASE FAILED

Explanation

An error occurred when attempting to release storage.

User response

Rerun the job. If the problem recurs, contact IBM support.

FPEE0915WERROR ATTEMPTING TOALLOCATE OR OPEN THE V1>DATA SET.

Explanation

The indicated data set could not be allocated or opened for exception processing. Possible reasons are:

- The data set does not exist.
- The OMEGAMON Collector is not authorized to access the data set.
- The data set has wrong LRECL or RECFM definitions.

User response

Verify the indicated reasons, correct them, and rerun the job. If the problem recurs, contact IBM support.

FPEE0918W THRESHOLD FIELD <V1> IS IN ERROR. EVENT <V2> IS INVALID

Explanation

The field name entered in the exception threshold data set is not valid.

- *<V1>* is the threshold field.
- <V2> is the event.

User response

Correct the field in the exception threshold data set and rerun the job.

FPEE0919W THRESHOLD FIELD <V1> IS IN ERROR. THE FIELD IS NOT VALID FOR ENVIRONMENT <V2>

Explanation

The field name entered in the exception threshold data set is not valid for this environment.

- <V1> is the threshold field.
- *<V2>* is the environment.

User response

Edit the field in the exception threshold data set and rerun the job.

FPEE0920W THRESHOLD FIELD <V1> IS IN ERROR. THE FIELD NAME IS INVALID

Explanation

The field name entered in the exception threshold data set has invalid syntax.

• *<V1>* is the threshold field.

User response

Correct the field in the exception threshold data set and rerun the job.

FPEE0921W THRESHOLD FIELD <V1> IS IN ERROR. FIELD <V2> IS INVALID FOR THIS RELEASE OF DB2

Explanation

The field name entered is not valid for any release of DB2.

- <V1> is the threshold field.
- *<V2>* is the threshold field.

User response

Remove the field from the exception threshold data set.

FPEE0922W THRESHOLD FIELD <V1> IS IN ERROR. FIELD IS INVALID FOR EVENT <V2>

Explanation

The field name entered in the exception threshold data set is not valid for the event specified.

- <V1> is the threshold field.
- <*V*2> is the event.

User response

Change the field name or the event in the exception threshold data set.

FPEE0923W THRESHOLD FIELD <V1> IS IN ERROR. NUMERIC VALUE <V2> NOT VALID

Explanation

A not valid numeric value has been specified for this field in the exception threshold data set.

- *<V1>* is the threshold field.
- *<V2>* is the numeric value.

User response

Change the value or remove the field from the exception threshold data set.

FPEE0924W THRESHOLD FIELD *<V1>* IS IN ERROR. OPERATOR *<V2>* IS INVALID

Explanation

A not valid operator has been specified for this field in the exception threshold data set.

- <V1> is the threshold field.
- *<V2>* is the invalid operator.

User response

Change the specified operator or remove the field from the exception threshold data set.

FPEE0925W THRESHOLD FIELD <V1> IS IN ERROR. FIELD CANNOT BE QUALIFIED

Explanation

The field has been qualified with either a buffer, DDF, or package qualifier, but the field is not a buffer, DDF, or package field. • *<V1>* is the threshold field.

User response

Change or remove the field in the exception threshold data set.

FPEE0926W THRESHOLD FIELD *<V1>* IS IN ERROR. QUALIFIER *<V2>* IS NOT VALID

Explanation

The field can be qualified, but the buffer, DDF, or package qualifier has an incorrect format.

- *<V1>* is the threshold field.
- <V2> is the invalid qualifier.

User response

Change the qualifier or remove the field from the exception threshold.

FPEE0927W THRESHOLD FIELD *<V1>* IS IN ERROR. TIME VALUE *<V2>* IS INVALID

Explanation

A not valid time value has been specified for this field in the exception threshold data set.

- <V1> is the threshold field.
- *<V2>* is the invalid time value.

User response

Change the value or remove the field from the exception threshold data set.

FPEE0928W THRESHOLD FIELD <V1> IS IN ERROR. TIME VALUE IS NOT VALID FOR THIS FIELD

Explanation

A time value was entered, but the field does not have a time format.

• *<V1>* is the threshold field.

User response

Correct the format or remove the field from the exception threshold data set.

FPEE0931W THRESHOLD FIELD <V1> IS IN ERROR. COMPARE BASIS <V2> IS INVALID

The compare basis is not one of 'V', 'M', 'S', 'C', or 'O'.

- <V1> is the threshold field.
- <*V*2> is the invalid compare basis.

User response

Correct the compare basis for the field.

FPEE0932W THRESHOLD FIELD <V1> IS IN ERROR. BOTH VALUES ARE BLANK

Explanation

A non-blank field must be entered in either the problem or warning field.

• <V1> is the threshold field.

User response

Correct the field in the exception threshold data set.

FPEE0942W THRESHOLD FIELD <V1> IS IN ERROR. FIELD IS NOT A VALID EXCEPTION FIELD

Explanation

The field entered cannot be used for exception processing.

• *<V1>* is the threshold field.

User response

Remove the field from the exception threshold data set.

FPEE4001S ERROR INITIALIZING EXCEPTION PROCESSING

Explanation

An error occurred initializing exception processing.

User response

Rerun the job. If the problem recurs, contact IBM support.

FPEE4002I EXCEPTION PROCESSING SUSPENDED. NO DATA

Explanation

All fields in the exception threshold data set are incorrect, or the data set contains no fields.

User response

Add valid fields to the exception threshold data set.

FPEE5100E BOTH WARNING AND PROBLEM VALUES MUST BE SPECIFIED

Explanation

None.

User response

Supply both warning and problem values.

FPEE5200W THRESHOLD FIELD <V1> IS IN ERROR. THE ENVIRONMENT REPORT IS NOT SUPPORTED

Explanation

The field is valid only for batch report, but the problem or warning value is an asterisk. The field is ignored for exception profiling.

• <V1> is the threshold field in error.

User response

Specify a valid threshold value instead of the asterisk.

FPEE5300E	WARNING VALUE MUST BE
	GREATER THAN PROBLEM VALUE

Explanation

None.

User response

Enter a warning value that is greater than the problem value.

FPEE5500I NO VALID INPUT RECORDS ENCOUNTERED

Explanation

No records in the exception threshold data set were valid.

User response

Check the exception threshold data set for invalid field values.

FPEE5604I THRESHOLD DATA SET FROM PREVIOUS RELEASE IS USED

The threshold data set has a format that was valid for prior versions. It has been reformatted to the format of the current version.

User response

None. If you want to avoid this message, use the threshold data set editor to change the format.

FPEE5605I	NO EXCEPTION THRESHOLD
	CALCULATED. REASON CODE
	<v1></v1>

FPEF - Interactive Report Facility messages

FPEF000	This command is not recognized	User response	e
		Correct the input.	
Explanation A not valid command was entered on the command line or via a function key.		FPEF004	<i><v1></v1></i> command not valid in this panel
		Explanation	
User response Enter a valid command.		The command entered on the command line is not valid in this panel.	
FPEF001	This command does not accept parameters	• <i><v1></v1></i> is the o	command.
		User response	e
Explanation		Enter a valid command.	
The command entered on the command line or via a function key does not accept parameters, but parameters were supplied.		FPEF005	Enter a value for Location or Group
		Explanation	
User response	2	Both LOCATION and GROUP fields are blank.	
Correct the inp		- User response	e
FPEF002	This command accepts only a single parameter	•	n either or both fields.
Explanation		FPEF009	Command generation already in progress in this ISPF logical
The command entered on the command line or via a function key only accepts one parameter, but more		screen	
than one was s		Explanation	
User response		the function w	as made to perform IRF selections, but vas already active on this ISPF logical
Correct the input.		screen. You can have only one IRF selection function active on a logical screen at a time.	
FPEF003	This command requires		

User response

Close the application. If the problem recurs, terminate the ISPF logical screen.

FPEF010 Enter a / or <V1> to select

C

FPEF003 i his command requires parameters

Explanation

The command entered on the command line or via a function key required parameters, but none were supplied.

Explanation

The job has ended without having calculated any exception threshold values.

• *<V1>* is the reason code.

The following reason codes are possible:

1

INPUTDD has no valid data.

User response

Provide valid data to INPUTDD and rerun the job.

A value other than a / or a country-designated character was used in the field at the cursor position.

• *<V1>* is the country-designated character.

User response

Enter a / or the country-designated character to select.

FPEF011	Enter one of the listed values

Explanation

A not valid value was entered in the field at the cursor position, and adjacent to the message.

User response

Enter a value from the list displayed in the panel.

FPEF012 Field must be completed

Explanation

The field at the cursor position must be completed.

User response

Enter a value for the field.

FPEF013	Prompt is not available for this	
	field	

Explanation

The PROMPT command is not valid for the field at the cursor position.

User response

Valid options can be determined using the HELP command.

FPEF014 This is not a valid data set name

Explanation

A data set name qualifier must begin with an alphabetic character, @, #, or \$. The remaining characters must be either alphanumeric or a hyphen (-).

User response

Enter a valid data set name.

FPEF015 This is not a valid value for this field

Explanation

The value entered in the field at the cursor position is not valid.

User response

Enter a valid value.

FPEF016	This value must be numeric

Explanation

The value entered in the field at the cursor position is not numeric.

User response

Enter a numeric value.

FPEF017	This value must be numeric in the
	range <i><v1></v1></i> to <i><v2></v2></i>

Explanation

The field at the cursor position contains a numeric value outside the valid range.

- *<V1>* is the lower limit.
- *<V2>* is the upper limit.

User response

Enter a numeric value in the valid range.

FPEF018 This is not a valid name

Explanation

A name must begin with an alphabetic character, @, #, or \$. The remaining characters must be alphanumeric.

User response

Enter a valid name.

FPEF019 Enter 1 for yes or 2 for no

Explanation

A value other than 1 or 2 was used in the field at the cursor position.

User response

Enter 1 or 2.

FPEF020 Enter a / or < more items f

Enter a / or <V1> to select one or more items from the list

A value other than / or a country-designated character was used in the field at the cursor position.

• *<V1>* is the country-designated character.

User response

Enter a / or a country-designated character to select.

FPEF021 Enter a / or <V1> to select, or overtype with space to delete

Explanation

A value other than / or a country-designated character was used in the field at the cursor position.

• *<V1>* is the country-designated character.

User response

Enter a / or a country-designated character to select.

FPEF022 No Type matches this value. Valid types are IRLMREQ, CLAIMREQ, DRAINREQ, PLOCKREQ, IRLMSUSP, DRAINSUSP, LATCHSUSP, IRLMRES, DRAINRES, LATCHRES, TIMEOUT, DEADLOCK, LOCKSUMMARY, and LOCKAVOID

Explanation

A value other than those listed in the message was used in the field at the cursor position.

User response

Enter a correct value.

FPEF023 Enter a / or <*V1>* to browse or edit extension information

Explanation

A value other than / or a country-designated character was used in the field at the cursor position.

• *<V1>* is the country-designated character.

User response

Enter a / or a country-designated character to select.

FPEF024 No Resource Type matches this value. Valid Resource Types are DATAPAGE, DATABASE, DATASET, PAGESET, INDEX, TABLE, SKCT, SKPT, COLLECT, DRAIN, ROW, and OTHER

Explanation

A value other than those listed in the message was used in the field at the cursor position.

User response

Enter a correct value.

FPEF025	Enter a / or <i><v1></v1></i> to add a new
	entry

Explanation

A value other than / or a country-designated character was used in the field at the cursor position.

• *<V1>* is the country-designated character.

User response

Enter a / or a country-designated character to select.

FPEF027 Select only one item from the list

Explanation

Either no selection was made from the list, more than one item was selected from the list, or a character other than / or a country-designated character was used to select a list item.

User response

Select only one item from the list by entering a / or a country-designated character.

```
FPEF028 The group or list selection is being
deleted because it had no
associated Include or Exclude
values
```

Explanation

No INCLUDE/EXCLUDE values were specified for the GROUP or LIST name.

User response

None.

FPEF029 Range is not applicable to this identifier

Explanation

Range is not valid for this identifier.

User response

Remove the range specification.

FPEF030

This location starts with a < but has no > at the end

Explanation

None.

User response

Enter the 'greater than' sign at the end of the location (locations can be enclosed in 'less than' (<) and 'greater than' (>) symbols).

FPEF031 No Thread Type matches this field value. Valid Thread Types are ALLIED, ALLIED_DIST, and DBAT

Explanation

The thread type entered does not match any valid thread type.

User response

Enter a correct value.

FPEF032 Both value 1 and value 2 are specified - either set type to 3 or remove value 2

Explanation

Because range values have been entered, type should not be entered.

User response

Either set type to 3 or remove the range value 2.

FPEF033 This value must be hexadecimal representation (0-9, a-f)

Explanation

The field at the cursor position must contain a character representation of a hexadecimal value. Valid characters are 0 to 9 and A to F.

User response

Correct the input.

FPEF034 This value must have a length of <V1> exactly

Explanation

The field at the cursor position must contain a set number of characters.

• *<V1>* is the required number of characters.

User response

Correct the input.

FPEF035	The maximum length for this value
	is <i><v1></v1></i>

Explanation

The field at the cursor position contains an entry that is too long.

• *<V1>* is the maximum number of characters.

User response

Correct the input.

FPEF036	Generic * is not allowed with
	Group and List names

Explanation

You cannot use the generic form (*) in GROUP or LIST names.

User response

Correct the input.

FPEF037	Group and List values must start
	with a character (A-Z)

Explanation

None.

User response

Correct the input.

FPEF038 Generic * can only suffix a range value

Explanation

For ranges, the generic character * can only be the last character. For example, ABC* is valid; AB*D is not.

User response

Correct the input.

FPEF039 The TO range must be greater than the FROM range

Explanation

None.

User response

Correct the input.

FPEF040	Year must be numeric in the range	User response		
0 to 99		Enter a correct value.		
Explanation		FPEF046	Fractions must be numeric in the	
None.			range 0 to 99	
		Explanation		
User response	value	None.		
FPEF041	Month must be numeric in the	User response		
range 1 to 12		Correct the input	t	
Evolopation		FPEF047	Timezone adjustment sign must be	
Explanation None.			+ or -	
NUTIE.		Explanation		
User response		None.		
Enter a correct	value.			
FPEF042	Day must be numeric in the range	User response		
	1 to 31	Correct the inpu	t.	
Explanation None.		FPEF048	Minutes must be numeric in the range 00 to 59	
		Explanation		
User response		None.		
Enter a correct	value.			
FPEF043	Hours must be numeric in the range 0 to 23	User response		
		Enter a correct v		
Explanation		FPEF049	Specify the FROM range	
None.		Explanation		
User response		None.		
Enter a correct	value.	User response		
FPEF044	Minutes must be numeric in the	Enter the FROM	range.	
	range 0 to 59	FPEF051	The day value is invalid for this	
Explanation			month and year combination	
None.		Explanation		
llear rosponso		None.		
User response Enter a correct	value			
	Seconds must be numeric in the	User response		
FPEF045	seconds must be numeric in the range 0 to 59		, month, and year combination.	
Explanation		FPEF052	The end date must be later than or equal to the start date	
-			·····	
None.				

None.

User response

Change the start date or end date to comply.

FPEF053	The end time must be later than or
	equal to the start time

Explanation

None.

User response

Change the start time or end time to comply.

		– Explanation
FPEF054	The end date and time must be	
	later than or equal to the start	The maximum length of the package ID exce
	date and time	characters.

Explanation

None.

User response

Change the start date and time or end date and time to comply.

FPEF055 When NONE is selected, other selections are not valid. Either delete NONE or delete all remaining selections

Explanation

None.

User response

Delete NONE or delete all remaining selections.

FPEF056 The maximum length for the location id part of package name is 16. Package name comprises location.collection.package

Explanation

The maximum length of the location ID exceeds 16 characters.

User response

Enter a location ID up to 16 characters in length.

FPEF057 The maximum length for the collection id part of package name

is 18. Package name comprises location.collection.package

Explanation

The maximum length of the collection ID exceeds 18 characters.

User response

Enter a collection ID up to 18 characters in length.

The maximum length for the FPEF058 package id part of package name is 18. Package name comprises location.collection.package

eeds 18

User response

Enter a package ID up to 18 characters in length.

FPEF059 Package name can only be comprised of 3 parts: location id, collection id, and package id

Explanation

None.

User response

Correct the input.

FPEF060 <V1>

Explanation

This message is returned by the LMINIT service of ISPF/PDF Library Access Services or the LISTDSI function of TSO/E. The message can be accompanied by other messages.

<V1> is the text of the message.

User response

Correct the problem indicated by the message.

FPEF061	Data set organization must be
	partitioned

Explanation

A not valid data set was specified when saving or recalling IRF selections. The data set was not partitioned.

Correct the data set specifications.

FPEF062	Data set must contain 80 byte
	fixed length records

Explanation

A not valid data set was specified when saving or recalling IRF selections. The specified data set does not contain 80-byte fixed length records.

User response

Correct the data set specification.

FPEF063 Data set is empty

Explanation

The data set specified when recalling IRF selections contains no data.

User response

Specify another data set.

FPEF064

Explanation

The member specified in the recall request for IRF selections was not found.

Member not found

User response

Correct the data set and member specifications.

FPEF065 The specified pattern produced no matching members

Explanation

A pattern with no matching members was specified when recalling IRF selections.

User response

Specify another pattern or member name.

FPEF066 Member does not contain a valid IRF selection table

Explanation

When recalling IRF selections, the selected member did not contain an IRF selection table.

User response

Correct the data set and member specifications.

FPEF067 Replacement canceled

Explanation

When saving IRF selections, a member name was specified that already existed, and the user requested that the member not be replaced.

User response

None.

FPEF068 Member name must be blank for a sequential data set

Explanation

When trying to save a job stream, a member name was specified for a sequential data set.

User response

Blank the member name.

FPEF069	Member name must be specified
	for partitioned data set

Explanation

When trying to save a job stream, a member name was not specified for a partitioned data set.

User response

Enter the member name.

FPEF070	Job stream replaced in <v1></v1>

Explanation

The job stream was successfully saved to an existing data set. The previous contents were replaced.

• *<V1>* is the name of the data set where the job stream was replaced.

User response

None.

Explanation

Job stream save or replace function failed. This is typically accompanied by other messages indicating the problem.

• *<V1>* is the name of the data set where the job stream was being saved.

Correct the problems indicated by the accompanying messages.

FPEF072 Job stream saved into </1>

Explanation

The job stream was successfully saved.

• *<V1>* is the name of the data set where the job stream was saved.

User response

None.

FPEF073 IRF selection <V1> recalled from <V2>

Explanation

IRF selections were successfully recalled.

- *<V1>* is the name of the member that contained the selections.
- *<V2>* is the name of the data set that contained the selections.

User response

None.

FPEF074	IRF selection <v1> saved into</v1>
	<v2></v2>

Explanation

IRF selections were successfully saved into a PDS member.

- *<V1>* is the name of the member.
- *<V2>* is the name of the partitioned data set.

User response

None.

FPEF075	IRF selection <v1> replaced in</v1>
	<v2></v2>

Explanation

IRF selection was successfully saved to an existing data set. The previous member contents were replaced.

- *<V1>* is the name of the member where the selections were replaced.
- <*V*2> is the name of the data set where the selections were replaced.

User response

None.

```
FPEF076 Unable to save selections in data
set <V1>. ISPF message is: <V2>
```

Explanation

An error was encountered when saving your selections.

- *<V1>* is the name of the data set where the selections were being saved.
- *<V2>* is the error message returned by ISPF.

User response

Correct the error indicated by the ISPF message.

FPEF077	Unable to open data set

Explanation

An error occurred in opening the data set.

User response

Ensure that the data set exists.

FPEF078 Edit error, data may not have been saved correctly

Explanation

A severe error occurred when editing the data set. The data may not have been saved correctly.

User response

Browse the data set using ISPF to check if the data has been successfully saved. If this is not the case, correct the edit error and try again.

```
FPEF079 This field needs to be qualified
with a group buffer pool ID
```

Explanation

A group buffer pool ID qualifier is required for this field name.

User response

Correct the input.

FPEF080	Field identifier invalid - use
	PROMPT command for a list

The field identifier at the cursor position is not valid. Use the PROMPT command to select from a list of valid values.

User response

Correct the input.

FPEF081	This field needs to be qualified
	with a buffer pool ID

Explanation

A buffer pool ID qualifier is required for this field name.

User response

Correct the input.

FPEF082	This field must not have a gualifier

Explanation

A buffer pool qualifier is not valid for this field name.

User response

Correct the input.

FPEF083	Field qualifier invalid - use
	PROMPT command for a list

Explanation

The qualifier at the cursor position is not valid. Use the PROMPT command to select from a list of valid values.

User response

Correct the input.

FPEF084	The qualifier must be a location
	name or omitted

Explanation

The qualifier at the cursor position should be a location name or not specified.

User response

Correct the input.

FPEF085	Location name must begin with a
	character

Explanation

None.

User response

Correct the input.

Correct the input.	
FPEF086	Location name must only contain letters, digits, and national characters
Explanation	
None.	
User response	
Correct the input.	
FPEF087	The qualifier must be a valid package name or omitted
Explanation	
None.	
User response	
Correct the input.	
FPEF088	This field must be qualified with a Resource Limit Facility qualifier
Explanation	
None.	
User response	
Correct the input.	
FPEF089	Enter field name before using PROMPT command on qualifier
Explanation	
None.	
User response	
Enter a field name	e, then use PROMPT.
FPEF090	Qualifier for this field is optional. No list is available
Explanation	
None.	
User response	
None.	

An error occurred while trying to view the command stream.

• <*V1>* is the text of the ISPF message.

User response

Correct the problem indicated by the ISPF message.

FPEF092	There is nothing to BROWSE for
	the selection

Explanation

There is no data available for the BROWSE command to process.

User response

Ensure that selections or entries have been made before using the BROWSE command.

FPEF093	Job submission has been
	successful

Explanation

The job has been successfully submitted in background execution mode.

User response

None.

Explanation

The job submission in background execution mode has not been successful. This message is preceded by one or more TSO/E messages.

User response

See *z/OS TSO/E Messages* for an explanation of the TSO/E messages. Correct the problem indicated by the TSO/E messages.

FPEF095	'*' is not permitted for this
	function

Explanation

None.

User response

Correct the input.

FPEF100

Groups are not allowed for this identifier

Explanation

The identifier supplied cannot be used in a GROUP specification.

User response

Use a valid identifier in the GROUP specification.

FPEF101	Lists are not allowed for this
	identifier

Explanation

The identifier supplied cannot be used in a LIST specification.

User response

Use a valid identifier in the LIST specification.

FPEF102	Groups are not allowed within Groups
Explanation	
None.	
User response	
Correct the input.	
FPEF103	You cannot add and select or delete entries at the same time
Explanation	
None.	
User response	
Correct the input.	
FPEF104	Identifiers have been repeated
Explanation	
More than one sp been used.	ecification of the same identifier has
User response	
Correct the input.	
FPEF105	Location must be alphanumeric beginning with an alphabetic character
Explanation	
A pot valid locatio	on was specified.
A HOL VALIU LOCALIC	n was specifica.

User response	9	FPEF113	DUMMY cannot be part of
Correct the inp	put.	concatenated data sets	
FPEF106	Select numbers from the code list	Explanation	
Explanation		DUMMY cannot be concatenated with other data sets.	
None.		User response	
User response	2		DUMMY as a specified data set for
-	from the list shown.	concatenation.	
FPEF107	Utility allows only one group of up to three order selections. Use	FPEF114	This DDNAME cannot have concatenated data sets
	Order 1 only	Explanation	
Explanation		You cannot cor	ncatenate output or VSAM data sets.
	ivity report set only allows the first group	User response	
of identifiers to	o be selected.	Specify only on	e data set for this ddname.
User response	2	FPEF115	This is not in valid JCL format
Specify up to t	hree identifiers in the <i>Order</i> 1 row only.	Explanation	
FPEF110	This file cannot be directed to the terminal	•	rror has been detected.
Explanation		User response	
	ioned data sets cannot be directed to	Correct the inp	ut.
the terminal.		FPEF116	Extension information exists. You cannot remove the first line
User response	e ta set information.	Explanation	
FPEF111	This file cannot be directed to SYOUT	Multiple data s	et information lines exist. Data set ist be present on the first line.
Explanation		User response	1
•	or partitioned data sets cannot be SOUT.	Either erase all line.	lines or add information on the first
User response		FPEF117	Extension information exists. Not all lines are in the same format
-	= ta set information.		au unes are in the same format
FPEF112	This file cannot be set to DUMMY	Explanation	
Explanation		set information format. Howev	et information lines exist. The first data I line has been changed into a different er, the subsequent lines are still in the
DUMMY canno data sets.	t be specified for VSAM or partitioned	original format	
User response		User response	
-	z ta set information.		he first line back into the original nge the subsequent lines into the same irst line.

FPEF119 Enter data set information before requesting extension data

Explanation

Extension information can only be requested in foreground if the data set information contains a data set name.

User response

Remove the select action code from the field or change the data set information to a data set name.

Explanation

The file could not be allocated. This message is preceded by TSO/E messages.

User response

See *z/OS TSO/E Messages* for an explanation of TSO/E messages. Correct the error indicated by the TSO/E messages.

FPEF121	DDNAME SYSIN could not be
	allocated

Explanation

The SYSIN file containing the command stream could not be allocated. This message is preceded by TSO/E messages. See *z/OS TSO/E Messages* for an explanation of TSO/E messages.

User response

Correct the error indicated by the TSO/E messages.

FPEF122 DDNAMEs could not be freed

Explanation

Files could not be freed.

User response

Correct the error indicated by the TSO/E messages and free the files.

FPEF123	DB2 PM has been executed.
	Return code was <v1></v1>

Explanation

A foreground execution has completed its function.

• *<V1>* is the return code.

User response

None.

FPEF124 <V1>

Explanation

An error was detected when attempting to run the application in foreground execution mode. This message is preceded by TSO/E messages.

• <V1> is the text of the message.

User response

See *z/OS TSO/E Messages* for an explanation of TSO/E messages.

FPEF125	Data set <i><v1></v1></i> is empty

Explanation

An attempt has been made to browse an output data set specified during foreground execution, which contains no data.

• *<V1>* is the name of the output data set.

User response

None.

FPEF126	Unable to browse data set. ISPF
	message is: <i><v1></v1></i>

Explanation

An error occurred while attempting to browse the data set.

• *<V1>* is the text of the ISPF message.

User response

Correct the error indicated by the ISPF message.

FPEF127 Performance Expert has been invoked - please stand by

Explanation

The application is started in foreground execution mode.

User response

None.

FPEF128 This information format cannot have extension information

An attempt has been made to specify extension information for an output data set in foreground mode. Only input data sets can have extension information.

User response

Correct the input.

FPEF130 </V1> is not a valid action code. Valid codes are: /, <V2>, I, R, D, C, M, A, and B

Explanation

An action code other than those listed was used.

- *<V1>* is the invalid action code.
- *<V2>* is the country-designated character.

User response

Use a valid action code.

FPEF131 </V1> is not a valid action code. Valid codes are: I, R, D, C, M, A, and B

Explanation

An action code other than those listed was used.

• *<V1>* is the invalid action code.

User response

Use a valid action code.

FPEF132 Use I action code to insert rows. Use Insert only when no rows exist

Explanation

None.

User response

Use I to insert rows.

FPEF133

Explanation

None.

User response

Specify a valid sort column.

FPEF134	Invalid FIND command. Syntax:
	'Find column argument (operator)'

Invalid SORT column specified

Explanation

None.

User response

Correct the syntax.

FPEF135	Invalid FIND column specified	
Explanation		
None.		
User response		
Specify a valid fir	nd column.	
FPEF136	Invalid FIND operator. Valid operators are: EQ, NE, LT, GE, GT, and LE	
Explanation		
None.		
User response		
Specify a valid op	perator.	
FPEF137	Move/Copy is pending. Complete MOVE or COPY command, or 'RESET' command	
Explanation		
None.		
User response		
Complete the MC	OVE or COPY command or use RESET.	
FPEF138	<v1> is not a valid line command. Either correct it or blank it out</v1>	
Explanation		
None.		
• <i><v1></v1></i> is the invalid line command.		
User response		
Correct the input	or blank it out.	
FPEF140	Command conflict. Complete BLOCK command before entering other commands	
Explanation		
None.		

User response Complete the BL	OCK command	FPEF151	User ID should be 8 characters or less
FPEF141	BLOCK command has an invalid amount	Explanation None.	
Explanation		User response	
None.		-) with a length of 8 characters or less.
User response		FPEF152	Table name should be 10
Correct the input			characters or less
FPEF142	BLOCK command incomplete.	- Explanation	
	Enter a matching command to complete the BLOCK command pair	None.	
		User response	
Explanation None.		Specify TABLE less.	NAME with a length of 10 characters or
User response Correct the input		FPEF153	KEEPDICTIONARY should not be specified without the TABLE command
FPEF143	BLOCK command has an invalid	- Explanation	
Explanation	numeric amount	KEEPDICTION Therefore, KEE	ARY is a subcommand of TABLE. PDICTIONARY is meaningless unless fied TABLE as well.
None.		User response	
User response Correct the input		Specify KEEPD command.	ICTIONARY together with the TABLE
FPEF144	An RR command has an invalid amount	FPEF501	This character is invalid. Valid characters are A-Z, @, #, \$, and *
Explanation		Explanation	
None.		position. Valid	racter has been entered at the cursor characters are identified in the message
User response		text.	
Correct the input		User response	
FPEF150	REPLACE should not be specified without the TABLE command	Correct the inp	ut.
Explanation		FPEF502	This character is invalid. Valid characters are A-Z, @, #, and \$
REPLACE is a subcommand of TABLE. Therefore,		Explanation	
REPLACE is mean TABLE as well.	REPLACE is meaningless unless you have specified TABLE as well.		racter has been entered at the cursor characters are identified in the message
User response		text.	

Specify REPLACE together with the TABLE command.

Correct the input.

FPEF503 This chara characters

This character is invalid. Valid characters are A-Z, 0-9, @, #, \$, _, -, and *

Explanation

A not valid character has been entered at the cursor position. Valid characters are identified in the message text.

User response

Correct the input.

FPEF504 No connection type matches this field value. Valid connection types are TSO, DB2CALL, CICS®, DLI-BTCH, IMS-MPP, IMS-BMP, IMS-TBMP, IMS-CNTL, SYST-DIR, and APPL-DIR

Explanation

A not valid connection type has been entered. The valid connection types are identified in the message text.

User response

Correct the input.

FPEF505 Location name begins with a < and must end with a > or *

Explanation

Location names can be enclosed in 'less than' (<) and 'greater than' (>) symbols. The name at the cursor position did not end with a > or a *

User response

Correct the input.

FPEF506 This character is invalid. Valid characters are A-Z, @, #, \$, <, and *

Explanation

A not valid character has been entered at the cursor position. Valid characters are identified in the message text.

User response

Correct the input.

FPEF507

This character is invalid. Valid characters are A-Z, 0-9, @, #, \$, _, and –

Explanation

A not valid character has been entered at the cursor position. Valid characters are identified in the message text.

User response

Correct the input.

FPEF508 Location name begins with a < and must end with a >

Explanation

Location names can be enclosed in 'less than' (<) and 'greater than' (>) symbols. The name at the cursor position did not end with a >.

User response

Correct the input.

FPEF509	An * may not be followed by other
	characters

Explanation

An * can only appear on its own without any following characters.

User response

Correct the input.

```
FPEF510 This character is invalid. Valid
characters are A-Z, 0-9, @, #, $, _,
-, * and .
```

Explanation

A not valid character has been entered at the cursor position. Valid characters are identified in the message text.

User response

Correct the input.

FPEF511	This character is invalid. Valid
	characters are A-Z, 0-9, @, #, \$, <,
	and *

A not valid character has been entered at the cursor position. Valid characters are identified in the message text.

User response

Correct the input.

FPEF512 This character is invalid. Valid characters are A-Z, 0-9, @, #, \$, and *

Explanation

A not valid character has been entered at the cursor position. Valid characters are identified in the message text.

User response

Correct the input.

FPEF600 Editing already in progress in this ISPF logical screen

Explanation

An attempt was made to perform Data Set Maintenance, but the function was already active on this ISPF logical screen. You can have only one Data Set Maintenance selection function active on a logical screen at a time.

User response

Close, then restart the application. If the problem recurs, terminate the ISPF logical screen.

FPEF601 <V1>

Explanation

An error was detected when opening a data set using Data Set Maintenance. This message is accompanied by ISPF or TSO/E messages.

• <V1> is the ISPF or TSO/E message text.

User response

See the OS/390[®] ISPF Services Guide or z/OS TSO/E Messages for specific message information. Correct the errors indicated by the messages.

FPEF602 Member name should not be specified

Explanation

The correlation data set that is being used by Data Set Maintenance is sequential and does not require a member name.

User response

Correct the input.

FPEF603 Member name required when data set is partitioned

Explanation

The correlation data set which is being used by Data Set Maintenance is partitioned and requires a member name to be specified.

User response

Correct the input.

FPEF604	Data set must be partitioned
---------	------------------------------

Explanation

The DPMPARMS data set must be partitioned.

User response

Correct the data set specification.

FPEF606	Data set record format must be
	fixed

Explanation

The correlation and DPMPARMS data sets must have fixed-length records.

User response

Correct the data set specification.

FPEF607	Data set record format must be
	variable

Explanation

The exception threshold data set must have variablelength records.

User response

Correct the data set specification.

FPEF608	An error occurred while updating the data set. ISPF message is:
	<v1></v1>

An unexpected error occurred when updating the data set. This can be accompanied by other messages.

• *<V1>* is the ISPF message text.

User response

Correct the condition indicated by the other messages and try again.

anu try again.	
FPEF609	Member is being updated by you or another user
Explanation	
None.	
User response	
Wait until the mer	nber is available.
FPEF610	Offset field must be numeric in the range of 0 to 11
Explanation	
None.	
User response	
Correct the input.	
FPEF611	Length field must be numeric in the range of 1 to 8
Explanation	
None.	
User response	

Correct the input.

FPEF612 Length value required when offset is specified

Explanation

None.

User response

Correct the input.

FPEF613 Offset value required when lengt is specified

Explanation

None.

User response

Correct the input.

Correct the inpu	Ι.
FPEF614	Sum of offset and length cannot exceed 12 bytes
Explanation	
None.	
User response	
Correct the inpu	ıt.
FPEF616	Specify all blanks or all zeros for default translation
Explanation	
None.	
User response	
Correct the inpu	ıt.
FPEF617	Length field must be numeric in the range of 0 to 8
Explanation	
None.	
User response	
Correct the inpu	ıt.
FPEF618	Error initializing correlation processing. Error detected in member CORRDATA in data set <v1></v1>
Explanation	
An error was det data set.	tected in the correlation translation
• <i><v1></v1></i> is the na	ame of the data set.
	orrect specification of the parameters, Correlation Translation Data Set
User response	
See the previous problem.	sly issued messages to solve the

Explanation		FPEF629	Warning must be greater than
None.			problem when compare is '<'
User response		Explanation	
Correct the inp	ut.	You cannot spec warning when th	ify a higher value for problem than for
FPEF624	Compare must be '>' or '<'	warning when th	
Evolution		User response	
Explanation None.		Correct the input	t.
		FPEF630	DB2 names must begin with a letter
User response			
Correct the inp		Explanation	
FPEF625	Value cannot be a negative number	None.	
Explanation		User response	
None.		Correct the input	
		FPEF631	Invalid character found in DB2 name
User response			
Correct the inp	ut.	Explanation	
FPEF626	Value cannot be zero when compare is '<'	None.	
Explanation		User response	
None.		Correct the input	t.
		FPEF632	There is no entry following the one currently displayed
User response Correct the input	+	Funlanation	
·		Explanation	d the last panel of execution field
FPEF627	A value must be specified for warning, problem, or both	details.	d the last panel of exception field
Explanation		User response	
None.		None.	
User response		FPEF633	There is no previous entry, this is the first entry
Correct the inp	ut.		-
FPEF628	Warning must be less than	Explanation	· · · · · · · · · · · · · · · · · · ·
	problem when compare is '>'	You have reache details.	d the first panel of exception field
Explanation		User response	
You cannot specify a higher value for warning than for problem when the operator is >.		None.	
אוסטיפווו אוופוו		FPEF634	The format of the exception
User response		I F LI 034	threshold data set will be
	ut.		converted to the current format

Explanation		User response	
None.		Correct the data set specification.	
User response		FPEF652	Data set should be sequential or partitioned
None. If you wis F12.	sh to prevent the conversion, press	Explanation	
		-	
FPEF640	Location names should begin with a letter	An exception t partitioned.	hreshold data set must be sequential o
Explanation		User response	e
None.		Correct the da	ta set specification.
User response		FPEF653	Logical record length must be 80
Correct the inpu	ıt.	Explanation	
FPEF641	Invalid character found in location name	correlation tra	been specified for location or nslation data set maintenance which a logical record length of 80.
Explanation			
None.		User response	e
		Correct the data set specification.	
User response		FPEF654	Unable to enqueue data set. ISPF
Correct the inpu	ıt.		message is: <i><v1></v1></i>
FPEF642	Enter either 1 or 2	Explanation	
Explanation			red while attempting to enqueue the ested for data set maintenance.
None.		• <i><v1></v1></i> is the t	text of the ISPF message.
User response		User response	9
Correct the inpu	ıt.	-	ror indicated by the ISPF message.
FPEF643	Package fields are not supported per commit, minute, or second basis	FPEF701	This value must be a percentage, for example 10.00 is 10%
Explanation		Explanation	
None.		None.	
User response		User response	e
Correct the inpu	ıt.	Correct the inp	out.
FPEF651	Logical record length should be at least 184	FPEF702	This is an incorrect SYOUT specification for foreground processing
Explanation		-	
An exception th	reshold data set must have a record	Explanation	
length of 184 or		None.	

Correct the input.

FPEF703 This is an input data set and cannot be directed to SYOUT

Explanation

None.

User response

Correct the input.

FPEF704 This is an incorrect SYOUT specification for background processing

Explanation

None.

User response

Correct the input.

FPEF990 The application identifier <V1> is incorrect

Explanation

You are invoking an EXEC with a NEWAPPL of FPEF. You should not invoke this EXEC with the NEWAPPL keyword.

• <V1> is FPEF.

User response

Delete the copy of FPEFPROF in your ISPF profile data set, then invoke this EXEC again.

FPEF991 This application dialog is executing on an unsupported release of ISPF

Explanation

You are executing OMEGAMON XE for DB2 PE on a release of ISPF before version 3 release 5.

User response

The minimum requirement for the current OMEGAMON XE for DB2 PE version is ISPF 3.5.

FPEF992 The ISPF command table is not current

Explanation

The EXIT and CANCEL commands are not defined in the ISPF command table ISPCMDS. The most common reason for the missing commands is that in a prior release of ISPF (which did not have the commands EXIT and CANCEL) the ISPCMDS command table was customized. When the updated release of ISPF was installed, rather than customizing the new ISPCMDS command table, the one for the previous release was carried over.

User response

Install the correct version of ISPCMDS and perform whatever customization is necessary.

FPEF993	The RKO2EXEC library is not
	available

Explanation

The RKO2EXEC library has not been allocated to either the SYSEXEC or SYSPROC files. This problem should only occur in an MVS/XA environment.

User response

If your environment is MVS/XA, ensure that the RKO2EXEC library (or its contents) is available in either the SYSEXEC or SYSPROC files. If your environment is not MVS/XA, then the FPEJINIT EXEC has been incorrectly modified or the installation of OMEGAMON XE for DB2 PE is incomplete. See your system programmer for assistance.

FPEF994 The application profile pool is unusable

Explanation

The FPEFPROF member in your ISPF profile data set does not contain the name of the OMEGAMON XE for DB2 PE profile extension pool. This situation should only occur when the FPEFPROF member was created by an application other than OMEGAMON XE for DB2 PE, or the product version of the FPEFPROF has been corrupted.

User response

Delete the FPEFPROF member from your ISPF profile data set and then restart OMEGAMON XE for DB2 PE. If the problem recurs, contact IBM support.

FPEF995	Incompatible application profile
	pool detected

The currently active OMEGAMON XE for DB2 PE profile extension pool is incompatible with the OMEGAMON XE for DB2 PE application being started. This can happen when ISPF opens profile extension pools in shared mode, so the first opened pool is used by all subsequent executions of OMEGAMON XE for DB2 PE. OMEGAMON XE for DB2 PE releases are only backward compatible, not forward compatible.

User response

Start the latest release level OMEGAMON XE for DB2 PE application first, then start other OMEGAMON XE for DB2 PE applications.

FPEF996	Incompatible code levels
	detected. The executable code is

FPEI - I/O Activity report set messages

FPEI0001W	I/O ACTIVITY IS MISSING THE
	END RECORD FOR IFCID <v1>.</v1>
	EVENT IS BUFFER POOL READ

Explanation

The beginning of the buffer pool read event was detected during I/O activity reduction, and no matching end event was found. The record is ignored.

• *<V1>* is the begin-event record identification number.

User response

None.

FPEI0002W I/O ACTIVITY IS MISSING THE END RECORD FOR IFCID <V1>. EVENT IS BUFFER POOL WRITE

Explanation

The beginning of the buffer pool write event was detected during I/O activity reduction, and no matching end event was found. The record is ignored.

• *<V1>* is the begin-event record identification number.

User response

None.

FPEI0003W I/O ACTIVITY IS MISSING THE END RECORD FOR IFCID <V1>. EVENT IS EDM POOL REQUEST

Explanation

The release level of the Host Online Monitor application executable code is not the same as the release of the panels, messages, and tables.

- *<V1>* is the release of the executable code.
- *<V2>* is the release of the panels, messages, and tables.

User response

Ensure that the correct value has been specified for the system LNKLST concatenation option during the customization of interactive defaults. Ensure also that the FPEJINIT EXEC procedure has been customized correctly.

Explanation

The beginning of the EDM pool request event was detected during I/O activity reduction, and no matching end event was found. The record is ignored.

• *<V1>* is the begin-event record identification number.

User response

None.

FPEI0004W I/O ACTIVITY IS MISSING THE END RECORD FOR IFCID <V1>. EVENT IS BSDS/ACTIVE LOG READ I/O

Explanation

The beginning of the BSDS/active log Read I/O event was detected during I/O activity reduction, and no matching end event was found. The record is ignored.

• *<V1>* is the begin-event record identification number.

User response

None.

FPEI0005W	I/O ACTIVITY IS MISSING THE
	END RECORD FOR IFCID <v1>.</v1>
	EVENT IS ACTIVE/ARCHIVE LOG
	NON-I/O WAIT

The beginning of the active/archive log non-I/O wait event was detected during I/O activity reduction, and no matching end event was found. The record is ignored.

• <*V1>* is the begin-event record identification number.

User response

None.

FPEI0006W I/O ACTIVITY IS MISSING THE END RECORD FOR IFCID <V1>. EVENT IS ACTIVE LOG WRITE I/O

Explanation

The beginning of the active log Write I/O event was detected during I/O activity reduction, and no matching end event was found. The record is ignored.

• *<V1>* is the begin-event record identification number.

User response

None.

FPEI0007W I/O ACTIVITY IS MISSING THE END RECORD FOR IFCID <V1>. EVENT IS ARCHIVE LOG WRITE I/O

Explanation

The beginning of the archive log Write I/O event was detected during I/O activity reduction, and no matching end event was found. The record is ignored.

• *<V1>* is the begin-event record identification number.

User response

None.

FPEI0008W I/O ACTIVITY IS MISSING THE END RECORD FOR IFCID <V1>. EVENT IS ARCHIVE LOG READ I/O

Explanation

The beginning of the archive log Read I/O event was detected during I/O activity reduction, and no matching end event was found. The record is ignored.

• <*V1>* is the begin-event record identification number.

User response

None.

FPEI0009W I/O ACTIVITY IS MISSING THE END RECORD FOR IFCID <V1>. EVENT IS BSDS WRITE I/O

Explanation

The beginning of the BSDS Write I/O event was detected during I/O activity reduction, and no matching end event was found. The record is ignored.

• *<V1>* is the begin-event record identification number.

User response

None.

```
FPEI0100S THE SPECIFIED ORDERING
SEQUENCE IS NOT SUPPORTED.
```

Explanation

If the ordering sequence contains PARTNBR together with other criteria the buffer pool report will only be ordered and created if PARTNBR is preceded by PAGESET.

User response

If PARTNBR is your favourite criteria then specify an order sequence that contains PAGESET before PARTNBR. Then rerun the job.

FPEI0600S EXCEPTIONAL CONDITION OCCURRED WHILE PROCESSING I/O ACTIVITY. MAIN STORAGE ALLOCATION FAILED

Explanation

There was insufficient storage available to continue processing.

User response

Increase the region size and rerun the job.

FPEI0610S EXCEPTIONAL CONDITION OCCURRED WHILE PROCESSING I/O ACTIVITY. MAIN STORAGE RELEASE FAILED

Explanation

An attempt to release main storage failed.

Rerun the job. If the problem recurs, contact IBM support.

FPEI0750S PUT FUNCTION FAILED ON DDNAME <V1> WHILE EXTERNALIZING REDUCED RECORDS

Explanation

An error occurred when writing records to the I/O activity REDUCE work data set.

• <V1> is the ddname.

User response

Check for system messages detailing the problem.

FPEI1241II/O ACTIVITY REDUCE COMPLETE

Explanation

I/O activity REDUCE processing is completed.

User response

None.

FPEI4000I NO DATA TO REDUCE FOR I/O ACTIVITY

Explanation

There was no data available for the IOACTIVITY(REDUCE) subcommand.

FPEJ - Installation and Configuration messages

FPEJ000	This field must be completed	User response	
Explanation			numeric value with a length of up to 8 are the first character is alphabetic.
The field at the	e cursor position must not be blank.	FPEJ002	Invalid name - type up to 4 alphanumeric characters, the first
User response	e		of which must be alphabetic
Enter a valid v	alue.	Explanation	
FPEJ001	Invalid name - type up to 8 alphanumeric characters, the first of which must be alphabetic	•	name is not valid.
		User response	
Explanation		Enter an alphai	numeric value with a length of up to 4
The value entered into this field is not valid.		characters where the first character is alphabetic.	
		FPEJ003	Invalid data set name - type one or more qualifiers separated by periods. Each qualifier must be up

User response

Check the INCLUDE/EXCLUDE and FROM/TO specifications in REDUCE and GLOBAL.

FPEI4500S INITIALIZATION FAILED FOR I/O ACTIVITY LIST. INSUFFICIENT STORAGE AVAILABLE

Explanation

There was insufficient storage available to continue processing.

User response

Increase the region size and rerun the job.

FPEI4510S EXCEPTIONAL PROCESSING CONDITION WHILE GENERATING I/O ACTIVITY LIST. INSUFFICIENT STORAGE AVAILABLE

Explanation

There was insufficient storage available to continue processing.

User response

Increase the region size and rerun the job.

to 8 alphanumeric characters, the first of which must be alphabetic

Explanation

The load library data set name is not valid.

User response

Enter a valid data set name into the field.

FPEJ004

Use '/' to select this option

Explanation

The option was selected using a character other than a slash $\langle \rangle$.

User response

Enter a slash (/) to select the option or leave the selection field blank.

FPEJ007	User requested CANCEL - no
	customization values have been
	saved

Explanation

The customization dialog was canceled by the user. The customization values remain unchanged.

User response

None.	
FPEJ008	Customization values have been saved

Explanation

The previous customization values have been replaced.

User response

None.

FPEJ009 ISPF encountered an error performing a <V1> on the profile pool extension table (<V2>) in the data set <V3>. The return code was <V4>. The ISPF message was <V5>

Explanation

An unexpected ISPF error occurred.

- *<V1>* is the name of the ISPF function.
- <V2> is the name of the table.

- *<V3>* is the name of the data set where the table resides.
- *<V4>* is the return code.
- *<V5>* is the associated ISPF error message.

User response

Ensure that you are authorized to update the data set and try again. If the problem recurs, contact IBM support.

```
FPEJ010 The command that was entered is not recognized
```

Explanation

The customization dialog could not recognize the command entered.

User response

Enter a valid command.

Explanation

The value typed into the field is not valid.

User response

Enter a valid value.

FPEJ012 The indicated value is not acceptable because it is higher than the maximum permitted or negative

Explanation

The value typed into the field is not valid.

User response

Enter a valid value.

FPEJ013 The indicated value is not acceptable because it is not numeric

Explanation

The value typed into the field is not valid.

User response

Enter a valid numeric value.

FPEJ014	The Diagnosis Rules of Thumb
	have not been saved

The user canceled the diagnosis rules of thumb dialog but not the whole customization dialog. All customization values except for the diagnosis rules of thumb have been replaced.

User response

None.

FPEJ015 ISPF encountered an error performing a <V1> on the profile pool extension table (<V2>) in the data set <V3>. The return code was <V4>. The ISPF message was <V5>. The parameters have not been saved

Explanation

An unexpected ISPF error has occurred.

- *<V1>* is the name of the ISPF function.
- *<V2>* is the name of the table.
- *<V3>* is the name of the data set where the table resides.
- *<V4>* is the return code.
- *<V5>* is the ISPF message.

User response

Ensure that you are authorized to update the data set and try again.

FPEJ016	The Diagnosis Rules of Thumb
	have been saved

Explanation

The previous rules-of-thumb values have been replaced.

User response

None.

FPEJ017 The customization values have not been changed

Explanation

You have not changed the customization values.

User response

None.

FPEJ019

The <V1> module call was with the wrong key <V2>

Explanation

You have invoked the OMEGAMON XE for DB2 PE activation module using a not valid key.

- *<V1>* is the name of the module invoked.
- <V2> is the key passed to the module.

User response

Invoke the OMEGAMON XE for DB2 PE activation module using the same key as provided in the exec procedure on the SMPE tape.

```
FPEJ020 Dynamic allocation of SYSIN work
data set failed. RC <V1>. The
Performance Expert Try mode is
not activated
```

Explanation

The OMEGAMON XE for DB2 PE activation module tries to dynamically allocate a temporary data set to ddname SYSIN with disposition NEW. The MVS service returns with a bad return code. The activation module terminates. No action is performed.

• *<V1>* is the return code.

User response

Ensure that standard dynamic allocation within a program works and that SYSIN can be used as ddname.

```
FPEJ021 Dynamic allocation of DB2 PE load
library <V1> failed. RC <V2>. The
Performance Expert Try mode is
not activated
```

Explanation

The OMEGAMON XE for DB2 PE activation module tries to dynamically allocate the OMEGAMON XE for DB2 PE load library to ddname SYSLIB with disposition SHR. The MVS service returns with a bad return code. The activation module terminates. No action is performed.

- *<V1>* is the name of the load library.
- <V2> is the return code.

User response

Ensure that you enter the invocation exec fully qualified and that the OMEGAMON XE for DB2 PE load library has the same high-level qualifiers as the invocation exec.

FPEJ022	The module containing the Try
	program authorization has been

corrupted. The Performance Expert Try mode of is not activated

Explanation

The data on the activation module controlling the try mode is different from the data on the delivery tape. No action is performed.

User response

Reinstall the product.

FPEJ023 The update of DB2 Performance Expert load library <V1> failed. The Performance Expert Try mode is not activated

Explanation

A fatal error has occurred. The reason of the failure is reported by one or more preceding MVS system messages.

• *<V1>* is the name of the load library.

User response

Ensure that OMEGAMON XE for DB2 PE is installed properly as described in the program directory. Resolve the reason of the failure following the advise of the MVS system messages.

FPEJ024 The Performance Expert Try mode has already been activated

Explanation

The mask for the try mode has already been set by an earlier execution of this exec. No action is performed.

User response

If OMEGAMON XE for DB2 PE functions can no longer be processed because the try time has ended, contact the person responsible for ordering OMEGAMON XE for DB2 PE.

FPEJ025 Open, Write, or Close to SYSIN work data set failed. RC *<V1>*. The Performance Expert Try mode is not activated

Explanation

When trying to write to the temporary data set allocated to ddname SYSIN, the MVS data access services reported an error, which is indicated by the return code. No action is performed.

• *<V1>* is the return code.

User response

Correct the error that caused the MVS access services failure.

FPEJ029 The Performance Expert Try mode has been successfully activated

Explanation

You have set the try mode of OMEGAMON XE for DB2 PE. All functions are available until the end of the try time.

User response

None.

FPEJ030	The unit group name has been
	successfully changed to <v1></v1>

Explanation

None.

• *<V1>* is the new unit group name.

User response

None.

FPEJ031	Module FPEUUNIT not found. The
	update of the unit group name
	could not be processed

Explanation

The unit group name has not been changed.

User response

Check the OBJ library and your link step for member FPEUUNIT, which should be included in load module FPEUFUDA. Reinstall the TKANMOD library.

```
FPEJ032 The update of the unit group name
has failed. The unit group name
<V1> is not activated
```

Explanation

The unit group name could not be changed as requested.

• *<V1>* is the requested new unit group name.

Possible reasons for the failure can be:

- No write access to the TKANMOD library.
- A permanent I/O error occurred on the device where the TKANMOD library resides.
- The TKANMOD library is corrupted.

Check the access authority and change it if necessary, or reinstall the TKANMOD library. If the problem recurs, contact IBM support.

FPEL - Locking report set messages

FPEL0600S EXCEPTIONAL CONDITION OCCURRED DURING PROCESSING OF LOCKING. MAIN STORAGE ALLOCATION FAILED

Explanation

There was not sufficient storage available to continue processing.

User response

Increase the region size and rerun the job.

FPEL0610S EXCEPTIONAL CONDITION OCCURRED DURING PROCESSING OF LOCKING. MAIN STORAGE RELEASE FAILED

Explanation

An attempt to release storage failed.

User response

Rerun the job. If the problem recurs, contact IBM support.

FPEL0750S PUT FUNCTION FAILED ON DDNAME <V1> WHILE EXTERNALIZING REDUCED RECORDS

Explanation

An error occurred when writing records to the locking REDUCE work data set.

• *<V1>* is the ddname.

User response

Check for system messages detailing the problem.

FPEL1241I LOCKING REDUCE COMPLETE

Explanation

Locking REDUCE processing is completed.

User response

None.

FPEL1245I LOCKING <V1> COMPLETE. <V2> RECORDS WRITTEN TO DDNAME <V3>

Explanation

Locking function is completed.

- *<V1>* is the function type.
- *<V2>* is the number of records written.
- *<V3>* is the ddname to which the records are written.

User response

None.

FPEL1246S UNSUCCESSFUL ATTEMPT WRITING TO FILE DATA SET FOR LOCKING

Explanation

An error occurred when writing to the File data set.

User response

Check for system messages detailing the problem.

FPEL1247S UNSUCCESSFUL ATTEMPT WRITING TO THE SPREADSHEET DATA SET OF LOCKING

Explanation

An error occurred when writing to the SPREADSHEET data set.

User response

Check for system messages in DPMLOG detailing the problem.

FPEL4000I NO DATA TO PROCESS FOR LOCKING

Explanation

There was no data available for the locking function.

Check the INCLUDE/EXCLUDE and FROM/TO specifications in GLOBAL and all specified LOCKING functions (REDUCE, TRACE, and FILE).

FPEL4500S	INITIALIZATION FAILED FOR LOCKING LIST. INSUFFICIENT STORAGE AVAILABLE	Explanation	
		There was insufficient storage available to c processing.	
Explanation			

There was insufficient storage available to continue processing.

User response

Increase the region size and rerun the job.

FPEM - Online Monitor messages

OPTIONS FPEM0005W Data not available. Monitor trace To set default options may not be active **HISTORY** Explanation To display HISTORY status or invoke HISTORY mode. The DB2 monitor trace might not be active for the DB2 subsystem to which you are currently connected. FPEM002 Unrecognized command. Valid Monitor trace class 1 must be active for the Online commands for this panel are DB2, Monitor to operate successfully. COLLECT, LOOK, REINIT, **OPTIONS**, and **HISTORY User response** Explanation If the monitor trace is not active, start the monitor trace. Class 1 is required; classes 2 and 3 are optional. The command you entered could not be recognized. FPEM001 <V1> command not valid in this User response panel. Valid commands are DB2. COLLECT, LOOK, REINIT, Enter one of the following commands: **OPTIONS**, and **HISTORY** DB2 To enter a DB2 command Explanation COLLECT The command you entered is not available in the To display the Report Data menu current panel. LOOK • <V1> is the command you entered. To display the Look Selections menu REINIT **User response** To restart the exception processor OPTIONS Enter one of the following commands: To set default options DB2 HISTORY To enter a DB2 command To display HISTORY status or invoke HISTORY COLLECT mode. To display the Report Data menu FPFM003 Jump selection *<V1>* is not valid. LOOK Enter a valid selection To display the Look Selections menu REINIT

120 Messages and Troubleshooting Guide

To restart the exception processor

FPEL4510S

EXCEPTIONAL PROCESSING CONDITION WHILE GENERATING LOCKING LIST. INSUFFICIENT STORAGE AVAILABLE

continue

User response

Increase the region size and rerun the job.

The menu selection you entered was not valid.

• *<V1>* is the jump selection you entered.

User response

Correct the input.

FPEM004	Enter a valid selection		
Explanation			
The menu selection	The menu selection you entered was not valid.		
User response			
Correct the input.			
FPEM005	Data not available. Monitor trace may not be active		
Explanation			

The DB2 monitor trace might not be active for the DB2 subsystem to which you are currently connected. Monitor trace class 1 must be active for the Online Monitor to operate successfully.

User response

If the monitor trace is not active, start the monitor trace. Class 1 is required; classes 2 and 3 are optional.

FPEM0060W No history data found

Explanation

No history data was found for the function being monitored. In the case of thread details, this message is issued if the thread has terminated.

User response

None.

FPEM0061W Partial history data returned

Explanation

None.

User response

None.

FPEM0062E Unable to allocate return area

Explanation

An error occurred in the allocation of storage for the return area.

User response

See your system programmer.

FPEM0063W	Near-term history data is no longer available. Current data now
	being obtained
Explanation	
None.	
User response	
None.	
FPEM006	Enter 1 or 2
Explanation	
None.	
User response	
• Enter 1 or 2.	
FPEM0070E	The server is not active
Explanation	
None.	
User response	
Start the server.	
FPEM0071E	You have been disconnected from the server
Explanation	
None.	
User response	
	history function, go to OPTIONS and available, otherwise, no action is
FPEM0073E	You have not been connected to DB2 yet
Explanation	
None.	
User response	
None.	
FPEM007	The Online Monitor is not active

The DB2, LOOK, or REINIT command has been entered, but the Online Monitor is not currently active.

User response

Activate the Online Monitor.

Explanation

The data set disposition must be 1 or 2.

User response

Enter 1 or 2.

FPEM009 Select only one item from the list

Explanation

Multiple item selections are not allowed.

User response

Select one item from the list.

FPEM011 An unusual condition has occurred in one of the Collect facility subtasks. Check Collect Messages for subtask <V1>

Explanation

A problem has been detected in a collect facility subtask.

• *<V1>* is the name of the collect facility subtask.

User response

Review the collect facility message log and take the appropriate action.

FPEM012 An unusual condition has occurred in the Periodic Exception subtask. Check the Periodic Exception Message Log

Explanation

A problem has been detected in the periodic exception subtask.

User response

Review the periodic message log and take the appropriate action.

FPEM013	The Collect facility subtask <v1></v1>
	has had an OP buffer overrun

Explanation

An OP buffer overrun has occurred during the execution of the collect facility subtask.

• <V1> is the name of the collect facility subtask.

User response

None. However, if OP buffer overflows occur frequently, then the following ISPF profile pool variables should be modified during installation of the Online Monitor:

MAIFIBUF

This variable defaults to 512 KB and represents the OP buffer size for DB2 to use.

MAREADAT

This variable defaults to 410 KB and represents the OP buffer threshold value. When the OP buffer reaches this threshold value, DB2 notifies the subtask which, in turn, will issue a READA command to copy the trace records.

FPEM014 An unusual condition has occurred in the exception notification subtask of the Collect facility

Explanation

The exception notification subtask of the Collect facility that checks for periodic exceptions and exception events has failed. Insufficient region size of your TSO/E session may be the primary cause of this problem.

User response

Increase the region size of the TSO/E session or terminate concurrently running ISPF applications before trying to restart the Collect facility. If the problem recurs, contact IBM support and quote any messages that appear in the panel.

FPEM015 An error has occurred initializing the Collect facility subtask <V1>

Explanation

A problem has been detected during initialization of the Collect facility subtask, because there was insufficient storage available.

• *<V1>* is the name of the collect facility subtask.

User response

Increase the region size and try again. If the problem recurs, contact IBM support.

FPEM016	<v1> command not valid in this</v1>
	panel. Valid commands are

COLLECT, LOOK, REINIT, OPTIONS, and HISTORY

Explanation

The command you entered is not available in the current panel.

• *<V1>* is the command you entered.

User response

Enter one of the following commands:

COLLECT

To display the Report Data menu

LOOK

To display the Look Selections menu

REINIT

To restart the exception processor

OPTIONS

To set default options

HISTORY

To display HISTORY status or invoke HISTORY mode.

FPEM017 Unrecognized command. Valid commands for this panel are COLLECT, LOOK, REINIT, OPTIONS, AND HISTORY

Explanation

The command you entered could not be recognized.

User response

Enter one of the following commands:

COLLECT

To display the Report Data menu

LOOK

To display the Look Selections menu

REINIT

To restart the exception processor

OPTIONS

To set default options

HISTORY

To display HISTORY status or invoke HISTORY mode.

FPEM018 DB2 command not allowed because it is already active

Explanation

You must not invoke this DB2 command from a panel displayed by the DB2 command.

User response

Exit the DB2 output panel, then reissue the DB2 command.

FPEM019 Subtask <V1> was not attached (RC <V2>). The application cannot continue.

Explanation

OMEGAMON XE for DB2 PE stopped because an error occurred during the ATTACH of a subtask.

- *<V1>* is the number of the subtask that could not be attached:
- 1

Periodic exceptions subtask

2

Collect facility subtask A

3

Collect facility subtask B

4

Collect facility subtask C

5

6

Collect facility subtask D

Collect facility exceptions notification subtask

7

Collect facility subtask for Buffer Pool Analyzer.

• <V2> is the return code from the ATTACH macro.

User response

See the *z/OS MVS Programming: Authorized Assembler Services Reference* for an explanation of the return code from the ATTACH macro.

FPEM020 This command is not available from this function

Explanation

The function you are in does not recognize the command entered.

User response

Try another command or exit the function.

FPEM021 Maximum DB2 command functions exceeded

Explanation

The maximum number of nested DB2 functions has been exceeded.

Return to the Main Menu and resume the DB2 function.

FPEM022	Internal error - DB2 command
	output table not created

Explanation

An internal error has been detected in the DB2 command function.

User response

Try to issue the command again. If the problem recurs, contact IBM support.

FPEM024 Subsystem <V1> not available. RC <V2>, REASON <V3>

Explanation

A DB2 command has been issued, but the Online Monitor is not connected to DB2.

- <V1> is the DB2 subsystem ID.
- <V2> is the Call Attach Facility (CAF) return code.
- <V3> is the CAF reason code.

User response

See *DB2* Messages and Codes (or the corresponding manual of the DB2 version you have installed) for an explanation of the return and reason codes to determine why connection to DB2 failed, and respond accordingly.

FPEM030 </V1> command not valid in this panel. Valid commands are DB2, REINIT, OPTIONS, HISTORY, and COLLECT

Explanation

The command you entered is not available in the current panel.

• *<V1>* is the command you entered.

User response

Enter one of the following commands:

DB2

To enter a DB2 command

REINIT

To restart the exception processor

OPTIONS

To set default options

HISTORY

To display history status

COLLECT

To display the Report Data menu.

FPEM031 Unrecognized command. Valid commands for this panel are DB2, REINIT, OPTIONS, HISTORY, and COLLECT

Explanation

An unrecognized command was entered.

User response

Enter one of the following commands:

DB2

To enter a DB2 command

REINIT

To restart the exception processor

OPTIONS

To set default options

HISTORY

To display history status

COLLECT

To display the Report Data menu.

FPEM032	LOOK command not allowed
	because it is already active

Explanation

The LOOK command cannot be invoked within the LOOK function.

User response

Return to the LOOK selection menu to select the LOOK function required.

```
FPEM033 Invalid selection <V1>. Valid
selections are 1 through 3
```

Explanation

A not valid selection code was entered.

• *<V1>* is the selection you entered.

User response

Correct the input.

FPEM035	No periodic exception messages
	have been written

None.

User response

None.

FPEM036	No periodic exceptions have
	occurred

Explanation

None.

User response

None.

FPEM037	Selected exception does not
	match current SSID <v1></v1>

Explanation

The exception you wish to select does not occur in this subsystem.

• <V1> is the DB2 subsystem ID.

User response

Change your subsystem to the SSID where the exception occurred by selecting Options on the Online Monitor Main Menu, and then DB2 Subsystem.

FPEM038	No display exceptions have occurred
Explanation	
None.	
User response	
None.	
FPEM039	Invalid selection <i><v1></v1></i> . Valid selections are 1 through 6
Explanation	
The selection ma	de was not valid.
• <v1> is the inva</v1>	alid selection.

User response

Enter a valid selection.

FPEM040 Autodisplay activated. Refresh every <V1> <V2>. Press ATTN to terminate

Explanation

Autodisplay has just been activated.

- *<V1>* is the interval duration.
- <V2> is the interval unit in seconds or minutes.

User response

None.

FPEM041 Autodisplay. Refresh every <V1> <V2>. Press ATTN to terminate

Explanation

Autodisplay is active.

- <V1> is the AUTODISPLAY interval duration.
- <*V2>* is the AUTODISPLAY interval unit in seconds or minutes.

User response

To cancel autodisplay, press the ATTN key.

FPEM042 Autodisplay terminated

Explanation

None.

User response

None.

FPEM043 Autodisplay interval must be numeric in the range 1 to 7200 seconds or 1 to 120 minutes

Explanation

A not valid interval has been entered for the AUTO command.

User response

Specify one of the following:

- 1 to 7 200 when seconds is the unit.
- 1 to 120 when minutes is the unit.

FPEM044 Autodisplay units must be SECONDS or MINUTES or any valid abbreviation

Explanation

Autodisplay units must be expressed in terms of seconds or minutes.

Enter SECONDS or MINUTES or any valid abbreviation.

FPEM045 Extra parameters following AUTO command

Explanation

The autodisplay command accepts only two parameters.

User response

See *Monitoring Performance from ISPF* for AUTO command usage.

FPEM046 Autodisplay interval must be numeric in the range 1 to 7200 seconds

Explanation

The autodisplay interval is not within allowable boundaries.

User response

Specify an autodisplay interval in the correct range.

FPEM047 Autodisplay interval must be numeric in the range 1 to 120 minutes

Explanation

The autodisplay interval is not within allowable boundaries.

User response

Specify an autodisplay interval in the correct range.

FPEM048 Autodisplay activated. Refresh every <V1> <V2>. History interval is <V3> seconds. Press ATTN to terminate

Explanation

Autodisplay has just been activated.

- *<V1>* is the interval duration.
- *<V2>* is the interval unit in seconds or minutes.
- *<V3>* is the HISTORY interval in seconds.

User response

None.

FPEM049

Autodisplay. Refresh every <V1> <V2>. History interval is <V3> seconds. Press ATTN to terminate

Explanation

Autodisplay is active.

- <V1> is the AUTODISPLAY interval duration.
- <V2> is the AUTODISPLAY interval unit in seconds or minutes.
- *<V3>* is the HISTORY interval in seconds.

User response

To cancel autodisplay, press the ATTN key.

FPEM0500ESubsystem <V1> is invalid. CAF RC<V2>, REASON <V3>

Explanation

An attempt was made to connect to a DB2 subsystem that does not exist.

- *<V1>* is the invalid subsystem name.
- *<V2>* is the Call Attach Facility (CAF) return code.
- <V3> is the DB2 reason code.

User response

Specify a valid DB2 subsystem ID for the MVS system that you are currently working on, using the global parameters function.

FPEM0501EDB2 release is <V1>, DB2 loadlib
(dsnload) release is <V2>

Explanation

The release level of the DB2 subsystem is not compatible with the DB2 load library currently allocated to your TSO/E session.

- *<V1>* is the DB2 release.
- *<V2>* is the DSNLOAD release.

User response

Be sure that the DB2 load library allocated to your TSO/E session is the same release level as the DB2 subsystem that you are connected to. The DB2 load library must not be allocated using LIBDEF.

FPEM0502E DB2 subsystem <V1> is not available. CAF RC <V2>, REASON <V3>

An attempt was made to connect to a DB2 subsystem that is valid, but is not currently running.

- *<V1>* is the name of the DB2 subsystem.
- <V2> is the Call Attach Facility (CAF) return code.
- *<V3>* is the CAF reason code.

User response

Start the DB2 subsystem or connect to a subsystem that is already active.

FPEM0503E You are not authorized to access DB2 subsystem <V1>

Explanation

You do not have the access authority needed to connect to the requested DB2 subsystem. The most common cause is that you are not defined by RACF[®] as having access to the subsystem.

• *<V1>* is the subsystem ID of the DB2 subsystem in question.

User response

Notify your security administrator.

FPEM0505E You are not authorized to execute plan <*V*1>

Explanation

You do not have the DB2 authority needed to execute the requested DB2 plan.

• <V1> is the DB2 plan name.

User response

Notify your security administrator.

FPEM0506E Currently allocated DB2 version not supported by Performance Expert

Explanation

An attempt was made to connect to a DB2 version allocated to the user session that is not supported by your OMEGAMON XE for DB2 PE. In general, a higher DB2 version is not supported by a lower version of OMEGAMON XE for DB2 PE. Lower DB2 versions can be supported. For further information on which DB2 versions are supported by your OMEGAMON XE for DB2 PE, see the manuals of the OMEGAMON XE for DB2 PE version you are using.

User response

Leave the Host Online Monitor and allocate the libraries of a supported DB2 version.

FPEM0507E Only one task in this ISPF logical session can be connected to DB2

Explanation

An attempt has been made to start a second DSN or Call Attach Facility (CAF) connection to DB2 from one ISPF logical screen. This error may occur if you attempt to start a second Online Monitor session or start, for example, SPUFI and a second Online Monitor session in one ISPF logical screen.

User response

Exit the second Online Monitor session.

FPEM051	<v1> command not valid in this</v1>
	panel. Valid commands are DB2,
	LOOK, COLLECT, OPTIONS, and
	HISTORY

Explanation

The command you entered is not available in the current panel.

• *<V1>* is the command you entered.

User response

Enter one of the following commands:

DB2

To enter a DB2 command

LOOK

To display the Look Selections menu

COLLECT

To display the Report Data menu

OPTIONS

To set default options

HISTORY

To display history status.

FPEM0510I No DB2 subsystem ID (SSID) has yet been specified. Select the Options function to specify a subsystem

Explanation

You have not previously specified a DB2 subsystem ID in the Online Monitor global parameters panel.

Use the global parameters function to supply a DB2 subsystem ID.

FPEM0511E Nonzero CAF return code. RC <V1>, REASON <V2>

Explanation

A DB2 call attach error has been detected.

- *<V1>* is the return code.
- *<V2>* is the reason code.

User response

See *DB2 Messages and Codes* (or the corresponding manual of the DB2 version you have installed) for an explanation of the return and reason codes.

FPEM0512W SQL error <V1> received

Explanation

None.

• <V1> is the SQL error code.

User response

See *DB2 Messages and Codes* (or the corresponding manual of the DB2 version you have installed).

FPEM0515W Abends have stopped the monitor trace. Restart the trace

Explanation

Abends in DB2 have caused the DB2 monitor trace to stop.

User response

Check the cause of the abend in DB2 and restart the monitor trace.

FPEM0516W MONITOR1, MONITOR2, or SYSADM authority is needed to use DB2 IFI

Explanation

You do not have the authority needed to execute the DB2 IFI functions used by the Online Monitor. You require MONITOR1, MONITOR2, or SYSADM privilege.

User response

Notify your security administrator.

FPEM0517E	IFCID <v1> is not valid/available</v1>
	on this DB2 subsystem

Explanation

The Online Monitor issued a request for an IFCID from DB2 IFI, but the IFCID was not recognized by DB2. This should not happen on a normal DB2 subsystem.

• <V1> is the IFCID number.

User response

Apply necessary DB2 maintenance.

FPEM0518E Nonzero IFI return code. RC <V1>, REASON <V2>

Explanation

A severe DB2 IFI error has been detected.

- <V1> is the DB2 return code.
- <V2> is the DB2 reason code.

User response

See *DB2* Messages and Codes (or the corresponding manual of the DB2 version you have installed) for an explanation of the return and reason codes. If the problem recurs, contact IBM support.

FPEM0519E Performance Expert has been disconnected from DB2 prior to CAF call. RC </12, REASON </2>

Explanation

During execution the connection to DB2 has been terminated. This might indicate some abnormal condition in DB2.

- *<V1>* is the Call Attach Facility (CAF) return code.
- <V2> is the CAF reason code.

User response

Examine the DB2 activity log to find out why the connection was lost. For further information, see also *DB2 Messages and Codes* (or the corresponding manual of the DB2 version you have installed).

FPEM0522E Invalid request passed to the Data Movement PC routine

Explanation

None.

User response

Contact IBM support.

FPEM0525E	Server User Manager task has
	terminated due to errors.

Connection and Exception functions are not available

Explanation

None.

User response

Contact IBM support.

FPEM052 Unrecognized command. Valid commands for this panel are DB2, LOOK, COLLECT, OPTIONS, and HISTORY

Explanation

An unrecognized command was entered.

User response

Enter one of the following commands:

DB2

To enter a DB2 command

LOOK

To display the Look Selections menu

COLLECT

To display the Report Data menu

OPTIONS

To set default options

HISTORY

To display history status.

FPEM053 <l

Explanation

None.

• *<V1>* is the command entered.

User response

Enter a valid command.

FPEM054 Unrecognized command. Valid commands for this panel are DB2, LOOK, COLLECT, OPTIONS, and HISTORY

Explanation

An unrecognized command was entered.

User response

Enter one of the following commands:

DB2

To enter a DB2 command

LOOK

To display the Look Selections menu

COLLECT

To display the Report Data menu

OPTIONS

To set default options

HISTORY

To display history status.

FPEM0548W User Authorization exit returns no data

Explanation

According to the authorization specified for your user ID in the user authorization exit there is no data to be returned to you.

User response

None.

FPEM0549W	Severe error occurred in User
	Authorization exit

Explanation

The user authorization exit failed with a severe error.

User response

Contact your system programmer.

FPEM055 Command not valid in this panel. Valid command is DB2.

Explanation

The command you entered is not available in the current panel. DB2 is the only valid command in this context.

User response

Use **DB2** to enter a DB2 command.

FPEM056 Unrecognized command. Valid command for this panel is DB2.

Explanation

The text you entered is not a recognized DB2 or OMEGAMON XE for DB2 PE command. The only command you can use here is **DB2**.

Use **DB2** to enter a DB2 command.

FPEM057	The Collect Report Data facility is
	not active

Explanation

The OMEGAMON XE for DB2 PE Collect Report Data function is not active.

User response

Activate Collect Report Data.

FPEM060 No history data found

Explanation

No history data was found for the function being monitored. In the case of thread details, this message is issued if the thread has terminated.

User response

None.

FPEM061	Partial history data returned

Explanation

None.

User response

None.

FPEM0610W Offset field must be numeric in the range of 0 to 11

Explanation

Correlation name and correlation number offset field must be numeric in the range of 0 to 11.

User response

Correct the input record.

To avoid this error, use the maintain parameter data sets facility on the ISPF monitor to specify correlation name translation.

FPEM0611W Length field must be numeric in the range of 1 to 8

Explanation

Correlation name and correlation number length field must be numeric in the range of 1 to 8.

User response

Correct the input record. This error would never occur if the correlation translation data set editor had been used.

FPEM0612W Length value required

Explanation

Correlation name and correlation number length value is required.

User response

Correct the input record. This error would never occur if the correlation translation data set editor had been used.

FPEM0613W Offset value required

Explanation

Correlation name and correlation number offset value is required.

User response

Correct the input record. This error would never occur if the correlation translation data set editor had been used.

FPEM0614W Sum of offset and length cannot exceed 12 bytes

Explanation

Sum of offset and length cannot exceed 12 bytes for correlation name and correlation number.

User response

Correct the input record. This error would never occur if the correlation translation data set editor had been used.

FPEM0615W Connection type required

Explanation

None.

User response

Correct the input record. This error would never occur if the correlation translation data set editor had been used.

FPEM062 Unable to allocate return area

An error occurred in the allocation of storage for the return area. The reason is that there is not enough storage assigned to the task to acquire storage for the DB2 interface return area for your Online Monitor requests.

User response

Ask your system programmer to increase the region size of the Performance Expert Server task.

FPEM063	Mear-term history data is no longer available. Current data now being obtained	Explan
Explanation		None.
None.		User re
		None.
User response		FPEMO
None.		
FPEM070	The server is not active	Explan
Explanation		No qual (Data C functior
None.		Tunction
User response		User re
Start the server.		None.
FPEM071	You have been disconnected from the server	FPEMO
		Explan
Explanation		The dyr data se
None.		catalog
User response		User re
•	history function, go to OPTIONS and	Correct
required.	available, otherwise, no action is	the disp
FPEM072	DYNALLOC returned return code	FPEMO

FPEM072 DYNALLOC returned return code <V1>, reason code x'<V2>', SMS reason code <V3>

Explanation

An unusual condition occurred during data set allocation in a system that has SMS installed. The most likely reason for this error is the attempt to create a data set that already exists or the attempt to use a data set that does not exist.

- *<V1>* is the return code.
- <V2> is the reason code.

• *<V3>* is the SMS reason code.

User response

See *MVS Messages and Codes* (or the corresponding manual of the MVS version you have installed) for an explanation of the return code and reason code. Contact IBM support for an explanation of the SMS reason code, which is described in *DFSMS/MVS Version 1 Release 1 Diagnosis Reference for DFSMS DFP*.

FPEM073	You have not been connected to DB2 yet
Explanation	
None.	
User respons	e
None.	
FPEM074	No data to display
Explanation	
	ons have been specified in the DCPARMS or Parameter) data set for the History
User respons	e
None.	
FPEM075	Data set not cataloged
Explanation	
	allocation routine was called to allocate a was expected to already exist in the
User respons	e
	ata set name to one that exists, or change n to 3 to allocate a new data set.
FPEM076	Specified volume or acceptable volume not mounted
Explanation	
mounted, and mounting auth the allocation	volume or an acceptable volume is not I the user does not have volume horization. This message can be issued if exceeds the maximum allocation that is

mounting authorization. This message can be issued if the allocation exceeds the maximum allocation that is allowed by SMS. OMEGAMON XE for DB2 PE tries to allocate 100 blocks of primary space and 500 blocks of secondary space on SYSDA. The problem can be circumvented by pre-allocating the data set. This message should be accompanied by a system message indicating the volume that was requested.

User response

See your system programmer for assistance.

FPEM077 DYNALLOC returned Return code <V1>, Reason code x'<V2>'

Explanation

An unusual condition occurred during data set allocation.

- *<V1>* is the return code.
- <V2> is the reason code.

User response

See *MVS Messages and Codes* (or the corresponding manual of the MVS version you have installed) for an explanation of the return code and reason code.

FPEM078 Data set already exists

Explanation

You cannot create a data set with this name.

User response

Specify the name of a data set that does not exist.

FPEM079 Catalog Error: Data set name conflicts with existing data set name or user is not authorized to perform the operation

Explanation

A catalog attempt was not successful.

User response

Use another data set name or see your system programmer for assistance.

FPEM080	System abend occurred for <v1>.</v1>
	Abend code <v2>, reason code</v2>
	<v3></v3>

Explanation

When performing I/O on the data set, a system abend occurred. The data set is closed. Its data might be lost.

- <V1> is the data set name.
- <V2> is the abend code.
- *<V3>* is the reason code.

User response

See *MVS Messages and Codes* for an explanation of the abend code and reason code.

FPEM0800I Task started at <V1> for DB2 subsystem <V2>

Explanation

The asynchronous Collect task has been started and is waiting for the start trigger condition to be met.

- <V1> is the date and time when the task started.
- <V2> is the DB2 subsystem.

User response

None.

```
FPEM0801I Task stopped at <V1>
```

Explanation

The asynchronous Collect task has stopped and is waiting for the user to start the task again.

User response

None.

FPEM0802E	SQL return code – <i><v1></v1></i> reading catalog info, trace stopped
FPEM0803E	Destination <v1> has become inactive</v1>

Explanation

The OPx destination used for the trace facility has become inactive, and data is no longer being written to the trace data set. One possible cause is that all traces that had *<V1>* as their destination have been stopped.

• *<V1>* is the OPx destination.

User response

None.

FPEM0804I FPEM0804I Task stop trigger is: <V1>

Explanation

<V1> includes the following stop trigger criteria:

- By timestamp
- By user request
- By termination
- By number of records
- By IFCID

- By number of IFCIDs
- After START TRACE error
- After READA error
- After WRITE RECORD error

This message is often accompanied by another message that describes the problem in detail and the appropriate course of action.

FPEM0806W FPEM0806W <V1> records are not written to <V2>. The maximum record length of one of these records is <V3>.

Explanation

This message shows the number of records that is not written to the output data set.

- *<V1>* is the number of records that is not written to the output data set.
- *<V2>* is the name of the output data set that is used to collect the trace data.
- *<V3>* is the maximum length of the trace data record that is not written to the output data set.

This message is often accompanied by another message that describes the problem in detail and the appropriate course of action.

User response

To write the complete trace data to the output data set, follow these steps:

- 1. Allocate a new output data set to collect the trace data.
- 2. Increase the record length of the output data set to at least the maximum length of the trace data record that could not be written to the output data set.
- 3. Restart the trace.

```
FPEM0807I The OP buffer high water mark is </1>
```

Explanation

DB2 fills the OP buffer that is assigned to the Collect task. The Collect task issues a READA command to read the OP buffer. <V1> is the maximum number of bytes used.

User response

None.

FPEM081 I/O error occurred for <V1>. System information: <V2>

Explanation

When performing I/O on the data set, a system error occurred. The SYNAD exit was invoked. The data set is closed and data might be lost.

- <V1> is the data set name.
- *<V2>* is the system message produced by the SYNADAF data administration macro.

User response

See the message buffer format produced by the SYNADAF macro for a description of the error.

FPEM0811I Task start trigger is: <V1>

Explanation

This message is accompanied by messages FPEM0800I and FPEM0819I.

Depending on one of the following start triggers, DB2 data is collected accordingly:

Time

When the user-specified time is met.

Periodic Exception

When the Periodic Exception task finds a field that is in exception status, and if this field matches the user-specified field.

Exception Event

When the Data Server finds an exception event that matches the user-specified exception event.

Immediate Start

Immediately.

Explanation

The Collect task start trigger criteria have been met, and the DB2 traces have been started. This message is accompanied by one or both of the DB2 messages DSNW130I and DSN9022I.

- <V1> is the OPn buffer that was allocated to this Collect task by DB2, where n = 1 to 8. DB2 can allocate 1 to 8 buffers.
- *<V2>* is the date and time when the DB2 traces started.

User response

None.

FPEM0814I DB2 traces to <V1> stopped at <V2>

The DB2 traces have been stopped because one or more Collect task stop trigger criteria have been met.

- <V1> is the OPn buffer that was allocated to this Collect task by DB2, where n = 1 to 8. DB2 can allocate 1 to 8 buffers.
- <*V2>* is the date and time when the DB2 traces were stopped.

User response

None.

```
FPEM0815I </1> records written to '</2>'
```

Explanation

This message indicates the number of records written by the Collect subtask between the most recent DB2 trace start and stop messages.

- *<V1>* is the number of records written to the output data set.
- *<V2>* is the name of the data set where the DB2 trace data is to be written.

User response

None.

FPEM0816E	Collect data set is full

Explanation

The Collect subtask cannot write any more records to the output data set because it is full.

User response

If you wish to collect more records, allocate a larger data set and restart the Collect subtask. If required, reconfigure the task, for example, the start criteria.

FPEM0817E No free OP buffers available at </1>

Explanation

All OP buffers are in use, so the Collect subtask could not start any DB2 traces.

User response

Restart the Collect subtask when an OP buffer becomes available.

FPEM0818E An error occurred starting the DB2 traces above

Explanation

An error occurred when the Collect subtask attempted to start one or more DB2 traces.

User response

This message is accompanied by a DB2 message which explains the problem and determines the user response.

Explanation

<V1> is the name of the Collect subtask.

A default name is initially assigned to this subtask. You can change the default name on the main Collect facility menu.

This message is always accompanied by message FPEM0800I.

FPEM082 Error occurred during DYNALLOC de-allocation of *<V1>*. Return code *<V2>*, reason code *<V3>*

Explanation

When performing a dynamic data set de-allocation, an error occurred.

- <V1> is the data set name.
- *<V2>* is the return code.
- *<V3>* is the reason code.

User response

See *MVS Messages and Codes* (or the corresponding manual of the MVS version you have installed) for an explanation of the return code and reason code.

FPEM0820I <V1> buffer overflows occurred

Explanation

DB2 has filled up the OP buffer that is assigned to this Collect subtask. This message is accompanied by message FPEM0821I, which indicates how many records were lost because of the OP buffer being full.

• *<V1>* is the number of times DB2 has filled up the OP buffer since this Collect subtask was most recently started.

User response

If OP buffer overflows occur frequently, then the following ISPF profile pool variables should be modified during installation of the Online Monitor:

MAIFIBUF

This variable defaults to 512 KB and represents the OP buffer size for DB2 to use.

MAREADAT

This variable defaults to 410 KB and represents the OP buffer threshold value. When the OP buffer reaches this threshold value, DB2 notifies the subtask which, in turn, will issue a READA command to copy the trace records.

FPEM0821I <V1> records lost

Explanation

Records got lost due to the OP buffer being full. No more records can be written until the OP buffer is cleared out by a DB2 READA command. This message should be accompanied by message FPEM0820I.

• *<V1>* is the number of records lost since this Collect subtask was most recently started.

User response

If OP buffer overflows occur frequently, then the following ISPF profile pool variables should be modified during installation of the Online Monitor:

MAIFIBUF

This variable defaults to 512 KB and represents the OP buffer size for DB2 to use.

MAREADAT

This variable defaults to 410 KB and represents the OP buffer threshold value. When the OP buffer reaches this threshold value, DB2 notifies the subtask which, in turn, will issue a READA command to copy the trace records.

FPEM0822E Error allocating Collect data set. Reason code <V1>

Explanation

The output data set used by the Collect facility subtask could not be allocated.

• *<V1>* is the reason code which identifies why the allocation failed.

User response

See *MVS Messages and Codes* (or the corresponding manual of the MVS version you have installed) to determine the course of action to be taken.

FPEM0822E Error allocating Collect data set. Reason code <V1>

Explanation

The output data set used by the Collect facility subtask could not be allocated.

• *<V1>* is the reason code which identifies why the allocation failed.

User response

See *MVS Messages and Codes* (or the corresponding manual of the MVS version you have installed) to determine the course of action to be taken.

FPEM0823E Error opening Collect data set with return code <*V*1>

Explanation

The output data set used by the Collect facility subtask could not be opened.

• *<V1>* is the return code which identifies why the open failed:

4

The data set was opened successfully, but warning messages were issued.

8

The data set could not be opened.

12

The data set was already opened.

User response

This message is often accompanied by a system message which details the problem and course of action. If the data set was already opened, ensure that the same data set is not used by another Collect subtask you have started. If this is the case, then a different data set should be allocated to the Collect subtask that failed.

FPEM0824E Error writing a record to the output data set with return code <*V1>*

Explanation

The output data set used by the Collect facility subtask could not be written to.

• *<V1>* is the return code which identifies why the PUT function failed (8 indicates an error while writing to the data set).

User response

This error should be accompanied by a system message detailing the problem and the course of action. Check the appropriate log information. If the log indicates that the data set is full, define a larger data set, use the OVERWRITE disposition on the Trigger Immediately panel (FPEMAP41), and select the START action again on the Collect Report Data panel (FPEMAP00).

FPEM0825E Error allocating Collect data set. Record length <V1> of <V2> is inappropriate. Length should be at least 4092

Explanation

The record length of the data set used to collect trace data is less than 4 092. It is likely that the default record length of 6 233 was changed to the indicated record length.

- *<V1>* is the record length of the data set used to collect trace data.
- *<V2>* is the name of the data set used to collect trace data.

User response

Increase the record length to at least 4 092 and restart the trace.

FPEM083 </1>
V1> is full. The data set has been closed. Some data may be lost.
Abend code </2>, reason code </2>

Explanation

When writing to a data set, a system abend occurred due to insufficient space.

- <V1> is the data set name.
- <V2> is the abend code.
- *<V3>* is the reason code.

User response

See *MVS Messages and Codes* for an explanation of the abend code and reason code.

FPEM0832W GETMAIN FAILURE OF *<V1>* KB FOR READA BUFFER. RC *<V2>*

Explanation

An error occurred in the allocation of storage for the return area. The reason is that there is not enough storage assigned to the data collector task to acquire storage for the DB2 interface return area for your Online Monitor requests.

User response

Ask your system programmer to increase the region size of the Performance Expert Server task.

FPEM0834E NO READA BUFFER FREED FOR REUSE. COLLECT REPORT DATA IS STOPPED

Explanation

A problem has been detected during the initialization of the Collect facility subtask because there was insufficient storage available.

User response

Increase the region size and try again. If the problem recurs, contact IBM support.

FPEM084 Space abend occurred while closing <V1>. Some data may be lost. Abend code <V2>, reason code <V3>

Explanation

While closing a data set, a system abend occurred due to insufficient space. The data set is left in a closed state.

- <V1> is the data set name.
- <V2> is the abend code.
- <V3> is the reason code.

User response

See *MVS Messages and Codes* for an explanation of the abend code and reason code.

FPEM085 A record was not added to <V1> because it was too long. The data set is still open. Abend code <V2>, reason code <V3>

Explanation

A record with a length that is larger than the data set record length cannot be added to the data set.

- <V1> is the data set name.
- *<V2>* is the abend code.
- <V3> is the reason code.

User response

If all records are needed, allocate a data set with a larger record length.

FPEM086 Error attempting to open data set

Explanation

An error occurred while opening a data set.

None.

FPEM0860I Compressing started at <V1>

Explanation

• <V1> is the start date and time.

FPEM0861I Compressing stopped at <V1>

Explanation

• <V1> is the stop date and time.

FPEM0862E	Error allocating data set for
	compressed data. Reason code
	<v1></v1>

Explanation

The output data set used by the Collect facility subtask could not be allocated. Typical causes are: The data set already exists, not enough space, or access is denied.

• <V1> is the reason code which identifies why the allocation failed.

User response

See MVS Messages and Codes (or the corresponding manual of the MVS version you have installed) to determine the course of action to be taken.

FPEM0865E Error during data set compression. Reason code <V1>

User response

See the TERSEMVS messages, which are usually following message FPEM0866I, for possible reasons.

FPEM0866I STARTING TERSE <V1> <V2>

Explanation

Multiple messages from the TRSMAIN utility might follow, showing the exec parameters used.

If this message does not show a return code of 0, which indicates an error from the TRSMAIN utility, several TERSEMVS messages are followed.

User response

See MVS Messages and Codes (or the corresponding manual of the MVS version you have installed) to determine the course of action to be taken.

FPEM0867E Compression will be not started. Reason code <V1>

User response

See message FPEM0866I for possible reasons and

FPEM087	Data set is already open
Explanation	
None.	
User response	9
None.	
FPEM088	Space abend occurred while closing the Exception Log data set. Some data may be lost
Explanation	
None.	
User response)
None.	
FPEM089	Space abend occurred while closing the Exception File data set. Some data may be lost
Explanation	
None.	
User response)
None.	
FPEM090	Error occurred loading I/O module Abend code < <i>V1></i> , reason code < <i>V2></i>
Explanation	
When loading to occurred.	the I/O module, a system abend
• <i><v1></v1></i> is the a	abend code.
 <v2> is the r</v2> 	eason code.
User response	9
	ages and Codes for a detailed the abend code and reason code.

FPEM091 Insufficient storage available for I/O initialization

Explanation

When attempting to initialize I/O processing, there was not enough virtual storage available.

Increase the region size of the user's TSO/E address space.

FPEM0914W Error attempting to write to the exception log

Explanation

An error occurred when writing to the exception log. The log record was not written.

User response

See the accompanied system message in the asynchronous message log for action.

FPEM0918W Threshold field <V1> is in error. Event <V2> is invalid

Explanation

The Online Monitor detected a not valid event in the Exception Threshold data set.

- *<V1>* is the threshold field.
- <V2> is the invalid event name you specified.

User response

Specify one of the following event types:

STAT

For statistics events

THRD

For thread activity events

ACCT

For accounting events.

FPEM0919W Threshold field *<V1>* is in error. The field is not valid for environment *<V2>*

Explanation

A batch-only field cannot be used in an online environment, and an online-only field cannot be used in a batch environment.

- <V1> is the threshold field.
- <*V*2> is the environment.

User response

If the threshold data set is used in either batch or online environment, delete references to fields that are not applicable.

FPEM0920WThreshold field <V1> is in error.The field name is invalid

Explanation

The Online Monitor detected a not valid field name in the Exception Threshold data set.

• *<V1>* is the invalid field name.

User response

Correct the error.

FPEM0921W Threshold field <V1> is in error. Field is invalid for DB2 <V2>

Explanation

The field name is not valid for the release of the DB2 subsystem to which you are connected.

- *<V1>* is the threshold field name.
- <V2> is the release of the DB2 subsystem.

User response

Enter a valid field name.

FPEM0922WThreshold field <V1> is in error.Field is invalid for event <V2>

Explanation

The field name specified in the Exception Threshold data set does not correspond with the event (for example, a statistics field was specified for a THRD event).

- *<V1>* is the field name.
- *<V2>* is the event.

User response

Correct the error.

FPEM092 DUMMY is not acceptable for this data set

Explanation

The Exception Threshold data set must be specified.

User response

Enter the name of the valid data set.

FPEM093 <V1>

Explanation

An error was detected allocating a data set. This message is accompanied by a TSO/E message.

• <V1> is the TSO/E message.

See *z/OS TSO/E Messages* for specific message information.

FPEM0938W	Error attempting to write to the	
	exception file	

Explanation

An error occurred when writing to the Exception Log file. The log file record was not written.

User response

See the accompanied system message in the asynchronous message log for action.

FPEM0939E The Periodic Exception Processor has terminated and cannot be restarted. Exit from the Online Monitor before retrying

Explanation

An earlier error caused the periodic exception processor to terminate.

User response

Exit from the Online Monitor before trying to start the periodic exception processor again. If the problem recurs, contact IBM support.

FPEM094 Data set organization (<V1>) of <V2> is inappropriate. Valid values: <V3>

Explanation

The specified data set has a not valid data set organization. The required DSORG is physical sequential (PS).

- <V1> is the specified data set organization (DSORG).
- <V2> is the data set name.
- *<V3>* is a list of valid data set organizations (DSORG).

User response

Allocate a data set with a PS organization.

FPEM0944I Periodic Exception Processor started at <V1>

Explanation

The periodic exception processor is started.

• *<V1>* is the date and time at which the periodic exception processor started.

User response

None.

FPEM0945I PERIODIC EXCEPTION PROCESSOR STOPPED AT <V1>

Explanation

The periodic exception processor is stopped.

• <*V1>* is the date and time at which the periodic exception processor stopped.

User response

None.

FPEM095 Record format (<V1>) of <V2> is inappropriate. Record format should be variable

Explanation

The specified data set has a not valid record format. The required format is variable (V) or variable blocked (VB).

- *<V1>* is the specified record format.
- <V2> is the data set name.

User response

Allocate a data set with a V or VB record format.

FPEM096 Record length (<V1>) of <V2> is inappropriate. Length should be at least <V3>

Explanation

The specified data set has a record length (LRECL) that is too small.

- *<V1>* is the specified LRECL.
- <*V*2> is the data set name.
- *<V3>* is the minimum LRECL for this file.

User response

Correct the LRECL.

FPEM097 Member name should not be specified when the data set is sequential

Explanation

The data set has been defined as sequential. No member name should be specified.

Specify the correct data set.

FPEM098 Member name should be specified when the data set is partitioned

Explanation

The data set has been defined as partitioned. A member name should be specified.

User response

Specify the correct data set.

FPEM099

Internal error occurred - code is </1>

Explanation

An unexpected program error has occurred.

• *<V1>* is the internal error code.

User response

If the problem recurs, contact IBM support and quote the internal error code.

FPEM100 Unrecognized command. Valid commands for this panel are AUTO, REINIT, DB2, LOOK, COLLECT, HISTORY, OPTIONS, and PURGE

Explanation

The command you entered is not recognized.

User response

Enter one of the following commands:

AUTO

To activate the autodisplay function

REINIT

To restart the exception processor

DB2

To enter a DB2 command

LOOK

To display the Look Selections menu

COLLECT

To display the Report Data menu

HISTORY

To display HISTORY status or invoke HISTORY mode

OPTIONS

To set default options

PURGE

To purge a thread currently processing in the DB2 subsystem.

FPEM101 *<V1>* command not valid in this panel. Valid commands for this panel are AUTO, REINIT, DB2, LOOK, COLLECT, HISTORY, OPTIONS, and PURGE

Explanation

The command you entered is not available in the current panel.

• <V1> is the command you entered.

User response

Enter one of the following commands:

AUTO

To activate the autodisplay function

REINIT

To restart the exception processor

DB2

To enter a DB2 command

LOOK

To display the Look Selections menu

COLLECT

To display the Report Data menu

HISTORY

To display HISTORY status or invoke HISTORY mode

OPTIONS

To set default options

PURGE

To purge a thread currently processing in the DB2 subsystem.

FPEM102 The selected thread has terminated. Details are no longer available

Explanation

None.

User response

None.

FPEM103 Insufficient storage available for thread processing

When attempting to initialize the Thread Activity display, there was not enough virtual storage available.

User response

Increase the region size of the user's TSO/E address space.

As a principle solution you can increase the size of the internal storage area that the Online Monitor uses to hold data for the selected purpose. For more information see *Monitoring Performance from ISPF*, Online Monitor options, Online Monitor Memory Usage window.

FPEM104 No locks are currently held or suspended for this resource. If the thread you selected is no longer active, values for that thread remain available and will not be affected by refreshing this panel

Explanation

The resource that the selected thread was holding, or was in a suspended state against, is no longer held by any thread. It is possible that the selected thread has terminated. However, because this panel displays information about a resource, you can continue to monitor the resource without losing the information gathered when the thread details were last refreshed. If you exit from this panel, the other panels relating to the thread will be unchanged.

User response

None.

FPEM105 The thread you selected no longer holds this resource. If the thread you selected is no longer active, values for that thread remain available and will not be affected by refreshing this panel

Explanation

The resource that the selected thread was holding, or was in a suspended state against, is no longer held by that thread (another thread holds a lock which keeps yours out). It is possible that the selected thread has terminated. However, because this panel displays information about a resource, you can continue to monitor the resource without losing the information gathered when the thread details were last refreshed. If you exit from this panel, the other panels relating to the thread will be unchanged.

User response

None.

FPEM106 No threads were found matching the current qualify values

Explanation

There are no threads available that match your selection.

User response

Change the qualify values and try again, or keep trying with the selected qualify values.

FPEM107	Insufficient storage to return
	locking data. IFI RC <i><v1></v1></i> ,
	REASON <v2></v2>

Explanation

This warning message indicates that DB2 has insufficient storage to process more than 32 KB of locking data. Up to 32 KB of locking data is returned.

- <V1> is the IFI return code.
- *<V2>* is the reason code.

User response

None. For further information, see *DB2 Messages and Codes* (or the corresponding manual of the DB2 version you have installed).

FPEM108 Unrecognized command. Valid commands for this panel are SORT, QUALIFY, RESET, AUTO, REINIT, DB2, LOOK, COLLECT, HISTORY, OPTIONS, and PURGE

Explanation

The command you entered is not recognized in the current panel.

User response

Enter one of the following commands:

SORT

To specify the order in which threads are displayed in this panel

QUALIFY

To limit the number of threads shown in this panel

RESET

To disable qualify and sort functions

AUTO

To activate the autodisplay function

REINIT

To restart the exception processor

DB2

To enter a DB2 command

LOOK

To display the Look Selections menu

COLLECT

To display the Report Data menu

HISTORY

To display HISTORY status or invoke HISTORY mode

OPTIONS

To set default options

PURGE

To purge a thread currently processing in the DB2 subsystem.

FPEM109 </V1> command not valid in this panel. Valid commands are SORT, QUALIFY, RESET, AUTO, REINIT, DB2, LOOK, COLLECT, HISTORY, OPTIONS, and PURGE

Explanation

The command you entered is not valid in the current panel.

• *<V1>* is the command you entered.

User response

Enter one of the following commands:

SORT

To specify the order in which threads are displayed in this panel

QUALIFY

To limit the number of threads shown in this panel

RESET

To disable qualify and sort functions

AUTO

To activate the autodisplay function

REINIT

To restart the exception processor

DB2

To enter a DB2 command

LOOK

To display the Look Selections menu

COLLECT

To display the Report Data menu

HISTORY

To display HISTORY status or invoke HISTORY mode

OPTIONS

To set default options

PURGE

To purge a thread currently processing in the DB2 subsystem.

FPEM110 Field order must be numeric in the range 1 to 15

Explanation

The value entered is not within the valid range.

User response

Correct the input.

FPEM111	The same order has been specified	
	for more than one field	

Explanation

An attempt has been made to specify a sort with two fields at the same level.

User response

Check the sort panel for the duplicate sort order.

FPEM112	Sort sequence must be specified	
	as 1 (Ascending) or 2 (Descending)	

Explanation

A not valid sort sequence has been entered.

User response

Specify the sort sequence as 1 or 2.

FPEM113 Sort sequence must be specified as ASCENDING or DESCENDING or any valid abbreviation

Explanation

The sort sequence has not been specified correctly.

User response

Specify the sort sequence as ASCENDING or DESCENDING or any valid abbreviation.

FPEM114	Command contains an unrecognized field identifier. Valid values are PRIMAUTH,
	PLANNAME, COLLECTION, PROGRAM, CORRELATION,
	CONNECT, CONNTYPE, REQLOC, STATUS, REQUESTS, C1ELAPSED,
	C1CPU, C2ELAPSED, C2CPU, and

C3ELAPSED. Valid abbreviations can be used

Explanation

The command entered cannot be recognized.

User response

Enter one of the stated values or one of the applicable abbreviations.

FPEM115 Command contains an invalid field identifier abbreviation. The shortest permitted truncations are PRI, PL, COL, PRO, COR, CONNE, CONNT, REQL, S, REQU, C1E, C1C, C2E, C2C, and C3

Explanation

The command entered cannot be recognized.

User response

Enter one of the stated values.

FPEM116 At least one order field must be specified. To use the default parameters, cancel this panel and deactivate the sort command if it is active

Explanation

No order has been entered for the sort.

User response

Specify a sort order or use the cancel function to exit the panel.

FPEM117 More than 32 KB of locking data exists. Only up to 32 KB of locking data can be returned. IFI RC </1> REASON </2>. See DB2 MSGS/ CODES

Explanation

A DB2 limitation has been reached, and a maximum of 32 KB of locking information is returned.

- <V1> is the DB2 IFI return code.
- <V2> is the DB2 IFI reason code.

User response

None. For further information, see *DB2 Messages and Codes* (or the corresponding manual of the DB2 version you have installed).

FPEM118 The selected entry does not represent a thread

Explanation

You have requested a thread display for an entry that does not represent a thread.

User response

Select only entries that represent threads.

FPEM120 The QUALIFY command accepts one optional parameter, which can be on or off or any valid abbreviation

Explanation

None.

User response

If using a parameter with the Qualify command, ensure it is ON or OFF or any valid abbreviation.

FPEM121 Invalid character. Must be alphabetic

Explanation

A not valid character has been entered.

User response

Enter an alphabetic character.

FPEM122 At least one Thread Status must be specified

Explanation

None.

User response

Enter a thread status.

FPEM123	At least one Thread Type must be	
	specified	

Explanation

None.

User response

Enter a thread type.

FPEM130 An SQL error has occurred. SQL CODE <V1>. As a result, some

DBID/OBID translations may not have been performed

Explanation

While trying to perform SQL functions, a failure occurred.

• <V1> is the SQL code.

User response

See *DB2 Messages and Codes* (or the corresponding manual of the DB2 version you have installed) for information about the SQL code.

FPEM131 Unrecognized command. Valid commands for this panel are AUTO, REINIT, DB2, LOOK, COLLECT, HISTORY, OPTIONS, EXPLAIN, and PURGE

Explanation

The command you entered is not recognized.

User response

Enter one of the following commands:

AUTO

To activate the autodisplay function

REINIT

To restart the exception processor

DB2

To enter a DB2 command

LOOK

To display the Look Selections menu

COLLECT

To display the Report Data menu

HISTORY

To display HISTORY status or invoke HISTORY mode

OPTIONS

To set default options

EXPLAIN

To explain the current SQL statement

PURGE

To purge a thread currently processing in the DB2 subsystem.

FPEM132 </V1> command not valid in this panel. Valid commands are AUTO, REINIT, DB2, LOOK, COLLECT, HISTORY, OPTIONS, EXPLAIN, and PURGE

Explanation

The command you entered is not recognized in the current panel.

• *<V1>* is the SQL code.

User response

Enter one of the following commands:

AUTO

To activate the autodisplay function

REINIT

To restart the exception processor

DB2

To enter a DB2 command

LOOK

To display the Look Selections menu

COLLECT

To display the Report Data menu

HISTORY

To display HISTORY status or invoke HISTORY mode

OPTIONS

To set default options

EXPLAIN

To explain the current SQL statement

PURGE

To purge a thread currently processing in the DB2 subsystem.

FPEM133 <V1> command not valid for this release of DB2

Explanation

The specified command is not supported by the DB2 subsystem you are connected to. The only valid command is PURGE.

• *<V1>* is the unsupported command.

User response

```
None.
```

FPEM134 No return area from DB2 to indicate the outcome of the command entered. IFI RC <//1>, REASON </2>. See DB2 MSGS/ CODES

Explanation

The PURGE command has failed, and DB2 has not supplied an explanation why, except for the return code and reason code provided by the DB2 IFI facility.

- <V1> is the DB2 IFI return code.
- <*V*2> is the DB2 IFI reason code.

See *DB2 Messages and Codes* (or the corresponding manual of the DB2 version you have installed) for an explanation of the return and reason codes.

FPEM135	A thread has to be selected for the	
	<v1> command</v1>	

Explanation

The PURGE command must know which thread is to be canceled.

• <V1> is the PURGE command.

User response

Select a thread from the list displayed when the PURGE command is entered.

FPEM136	No thread has been created for	
	this agent, so cannot be purged	

Explanation

Only threads performing work in DB2 can be canceled by the PURGE command.

User response

Select a thread that is not in I/S status.

FPEM138 An SQL error has occurred. SQL CODE -805. The packages FPEVDB2S, DGOVDB2S, DGOVSDBO, and DGOVSDOB must be rebound.

Explanation

While trying to perform SQL functions, a failure occurred.

User response

See *DB2 Messages and Codes* (or the corresponding manual of the DB2 version you have installed) for information about the SQL code.

FPEM140 Reset successful. Sort and qualify are now off

Explanation

None.

User response

None.

FPEM141 Reset successful. Sort and qualify are now off. Extra parameters have been ignored

Explanation

The commands typed in after reset have been ignored.

User response

Reenter the commands typed in after RESET.

FPEM142 No history data found. Selected thread has terminated

Explanation

None.

User response

None.

FPEM200 Invalid command. Valid commands are AUTO, DB2, DELTA, HISTORY, INTERVAL, LOOK, COLLECT, OPTIONS, REINIT, and RESET

Explanation

The command you entered is not available in the current panel.

User response

Enter one of the following commands:

AUTO

To activate the autodisplay function

DB2

To enter a DB2 command

DELTA

To view system-wide DB2 activity in time slices

HISTORY

To display HISTORY status or invoke HISTORY mode

INTERVAL

To view an accumulation of statistics data from a specified point in time

LOOK

To display the Look Selections menu

COLLECT

To display the Report Data menu

OPTIONS

To set default options

REINIT

To restart the exception processor

RESET

To revert to regular mode.

FPEM2006E	The product installation is
	incomplete

Explanation

The licence FMID is not correctly installed.

User response

If errors occurred during installation, correct them and try to use the product again.

If OMEGAMON XE for DB2 PE, or OMEGAMON XE for DB2 PM, installed without errors, and you followed the recommended installation and customization procedures, and the problem persists, contact IBM support.

FPEM202 One or more fields have not been formatted for display due to an internal error. Fields marked with ? are the fields not formatted - other fields have been formatted correctly

Explanation

An internal error occurred when formatting data for display. The fields that could not be formatted contain a question mark.

User response

If the problem recurs, contact IBM support.

FPEM203	Statistics interval processing
	started

Explanation

Statistics interval processing has been activated by the INTERVAL command.

User response

None.

FPEM204	Statistics interval processing	
	stopped by RESET command	

Explanation

Statistics interval processing has been stopped by the RESET command. The data displayed on the Statistics panel are the accumulated values since DB2 startup.

User response

None.

FPEM205	Statistics delta	processing started
	Jialistics uella	processing started

Explanation

Statistics delta processing has been activated by the DELTA command.

User response

None.

Explanation

Statistics delta processing has been stopped by the RESET command. The data displayed on the Statistics panel are the accumulated values since DB2 startup.

User response

None.

FPEM207	Insufficient storage available for
	Statistics processing

Explanation

When attempting to initialize statistics, there was not enough storage available.

User response

Increase the region size of the user's TSO/E address space.

```
FPEM208 RESET command ignored - interval
or delta not active
```

Explanation

The RESET function is valid only after starting Statistics Interval or Delta processing.

User response

None.

FPEM209 Statistics Internal Error while formatting buffer pools

An error occurred while formatting the buffer pool data.

User response

This is an internal error. If the condition recurs, contact IBM support and quote the internal error number.

FPEM210	Insufficient storage available for
	delta processing

Explanation

There was not enough storage available when Delta processing was initialized.

User response

Increase the region size of the user's TSO/E address space.

FPEM211	Insufficient storage available for
	interval processing

Explanation

There was not enough storage available when Interval processing was initialized.

User response

Increase the virtual storage of the user's TSO/E address space.

FPEM212 Unrecognized command. Commands valid for statistics are AUTO, DB2, DELTA, HISTORY, INTERVAL, LOOK, COLLECT, OPTIONS, REINIT, and RESET

Explanation

The command you entered is not available in the current panel.

User response

Enter one of the following commands:

AUTO

To activate the autodisplay function

DB2

To enter a DB2 command

DELTA

To view system-wide DB2 activity in time slices

HISTORY

To display HISTORY status or invoke HISTORY mode

INTERVAL

To view an accumulation of statistics data from a specified point in time

LOOK

To display the Look Selections menu

COLLECT

To display the Report Data menu

OPTIONS

To set default options

REINIT

To restart the exception processor

RESET

To revert to regular mode.

FPEM213	Autodisplay activated. Refresh every 1 2 . Press ATTN to
	terminate

Explanation

AUTODISPLAY is active.

- *<V1>* is the interval duration.
- <V2> is the interval unit in seconds or minutes.

User response

To cancel AUTODISPLAY, press the ATTN key.

FPEM214	Autodisplay. Refresh every <v1></v1>
	<v2>. Press ATTN to terminate</v2>

Explanation

AUTODISPLAY is active.

- *<V1>* is the interval duration.
- <V2> is the interval unit in seconds or minutes.

User response

To cancel AUTODISPLAY, press the ATTN key.

FPEM215	Statistics interval processing
	started. Extra parameters ignored

Explanation

Parameters typed in the command line following the INTERVAL command have been ignored.

User response

None.

FPEM216	Statistics interval processing
	stopped by RESET command.
	Extra parameters ignored

Parameters typed in the command line following the RESET command have been ignored.

User response

None.

FPEM217	Statistics delta processing started.
	Extra parameters ignored

Explanation

Parameters typed in the command line following the DELTA command have been ignored.

User response

None.

FPEM218	Statistics delta processing
	stopped by RESET command.
	Extra parameters ignored

Explanation

Parameters typed in the command line following the RESET command have been ignored.

User response

None.

FPEM219 DB2 restart detected. Autodisplay terminated

Explanation

A DB2 restart has resulted in a new base time for calculation of statistics by DB2.

User response

Restart Autodisplay if required.

FPEM220 DB2 restart detected. Autodisplay and delta processing terminated

Explanation

Statistics deltas cannot be calculated across a DB2 restart.

User response

Restart Delta processing and Autodisplay if required.

FPEM221 DB2 restart detected. Delta processing terminated

Explanation

Statistics deltas cannot be calculated across a DB2 restart.

User response

Restart Delta processing if required.

FPEM222	DB2 restart detected. Autodisplay
	and interval processing
	terminated

Explanation

Statistics deltas cannot be calculated for an interval spanning a DB2 restart.

User response

Restart Autodisplay and interval processing if required.

FPEM223	DB2 restart detected. Interval
	processing terminated

Explanation

Statistics deltas cannot be calculated for an interval spanning a DB2 restart.

User response

Restart interval processing if required.

FPEM229 Not all data displayed. Limited support for: <*V1>*.

Explanation

Not all data returned by DB2 within IFCIDs are displayed on the Online Monitor panels.

• <V1> is the reason for the limitation

The following list shows the keywords for the reasons:

Multiple IFCID 2

For buffer pool information DB2 10 returns one or more IFCIDs 2. Only information from the first IFCID 2 is displayed on the panels. Further IFCIDs 2 are ignored.

User response

None.

FPEM250	Invalid date. Required format is:
	<v1></v1>

Explanation

The date entered is not valid.

• *<V1>* is the valid date format.

User response

Enter a valid date.

FPEM251 Invalid time. Required format is: HH:MM:SS

Explanation

The time entered is not valid.

User response

Enter a valid time.

FPEM252 History Date/Time is in the future

Explanation

History date and time must be in the past.

User response

Reenter the date and time.

FPEM253 History is not active

Explanation

A history function could not be used because you are not connected to an active the Data Server. To use history, a server must be installed for the DB2 subsystem you are using.

User response

Select the Options panel from the Online Monitor main menu. Select the DB2 Subsystem panel and check that the Data Server for your DB2 subsystem has been started. If necessary, start the appropriate server and then reenter the panel. Connect to the server by selecting it from the subsystem list.

FPEM254 History time is invalid. Required format is: HH:MM:SS

Explanation

The history time entered is not valid.

User response

Enter a valid history time.

FPEM255 History date is invalid. Required format is: <//1>

Explanation

The history date entered is not valid.

• *<V1>* is the valid history date format.

User response

Enter a valid history date.

FPEM256	Syntax error in HISTORY
	command. Valid formats are:
	HISTORY, HISTORY BACK,
	HISTORY FORWARD, HISTORY
	OFF, HISTORY <v1> HH:MM:SS,</v1>
	HISTORY <v2>, and HISTORY</v2>
	HH:MM:SS

Explanation

None.

- <V1> is the date format.
- <V2> is the date format.

User response

Enter a valid HISTORY command.

FPEM257 Error in HISTORY command. Date/ Time entered is in the future

Explanation

History date and time must be in the past.

User response

Reenter the date and time.

```
FPEM301 Group buffer pool <V1> has been deleted
```

Explanation

Group buffer pool information could not be refreshed.

• *<V1>* is the name of the group buffer pool.

User response

None.

FPEM302 DPMOUT record has not formatted successfully

Explanation

A severe error has occurred during formatting of the DPMOUT record.

User response

This is an internal error. If the condition recurs, contact IBM support.

FPEM303	ISPF variables have not formatted successfully	User response None.	
	Successivity		
Explanation		FPEM404	Monitor write function disabled
A severe error variables.	has occurred during formatting of ISPF	Explanation	
User response		The monitor write function was deactivated by the global parameters function.	
	nal error. If the condition recurs, pport and quote the internal error	User response	9
number.		None.	
FPEM304	Insufficient storage available for DPMOUT record formatting	FPEM405	Monitor write function enabled
Evalenation		Explanation	
	ng to allocate storage for record TSO/E region size was too small.	The monitor w parameters fu	rite function was activated by the globa nction.
ionnatting, the	130/E legion size was too small.	User response	
User response		None.	
Increase the re space.	gion size of the user's TSO/E address	FPEM411	Enter valid subsystem ID
FPEM307	System Parameters internal error	Explanation	
	<v1></v1>	The DB2 subsy	stem ID contains invalid characters.
Explanation			
None.		User response	
• < <i>V1></i> is the in	nternal error code.		B2 subsystem ID.
		FPEM412	Enter valid data set name
User response		Explanation	
If the problem the internal err	recurs, contact IBM support and quote or code.	-	not contain a valid data set name.
FPEM308	Insufficient storage during System Parameters initialization	User response	9
	Parameters initialization	Enter a valid da	ata set name.
Explanation		FPEM413	Enter 1 or 2
There is insuffi use.	cient storage for system parameters	Explanation	
User response		None.	
-	gion size of the user's TSO/E address	User response	3
FPEM309	Buffer pool <v1> has been deleted</v1>	Enter 1 or 2.	
ΓΓΕΝΊΟυΫ	Builet hoor (ATS ligs been derefed	FPEM414	Enter a valid Plan Name
Explanation		Explanation	
Buffer pool information could not be refreshed.		None.	
(1/1) is the m	ame of the buffer pool.	NULE.	

Enter a valid plan name.

FPEM415 Select only one server from the list

Explanation

None.

User response

Select one from the list.

FPEM416 Enter 1, 2, or 3

Explanation

A not valid number was entered into the disposition field.

User response

Enter 1, 2, or 3.

1

The current data is appended to previous data.

2

The current data replaces any previous data.

3

The data set is allocated for the user.

FPEM420 Memory size must be numeric in the range 1 to 4 (in MB)

Explanation

You specified a value that is not allowed.

User response

Specify either 1, 2, 3, or 4.

FPEM500 Subsystem <V1> is invalid. CAF RC <V2>, REASON <V3>

Explanation

An attempt was made to connect to a DB2 subsystem that does not exist.

- <V1> is the invalid subsystem name.
- <*V2>* is the Call Attach Facility (CAF) return code.
- *<V3>* is the DB2 reason code.

User response

Specify a valid DB2 subsystem ID for the MVS system that you are currently working on, using the global parameters function.

DB2 release is <V1>, DB2 loadlib (dsnload) release is <V2>

Explanation

The release level of the DB2 subsystem is not compatible with the DB2 load library currently allocated to your TSO/E session.

- *<V1>* is the DB2 release.
- <V2> is the DSNLOAD release.

User response

Be sure that the DB2 load library allocated to your TSO/E session is the same release level as the DB2 subsystem that you are connected to. The DB2 load library must not be allocated using LIBDEF.

FPEM502 DB2 subsystem <V1> is not available. CAF RC <V2>, REASON <V3>

Explanation

An attempt was made to connect to a DB2 subsystem that is valid, but is not currently running.

- *<V1>* is the name of the DB2 subsystem.
- *<V2>* is the Call Attach Facility (CAF) return code.
- *<V3>* is the CAF reason code.

User response

Start the DB2 subsystem or connect to a subsystem that is already active.

FPEM503You are not authorized to accessDB2 subsystem <V1>

Explanation

You do not have the access authority needed to connect to the requested DB2 subsystem. The most common cause is that you are not defined by RACF as having access to the subsystem.

• *<V1>* is the subsystem ID of the DB2 subsystem in question.

User response

Notify your security administrator.

FPEM504 The server subsystem <V1> is not present. Performance Expert may not be installed correctly

The Performance Expert subsystem has not been installed correctly.

• <V1> is the server subsystem ID.

User response

Check the subsystem ID or reinstall correctly.

FPEM505 You are not authorized to execute plan <*V*1>

Explanation

You do not have the DB2 authority needed to execute the requested DB2 plan.

• *<V1>* is the DB2 plan name.

User response

Notify your security administrator.

FPEM506 Currently allocated DB2 version not supported by DB2 PE

Explanation

An attempt was made to connect to a DB2 version allocated to the user session that is not supported by your OMEGAMON XE for DB2 PE. In general, a higher DB2 version is not supported by a lower version of OMEGAMON XE for DB2 PE. Lower DB2 versions can be supported. For further information on which which DB2 versions are supported by your OMEGAMON XE for DB2 PE, see the manuals of the OMEGAMON XE for DB2 PE version you are using.

User response

Leave the Online Monitor and allocate the libraries of a supported DB2 version.

FPEM507 Only one task in this ISPF logical session can be connected to DB2

Explanation

An attempt has been made to start a second DSN or Call Attach Facility (CAF) connection to DB2 from one ISPF logical screen. This error may occur if you attempt to start a second Online Monitor session or start, for example, SPUFI and a second Online Monitor session in one ISPF logical screen.

User response

Exit the second Online Monitor session.

FPEM508 DB2 subsystem <V1> is stopping, please end your session

Explanation

The DB2 subsystem is terminating.

<V1> is the name of the DB2 subsystem.

User response

End your session.

FPEM509 DB2 subsystem <V1> is abnormally terminating, please end your session

Explanation

The DB2 subsystem is abnormally terminating.

• *<V1>* is the name of the DB2 subsystem.

User response

End your session.

FPEM510 No DB2 subsystem ID (SSID) has been specified. Select the Options function to specify a subsystem

Explanation

You have not previously specified a DB2 subsystem ID on the Online Monitor panels.

User response

Select Options, then DB2 Subsystem to supply a DB2 subsystem ID.

Explanation

A DB2 call attach error has been detected.

- *<V1>* is the return code.
- <V2> is the reason code.

User response

See *DB2 Messages and Codes* (or the corresponding manual of the DB2 version you have installed) for an explanation of the return and reason codes.

FPEM512SQL error V1> received

Explanation

None.

• <V1> is the SQL error code.

User response

See *DB2 Messages and Codes* (or the corresponding manual of the DB2 version you have installed).

FPEM513 Internal error <V1> while adding a message to the DB2I queue

Explanation

None.

• *<V1>* is the SQL error code.

User response

Contact IBM support.

FPEM514	You cannot change the DB2
	subsystem while trace is active

Explanation

None.

User response

Either wait until the trace has completed, or stop the trace. Then change to the new DB2 subsystem.

FPEM515 Abends have stopped the monitor trace. Restart the trace

Explanation

Abends in DB2 have caused the DB2 monitor trace to stop.

User response

Check the cause of the abend in DB2 and restart the monitor trace.

FPEM516 MONITOR1, MONITOR2, or SYSADM authority is needed to use DB2 IFI

Explanation

You do not have the authority needed to execute the DB2 IFI functions used by the Online Monitor. You require MONITOR1, MONITOR2, or SYSADM privilege.

User response

Notify your security administrator.

FPEM517 IFCID <V1> is not valid/available on this DB2 subsystem

Explanation

The Online Monitor issued a request for an IFCID from DB2 IFI, but the IFCID was not recognized by DB2. This should not happen on a normal DB2 subsystem.

• *<V1>* is the IFCID number.

User response

Apply necessary DB2 maintenance.

FPEM518 Nonzero IFI return code. RC <V1>, REASON <V2>

Explanation

A severe DB2 IFI error has been detected.

- <V1> is the DB2 return code.
- <V2> is the DB2 reason code.

User response

See *DB2 Messages and Codes* (or the corresponding manual of the DB2 version you have installed) for an explanation of the return and reason codes. If the problem recurs, contact IBM support.

FPEM519 The connection to DB2 was lost prior to CAF call. RC *<V1>*, REASON *<V2>*

Explanation

OMEGAMON XE for DB2 PE lost the connection to DB2.

- *<V1>* is the Call Attach Facility (CAF) return code.
- *<V2>* is the CAF reason code.

User response

Examine the DB2 activity to determine the cause of the disconnection. For further information, see also *DB2 Messages and Codes* (or the corresponding DB2 version you have installed).

FPEM520 UDA allocation failed. Connection to server failed. Connection will be made to DB2

Explanation

None.

User response

Check the Data Server log for error messages. If the problem recurs, contact IBM support.

FPEM521 SRB allocation failed. Connection to server failed. Connection will be made to DB2

Explanation

None.

User response

Check the Data Server log for error messages. If the problem recurs, contact IBM support.

FPEM522 Invalid request passed to the Data Movement PC routine

Explanation

None.

User response

Contact IBM support.

FPEM524	No connect or disconnect routine
	available

Explanation

None.

User response

Contact IBM support.

FPEM525 Server User Manager task has terminated due to errors. Connection and Exception functions are not available

Explanation

None.

User response

Contact IBM support.

FPEM526

Server internal error. CODE *<V1>,* REASON *<V2>*

Explanation

An internal error occurred.

- <V1> is the internal error code.
- <V2> is the internal reason code.

User response

Check the Data Server log for preceding messages or abends. If the problem cannot be corrected and recurs, contact IBM support.

FPEM527 Server DIV internal error. CODE <V1>

Explanation

An internal error occurred.

• *<V1>* is the internal error code.

User response

Check the Data Server log for error messages. If the problem recurs, contact IBM support.

FPEM528	Server HISTORY internal error.
	CODE <v1></v1>

Explanation

An internal error occurred.

• <V1> is the internal error code.

User response

Check the Data Server log for preceding messages or abends. If the problem cannot be corrected and recurs, contact IBM support.

```
FPEM529 TCB token storage could not be
allocated. Connection to server
failed. Connection will be made to
DB2
```

Explanation

An internal error occurred.

User response

Check the Data Server log for preceding messages or abends. If the problem cannot be corrected and recurs, contact IBM support.

FPEM530 UDA allocation failed

Explanation

An internal error occurred.

User response

Check the Data Server log for preceding messages or abends. If the problem cannot be corrected and recurs, contact IBM support.

FPEM531 SRB allocation failed

An internal error occurred.

User response

Check the Data Server log for preceding messages or abends. If the problem cannot be corrected and recurs, contact IBM support.

FPEM532 You are not authorized to connect to the server

Explanation

You do not have MONITOR1, MONITOR2, or SYSADM authority.

User response

Obtain these authorities.

FPEM533 SQL reason code of *<V1>* was received

Explanation

A negative SQL code was entered while the server was checking user authorities.

• *<V1>* is the SQL reason code.

User response

See *DB2 Messages and Codes* (or the corresponding manual of the DB2 version you have installed) for an explanation of the SQL reason code.

FPEM534 Invalid request passed to the Data Movement PC routine

Explanation

An internal error occurred.

User response

Check the Data Server log for preceding messages or abends. If the problem cannot be corrected and recurs, contact IBM support.

FPEM535 You are not authorized to connect to the selected maintenance server

Explanation

You are not in the AdminUser list for this server.

User response

Add your user ID to the AdminUser list.

FPEM536

You are not authorized to connect to the server, possibly because the Monitor Trace is not active

Explanation

You were not granted authorization to connect to DB2. If you are a SYSADM, the system could not determine this due to a missing 106 IFCID.

User response

If you are a SYSADM, start the monitor trace, then you can connect as normal. Otherwise you do not have the required authorization to connect.

FPEM538 TCB token storage could not be allocated

Explanation

An internal error occurred.

User response

Check the Data Server log for preceding messages or abends. If the problem cannot be corrected and recurs, contact IBM support.

FPEM539	Unknown return code set by the
	server

Explanation

An internal error occurred.

User response

Check the console messages. If the problem cannot be corrected and recurs, contact IBM support.

FPEM540Subsystem internal error. SSI
return code <V1>

Explanation

An internal error occurred.

• <V1> is the subsystem Interface (SSI) return code.

User response

Check that the subsystem is installed correctly.

FPEM541 Subsystem internal error. SSI was able to pass the request to the subsystem but received SSOB return code <*V1>*

Explanation

An internal error occurred.

• *<V1>* is the SSOB return code.

User response

Ensure that the subsystem is installed correctly.

FPEM542 Subsystem internal error due to server not of matching type to swap subsystems

Explanation

An internal error occurred.

User response

Ensure that the subsystem is installed correctly.

FPEM543 Subsystem internal error due to <V1> not attached to any server

Explanation

An internal error occurred.

• *<V1>* is the DB2 subsystem ID.

User response

Ensure that the subsystem is installed correctly.

FPEM544	Subsystem internal error.
	Unknown return code <i><v1></v1></i>

Explanation

An internal error occurred.

• *<V1>* is the return code.

User response

Ensure that the subsystem is installed correctly.

FPEM545 Error during Disconnect from server PC routine. Return code <V1>

Explanation

An internal error occurred.

• <V1> is the return code.

User response

Check the Data Server log for preceding messages or abends. If the problem cannot be corrected and recurs, contact IBM support.

FPEM546 The area for handling all IFCID records is not large enough. <V1> IFCID records are SUPPRESSED

Explanation

Some IFCID records are ignored by the thread display function. In case of thread summary display, not all threads are shown. In thread detail, the missing information adheres to locked resources. The information SUPPRESSED is in ascending importance of locked resources: single held locks, multiple held locks, locks with suspensions.

• <V1> is the number of records ignored.

User response

In case of thread summary, select the appropriate qualification, which shows the threads of interest but reduces the amount of IFCID data.

As a principle solution you can increase the size of the internal storage area that the Online Monitor uses to hold data for the selected purpose. For more information see *Monitoring Performance from ISPF*, Online Monitor options, Online Monitor Memory Usage window.

FPEM547 Nonzero IFI return code. RC 4, REASON 00E60802. The IFCID return area is not large enough to accommodate all records from READS

Explanation

Some IFCID records are ignored by the thread display function. In case of thread summary display, not all threads are shown. In thread detail, the missing information adheres to locked resources. RC 4 and REASON 00E60802 are the return code and reason code from the DB2 READS call.

User response

In case of thread summary, select the appropriate qualification, which shows the threads of interest but reduces the amount of IFCID data.

FPEM550 Function <V1> is not supported for subsystem <V2> DB2 <V3>.

Explanation

The release level of the DB2 subsystem is not supported by this version of OMEGAMON for Db2 PE.

<V1> denotes the unsupported function.

<V2> denotes the ID of the subsystem.

<V3> denotes the DB2 version.

The following list shows the keywords for the affected functions:

THREAD

Display Thread Activity

STATISTIC

Display Statistics

SYSPARM

Display System Parameters

EXCEPTION

Control Exception Processing

EXPLAIN

Explain

LOOK

Command LOOK to list exceptions

DB2

Command DB2 to submit DB2 commands

User response:

None.

FPEM600 The collect subtask "<V1>" has terminated

Explanation

The collect subtask has terminated.

• <V1> is the collect subtask.

User response

Exit from the Online Monitor before trying to start the collect subtask again. If the problem recurs, contact IBM support.

FPEM601 The exception processor subtask has terminated

Explanation

The exception processor has terminated.

User response

Exit from the Online Monitor before trying the function again. If the problem recurs, contact IBM support.

FPEM602 The collect exception notification subtask has terminated

Explanation

The collect exception notification subtask has terminated. Insufficient region size of your TSO/E session may be the primary cause of this problem.

User response

Increase the region size of the TSO/E session or terminate concurrently running ISPF applications before trying to restart the collect exception notification subtask again. If the problem recurs, contact IBM support.

FPEM650 Insufficient storage

Explanation

There is not sufficient virtual storage available to perform a diagnosis.

User response

Increase the amount of storage.

FPEM651 Diagnosis requires elapsed times for DB2 suspensions. These are not present or zero. Accounting or Monitor classes 2 and 3 may not be active or the thread may not have experienced suspensions

Explanation

There are minimum data requirements to perform a diagnosis. This message occurs if accounting or monitor classes 2 and 3 are not started or if they are started but no suspensions exist.

User response

Start the DB2 monitor or Accounting trace for the required classes.

FPEM652 The thread must have performed some buffer activity before it can be diagnosed

Explanation

There are minimum data requirements to perform a diagnosis. In this case, some areas of the trace data provided by DB2 are empty due to insufficient buffer activity by the thread.

User response

The thread is not diagnosable. This applies, for example, if data regarding the use of buffer pools does not yet exist.

FPEM654 Unrecognized command. Valid commands for this panel are REINIT, DB2, LOOK, EXPLAIN, COLLECT, and OPTIONS

Explanation

The command you entered is not available in the current panel.

• <V1> is the command you entered.

lloor rocnonco		indicator that t	be Options papel is only displayed if
User response Enter one of the following commands:		indicates that the Options panel is only displayed if you enter explain options.	
REINIT			
	e exception processor	User response	
DB2		None.	
	B2 command	FPEM683	Only valid optional parameter for Explain is 'OPTIONS'
LOOK To display th	ne Look Selections menu		
EXPLAIN		Explanation	
To explain th	ne current SQL statement		parameter for the EXPLAIN command is
COLLECT	ne Report Data menu	OPTIONS.	
OPTIONS	ie Report Data menu	User response	
To set defau	lt options.	-	plain or explain options.
FPEM655	No command allowed for this	FPEM684	Only 1 SQL statement can be
	panel		selected for Explain
Explanation		Explanation	
You have entere this panel.	d a command, that is not allowed for		SQL statement has been selected for ne summary panel.
User response		User response	,
	or press a valid function key, but do not	Select only one SQL statement to be explained.	
enter a comman	d.		
		FPEM685	Range commands incomplete or
FPEM680	Please wait. Invoking Explain	FPEM685	Range commands incomplete or conflicting
FPEM680 Explanation	Please wait. Invoking Explain	FPEM685 Explanation	
Explanation	Please wait. Invoking Explain	Explanation	
Explanation		Explanation The range com incorrectly.	conflicting mands E, En, or EE have been entered
Explanation Online Monitor E		Explanation The range com	conflicting mands E, En, or EE have been entered
Explanation Online Monitor E User response		Explanation The range com incorrectly. User response See Monitoring	conflicting mands E, En, or EE have been entered
Explanation Online Monitor E User response None.	Explain is being invoked. Valid selection characters are:	Explanation The range com incorrectly. User response See Monitoring	conflicting mands E, En, or EE have been entered Performance from ISPF for a
Explanation Online Monitor E User response None. FPEM681 Explanation An SQL stateme	Explain is being invoked. Valid selection characters are: <v1></v1>	Explanation The range com incorrectly. User response See Monitoring description of p	conflicting mands E, En, or EE have been entered <i>Performance from ISPF</i> for a proper usage of the range commands. No explainable SQL statements
Explanation Online Monitor E User response None. FPEM681 Explanation	Explain is being invoked. Valid selection characters are: <v1></v1>	Explanation The range com incorrectly. User response See Monitoring description of p FPEM686 Explanation	conflicting mands E, En, or EE have been entered <i>Performance from ISPF</i> for a proper usage of the range commands. No explainable SQL statements found in source code
Explanation Online Monitor E User response None. FPEM681 Explanation An SQL stateme country-designal	Explain is being invoked. Valid selection characters are: <v1></v1>	Explanation The range com incorrectly. User response See Monitoring description of p FPEM686 Explanation No SQL statem	conflicting mands E, En, or EE have been entered <i>Performance from ISPF</i> for a proper usage of the range commands. No explainable SQL statements found in source code
Explanation Online Monitor E User response None. FPEM681 Explanation An SQL stateme country-designat User response Use either/or S	Explain is being invoked. Valid selection characters are: <v1> nt can only be selected by using a/or a ted character.</v1>	Explanation The range comincorrectly. User response See Monitoring description of p FPEM686 Explanation No SQL statem the source mode User response See Monitoring	conflicting mands E, En, or EE have been entered <i>Performance from ISPF</i> for a proper usage of the range commands. No explainable SQL statements found in source code
Explanation Online Monitor E User response None. FPEM681 Explanation An SQL stateme country-designa User response Use either/or S explained.	Explain is being invoked. Valid selection characters are: <v1> nt can only be selected by using a/or a ited character. to select the statement to be Valid choices are: 1 for yes, 2 for</v1>	Explanation The range comincorrectly. User response See Monitoring description of p FPEM686 Explanation No SQL statem the source mod User response See Monitoring description of t	conflicting mands E, En, or EE have been entered <i>Performance from ISPF</i> for a proper usage of the range commands. No explainable SQL statements found in source code ents eligible for Explain were found in dule. <i>Performance from ISPF</i> for a

No SQL statements eligible for Explain were found in the range of the specified source lines.

User response

See *Monitoring Performance from ISPF* for a description of the SQL statements that are eligible for Explain, and alter the range of the Explain to include eligible SQL statements.

FPEM688 SQL statement found that is greater than the maximum size

Explanation

An SQL statement greater than the defined maximum has been detected.

User response

Reduce the size of the statement at cursor position.

FPEM691 Only valid command is 'OPTIONS'

Explanation

A command other than 'OPTIONS' has been entered on the SQL statement summary panel.

User response

Use the OPTIONS command for altering the Source Explain options.

```
FPEM692 Error <V1> during ISPF table
initialization
```

Explanation

An error occurred during processing of an ISPF table command.

• <V1> is the error code.

User response

Ensure that the ISPF table libraries are allocated and that the allocated libraries are not full.

FPEM693 Error <V1> during ISPF panel processing

Explanation

An error occurred during processing of an ISPF panel.

• *<V1>* is the error code.

User response

Ensure that the ISPF panel libraries are allocated.

FPEM694 SQL text not loaded. Problem reading text from ISPF table

Explanation

An error has occurred while loading an SQL statement from an ISPF table in Online Monitor Explain.

• <V1> is the return code.

User response

Ensure that the ISPF table libraries are correctly allocated.

```
FPEM700 Command <V1> is not valid here.
Valid commands are DB2, LOOK,
COLLECT, REINIT, OPTIONS, and
HISTORY
```

Explanation

The command you entered is not available in the current panel.

• *<V1>* is the command you entered.

User response

Enter one of the following commands:

DB2

To enter a DB2 command

LOOK

To display the Look Selections menu

COLLECT

To display the Report Data menu

REINIT

To restart the exception processor

OPTIONS

To set default options

HISTORY

To display HISTORY status.

```
FPEM701 Command <V1> is not recognized.
Valid commands are DB2, LOOK,
COLLECT, REINIT, OPTIONS, and
HISTORY
```

Explanation

The command you entered could not be recognized.

• *<V1>* is the unrecognized command.

User response

Enter one of the following commands:

DB2

To enter a DB2 command

LOOK

To display the Look Selections menu

COLLECT

To display the Report Data menu

REINIT

To restart the exception processor

OPTIONS

To set default options

HISTORY

To display HISTORY status.

FPEM702 Error connecting to <V1>. SQL CODE <V2>

Explanation

An attempt to connect to a remote server failed.

- <V1> is the remote server.
- <V2> is the SQL code.

User response

See *DB2* Messages and Codes (or the corresponding manual of the DB2 version you have installed) for an explanation of the stated SQL code and contact your system programmer.

FPEM703

Error resetting connection to </1>

Explanation

An attempt to reset connection to a remote server failed. Online Monitor Explain is still connected to the current server.

- <V1> is the remote server.
- <V2> is the SQL code.

User response

See *DB2 Messages and Codes* (or the corresponding manual of the DB2 version you have installed) for an explanation of the stated SQL code.

FPEM704 Error setting current SQLID. SQL CODE </1>

Explanation

An attempt to set the current SQLID failed.

• <V1> is the SQL code.

User response

See *DB2 Messages and Codes* (or the corresponding manual of the DB2 version you have installed) for an explanation of the stated SQL code.

FPEM705 Error setting current degree. SQL CODE </1>

Explanation

An attempt to set the current degree failed.

• <V1> is the SQL code.

User response

See *DB2 Messages and Codes* (or the corresponding manual of the DB2 version you have installed) for an explanation of the stated SQL code.

FPEM706 Unexpected SQL error. SQL CODE <V1>

Explanation

An unexpected SQL error occurred.

• <V1> is the SQL code.

User response

See *DB2 Messages and Codes* (or the corresponding manual of the DB2 version you have installed) for an explanation of the stated SQL code.

FPEM707 Error locating current degree value for DBRM/package. SQL CODE <V1>. Current degree setting will default to 1

Explanation

An attempt to extract the degree from the system catalogs for the DBRM/package returned an error. The current degree setting defaults to 1.

• <V1> is the SQL code.

User response

See *DB2 Messages and Codes* (or the corresponding manual of the DB2 version you have installed) for an explanation of the stated SQL code.

FPEM708 Error setting Current Degree. SQL CODE <V1>. Processing to continue

Explanation

An attempt to set the current degree for Explain of a DBRM package returned an error. Processing continues without the current degree being set to the value extracted from the system catalogs for the DBRM package.

• <V1> is the SQL code.

See *DB2 Messages and Codes* (or the corresponding manual of the DB2 version you have installed) for an explanation of the stated SQL code.

FPEM710 Enter a selection from 1 to 4

Explanation

None.

User response

Enter a valid number.

FPEM711	There are no matching rows in
	table <v1></v1>

Explanation

No rows were found that match your selection criteria.

• *<V1>* is the table name.

User response

Change the selection criteria.

FPEM712

The table *<V1>* could not be accessed

Explanation

None.

• *<V1>* is the table name.

User response

None.

FPEM713 Select just one row from the list of plan table entries

Explanation

None.

User response

Select only one row.

FPEM714 The query number must be numeric or blank

Explanation

None.

User response

Enter a valid query number, or blank to use the default query number.

	FPEM/13	list
	Explanation	
-	None.	
	User response	
	Select only one p	ackage from the list.
	FPEM716	Select just one statement from the list
-	Explanation	
	None.	
	User response	
	Select only one st	tatement from the list.
	FPEM717	There are no matching packages
	Explanation	
_	•	e found that match your selection
	User response	
	Change the selec	tion criteria.
	FPEM718	No SQL statements were found for this package
	Explanation	
_	The package has SQL statements.	been bound but does not contain any
	User response	
	Select a different	package.
	FPEM719	The plan table owner must be a valid name. Wildcard characters are not accepted
	Explanation	
-	None.	
	User response	
	Enter the correct blank to use your	OWNER of the plan table, or leave own plan table.

Select just one package from the

FPEM715

FPEM720 Select just one DBRM from the list

None.

User response

Select only one DBRM from the list. **FPEM721** Select just one statement fro list **Explanation** None. **User response** Select only one statement from the list. FPEM722 There are no matching DBRM **Explanation** No DBRMs were found that match your selection criteria. **User response** Reenter the DBRM and plan name. FPEM723 No SQL statements were four this **DBRM Explanation** The DBRM was bound but does not contain SQL statements. **User response** Select a different DBRM. **FPEM730** The SQL statement text has n changed. The statement will be explained Explanation You canceled from the editor. **User response** To explain dynamically, use END from the edit se FPEM731 The temporary data set <V1> use **Explanation**

None.

• <V1> is the data set name.

User response

Try again, and if the problem recurs, see your system programmer or contact IBM support.

	programmer or	contact IBM support.
	FPEM732	A severe error occurred while editing data set <i><v1></v1></i>
om the	Explanation	
	An error occurr	ed while editing the specified data set.
	• <i><v1></v1></i> is the da	ata set name.
	User response	
		f the problem recurs, see your system contact IBM support.
ls	FPEM733	The SQL statement text is too long. The text has been truncated
	Explanation	
ו	None.	
	User response	
	Shorten the SQ	L statement.
nd for	FPEM740	There are remote packages in this plan. The count of SQL statements does not include the statements from the remote packages
	Explanation	
	None.	
	User response	
not	None.	
not	FPEM741	Select just one table partition from the list
	Explanation	
	None.	
	User response	
ession.	Select only one table partition from the list.	
> is in	FPEM742	No partition information was found for this table space
	Explanation	
	None.	

User response		Explanation	
None. FPEM743	Select just one index from the list	view of the DB2	e OMEGAMON XE for DB2 PE copy or system catalog SYSKEYS table returned no rows.
Explanation None.		The DGO_SYSKE installation mem catalog table cop	EYS table can be created using the ober FPEYCV71, or it can be a shadow pied from SYSIBM.SYSKEYS. If it is a table, it must be refreshed regularly.
User response		User response	
	ndex from the list.	-	inst the DGO_SYSKEYS table, such as:
FPEM744	No index information was found for this table	SELECT COLNAME FROM hlq.DGO	,ORDERING,COLSEQ _SYSKEYS
Explanation The table has no	indexes	WHERE IXCREATOR = 'PEABPV' AND IXNAME = 'XPE2VMAN' ORDER BY COLSEQ;	
User response None.		the SYSIBM.SYS	e result with a similar query against KEYS table. If there are differences, ob FPEYRSQL to refresh the able.
FPEM745	Select just one index partition from the list	FPEM750	There is no key column distribution information available
Explanation		Explanation	
None.		None.	
User response		User response	
Select only one index partition from the list.		None.	
FPEM746	No partition information was found for this indexspace	FPEM751	The table <i><v1></v1></i> could not be accessed
Explanation		Explanation	
None.		None.	
User response		• <v1> is the tab.</v1>	ole name.
None.		User response	
FPEM747	Select just one column from the list		stem administrator.
Explanation		FPEM752	This statement has no host variables
None.		Explanation	
User response		-	atement has no host variables or was lained.
Select only one column from the list.		,, exp	
FPEM748	No key column information was found for this column	User response	
	IOUNU IOF LINS COLUMN	None.	
		FPEM753	Output truncated

The output work area is restricted to 800 lines (64 KB). The output is therefore truncated after 800 lines.

User response

Use Batch SQL statement Explain to get the full Explain output for the SQL statement.

FPEM754	There is no column group
	distribution information available

Explanation

Either the column group distribution information is not available or the DB2 version is less than 5.

User response

None.

FPEM760 The SQL statement is not recognized or cannot be explained. Only SELECT, INSERT, **UPDATE, and DELETE statements** can be explained

Explanation

If the SQL statement contains the correct SELECT, INSERT, UPDATE, and DELETE statements, it is possible that a comment is embedded within the SOL statement. In this case, remove the embedded comments and rerun the job.

User response

See DB2 SQL Reference.

FPEM761 An existing PLAN_TABLE entry for this statement was not found. The statement has been dynamically explained

Explanation

None. However, this message may also appear when explaining an SQL statement from thread activity and an existing entry was found in the PLAN_TABLE.

User response

In the latter case, to find the access path information determined at bind time, use option 2 or option 3 from the Explain menu, depending on whether a package or DBRM, respectively, is being used.

FPEM762	This statement was explained at
	bind time

Explanation

None.

User response

None.

FPEM763	This statement was dynamically explained
Explanation	

Explanatio

None.

User response

None.

FPEM764	Your plan table is no longer valid.
	Exit and reenter Explain to re-
	create the PLAN_TABLE

Explanation

None.

User response

Exit and reenter Explain to re-create the plan table. If this is not successful, delete the plan table and reenter Explain.

```
FPEM770
                Your PLAN_TABLE has been
                successfully altered to DB2 <V1>
                format
```

Explanation

None.

• <V1> is the DB2 release.

User response

None.

FPEM771 A DB2 <V1> PLAN TABLE has been created

Explanation

None.

• <*V1>* is the DB2 release.

User response

None.

FPEM772 Your PLAN_TABLE is invalid. Dynamic explains will not be performed

None.

User response

Exit Explain and delete your plan table. Reenter Explain to re-create a new plan table.

FPEM773	Enter a valid database and table
	space name. Leave blank to use
	default names

Explanation

None.

FPEM774	The database or table space does
	not exist

Explanation

None.

User response

Use a different database and table space name.

FPEM775	<v1> not authorized to access</v1>
	<v2>.plan_table</v2>

Explanation

The listed user does not have the authority to access the plan table.

- <V1> is the user.
- <*V*2> is the owner of the plan table.

User response

Obtain authority to access the plan table.

FPEM776 </V1> not authorized to create table in </2>

Explanation

The user does not have the authority to create the plan table.

- <V1> is the current SQLID.
- <V2> is the database name.

User response

Obtain authority to create the plan table.

FPEM777 *V1>* not authorized to access *V2>*.PLAN_TABLE. Statement
dynamically explained

Explanation

You do not have the authority to access the PLAN_TABLE related to the package or plan from which an SQL statement was selected to be explained. The SQL statement is explained dynamically by using the user's PLAN_TABLE.

- <V1> is the user ID.
- <V2> is the PLAN_TABLE owner ID.

User response

See your database administrator to get access to the PLAN_TABLE related to the selected package or plan.

FPEM780 Subsystem <V1> is invalid. CAF RC <V2>, REASON <V3>

Explanation

None.

- <V1> is the DB2 subsystem ID.
- *<V2>* is the Call Attach Facility (CAF) return code.
- *<V3>* is the CAF reason code.

User response

See *DB2 Messages and Codes* (or the corresponding manual of the DB2 version you have installed) for an explanation of the return and reason codes.

FPEM781 DB2 subsystem <V1> is not available. CAF RC <V2>, REASON <V3>

Explanation

None.

- <V1> is the DB2 subsystem ID.
- <V2> is the Call Attach Facility (CAF) return code.
- *<V3>* is the CAF reason code.

User response

See *DB2 Messages and Codes* (or the corresponding manual of the DB2 version you have installed) for an explanation of the return and reason codes.

FPEM782 You are not authorized to access DB2 subsystem *<V1>*

Explanation

None.

• *<V1>* is the DB2 subsystem ID.

See your DB2 system administrator.

FPEM783 You are not authorized to execute plan <*V*1>

Explanation

None.

• <V1> is the plan name.

User response

See your DB2 system administrator.

FPEM784 Only one task in this ISPF logical session can be connected to DB2

Explanation

None.

User response

Exit OMEGAMON XE for DB2 PE and reenter. If the problem recurs, contact IBM support.

FPEM785 DB2 PE has been disconnected from DB2 prior to CAF call. RC <V1>, REASON <V2>

Explanation

None.

- <V1> is the Call Attach Facility (CAF) return code.
- <V2> is the CAF reason code.

User response

See *DB2 Messages and Codes* (or the corresponding manual of the DB2 version you have installed) for an explanation of the return and reason codes.

FPEM786 DB2 release is not compatible with the DB2 loadlib (dsnload) release

Explanation

None.

User response

Use the correct DB2 LOADLIB (DSNLOAD) release.

FPEM787	Nonzero CAF return code. RC
	<v1>, REASON <v2></v2></v1>

Explanation

None.

- <V1> is the Call Attach Facility (CAF) return code.
- <V2> is the CAF reason code.

User response

See *DB2 Messages and Codes* (or the corresponding manual of the DB2 version you have installed) for an explanation of the return and reason codes.

FPEM790 An unexpected error has occurred in module <V1>. The error code is <V2>

Explanation

None.

- *<V1>* is the module detecting the error.
- <*V*2> is the internal error code.

User response

See *DB2 Messages and Codes* (or the corresponding manual of the DB2 version you have installed) for an explanation of the error code.

FPEM791An ISPF <V1> service in module<V2> has returned code <V3>

Explanation

None.

- <V1> is the ISPF service name.
- *<V2>* is the module detecting the error.
- <V3> is the ISPF return code.

User response

See the *OS/390 ISPF Services Guide* for an explanation of the ISPF return code. If the problem recurs, contact IBM support.

FPEM792	Storage allocation failed for the
	Explain module

Explanation

An error occurred while allocating storage for the Explain module.

User response

Exit DB2 PE, and try again. If the problem recurs, contact IBM support.

FPEM793 The explain connection to DB2 subsystem <V1> failed. CAF return code <V2>, reason code <V3>

None.

- *<V1>* is the DB2 subsystem.
- <V2> is the Call Attach Facility (CAF) return code.
- *<V3>* is the reason code.

User response

See *DB2 Messages and Codes* (or the corresponding manual of the DB2 version you have installed) for an explanation of the return and reason codes.

FPEM794 No entry found for *<V1>.<V2>* in SYSIBM.SYSTABLES catalog

Explanation

This message is displayed if a table was not found in the SYSIBM.SYSTABLES catalog.

- <V1> is the table creator.
- *<V2>* is the table name.

User response

None.

FPEM800	Please wait. Invoking Collect
	Report Data

Explanation

The Online Monitor Collect Report Data function is being invoked.

User response

None.

FPEM802 The DB2T storage area has not yet been allocated by the Collect subtask "<V1>"

Explanation

The Collect facility sets up the DB2 **START TRACE** commands in this DB2T storage area. However, the Collect subtask was not able to create the storage area.

• *<V1>* is the Collect subtask.

User response

Run the Online Monitor in a larger region space.

FPEM803 Destination <V1> has become inactive

Explanation

The OPx destination used for the trace facility has become inactive, and data is no longer being written to the trace data set. One possible cause is that all traces that had *<V1>* as their destination have been stopped.

• *<V1>* is the OPx destination.

User response

None.

FPEM804 Enter 1 (select), 2 (repeat), 3 (delete), or 4 (insert)

Explanation

None.

User response

Correct the error.

FPEM806 Collect Facility failed to save the user selections ISPF profile table. ISPF service <V1> returned code <V2> with message <V3>

Explanation

When a user exits from the collect facility, any changes made to the table of user selections (as a result of configuring collect tasks) are saved in their ISPF profile. This message is issued when an error occurs in trying to save these details in the user's ISPF profile.

- *<V1>* is the name of the ISPF service.
- <*V*2> is the return code from the ISPF service.
- *<V3>* is the message that is issued by ISPF to explain the problem.

User response

Take note of the message issued by ISPF and respond accordingly. The following are possible reasons for this message:

- The ISPF profile data set is full.
- The ISPF profile data set does not have enough directory entries.

FPEM809	Collect Report Data stopped
	because of an error and cannot be restarted. Exit the application,
	••
	then restart.

Explanation

The trace facility is unavailable due to a previous failure.

Exit, then restart OMEGAMON XE for DB2 PE before trying to start the trace facility again. If the problem persists, contact IBM support.

FPEM810 Trace destination *<V1>* is unavailable to you. RC *<V2>*, REASON *<V3>*. Either this OP destination is owned by another task, or you do not have the appropriate Monitor Class Authority

Explanation

You cannot start a trace for the OP destination specified.

- *<V1>* is an OP buffer destination.
- <*V*2> is a READA return code.
- <V3> is a READA reason code.

User response

See *DB2 Messages and Codes* (or the corresponding manual of the DB2 version you have installed) for an explanation of the return and reason codes.

FPEM811 You cannot leave Collect Report Data while trace is active

Explanation

None.

User response

Either wait until the trace has completed, or stop the trace.

FPEM812 The DB2T storage area for Stop Trace commands has not yet been allocated by the Collect subtask "<V1>"

Explanation

The Collect facility sets up the DB2 STOP TRACE commands in this DB2T storage area. However, the Collect subtask was not able to create the storage area.

• *<V1>* is the name of the Collect subtask.

User response

Run the Online Monitor in a larger region space.

FPEM820	Command <v1> is not recognized.</v1>
	Valid commands are DB2, LOOK,
	REINIT, OPTIONS, and HISTORY

A not valid command was entered at the command line.

User response

Enter one of the following commands:

DB2

To enter a DB2 command

LOOK

To display the Look Selections menu

REINIT

To restart the exception processor

OPTIONS

To set default options

HISTORY

To display HISTORY status or invoke HISTORY mode.

FPEM822Valid selections are 1, 2, 3, and 4

Explanation

A not valid selection was made on the Collect Facility main panel.

User response

Select one of the listed selection codes and press Enter.

d 3

Explanation

A not valid selection was entered into the data set disposition field.

User response

Enter 1, 2, or 3.

FPEM824 Enter a Task Description

Explanation

The task description field on the Collect facility main panel is blank.

User response

Enter a meaningful task description.

FPEM825 Select at least one report set

Explanation

No selections were made on the Report Selection panel.

Select one or more report sets.

FPEM826 Generics are not allowed

Explanation

An * was typed into one of the identifiers on the Trace Qualification panel.

User response

Enter the full qualifier name or names.

FPEM827 The cursor must be on the 'For ifcid ...' field to use the PROMPT command

Explanation

The PROMPT command was issued, and the cursor was not on a field to which the PROMPT command applies.

User response

Place the cursor on the field marked with + and reissue the PROMPT command.

FPEM828 Enter a valid data set name

Explanation

The data set name entered has a not valid format.

User response

Enter a valid data set name following the IBM naming conventions.

```
FPEM829 Enter the time in 24-hour clock notation
```

Explanation

The trace task start trigger time is not valid.

User response

Enter a time in 24-hour clock notation where hours are in the range of 0-23, minutes 0-59, and seconds 0-59.

FPEM831 The cursor must be on either the 'Field...' or 'For ifcid...' field to use the PROMPT command

Explanation

The PROMPT command was issued, and the cursor was not on a field to which the PROMPT command applies.

User response

Place the cursor on the field marked with + and reissue the PROMPT command.

FPEM832 Enter a field name

Explanation

The exception field name is required but it is blank.

User response

Enter the name of a valid exception field. Use the PROMPT command to display a list of valid fields. * is a valid value to represent any field.

FPEM833 Select at least one starting exception event

Explanation

No starting trigger fields have been selected on the Trigger By Exception Event panel.

User response

Select at least one start trigger value.

FPEM834 Select at least one of the stop conditions 'Elapsed time' or 'Number of records collected' to ensure the Collect task will stop

Explanation

One or both of the conditions 'elapsed time' and 'record collected' must be specified to ensure that the trace task will stop.

User response

Select one or both of these stop conditions.

```
FPEM835 A valid IFCID is required when
'Number of IFCIDs collected' is
selected
```

Explanation

The stop condition 'number of IFCIDs' was selected, but no IFCID value was entered or the value entered is not numeric.

User response

Enter a valid IFCID number. Use the PROMPT command to display a list of valid IFCIDs.

FPEM836	Command <v1> is not recognized.</v1>
	Valid commands are END and
	CANCEL

The text you entered is not recognized as a valid DB2 or OMEGAMON XE for DB2 PE command.

Valid selections are 1 and 2

User response

Correct the input.

FPEM837

Explanation

You specified an incorrect value.

User response

Select **1** or **2**.

FPEM840 Collect Report Data is already active on this screen

Explanation

The Collect facility is already active on this ISPF screen.

User response

Exit the current screen until control is returned to the Collect facility.

FPEM841 Collect task '<V1>' must be configured before the status and messages can be displayed

Explanation

Status and messages for a trace task are not available until the task is configured.

• *<V1>* is the Collect task.

User response

Configure the task.

FPEM842 Collect task '<V1>' has terminated, so cannot be restarted

Explanation

The asynchronous trace task has terminated and therefore cannot be restarted.

• <V1> is the Collect task.

User response

To restart the task, exit and reenter the Online Monitor.

FPEM843	Collect task ' <v1>' is in error, so cannot be restarted</v1>
Explanation	
	ror has occurred that prevents the task from running.
• <i><v1></v1></i> is the	Collect task.
User response	e
See the trace Monitor to res	messages. Exit and reenter the Online tart the task.
FPEM844	Collect task ' <v1>' must be configured before it can be started</v1>
Explanation	
The trace task configuration.	cannot be started without a
• <i><v1></v1></i> is the	Collect task.
User response	e
Configure the	task before you start it.
FPEM845	Collect task ' <v1>' has already been started</v1>
Explanation	
	has already been started and is either a or waiting for a start trigger.
• <i><v1></v1></i> is the	Collect task.
User response	e
Correct the se	
FPEM846	Collect task ' <v1>' has not yet been configured</v1>
Explanation	
The trace task yet been confi	cannot be stopped because it has not gured.
• < <i>V1></i> is the	Collect tool

<V1> is the Collect task.

User response

Correct the selection.

FPEM847	Collect task ' <v1>' must be</v1>
	started before it can be stopped

The trace task cannot be stopped because it has not yet been started.

• <V1> is the Collect task.

User response

Correct the selection.

FPEM848	Collect task ' <v1>' must be</v1>
	stopped before it can be
	reconfigured

Explanation

The trace task cannot be reconfigured while it is running.

• <V1> is the Collect task.

User response

Stop the task before you reconfigure it.

FPEM850	Select at least one Report Class
---------	----------------------------------

Explanation

No selections were made on the Report Selection panel.

User response

Select one or more reports.

FPEM851 Select at least one IFCID

Explanation

No selections were made on the IFCID Selection panel.

User response

Select one or more IFCIDs.

FPEM852 Enter at least one identifier in this panel

Explanation

No identifiers have been entered on the Trace Qualification panel.

User response

Enter at least one identifier on the Trace Qualification panel.

FPEM853	Only one set of DB2 qualifiers ma have more than one qualifying value entered
Explanation	
	dentifiers have been entered in more o on the Trace Qualification panel.
User response	9
Only one group entries.	o of identifiers may have two or more
FPEM854	Elapsed time is invalid
Explanation	
The user has c	hosen to stop the trace task after an but the time entered is zero or blank.
User response	3
Enter a time in	seconds in the range of 1 to 99 999.
FPEM855	Number of records is invalid
Explanation	
number of rec	hosen to stop the trace task after a ords have been collected, but the ed is zero or blank.
User response	9
-	er in the range of 1 to 99 999 999.
FPEM856	Number of IFCIDs collected is invalid
Explanation	
number of IFC	hosen to stop the trace task after a IDs have been collected, but the ed is zero or blank.
User response	9
Enter a numbe	er in the range of 1 to 9 999.
FPEM857	IFCID number is invalid
Explanation	
The user has c	hosen to stop the trace task after a D has been collected, but the IFCID ro or blank.
User response	2
	-

Enter a valid IFCID.

FPEM858

<V1> command not valid in this panel. Valid commands are DB2, LOOK, REINIT, OPTIONS, and HISTORY

Explanation

The command you entered is not available in the current panel.

• *<V1>* is the command you entered.

User response

Enter one of the following commands:

DB2

To enter a DB2 command

LOOK

To display the Look Selections menu

REINIT

To restart the exception processor

OPTIONS

To set default options

HISTORY

To display HISTORY status or invoke HISTORY mode.

FPEM859 You will not receive information about asynchronous I/Os

Explanation

Qualifying the plan or the authorization ID in the DB2 **START TRACE** command for performance trace class 4 restricts the data that DB2 produces to your task TCB and omits all asynchronous tasks including Sequential Prefetch.

User response

To ensure that all Sequential Prefetch related I/O is traced by DB2 and subsequently reported by DB2 PE, do not qualify by plan or by authorization ID.

FPEM860	Select one item only
---------	----------------------

Explanation

When using the Prompt facility for IFCIDs from the Trigger panels, more than one item was selected from the list displayed.

User response

Select only one item from the list.

FPEM861 The IFCID value '<V1>' is invalid use the PROMPT command for a list

Explanation

The IFCID entered does not exist.

• <V1> is the invalid IFCID value.

User response

Enter a valid IFCID number or use the PROMPT command to display a list of valid IFCIDs.

FPEM862 The IFCID value '<V1>' is not available. It has been excluded in Collect Configuration

Explanation

The IFCID entered is not available. The IFCID has been excluded by selections made in Trace Configuration.

• <V1> is the invalid IFCID value.

User response

Enter a valid IFCID number or use the PROMPT command to display a list of valid IFCIDs. If the IFCID you wish to enter does not appear on this list, then the configuration must be changed.

FPEM863	Select one report set

Explanation

No selections were made on the Report Set Selection panel.

User response

Select one report set.

```
FPEM864 Select one report class
```

Explanation

No selections were made on the Report Set Selection panel.

User response

Select one report.

FPEM865 Select one IFCID

Explanation

No selections were made on the IFCID Selection panel.

User response

Select one IFCID.

FPEM866

This is the only IFCID available. Others were excluded in Collect Configuration

Explanation

When the PROMPT command was issued on the IFCID field, the system found only one IFCID that qualified for selection. The selection panels are bypassed, and this IFCID is displayed.

User response

None.

FPEM867 The field identifier '<V1>' is invalid - use the PROMPT command for a list

Explanation

The exception field entered does not exist.

• *<V1>* is the invalid field identifier.

User response

Enter a valid exception field name or use the PROMPT command to display a list of valid exception fields.

FPEM868	No messages have been written
	for the Collect subtask ' <v1>'</v1>

Explanation

There are no trace task messages to view.

• <V1> is the Collect subtask.

User response

None.

FPEM869 The message list has not been created for the Collect subtask '<V1>'

Explanation

There is no message area into which the trace task can write its messages.

User response

Exit and reenter 'Status and Messages'. The trace task then allocates the message area as part of its startup routine.

FPEM870 Interval time must be in range of 1 through 1440 minutes

Explanation

The time interval selected is outside the valid range.

User response

Specify a time interval between 1 and 1 440 minutes.

FPEM871	Active time must be in range of 1
	through 3600 seconds

Explanation

The active time selected is outside the valid range.

User response

Specify an active time between 1 and 3 660.

FPEM872	File format must be 1, 2 or 3

Explanation

You specified a value for the file disposition that is not valid.

User response

Specify the file disposition as follows:

1

2

To append to the specified data set

To overwrite the specified data set

3

To allocate a new data set

FPEM873 Size of OP buffer must be between 8 KB and 1024 KB

Explanation

The size of the specified output buffer is outside the acceptable range.

User response

Specify a valid size for the output buffer.

FPEM874 <V1> command not valid in this panel. Valid commands are END and CANCEL

Explanation

• <V1> is the command you entered.

You can only stop a trace from this panel.

User response

None.

FPEM880	Buffer size incorrect	Explanation	
Explanation		None.	
The OP buffer size should be in the range 8 KB - 1024		User response	
KB.	Ŭ	Enter a valid active time value, in the range 0-3 600.	
User response	9	FPEM886	Interval time is less than active
Specify a valid	size for the output buffer.		time
FPEM881	The data type is incorrect, use 1,	Explanation	
	2, or 3	The interval time must be greater than the active time	
Explanation		User respons	e
You specified an incorrect value.		Enter a time between 0 and 1 440 seconds, that is greater than the active time specified.	
User response		FPEM900	Changes have been accepted
	oort data required, as follows:		
1 Detail		Explanation	
2		The changes you made in the panel have been validated and accepted.	
Summary o 3	Jata		
Catalog data only		User response	
FPEM882	The start type is incorrect, use 1 or 2	None. FPEM901	<v1> command not valid in this panel. Valid commands are DB2,</v1>
Explanation			LOOK, COLLECT, OPTIONS, and HISTORY
You specified a	an incorrect value.		
lleor rosponse		Explanation	
User response You can choose the way data collection is started, as follows:		The command you entered is not available in the current panel.	
		• <v1> is the command you entered.</v1>	
1 To start collection immediately		User response	
2		Enter one of the following commands:	
	llection at a specified time.	DB2	
FPEM884	Interval time must be between 0 and 1440 minutes	To enter a DB2 command	
		LOOK To display	the Look Selections menu
Explanation		COLLECT	
None.			the Report Data menu
User response		OPTIONS To set def	ault options
Enter a valid interval time value, in the range 0-1 440.		HISTORY To display HISTORY status.	
FPEM885	Active time must be between 0	10 010010	

Unrecognized command. Valid commands for this panel are DB2, FPEM902

LOOK, COLLECT, OPTIONS, and HISTORY

Explanation

An unrecognized command was entered.

User response

Enter one of the following commands:

DB2

To enter a DB2 command

LOOK

To display the Look Selections menu

COLLECT

To display the Report Data menu

OPTIONS

To set default options

HISTORY

To display HISTORY status.

FPEM903 Exception log data set names must be different

Explanation

The periodic and display Exception Log data set names must be different when connected to a Data Server.

User response

Use unique data set names.

FPEM904 Exception file data set names must be different

Explanation

The periodic and display Exception File data set names must be different when connected to a Data Server.

User response

Use unique data set names.

FPEM905Display exceptions found. <V1>
total <V2> problem

Explanation

The Display Exception Processor has found exception conditions on the current panel.

- <V1> is the total number of exceptions.
- *<V2>* is the number of exceptions classified as problems.

User response

Use the LOOK command to look at a list of display exceptions.

FPEM907	Periodic interval must be numeric
	in the range 1 to 7200 seconds

Explanation

The periodic interval is not within allowable boundaries.

User response

Specify a periodic interval in the correct range.

FPEM908 Periodic interval must be numeric in the range 1 to 120 minutes

Explanation

The periodic interval is not within allowable boundaries.

User response

Specify a periodic interval in the correct range.

FPEM909 The Exception Processor has terminated normally

Explanation

The Online Monitor Exception Processor has been terminated from the Exception Processor panel (FPEMXP00).

User response

None.

Explanation

The Periodic Exception Processor has detected warning exceptions.

• *<V1>* is the number of periodic exceptions.

User response

Use the LOOK command to look at the periodic exceptions.

FPEM911	Display exceptions found. <v1></v1>
	total, <v2> problem</v2>

The Display Exception Processor has found exception conditions on the current panel.

- *<V1>* is the total number of exceptions.
- <*V*2> is the number of exceptions classified as problems.

User response

Use the LOOK command to look at a list of display exceptions.

FPEM912	Error attempting to close the
	Exception log

Explanation

An error occurred when closing the exception log.

User response

None.

FPEM913	Error attempting to close the
	Exception File

Explanation

An error occurred when closing the Exception Log file.

User response

None.

FPEM914	Error attempting to write to the
	Exception log

Explanation

An error occurred when writing to the exception log. The log record was not written.

User response

See the accompanied system message in the asynchronous message log for action.

FPEM915 Invalid data set name

Explanation

The data set name specified does not conform to MVS standards.

User response

Enter a valid data set name.

FPEM917 Unable to open vlist <V1>. RC <V2>

Explanation

The Online Monitor detected an internal error.

- <V1> is the VLIST name.
- *<V2>* is the return code.

User response

If the problem recurs, contact IBM support.

Explanation

The Online Monitor detected a not valid event in the exception threshold data set.

• *<V1>* is the invalid event name you specified.

User response

Specify one of the following event types:

STAT

For statistics events

THRD

For thread activity events

ACCT

For accounting events.

FPEM919 Field name *<V1>* is supported only by DB2 PE batch

Explanation

The field name specified in the exception threshold data set is valid only in the batch component.

• *<V1>* is the field name.

User response

None.

```
FPEM920 Field name <V1> is invalid for DB2
PE or DB2
```

Explanation

The Online Monitor detected a not valid field name in the exception threshold data set.

• <V1> is the invalid field name.

User response

Correct the error.

FPEM921	Field name <v1> is invalid for DB2</v1>
	<v2></v2>

The field name is not valid for the release of the DB2 subsystem to which you are connected.

- *<V1>* is the field name.
- <V2> is the release of the DB2 subsystem.

User response

Enter a valid field name.

FPEM922 Field name <*V1>* invalid for this event

Explanation

The field name specified in the exception threshold data set does not correspond with the event (for example, a statistics field was specified for a THRD event).

• *<V1>* is the field name.

User response

Correct the error.

FPEM923 Field value <V1> is not numeric

Explanation

The field value specified in the exception threshold data set must be numeric.

• *<V1>* is the value specified for the field.

User response

Correct the error.

FPEM924 Comparison operator <V1> is invalid

Explanation

The comparison operator is not valid.

• *<V1>* is the specified comparison operator.

User response

Specify one of the following:

- > (greater than)
- < (less than).

FPEM925 Field name <V1> cannot be qualified

Explanation

An attempt was made to qualify a field, but the field is not eligible for qualification.

• *<V1>* is the name of the field.

User response

Correct the error.

EDEM026	Field qualifier	1/1 > is invalid
FPEM926	riela qualifier	<v1> is invalid</v1>

Explanation

The field qualification specified in the exception threshold data set is not valid.

• *<V1>* is the specified field qualifier.

User response

Specify one of the following field qualification values:

BPn

4 KB buffer pool number ($0 \le n \le 49$)

BP32K

32 KB buffer pool

BP32Kn

32 KB buffer pool number $(0 \le n \le 9)$

ANY

Any buffer pool

тот

The total of all buffer pools

TOT4K

The total of all 4 KB buffer pools

TOT32K

The total of all 32 KB buffer pools.

FPEM927 </1>

Explanation

The time value specified for a field in the exception threshold data set is not valid.

• <V1> is the specified time value.

User response

Correct the error.

FPEM928 A time value is not valid for field <V1>

Explanation

A time value was specified for a field in the exception threshold data set that is not a time field.

• <V1> is the name of the field.

User response

Correct the error.

FPEM929 Exception Processor initialized with errors

Explanation

The Online Monitor exception processor was initialized, but errors were detected during initialization. These errors were not severe enough to keep the exception processor from being initialized, but the threshold entries in error were discarded. The errors are listed in the panel.

User response

Correct the errors.

FPEM930	Exception Processor has been
	initialized

Explanation

The Online Monitor exception processor was initialized successfully.

User response

None.

FPEM931 Comparison basis *<V1>* is invalid

Explanation

The comparison basis specified in the exception threshold data set is not valid.

• *<V1>* is the specified comparison basis.

User response

Specify one of the following:

V

Check field value against an absolute value

Μ

Check field value on a per-minute basis

S

Check field value on a per-second basis

С

Check field value on a per-commit basis.

FPEM932

Both problem value and warning value are blank

Explanation

Both the problem threshold value and the warning threshold value are blank.

User response

Specify a problem threshold value or a warning threshold value or both.

Explanation

Valid compare bases are OCCUR and VALUE.

User response

Correct the input.

FPEM934	Per occur compare basis is valid
	for batch only

Explanation

None.

User response

Correct the input.

```
FPEM935 No valid threshold records
```

Explanation

All the records in the threshold data set specified on the Exception Processor panel (FPEMEP00 or FPEMEP02) are in error. The exception processor is not initialized when this occurs. The records in error and the reasons for the error are listed.

User response

Correct the errors.

FPEM936	Exception event notification started
Evolution	

Explanation

None.

User response

None.

FPEM937 Exception event notification stopped

Explanation

None.

User response

None.

FPEM938 Error attempting to write to the Exception file

Explanation

An error occurred when writing to the Exception Log file. The log file record was not written.

User response

See the accompanied system message in the asynchronous message log for action.

FPEM939 The Periodic Exception Processor has terminated and cannot be restarted. Exit from the Online Monitor before restarting

Explanation

An earlier error caused the periodic exception processor to terminate.

User response

Exit from the Online Monitor before trying to start the periodic exception processor again. If the problem recurs, contact IBM support.

FPEM940	The Periodic Exception Processor
	has terminated

Explanation

None.

User response

Restart the Online Monitor.

FPEM941 Environment <V1> is invalid

Explanation

The environment specified in the exception threshold data set is not valid.

• <V1> is the value specified for the environment.

User response

Correct the error. Valid values are:

0

For online exception processing only

В

For batch exception processing only

Ζ

For batch and online exception processing.

FPEM942

Internal error building exception tables

Explanation

An error occurred during the building of the exception tables.

User response

If the problem recurs, contact IBM support.

FPEM943	The exception threshold data set
	is empty

Explanation

The threshold data set does not contain any records.

User response

Add records to the threshold data set or specify another threshold data set name.

FPEM944 Periodic Exception Processor started at *<V1>*

Explanation

The periodic exception processor is started.

• *<V1>* is the date and time at which the periodic exception processor started.

User response

None.

```
FPEM945 Periodic Exception Processor
stopped at <V1>
```

Explanation

The periodic exception processor is stopped.

• <*V1>* is the date and time at which the periodic exception processor stopped.

User response

None.

FPEM946 Threshold data set from previous release is used

Explanation

The threshold data set from a previous release is being used. New identifiers have defaulted to accept all values.

User response

Convert the threshold data set using the threshold data editor to take full advantage of the new identifiers.

FPEM947 REINIT command not executed, Exception Processor not active

Explanation

The REINIT command can only be used if the exception processor is active.

User response

Use the Exception processor panel (FPEMXP00) to start the exception processor.

FPEM948 <V1> display problems. <V2> periodic problems

Explanation

Display or periodic exceptions have been found. This message is displayed if the Disable Auto option is set to N and problem exceptions have been found.

- *<V1>* is the number of display problems.
- *<V2>* is the number of periodic problems.

User response

None.

FPEM949	The Threshold data set contains
	records only valid for Batch

Explanation

There are no records in the exception threshold data set with an environment field that is either O or Z, or there are such records, but they are commented out.

User response

Initialize the exception processor with an exception threshold data set that contains threshold records valid for the Online Monitor.

FPEM950	<v1> periodic warning exceptions</v1>
	found

Explanation

Periodic warning exceptions have been found.

• *<V1>* is the total number of periodic warning exceptions.

User response

Press F4 to look at the exceptions.

FPEM951 Exception event details are not supported

Explanation

No details about a selected IFCID, respectively exception event, can be reported because the ISPF Online Monitor runs in DB2 10 toleration mode only.

User response

None.

```
FPEM952 REINIT command not allowed
until previous command is
completed
```

Explanation

The REINIT command cannot be entered until the previous command has completed its function.

User response

Press F3 and then enter the REINIT command.

Explanation

None.

• *<V1>* is the start time of the exception event processor.

User response

None.

```
FPEM954 Exception Event processor
stopped at <V1>
```

Explanation

None.

• *<V1>* is the end time of the exception event processor.

User response

None.

```
FPEM955 Log or File error occurred. Check
Periodic Message List
```

Explanation

Periodic exception processing caused an I/O error while trying to write records to log or file data set.

User response

Check the periodic message list using the Look panel to see what caused the error.

FPEM956	Authorization failure details not	Explanation	
	found	An unexpected	error has occurred.
Explanation		User response	1
None.		Contact IBM su	ipport.
User response		FPEM997	The program is already active for this logical screen
None.			
FPEM957	No exception events have occurred	Explanation	
			y running OMEGAMON XE for DB2 PE.
Explanation None.			ave one session of this program open at n happen also when the application o an error.
User response		User response	
None.			on, or close and restart ISPF, then
FPEM958	No authorization failures have	restart OMEGA	MON XE for DB2 PE.
Explanation	occurred	FPEM998	The application cannot continue because DB2 interface module <v1> cannot be loaded</v1>
None.			(VI) cannot be toaueu
None.		Explanation	
User response None.		The DB2 load li the program se	ibrary containing module <i><v1></v1></i> is not in earch path.
FPEM959	Exception event details not found	• <i><v1></v1></i> is the D	B2 interface module.
Explanation		User response	
None.		path for load lil	ad library SDSNLOAD into the search braries, either by link list concatenation, b ISPLLIB, or by TSOLIB ACTIVATE.
User response		FPEM999	The application cannot continue
None.			because of insufficient storage
FPEM995	One or more online application subtasks could not be attached	Explanation	
Evolopation		None.	
Explanation	d during application startup	User response	
	d during application startup.	-	gion size of the TSO/E session, or
User response			currently running ISPF applications.
Refer to accomp problem.	anying messages to detail the		
FPEM996	No data returned, so unable to process the request		
FPEN - Rec	ord Trace messages		

FPEN1246S

UNSUCCESSFUL ATTEMPT WRITING TO THE FILE DATA SET OF RECORD TRACE

An error occurred while writing data to the Record trace File data set.

User response

Check for system messages detailing the problem.

FPEP - Spreadsheet Input Data Generator

THE INPUT PARAMETERS '<V1>' SPECIFY AN INVALID REQUEST.

REASON <V2>.

Explanation

The Spreadsheet Input Data Generator is invoked with invalid input parameters.

- *<V1>* is the string of input parameters.
- <*V*2> is the reason code.

The following reason codes might occur:

20

Invalid length. You can use only one blank between parameters.

24

Invalid value for TYPE. Use one of the following values:

- AFBU
- AFDF
- AFGE
- AFGP
- AFPK
- AFXC
- ASBU
- ASDF
- ASGE
- ASGP
- ASPK
- ASRF
- ASXC
- SBUF
- SDDF
- SGBP
- SGEN
- SSET
- SXCL

28

Invalid value for PERSEC. You must use Y or N.

Invalid value for PERSEC. Y is only valid for Statistics TYPE.

36

32

Invalid value for HDRROW. You must use F, Y, or N.

40

Invalid value for HDRPDCOL. You must use Y or N.

44

Invalid value for DELIM. You must use a comma (,) or a semicolon (;).

48

Invalid value for DECSEP. You must use a comma (,) or a period (.).

52

Invalid values for DELIM and DECSEP. You must use different values for these parameters.

User response

Correct the invalid input parameters and rerun the Spreadsheet Input Data Generator.

FPEP1001I TYPE <V1> HAS BEEN REQUESTED.

Explanation

The Spreadsheet Input Data Generator is invoked for type <V1>.

<V1> is the type of data for which a spreadsheet is requested. The type is related to the Performance Database tables and parts that are delivered in the RKO2SAMP / TKO2SAMP library.

User response

None.

FPEP1002I CSV CREATION FOR TYPE <V1> STARTED.

Explanation

The Spreadsheet Input Data Generator started to create spreadsheet data for type <V1>.

<V1> is the type of data. It is related to the Performance Database tables and parts that are delivered in the RKO2SAMP / TKO2SAMP library.

None.

FPEP1003E FILE <V1>: ALLOCATION OF INTERNAL STRUCTURES FAILED AT START OF PROCESSING.

Explanation

The Spreadsheet Input Data Generator failed to allocate internal structures for the file at the start of processing.

<V1> is the name of the file.

User response

Check that the file records have the correct format.

FPEP1004E DEALLOCATION OF INTERNAL STRUCTURES FAILED AT END OF PROCESSING.

Explanation

The Spreadsheet Input Data Generator failed to deallocate internal structures at the end of processing.

User response

Check the system output. Contact IBM Support to report this problem.

FPEP1005E UNABLE TO OPEN FILE <V1>.

Explanation

An error occurred when opening the file.

<V1> is the name of the file.

User response

Check that the file exists and that it is in the correct format.

FPEP1006E UNABLE TO WRITE OUTPUT FILE.

Explanation

An error occurred when writing to the output file.

User response

Check the system output and correct the problem.

FPEP1007I FILE <V1>: ALLOCATION OF INTERNAL STRUCTURES FINISHED.

Explanation

The allocation of internal structures for the file finished.

<V1> is the name of the file.

User response

None.

```
FPEP1008IRECORDS IN: <V1>: RECORDS<br/>OUT: <V2> (INCL. HEADER ROW).
```

Explanation

<V1> is the number of input records processes.

<V2> is the number of records that are written to the output file.

User response

None.

```
FPEP1010I CSV CREATION FOR TYPE <V1>
HAS FINISHED.
```

Explanation

The Spreadsheet Input Data Generator finished the creation of spreadsheet data for type <V1>.

<V1> is the type of data. It is related to the Performance Database tables and parts that are delivered in the RKO2SAMP / TKO2SAMP library.

User response

None.

FPEP1011E CSV CREATION FOR TYPE <V1> FAILED.

Explanation

The Spreadsheet Input Data Generator cannot create spreadsheet data for type <V1>.

<V1> is the type of data. It is related to the Performance Database tables and parts that are delivered in the RKO2SAMP / TKO2SAMP library.

User response

Check the system output and correct the problem.

FPEP1012E INVALID INPUT RECORD IN LINE <V1> FOR TYPE <V2>.

The Spreadsheet Input Data Generator detected an invalid record. Therefore it cannot create spreadsheet data for type <V2>.

- <V1> is the line of the invalid record in the INPUT file.
- <V2> is the type of data. It is related to the Performance Database tables and parts that are delivered in the RKO2SAMP / TKO2SAMP library.

User response

Check that the INPUT file contains valid records, for example:

- If a statistics type Sxxx is selected: statistics FILE records or converted statistics SAVE-FILE records
- If an accounting type AFxx is selected: accounting FILE records
- If an accounting type ASxx is selected: converted accounting SAVE-FILE records.

FPEP1015E FILE <V1>: INVALID TOKEN <V2> ENDING AT POSITION <V3> IN LINE <V4>. TOKEN <V5> EXPECTED.

Explanation

The Spreadsheet Input Data Generator detected a syntactical error when processing input data.

- <V1> is the input file.
- <V2> is the invalid token.
- <V3> is the ending position of the invalid token.
- <V4> is the line in the input file of the invalid token.
- <V5> is the expected token.

User response

Check the input file and correct the problem.

FPEP1016E FILE <V1>: INVALID COLUMN <V2> USED IN WHEN CLAUSE.

Explanation

The Spreadsheet Input Data Generator detected an invalid column in the WHEN clause of a DB2 load statement.

- <V1> is the input file.
- <V2> is the invalid column.

User response

Check the input file and correct the problem.

FPEP1017E FILE <V1>: INVALID COLUMN <V2> USED IN A DEFAULTIF CLAUSE.

Explanation

The Spreadsheet Input Data Generator detected an invalid column in a DEFAULTIF clause of a DB2 load statement.

- <V1> is the input file.
- <V2> is the invalid column.

User response

Check the input file and correct the problem.

Explanation

The Spreadsheet Input Data Generator detected an invalid column in a NULLIF clause of a DB2 load statement.

- <V1> is the input file.
- <V2> is the invalid column.

User response

Check the input file and correct the problem.

FPEP1020E FILE <V1>: INVALID COLUMN <V2> USED IN FIELD SELECTION LIST. COLUMN NOT FOUND IN BPART.

Explanation

The Spreadsheet Input Data Generator detected an invalid column in the field selection list. This column is not specified in the metadata B-part.

- <V1> is the input file.
- <V2> is the invalid column.

User response

Check the input file. For example, make sure that the correct metadata part is used or that the correct column is specified in the field selection list.

```
FPEP1021E FILE <V1>: INVALID FIELD <V2>
USED IN FIELD SELECTION LIST.
FIELD NOT FOUND IN BPART.
```

The Spreadsheet Input Data Generator detected an invalid field in the field selection list. This field is not specified in the metadata B-part.

- <V1> is the input file.
- <V2> is the invalid field.

User response

Check the input file. For example, make sure that the correct metadata part is used or that the correct field is specified in the field selection list.

FPEP1022E FILE <V1>: INVALID COLUMN <V2> USED IN FIELD SELECTION LIST. COLUMN NOT FOUND IN LPART.

Explanation

The Spreadsheet Input Data Generator detected an invalid column in the field selection list. This column is not specified in the load statement (L-part).

- <V1> is the input file.
- <V2> is the invalid field.

User response

Check the input file and correct the problem.

FPEP1023E FILE <V1>: INVALID FORMAT <V2> USED IN FIELD SELECTION LIST.

FPEQ - Buffer Pool Analyzer messages

FPEQ7035E FILE RECORD WAS NOT WRITTEN. DDNAME = <V1>. RETURN CODE = <V2>

Explanation

An error occurred when attempting to write a record to the buffer pool File data set.

- <V1> is the ddname for the data set.
- *<V2>* is the return code from the write operation.

User response

Check the data set allocation.

FPEQ7102E INPUT DATA DOES NOT CONTAIN <V1> RECORDS

Explanation

The Spreadsheet Input Data Generator detected an invalid format function in the field selection list.

- <V1> is the input file.
- <V2> is the invalid format.

User response

Check the input file and use a valid format function. Valid format functions are MB, P2MB, HEX, or S2T.

FPEP1024E FILE <V1>: INVALID FORMAT <V2> USED IN FIELD SELECTION LIST FOR FIELD <V3>. ENTRY MUST BE BLANK FOR TYPE <AGGR>.

Explanation

The Spreadsheet Input Data Generator detected an invalid format function in the field selection list. Fields with type *AGGR* must not have a format function.

- <V1> is the name of the input file.
- <V2> is the name of the invalid format.
- <V3> is the name of the field.

User response

Check the input file and remove the format function.

Explanation

The input data set does not contain sufficient data to produce a detail buffer pool analysis report.

• *<V1>* identifies the missing data record. Possible values are:

DETAIL

OBJECT

GBP-0 TYPE

Group buffer pool attributes (IFCID 230) were not collected.

GBP-1 TYPE

Physical lock data (IFCID 251) was not collected.

GBP-2 TYPE

Group buffer pool activity information was not collected from DB2 statistics data (IFCID 2).

GBP-4 TYPE

Coupling facility cache statistics (IFCID 254) were not collected.

Start a new DB2 trace, or use the trace configuration function to produce new input data containing the correct level of detail.

Depending on the detail, as well as the IFCIDs listed previously, you should include IFCIDs 6 and 7, or IFCIDs 8, 9, and 10, or IFCID 198, or all.

FPEQ7120I UNABLE TO CORRECTLY PRINT HEADER FOR BUFFER POOL ACTIVITY REPORT

Explanation

An error occurred while attempting to print the header on a buffer pool activity report.

User response

Rerun the job. If the problem recurs, contact IBM support.

FPEQ7270E BUFFER POOL ACTIVITY EXCEPTIONAL CONDITION. INTERNAL ERROR CODE <V1>

Explanation

An internal error occurred.

• <V1> are the internal error codes.

User response

Rerun the job. If the problem recurs, contact IBM support and quote the internal error codes.

FPEQ7450S INITIALIZATION FAILED FOR BUFFER POOL ACTIVITY LIST. INSUFFICIENT STORAGE AVAILABLE

Explanation

There was insufficient storage available to continue processing.

User response

Increase the region size, and rerun the job.

FPEQ7500S MAXIMUM NUMBER OF SUPPORTED OBJECTS EXCEEDED

Explanation

FILE data at object level cannot be generated because the number of objects in the DB2 catalog is greater than the number of objects currently supported by OMEGAMON XE for DB2 PE. FILE data output at other levels (detail, buffer, or summary) is generated, when requested.

User response

Contact IBM support to request an increase to this limit.

FPEQ7502S EXCEPTION OCCURRED DURING WRITING TO WORK FILE. <V1> OF <V2> RECORDS ALREADY WRITTEN.

Explanation

Not enough data set space allocated for the amount of data to be written.

User response

Allocate more data set space. Use the actual allocation size and the values shown in the message to determine the minimum space required. Retry the operation.

FPEQ7504SINSUFFICIENT STORAGE WHILE
READING TRACE DATA. ONLY
<V1> RECORDS READ.

Explanation

Insufficient region size to store the amount of catalog data. The amount depends on the amount of trace data to be read.

User response

See the DB2 system catalog. From the catalog tables SYSIBM.SYSTABLESPACE and SYSIBM.SYSINDEXES determine the numbers of objects/rows to be read. Compare the sum of these numbers with the number of records read and increase the region size accordingly. Run the job again.

```
FPEQ7600S EXCEPTIONAL CONDITION
OCCURRED DURING BUFFER
POOL ACTIVITY PROCESSING.
MAIN STORAGE ALLOCATION
FAILED
```

Explanation

There was not enough storage available to continue buffer pool activity processing.

User response

Increase the region size, and rerun the job.

FPEQ7610S	EXCEPTIONAL CONDITION
	OCCURRED DURING BUFFER

POOL ACTIVITY PROCESSING. MAIN STORAGE RELEASE FAILED

Explanation

An error occurred attempting to free virtual storage.

FPER - SQL Activity report set messages

FPER0600S EXCEPTIONAL CONDITION OCCURRED DURING SQL ACTIVITY PROCESSING. MAIN STORAGE ALLOCATION FAILED

Explanation

There was not enough storage available to continue SQL activity processing.

User response

Increase the region size and rerun the job.

FPER3270S EXCEPTIONAL CONDITION OCCURRED DURING SQL ACTIVITY PROCESSING. INTERNAL ERROR CODE *<V1>*

Explanation

An internal error occurred.

• *<V1>* is the internal error code.

User response

If the internal error code is OVERFLOW, rerun the job and try one or more of the following actions to reduce the amount of data for an SQL Activity trace:

- Use the FROM/TO options for the GLOBAL command to specify a limited time interval.
- Rather than specifying WORKLOAD(ALL) in the TRACE subcommand, make an appropriate selection, for example, WORKLOAD(IO).
- Rather than collecting a large amount of data in one trace, specify the TRACE subcommand repeatedly (you can repeat it up to five times) to spread the information over several traces.

For all other internal error codes, rerun the job. If the problem recurs, contact IBM support and quote the internal error code.

```
FPER3280I ONE OR MORE SQLDA ENTRIES
ARE MISSING.
```

User response

Rerun the job. If the problem recurs, contact IBM support.

Explanation

An informational message as result from an SQLACTIVITY TRACE WORKLOAD(VARS) command, which requests that host variables data is to be shown in an SQL Activity trace. However, some entries in the SQL Descriptor Area (SQLDA) that are required for the execution of some SQL statements were not found.

User response

None.

FPER3281I THE MAXIMUM OF 200 SQLDA ENTRIES IS REACHED.

Explanation

An informational message as result from an SQLACTIVITY TRACE WORKLOAD(VARS) command, which requests that host variables data is to be shown in an SQL Activity trace. More than 200 entries in the SQL Descriptor Area (SQLDA) were found but only the first 200 entries are shown in the SQL Activity trace.

User response

None.

FPER3282I INTERNAL STORAGE LIMIT HAS BEEN REACHED.

Explanation

The amount of host variables data, identified by IFCID 247 records, exceeds the internal storage limit of 5 MB. Only stored data will be shown in the SQL Activity trace.

User response

Use the GLOBAL command to minimize the amount of data for the specific report.

FPES - Statistics report set messages

FPES0005W

STATISTICS RECORD WITH IFCID 0002, SEQNO = <V1> MISSING. IFCID 0001, SEQNO = <V2> IGNORED. AFFECTING FUNCTIONS: <V3>

Explanation

An IFCID 0001 record was found without a matching IFCID 0002 record, and was ignored.

- *<V1>* is the sequence number of the missing record.
- <V2> is the sequence number of the unmatched record.
- <V3> is REDUCE or TRACE/FILE.

Note that, depending on the operational situation, an additional line indicating the location, group, subsystem ID, member, date, and time may be displayed immediately following the message number.

User response

None.

FPES0010W STATISTICS RECORD WITH IFCID 0001, SEQNO = <V1> MISSING. IFCID 0002, SEQNO = <V2> IGNORED. AFFECTING FUNCTIONS: <V3>

Explanation

An IFCID 0002 record was found without a matching IFCID 0001 record, and was ignored.

- *<V1>* is the sequence number of the missing record.
- *<V2>* is the sequence number of the unmatched record.
- <V3> is REDUCE or TRACE/FILE.

Note that, depending on the operational situation, an additional line indicating the location, group, subsystem ID, member, date, and time may be displayed immediately following the message number.

User response

None.

FPES0015I A DB2 RESTART HAS BEEN DETECTED. STATISTICS COUNTERS RESET. AFFECTING FUNCTIONS: <V1>. NEW BEGIN RECORD IFCID <V2>, SEQNO = <V3>

Explanation

A DB2 restart has been detected (the sequence number of the end record pair was lower than the begin record pair). Because a statistics delta calculation would result in negative values, the current begin record pair is discarded, and processing continues.

- <V1> is REDUCE or TRACE/FILE.
- *<V2>* is the IFCID number of the record where the restart was detected.
- *<V3>* is the sequence number of the record pair that is used as the new begin records.

Note that, depending on the operational situation, an additional line indicating the location, group, subsystem ID, member, date, and time may be displayed immediately following the message number.

User response

None.

FPES0020ISTATISTICS REDUCE COMPLETE

Explanation

Statistics REDUCE processing is completed.

User response

None.

FPES0025I STATISTICS FILE COMPLETE. <V1> RECORDS WRITTEN TO DDNAME <V2>

Explanation

A STATISTICS FILE subcommand has completed its function.

- *<V1>* is the number of records written.
- <V2> is the destination ddname.

User response

None.

FPES0030I STATISTICS SAVE COMPLETE

Explanation

Statistics SAVE processing is completed.

User response

None.

FPES0035E

FILE RECORD WAS NOT WRITTEN. DDNAME = <V1>. RETURN CODE = <V2>

Explanation

An error occurred when attempting to write a record to the Statistics File data set.

- *<V1>* is the ddname for the data set.
- *<V2>* is the return code from the write operation.

User response

Check the data set allocation.

FPES0040S EXCEPTIONAL CONDITION OCCURRED DURING STATISTICS <V1> PROCESSING. MAIN STORAGE ALLOCATION FAILED

Explanation

There was not sufficient storage available for statistics processing to continue.

• *<V1>* is RECORD or REPORT.

User response

Increase the region size and rerun the job.

FPES0045S EXCEPTIONAL CONDITION OCCURRED DURING STATISTICS <V1> PROCESSING. MAIN STORAGE RELEASE FAILED

Explanation

An attempt to release storage failed.

• <V1> is RECORD or REPORT.

User response

Rerun the job. If the problem recurs, contact IBM support.

FPES0050S VSAM <V1> FUNCTION FAILED ON DDNAME <V2>. VSAM RETURN CODE <V3>. REASON CODE <V4>. SAVE RECORD WAS NOT ADDED

Explanation

An attempt to write a SAVE record failed.

- <V1> is the name of the VSAM function that failed.
- *<V2>* is the ddname for which the function failed.
- *<V3>* is the VSAM return code.
- <V4> is the VSAM reason code.

User response

See the appropriate VSAM documentation.

FPES0055S PUT FUNCTION FAILED ON DDNAME <V1> WHILE EXTERNALIZING REDUCED RECORDS

Explanation

An error occurred when writing records to the statistics REDUCE work data set.

• <V1> is the ddname.

User response

Check for system messages detailing the problem.

FPES0060W A STATISTICS <V1> DELTA CALCULATION RESULTED IN NEGATIVE VALUES. BEGIN RECORD IFC SEQNO = <V2>

Explanation

The calculation for a statistics delta record resulted in negative values. The results are ignored and processing continues.

- <V1> is REDUCE or TRACE/FILE.
- *<V2>* is the sequence number of the begin records.

User response

None.

FPES0065U EXCEPTIONAL PROCESSING CONDITION WHILE GENERATING STATISTICS LIST 1. INSUFFICIENT STORAGE AVAILABLE

Explanation

There was not enough storage available for statistics processing to continue.

User response

Increase the region size and rerun the job.

FPES0070U INITIALIZATION FAILED FOR STATISTICS LIST 1. INSUFFICIENT STORAGE AVAILABLE

Explanation

There was not enough storage available to continue the initialization for statistics list 1.

Increase the region size and rerun the job.

FPES0075U EXCEPTIONAL PROCESSING CONDITION WHILE GENERATING STATISTICS LIST 2. INSUFFICIENT STORAGE AVAILABLE

Explanation

There was not enough storage available for statistics processing to continue.

User response

Increase the region size and rerun the job.

FPES0080U

INITIALIZATION FAILED FOR STATISTICS LIST 2. INSUFFICIENT STORAGE AVAILABLE

Explanation

There was not enough storage available to continue the initialization for statistics list 2.

User response

Increase the region size and rerun the job.

FPET - Utility Activity report set messages

FPET0600S

EXCEPTIONAL CONDITION OCCURRED DURING UTILITY ACTIVITY PROCESSING. MAIN STORAGE ALLOCATION FAILED

Explanation

There was not enough storage available for utility activity processing to continue.

User response

Increase the region size and rerun the job.

FPET0610S EXCEPTIONAL CONDITION OCCURRED DURING UTILITY ACTIVITY PROCESSING. MAIN STORAGE RELEASE FAILED

Explanation

An attempt to free storage failed.

User response

Rerun the job. If the problem recurs, contact IBM support.

FPET1020I UNABLE TO CORRECTLY PRINT HEADER FOR UTILITY ACTIVITY REPORT

Explanation

An error occurred while attempting to print the header on a Utility Activity report.

User response

Rerun the job. If the problem recurs, contact IBM support.

FPET1030W THE INTERNAL LIMIT OF PHASES THAT CAN BE PROCESSED HAS BEEN EXCEEDED. PROCESSING CONTINUES WITH </1> REGISTERED PHASES WITHOUT ADDITIONAL ONES.

Explanation

Processing is limited to <*V1>* phases. New phases found after reaching this limit cannot be processed.

User response

Ensure that the input trace data does not include more than the maximum number of phases.

```
FPET1040W THE INTERNAL LIMIT OF
SUBTASKS THAT CAN BE
PROCESSED HAS BEEN
EXCEEDED. PROCESSING
CONTINUES WITH <V1>
REGISTERED SUBTASKS
WITHOUT ADDITIONAL ONES.
```

Explanation

Processing is limited to *<V1>* subtasks. New subtasks found after reaching this limit cannot be processed.

User response

Ensure that the input trace data does not include more than the maximum number of subtasks. For example,

check and adapt the PARALLEL option of the COPY or RECOVER utility when collecting DB2 trace data.

FPET3270E EXCEPTIONAL CONDITION OCCURRED DURING UTILITY ACTIVITY PROCESSING. INTERNAL ERROR CODE <V1>

Explanation

An internal error occurred.

• *<V1>* is the internal error code.

User response

Rerun the job. If the problem recurs, contact IBM support and quote the internal error code.

FPEU - Utility Services messages

FPEU0001U UNABLE TO LOAD BASE SERVICES

Explanation

An error occurred during initialization.

User response

Rerun the job. If the problem recurs, see your system programmer or contact IBM support.

FPEU0002U UNABLE TO LOAD NLS SUPPORT MODULE

Explanation

An error occurred during initialization of NLS support.

User response

Rerun the job. If the problem recurs, see your system programmer or contact IBM support.

FPEU0003S *V1>* IS AN INVALID VALUE IN THE DATEFORMAT PARAMETER

Explanation

The value supplied in the DATEFORMAT parameter is not valid.

• *<V1>* is the invalid value.

User response

The DATEFORMAT parameter must be eight characters long and contain one each of *DD*, *MM*, and *YY* for the day, month, and year, respectively. You can specify the day, month, and year in any order. A single FPET4500E

INITIALIZATION FAILED FOR UTILITY ACTIVITY LIST. INSUFFICIENT STORAGE AVAILABLE

Explanation

There was insufficient storage available to continue processing.

User response

Increase the region size and rerun the job.

character delimiter is also required in the third and sixth positions.

FPEU0004S DATEFORMAT PARAMETER VALUE </V1> HAS BEEN SPECIFIED MORE THAN ONCE

Explanation

The value for day (*DD*), month (*MM*), or year (*YY*) has been specified more than once. For example, a DATEFORMAT of *DD-DD-YY* was specified.

• *<V1>* is the duplicated DATEFORMAT parameter value.

User response

Correct the JCL and rerun the job.

FPEU0005S </V1> IS AN INVALID DELIMITER IN THE DATEFORMAT PARAMETER

Explanation

Valid delimiters are the "/", "-", or "." characters.

• *<V1>* is the invalid delimiter.

User response

Use a valid delimiter.

FPEU0006I DATEFORMAT PARAMETER OF <V1> HAS BEEN ACCEPTED

Explanation

The supplied DATEFORMAT parameter was accepted.

• *<V1>* is the accepted DATEFORMAT parameter.

None.

FPEU0007U UNABLE TO LOAD ISPF SUPPORT MODULE

Explanation

The ISPF services are required to run OMEGAMON XE for DB2 PE but the support module could not be loaded. This message should be accompanied by another message indicating the problem.

User response

See the accompanying message to correct the error.

FPEU0008U UNABLE TO USE ISPF SERVICES

Explanation

The ISPF services are required to run OMEGAMON XE for DB2 PE but could not be used. This message should be accompanied by another message indicating the problem.

User response

See the accompanying message to correct the error.

FPEU0009S PROCESSING HAS BEEN TERMINATED DUE TO PREVIOUS ERRORS

Explanation

None.

User response

Check the previous error messages, correct the input, and rerun the job.

FPEU0011U UNABLE TO INIT BASE SERVICES

Explanation

An error occurred during initialization of the base services. This message should be accompanied by another message indicating the problem.

User response

See the accompanying message to correct the error.

FPEU0015I SECOND SESSION NOT SUPPORTED

Explanation

A second session of the OMEGAMON for DB2 PE ISPF Online Monitor is started in a ISPF split screen. This second session is not supported.

User response

None.

FPEU0020E UNABLE TO ALLOCATE VIRTUAL STORAGE. GETMAIN RETURN CODE: <V1>, STORAGE REQUESTED: <V2>, SUBPOOL: <V3>, LOCATION: <V4>

Explanation

An error occurred attempting to allocate virtual storage.

- <V1> is the GETMAIN return code.
- <*V2>* is the STORAGE length.
- <V3> is the SUBPOOL.
- <*V*4> is the location.

User response

Rerun the job. If the problem recurs, contact IBM support.

FPEU0021W UNABLE TO FREE VIRTUAL STORAGE. FREEMAIN RETURN CODE: <V1>, STORAGE ADDRESS: <V2>, STORAGE LENGTH: <V3>, SUBPOOL: <V4>

Explanation

An error occurred attempting to free virtual storage.

- *<V1>* is the FREEMAIN return code.
- <*V2>* is the STORAGE address.
- <V3> is the STORAGE length.
- <V4> is the SUBPOOL.

User response

Rerun the job. If the problem recurs, contact IBM support.

FPEU0022W UNABLE TO RELEASE VIRTUAL STORAGE FROM SUBPOOL <V2>. FREEMAIN RETURN CODE: <V1>

Explanation

An error occurred attempting to release virtual storage.

- <V1> is the FREEMAIN return code.
- <V2> is the SUBPOOL.

Rerun the job. If the problem recurs, contact IBM support.

FPEU0025E AN ERROR OCCURRED DURING DYNALLOC. DYNALLOC RETURN CODE: <V1>, ERROR REASON CODE: <V2>, INFORMATION REASON CODE: <V3>

Explanation

An error occurred during dynamic allocation.

- <V1> is the DYNALLOC return code.
- <V2> is the error reason code.
- *<V3>* is the information reason code.

User response

See *MVS Messages and Codes* (or the corresponding manual of the MVS version you have installed) for an explanation of the return code and reason codes. If the problem recurs, contact IBM support.

FPEU0027E UNABLE TO LINK TO MODULE <V1>. ABEND CODE <V2>

Explanation

A link could not be made to the load module required for OMEGAMON XE for DB2 PE.

- *<V1>* is the name of the module.
- <*V*2> is the abend code returned from the system.

User response

See MVS Messages and Codes.

FPEU0028EUNABLE TO LOAD MODULE ABEND CODE

Explanation

A load module required to run OMEGAMON XE for DB2 PE could not be loaded into virtual storage.

- <V1> is the name of the load module.
- <*V*2> is the abend code returned from the system.

User response

See *MVS Messages and Codes* for an explanation of the system abend code.

FPEU0029W UNABLE TO DELETE MODULE <V1>. RETURN CODE <V2>

Explanation

A load module previously loaded by OMEGAMON XE for DB2 PE could not be deleted from virtual storage.

- *<V1>* is the load module not dropped.
- *<V2>* is the return code from SVC 9.

User response

Contact IBM support.

FPEU0040W VSAM FILE <V1> WAS OPENED SUCCESSFULLY BUT A WARNING WAS ISSUED. VSAM RETURN CODE: <V2>, VSAM REASON CODE <V3>

Explanation

None.

- <V1> is the name of the VSAM file.
- <V2> is the VSAM return code.
- <V3> is the VSAM reason code.

User response

See the appropriate VSAM documentation.

FPEU0041E	VSAM FILE <v1> COULD NOT BE</v1>
	OPENED. VSAM RETURN CODE:
	<v2>, VSAM REASON CODE: <v3></v3></v2>

Explanation

None.

- <V1> is the name of the VSAM file.
- <V2> is the VSAM return code.
- <V3> is the VSAM reason code.

User response

See the appropriate VSAM documentation.

FPEU0042E FILE <V1> COULD NOT BE OPENED. SYSTEM ABEND CODE: <V2>

Explanation

None.

- <V1> is the file name
- <V2> is the system abend code

See the operating system documentation for an explanation of the system abend. If the problem recurs, contact IBM support.

FPEU0043E FILE <V1> WAS NOT OPENED. IT HAS AN INCORRECT RECORD FORMAT

Explanation

None.

• <V1> is the file name.

User response

Allocate the file with the correct record format. See the *Report Command Reference* for more information. The record formats are described in "The Performance Expert command Stream", section "DD Statements".

FPEU0044E FILE <V1> WAS NOT OPENED. IT HAS AN INCORRECT RECORD LENGTH

Explanation

None.

• <V1> is the file name.

User response

Allocate the file with the correct record length. See the *Report Command Reference* for more information.

FPEU0045E UNABLE TO READ FROM FILE <V1>. SYSTEM ABEND CODE: <V2>

Explanation

An error occurred while reading from a file.

- <V1> is the file name.
- *<V2>* is the system abend code.

User response

See *MVS Messages and Codes* for an explanation of the system abend code. If the problem recurs, contact IBM support.

FPEU0046E UNABLE TO READ FROM FILE <V1>. SYSTEM MESSAGE BUFFER: <V2>

Explanation

An error occurred while reading from a file.

- *<V1>* is the file name.
- *<V2>* is the system message buffer.

User response

See the SYNADAF macro in *DSFSMS/MVS Macro Instruction for Data Set* for the system message buffer code.

FPEU0047EUNABLE TO WRITE TO FILE SYSTEM ABEND CODE:

Explanation

An error occurred while writing to a file.

- *<V1>* is the file name.
- <*V*2> is the system abend code.

User response

See *MVS Messages and Codes* for an explanation of the system abend code. If the problem recurs, contact IBM support.

FPEU0048EUNABLE TO WRITE TO FILE SYSTEM MESSAGE BUFFER:

Explanation

An error occurred while writing to a file.

- <V1> is the file name.
- <*V*2> is the system message buffer.

User response

See the SYNADAF macro in *DSFSMS/MVS Macro Instruction for Data Set* for the system message buffer code.

FPEU0049E VSAM FILE <V1> COULD NOT BE CLOSED. VSAM REASON CODE: <V2>

Explanation

An error occurred closing the VSAM file.

- *<V1>* is the VSAM file.
- <V2> is the VSAM reason code.

User response

See the appropriate VSAM documentation.

FPEU0050E	FILE <v1> COULD NOT BE</v1>
	CLOSED. SYSTEM ABEND CODE:
	<v2></v2>

An error occurred closing a file.

- <V1> is the file name.
- *<V2>* is the system abend code.

User response

See *MVS Messages and Codes* for an explanation of the system abend code. If the problem recurs, contact IBM support.

FPEU0051E FILE <V1> COULD NOT BE CLOSED. SYSTEM MESSAGE BUFFER: <V2>

Explanation

An error occurred closing a file.

- <V1> is the file name.
- *<V2>* is the system message buffer.

User response

See the SYNADAF macro in *DSFSMS/MVS Macro Instruction for Data Set* for the system message buffer code.

FPEU0052E UNABLE TO EXTRACT DIRECTORY INFORMATION FOR MEMBER <V1> IN FILE <V2>. RETURN CODE <V3>, REASON CODE <V4>

Explanation

None.

- *<V1>* is the member name.
- <*V*2> is the file name.
- *<V3>* is the return code.
- <V4> is the reason code.

User response

See the BLDL macro in *DSFSMS/MVS Macro Instruction for Data Set* for the system message buffer code.

FPEU0053EUNABLE TO FIND MEMBER <V1>
IN FILE <V2>. RETURN CODE
<V3>, REASON CODE <V4>

Explanation

None.

- *<V1>* is the member name.
- <V2> is the file name.
- <*V*3> is the return code.

• *<V4>* is the reason code.

User response

See the FIND macro in *DSFSMS/MVS Macro Instruction for Data Set* for the system message buffer code.

FPEU0060ECODEPAGE TRANSLATION FAILEDWITH RETURN CODE W1>,REASON CODE K2>.

Explanation

The codepage translation failed. The z/OS Support for Unicode has returned the specified values. $\langle V1 \rangle$ is the return code from z/OS Support for Unicode, $\langle V2 \rangle$ is the reason code from z/OS Support for Unicode.

DB2 trace records might contain strings in Unicode (UTF-8) format. OMEGAMON XE for DB2 PE uses the z/OS Support for Unicode to convert these strings to other CCSIDs for output to reports. This requires that the z/OS Support is set up correctly on the system where OMEGAMON XE for DB2 PE is executed. On a system where DB2 is installed this will be the case automatically because DB2 also requires this support.

User response

Check that the z/OS Support for Unicode is installed correctly and provides conversions from CCSID 1208 to the destination EBCDIC CCSID 500. Check the system log for additional messages.

```
FPEU0100S INFORMATION FOR PROBLEM
ANALYSIS BY SUPPORT:
REFERENCE IS MODULE <V1>,
CODE=<V2>
```

Explanation

This message does not necessarily indicate an error condition. It is used to assist internal analysis of problems if reported to IBM.

User response

Look at the messages immediately preceding and following this message. Contact IBM support if one of these messages indicates an problem that cannot be solved.

FPEU0101S INTERNAL ERROR IN MODULE <V1>, CODE=<V2>, DIAGNOSTIC DATA=<V3>

Explanation

An internal error occurred because a task that is normally started by the data collector for the OMEGAMON XE for DB2 PE Client was started manually. Data collector started tasks are started by OMEGAMON XE for DB2 PE when needed, and must not be started manually.

- <V1> is the module name.
- *<V2>* is the error code.
- *<V3>* is the diagnostic data.

User response

If the problem recurs, contact IBM support.

FPEU0200S DB2 CAF SUPPORT CANNOT BE LOADED. DB2 LOAD LIBRARY MAY NOT BE SPECIFIED IN STEPLIB

Explanation

OMEGAMON XE for DB2 PE could not load the Call Attach Facility (CAF) support modules. One possible reason is that the DB2 load library is missing in the STEPLIB DD statement.

User response

Determine why OMEGAMON XE for DB2 PE cannot load the required modules. Resubmit the job.

FPEU0201S CALL ATTACH FUNCTION <V1> FAILED. RETURN CODE <V2>, REASON CODE <V3>

Explanation

A problem was encountered while establishing a connection to DB2.

- <V1> is the Call Attach Facility (CAF) function.
- *<V2>* is the return code.
- <V3> is the reason code.

User response

See *DB2 Messages and Codes* (or the corresponding manual of the DB2 version you have installed) for an explanation of the return and reason codes.

FPEV - Data Server messages

FPEV0000I DATA SERVER INITIALIZATION BEGINS - <V1> User response None. Explanation FPEV0001S MVS MUST BE ESA 3.1.3 OR LATER None. Explanation Explanation None. Explanation None. None. Explanation None.

FPEU0202S UNICODE CONVERSION SUPPORT CANNOT BE LOADED. Z/OS SUPPORT FOR UNICODE MAY NOT BE INSTALLED CORRECTLY.

Explanation

The z/OS Support for Unicode could not be loaded to perform a required codepage translation. Program execution is terminated.

DB2 trace records might contain strings in Unicode (UTF-8) format. OMEGAMON XE for DB2 PE uses the z/OS Support for Unicode to convert these strings to other CCSIDs for output to reports. This requires that the z/OS Support is set up correctly on the system where OMEGAMON XE for DB2 PE is executed. On a system where DB2 is installed this will be the case automatically because DB2 also requires this support.

User response

Check that the z/OS Support for Unicode is installed correctly and provides conversions from CCSID 1208 to the destination EBCDIC CCSID. Check the system log for additional messages.

FPEU0400W MONITORING OF ACCELERATOR VERSION 4 IS NOT FULLY SUPPORTED. REPORTS DO NOT SHOW ALL ACCELERATOR-RELATED COUNTERS.

Explanation

This version of OMEGAMON for Db2 PE does not support DB2 accelerator trace data version 4. Therefore the accelerator information in batch reports, statistics, and record trace does not inlcude all performance-related fields.

User response

To receive complete information about accelerator monitoring, install the latest version of OMEGAMON for Db2 PE.

Install the correct release of MVS.

FPEV0002S </1> INTERNAL ERROR. NUMBER </2>, CODE </2>

Explanation

An internal error occurred.

- <V1> is the DB2 subsystem ID.
- <*V*2> is the internal error number.
- <V3> is the internal error code.

User response

Stop and restart the Data Server using the MODIFY command. If the problem recurs, contact IBM support.

FPEV0003S	<v1> GETMAIN <v2> FAILED.</v2></v1>
	SIZE < <i>V3></i> , RC < <i>V4></i>

Explanation

There is insufficient storage.

- *<V1>* is the DB2 subsystem ID.
- *<V2>* is an internal code that identifies the GETMAIN.
- <*V*3> is the size.
- *<V4>* is the return code.

User response

Increase the OMEGAMON Collector started task region size and restart the OMEGAMON Collector.

FPEV0004S <V1> ATTACH FAILED FOR MODULE <V2>

Explanation

None.

- <V1> is the DB2 subsystem ID.
- *<V2>* is the module name.

User response

Ensure that the module is present in the Performance Expert load library or in the LPA.

FPEV0005S </V1> ISPF OLM SUBSYSTEM INITIALIZATION FAILED

Explanation

Cross-memory initialization failed.

• <V1> is the DB2 subsystem ID.

User response

Check the log for preceding messages or abend codes. If the problem cannot be corrected and recurs, contact IBM support.

FPEV0006I <V1> DATA SERVER INITIALIZATION COMPLETE

Explanation

None.

• *<V1>* is the DB2 subsystem ID.

User response

None.

FPEV0007I DATA SERVER ENDED

Explanation

None.

User response

None.

Explanation

Load for the specified module failed.

- <V1> is the DB2 subsystem ID.
- *<V2>* is the module name.

User response

Ensure that the module is present in the Performance Expert load library or can be located in the normal search sequence.

FPEV0011I	DATA SERVER IS STOPPING
Explanation	
None.	
User response	
None.	
FPEV0013I	<v1> TASK <v2> BEING REATTACHED</v2></v1>

Explanation

Task may have terminated and is being reattached.

• <V1> is the DB2 subsystem ID.

• *<V2>* is the name of the task.

User response

None.

FPEV0014E </1> HISTORY TASK COULD NOT BE REINITIALIZED RC </2>

Explanation

History reinitialization failed.

- <V1> is the DB2 subsystem ID.
- *<V2>* is the return code.

User response

Check the log for preceding messages or abend codes. If the problem cannot be corrected and recurs, contact IBM support.

FPEV0015W </V1> SERVER INSTANCE ALREADY STARTED FOR THIS DB2 SUBSYSTEM

Explanation

None.

• <V1> is the DB2 subsystem ID.

User response

None.

FPEV0016E <V1> TOKEN <V2> IS NOT RECOGNIZED

Explanation

The token or keyword is not valid for the Data Server parameter.

- <V1> is the DB2 subsystem ID.
- <V2> is the token.

User response

Correct the input.

FPEV0017E

<V1> VALUE <V2> LESS THAN MINIMUM OF <V3> FOR KEYWORD <V4>

Explanation

None.

- <V1> is the DB2 subsystem ID.
- *<V2>* is the value entered.
- *<V3>* is the minimum value.

• <V4> is the keyword.

User response

Correct the input.

FPEV0018E <V1> VALUE <V2> EXCEEDS MAXIMUM OF <V3> FOR KEYWORD <V4>

Explanation

None.

- <*V1>* is the DB2 subsystem ID.
- *<V2>* is the value entered.
- *<V3>* is the maximum value.
- <*V*4> is the keyword.

User response

Correct the input.

FPEV0019E <V1> <V2> FOUND, BUT <V3> EXPECTED FOR KEYWORD <V4>

Explanation

An invalid parameter was entered for the specified keyword.

- <V1> is the DB2 subsystem ID.
- *<V2>* is the parameter entered by the user.
- *<V3>* is the expected parameter.
- *<V4>* is the keyword.

User response

Correct the input.

FPEV0020E <V1> <V2> IS INVALID FOR KEYWORD <V3>

Explanation

An invalid parameter was entered for the specified keyword.

- <V1> is the DB2 subsystem ID.
- *<V2>* is the parameter entered by the user.
- *<V3>* is the keyword.

User response

Correct the input.

FPEV0021S <V1> END OF LINE FOUND BEFORE END OF <V2> PARAMETER

The command in one of the RKD2PAR data set members is incomplete.

- *<V1>* is the DB2 subsystem ID.
- <V2> is the parameter or keyword.

User response

Correct the input.

FPEV0022E </V1> NUMERIC VALUE EXPECTED. </V2> FOUND FOR KEYWORD </V3>

Explanation

An invalid parameter was entered for the specified keyword.

- <V1> is the DB2 subsystem ID.
- *<V2>* is the parameter that was entered by the user.
- <*V*3> is the keyword.

User response

Correct the input.

FPEV0024E

<V1> TASK <V2> IS NOT BEING REATTACHED DUE TO REPEATED ERRORS

Explanation

Repeated abends occurred.

- <V1> is the DB2 subsystem ID.
- <V2> is the task.

User response

It may be necessary to stop and restart the Data Server using the MODIFY command. Check the log for preceding messages or abend codes. If the problem cannot be corrected and recurs, contact IBM support.

FPEV0025E<V1> <V2> IS TOO LONG FOR
KEYWORD <V3>

Explanation

None.

- <V1> is the DB2 subsystem ID.
- *<V2>* is the parameter entered by the user.
- *<V3>* is the keyword.

User response

Correct the input.

FPEV0027E<V1> TASK <V2> TERMINATEDWITH ERROR CODE <V3>

Explanation

None.

- <V1> is the DB2 subsystem ID.
- <V2> is the task.
- <V3> is the error code.

User response

The Data Server reattaches the task unless it has previously terminated within the last minute. Check the log for preceding messages or abend codes. If the problem cannot be corrected and recurs, contact IBM support.

FPEV0028E<V1> TASK <V2> TERMINATED.
CODE <V3>

Explanation

The task terminated.

- <V1> is the DB2 subsystem ID.
- *<V2>* is the task.
- <V3> is the abend code.

User response

The Data Server reattaches the task unless it has previously terminated within the last minute. Check the log for preceding messages or abend codes. If the problem cannot be corrected and recurs, contact IBM support.

FPEV0029I COMMANDOUTPUT BEGINS

Explanation

Issued in response to a DISPLAY command.

• <V1> is the DB2 subsystem ID.

User response

None.

FPEV0030I </1> CURRENT USERS

Explanation

This message is issued in response to a DISPLAY command.

• <V1> is the DB2 subsystem ID.

None.

FPEV0031I </1>

Explanation

This message is issued in response to a DISPLAY command.

- *<V1>* is the DB2 subsystem ID.
- <V2> is the user ID.
- <V3> is the status.

User response

None.

<V1> CURRENT DB2 INDEPENDENT PARAMETERS

Explanation

FPEV0032I

This message is issued in response to a DISPLAY command.

• <V1> is the DB2 subsystem ID.

User response

None.

FPEV0033I </1>

Explanation

This message is issued in response to a DISPLAY command.

- <V1> is the DB2 subsystem ID.
- <V2> is the SSID.

User response

None.

FPEV0034I <V1> PLAN NAME=<V2>

Explanation

This message is issued in response to a DISPLAY command.

- <V1> is the DB2 subsystem ID.
- <V2> is the plan name.

User response

None.

FPEV0035I </1>

Explanation

- <V1> is the DB2 subsystem ID.
- *<V2>* is:

YES

Authorization checks are done by a userprovided exit based on the DB2 sample authexit.

NO

Authorization checks are done by the authorization exit provided by Performance Expert.

User response

None.

```
FPEV0040I DATA SERVER USERID <V1>,
GROUP ID <V2>
```

Explanation

This message is issued at startup to verify the user ID and group ID.

- *<V1>* is the user ID from where the Data Server has been started.
- <*V2*> is the group ID that the Data Server has been started under.

User response

None.

FPEV0041S </P>

Explanation

This message is issued during Data Server startup if the Data Server does not have the required monitor privilege.

• *<V1>* is the DB2 subsystem ID.

User response

Ensure that the Data Server user ID is granted the required privilege.

FPEV0042S </1> DATA SERVER MUST BE RUN OUT OF AN AUTHORIZED LIBRARY

Explanation

None.

• <V1> is the DB2 subsystem ID.

Authorize library as specified in the installation process and restart the Data Server.

FPEV0043I <V1> HISTORY=<V2>

Explanation

This message is issued in response to a DISPLAY command.

- <V1> is the Db2 subsystem ID.
- <V2> is:

YES

History data is being collected.

NO

History data is not being collected. If HISTORY=NO you can disregard message FPEV0505W for the same Db2 subsystem if it appears in the job log.

User response

None.

FPEV0045I </V1> - STATISTICS IS BEING COLLECTED, INTERVAL=<V2> SECONDS

Explanation

This message is issued in response to a DISPLAY command or during the Data Server startup.

- <V1> is the DB2 subsystem ID.
- *<V2>* is the interval in which this data is gathered by the Data Server.

User response

None.

FPEV0047I </12> - SYSTEM PARAMETERS ARE BEING COLLECTED, INTERVAL=</12> SECONDS

Explanation

This message is issued in response to a DISPLAY command or during the Data Server startup.

- <V1> is the DB2 subsystem ID.
- *<V2>* is the interval in which this data is gathered by the Data Server.

User response

None.

FPEV0049I

<V1> - THREAD SQL TEXT IS BEING COLLECTED, INTERVAL=<V2> SECONDS

Explanation

This message is issued in response to a DISPLAY command or during the Data Server startup.

- <V1> is the DB2 subsystem ID.
- *<V2>* is the interval in which this data is gathered by the Data Server.

User response

None.

FPEV0051I <V1> - THREAD DETAIL IS BEING COLLECTED, INTERVAL=<V2> SECONDS

Explanation

This message is issued in response to a DISPLAY command or during the Data Server startup.

- <V1> is the DB2 subsystem ID.
- *<V2>* is the interval in which this data is gathered by the Data Server.

User response

None.

```
FPEV0052I </V1> - THREAD LOCKING IS
BEING COLLECTED,
INTERVAL=<V2> SECONDS
```

Explanation

This message is issued in response to a DISPLAY command or during the Data Server startup.

- <V1> is the DB2 subsystem ID.
- *<V2>* is the interval in which this data is gathered by the Data Server.

User response

None.

FPEV0053I
V1> - THERE ARE </L>
V2> HISTORY
QUALIFICATIONS ACTIVE.
PRIMAUTH PLANNAME
CONNECTION ID CORRELATION
NAME

Explanation

This message is issued in response to a DISPLAY command.

- <V1> is the DB2 subsystem ID.
- *<V2>* is the number of active history qualifications.

None.

FPEV0054I <*V1> <V2> <V3> <V4> <V5>*

Explanation

This message is issued in response to a DISPLAY command.

- <V1> is the DB2 subsystem ID.
- <V2> is the plan name.
- *<V3>* is the primary authorization ID.
- <V4> is the connection ID.
- *<V5>* is the correlation ID.

User response

None.

FPEV0056I </V1> - SHDATASETSIZE=<V2> MEGABYTES

Explanation

This message is issued in response to a DISPLAY command.

- *<V1>* is the DB2 subsystem ID.
- *<V2>* is the number of pages.

User response

None.

FPEV0057I </V1> DISPLAY COMMAND OUTPUT ENDS

Explanation

This message is issued in response to a DISPLAY command.

• *<V1>* is the DB2 subsystem ID.

User response

None.

FPEV0058I </1> NO CURRENT USERS

Explanation

This message is issued in response to a DISPLAY command.

• *<V1>* is the DB2 subsystem ID.

User response

None.

FPEV0059E </V1> DB2 INTERFACE TASK DID NOT RESPOND TO TERMINATION REQUEST

Explanation

When the Data Server is stopped, the connection between DB2 and the Data Server does not terminate correctly.

• <V1> is the DB2 subsystem ID.

User response

None.

FPEV0060E </V1> USER MANAGER TASK DID NOT RESPOND TO TERMINATION REQUEST

Explanation

When the Data Server is stopped, the connection between the user manager and the Data Server does not terminate correctly.

• *<V1>* is the DB2 subsystem ID.

User response

None.

FPEV0062E </V1> HISTORY MANAGER TASK DID NOT RESPOND TO TERMINATION REQUEST

Explanation

When the Data Server is stopped, the connection between the history manager and the Data Server does not terminate correctly.

• <V1> is the DB2 subsystem ID.

User response

None.

FPEV0063S <V1> DB2 INTERFACE INITIALIZATION DID NOT COMPLETE WITHIN <V2> SECONDS OF SERVER INSTANCE STARTUP

Explanation

None.

• *<V1>* is the DB2 subsystem ID.

• <V2> is the number of seconds.

User response

The Data Server thread may be queued at thread creation. Restart the Data Server. Check the log for preceding messages or abend codes. If the problem cannot be corrected and recurs, contact IBM support.

FPEV0064I <V1> CAF ERROR WHEN DB2 INTERFACE ATTEMPTED TO CONNECT TO DB2 CAF. RC <V2>, REASON <V3>

Explanation

None.

- <V1> is the DB2 subsystem ID.
- <V2> is the Call Attach Facility (CAF) return code.
- *<V3>* is the CAF reason code.

User response

See *DB2 Messages and Codes* (or the corresponding manual of the DB2 version you have installed) for an explanation of the return and reason codes.

FPEV0065S <V1> LX RESERVE FAILED. RC <V2>

Explanation

An error occurred when attempting to reserve a linking index. The Data Server terminates.

- <V1> is the DB2 subsystem ID.
- *<V2>* is the return code.

User response

Check the log for preceding messages or abend codes and restart the Data Server. If the problem cannot be corrected and recurs, contact IBM support.

FPEV0066I<V1> - <V2> EXCEPTION EVENTS

Explanation

Issued in response to a DISPLAY command.

- *<V1>* is the DB2 subsystem ID.
- *<V2>* is the exception event type, as follows:

AUTHFAIL

Collecting events with:

START TRACE(STAT) CLASS(4) DEST(OPx)

CF REBUILD

Collecting coupling facility events with:

START TRACE(STAT) CLASS(4) DEST(0Px)

DDF

Collecting events with:

START TRACE(PERM) CLASS(1) DEST(OPx)

DEADLOCK

Collecting deadlocks events with:

START TRACE(PERM) CLASS(6) DEST(OPx)
IFCID(196)

DSEXTENT

Collecting dataset extent events with:

START TRACE(STAT) CLASS(3) DEST(0Px)

EDMPOOL

Collecting events with:

START TRACE(AUDIT) CLASS(1) DEST(OPx)

GLBLTRACE

Collecting global trace events with:

START TRACE(PERFM) CLASS(30) DEST(OPx)
IFCID(90)

LOGSPACE

Collecting log space shortage events with:

START TRACE(STAT) CLASS(3) DEST(OPx)

TIMEOUT

Collecting events with:

```
START TRACE(PERM) CLASS(6) DEST(0Px)
IFCID(172)
```

URPROBLEM

Collecting unit of recovery problem events with:

START TRACE(STAT) CLASS(3) DEST(OPx)

User response

None.

FPEV0067I <V1> DB2COMMAND='<V2>'

Explanation

The DB2 command issued on a locally connected subsystem has failed.

- *<V1>* is the DB2 subsystem ID.
- <*V*2> is the DB2 command.
- <V3> is the IFI return code.
- <V4> is the IFI reason code.

For a more detailed description of the problem, see the *DB2 9 Administration Guide*.

FPEV0068I <*V1> <V2>*

Explanation

Informational message.

- <V1> is the DB2 subsystem ID.
- <*V2>* is the resulting output upon issuing a DB2 command.

User response

None.

FPEV0069I </1>

<V1> IFI ERROR WHEN ISSUING

DB2COMMAND '<V2>'. IFI RC

<V3>, REASON

Explanation

None.

- <V1> is the DB2 subsystem ID.
- *<V2>* is the IFI return code.
- <V3> is the IFI reason code.

User response

See *DB2 Messages and Codes* (or the corresponding manual of the DB2 version you have installed) for an explanation of the return and reason codes.

FPEV0070S <V1> DB2 SUBSYSTEM ID NOT SPECIFIED

Explanation

None.

• <V1> is the DB2 subsystem ID.

User response

Specify a DB2 subsystem and restart the Data Server.

FPEV0071I <V1> COMMAND: <V2>

Explanation

This is the command text processed by the Data Server.

- <V1> is the DB2 subsystem ID.
- <*V*2> is the command entered.

User response

None.

FPEV0072W <V1> THIS PARAMETER CANNOT BE CHANGED FROM THE CONSOLE

Explanation

None.

• <V1> is the DB2 subsystem ID.

User response

None.

FPEV0076W <V1> DB2 INTERFACE IFI READS DID NOT COMPLETE WITHIN <V2> SECONDS

Explanation

None. The Data Server will attempt the READS operation again.

- <V1> is the DB2 subsystem ID.
- <V2> is the number of seconds.

User response

None.

FPEV0080I <V1> DB2 SUBSYSTEM <V2> STOPPED <V3>

Explanation

None.

- *<V1>* is the name of the master controller inside the OMEGAMON Collector (MSTR).
- <V2> is the DB2 subsystem ID.
- <V3> is the reason for the DB2 subsystem to stop:

QUIESCE

Normal stop of the DB2 subsystem. Current threads can run to completion, and new threads can be allocated to an application that is running.

FORCE

Normal stop of the DB2 subsystem. No new threads are allocated, and work on existing threads is rolled back.

ABTERM

Abnormal stop of the DB2 subsystem.

User response

None.

FPEV0081I <V1> DB2 SUBSYSTEM <V2> STARTED

None.

- *<V1>* is the name of the master controller inside the OMEGAMON Collector (MSTR).
- *<V2>* is the DB2 subsystem ID.

User response

None.

FPEV0093I	<v1> DATA SERVER INTERNAL</v1>
	TRACE STATUS:

Explanation

This message is displayed in response to a DISPLAY command.

• <V1> is the DB2 subsystem ID.

User response

None.

FPEV0098I <V1> - DATA SERVER TRACE=<V2>

Explanation

This message is displayed in response to a DISPLAY command.

- <V1> is the DB2 subsystem ID.
- <*V*2> is:

ON

The Data Server trace is active.

OFF

The Data Server trace is not active.

User response

None.

FPEV0099I </1> V1> DATA MANAGER TASK DID NOT RESPOND TO TERMINATION REQUEST

Explanation

When the Data Server was stopped, the Data Server task did not end correctly.

• *<V1>* is the DB2 subsystem ID.

User response

None.

FPEV0100I THIS FIELD WAS FOUND IN EXCEPTION: </1>

Explanation

This message is displayed by the user exit routine FPEMUPXT.

For an exception, the message is:

FPEV0100I <V1> EVENT EXCEPTION REPORTED <V2>

- <V1> is the DB2 subsystem ID.
- *<V2>* can be one of the following:
 - DEADLOCK EVENT
 - TIMEOUT
 - EDM POOL FULL
 - AUTHORIZATION FAILURE
 - THREAD COMMIT INDOUBT
 - CF START OF A REBUILD
 - CF END OF A REBUILD
 - GLOBAL TRACE STARTED
 - DATA SET EXTENSION
 - UNIT OF RECOVERY PROBLEM
 - LOG SPACE SHORTAGE

For a periodic exception, the message can look like this:

FPEV0100I <V1> FIELD FOUND IN EXCEPTION BY DB2 PERFORMANCE MONITOR <V2>,<V3> <V4>,<V5>,<V6>,<V7>,<V1>,<V8> <V9>,<V10>,<V11>,<V12>,<V13>,<V14>

- *<V1>* is the Performance Expert subsystem ID.
- *<V2>* is the field name qualifier used in the Exception Threshold data set (8 characters).
- *<V3>* is the field description (40 characters).
- <*V*4> is the event: ACCT = Accounting, STAT = Statistics, THRD = Thread.
- <*V*5> is the primary authorization ID (8 characters).
- *<V6>* is the plan name (8 characters).
- *<V7>* is the connection ID (8 characters).
- <V1> is the DB2 subsystem ID (8 characters).
- <*V8>* is the DB2 timestamp: yyyy-mm-ddhh.mm.ss.mmmmmm (26 characters).
- <V9> is the exception level: P = Problem, W = Warning.
- <V10> is the exception value (12 characters).
- <V11> is the operator: > or <.
- <*V12>* is the threshold value (12 characters).

The following two fields are displayed only if the exception is related to a thread:

- <V13> is the LUWID (8 characters network ID-8 characters LU name-12 characters Instance number).
- <V14> is the DB2 token.

If the IBM-supplied user exit routine FPEMUPXT was modified in your installation, this message may be different or missing.

User response

None.

FPEV0102W <V1> PURGE COMMAND ALLOWS SPECIFICATION OF ONE "USER-ID/GROUP-ID" ONLY. ANY ADDITIONAL SPECIFICATION OF "USER-ID/GROUP-ID" IS IGNORED

Explanation

This message is displayed in response to a PURGE command that has failed. The operator has tried to specify more than one USER-ID/GROUP-ID to be purged, but only one is allowed.

• *<V1>* is the DB2 subsystem ID.

User response

Specify only one USER-ID/GROUP-ID.

FPEV0103E </V1> GLOBAL SERVICES MAIN TASK DID NOT RESPOND TO TERMINATION REQUEST

Explanation

When the Data Server was stopped, the global services main task did not end correctly.

• *<V1>* is the DB2 subsystem ID.

User response

None.

FPEV0104E </V1> USSO MAIN TASK DID NOT RESPOND TO TERMINATION REQUEST

Explanation

When the Data Server was stopped, the USSO main task did not end correctly.

• *<V1>* is the DB2 subsystem ID.

User response

None.

FPEV0105E </V1> UASO MAIN TASK DID NOT RESPOND TO TERMINATION REQUEST

Explanation

When the Data Server was stopped, the UASO main task did not end correctly.

• <V1> is the DB2 subsystem ID.

User response

None.

FPEV0106I <V1> CCP=<V2>

Explanation

This message is displayed in response to a DISPLAY command.

- *<V1>* is the DB2 subsystem ID.
- *<V2>* is:
- YES

CCP (collect CPU parallelism) is active.

NO

CCP (collect CPU parallelism) is not active.

User response

None.

FPEV0107I </1> - CCPDSS=</2>

Explanation

This message is displayed in response to a DISPLAY command.

- <V1> is the DB2 subsystem ID.
- <V2> is the CCP (collect CPU parallelism) data space size in page units.

User response

None.

FPEV0108E <V1> DB2COMMAND=('<V2>', '<V3>') COULD NOT BE EXECUTED ON SPECIFIED DB2 MEMBER

Explanation

This message is issued during the Data Server startup if $\langle V1 \rangle$ is not a data sharing group member. Therefore, the command cannot be executed on DB2 member $\langle V3 \rangle$.

<V1> is the DB2 subsystem ID.

- *<V2>* is the DB2 command specified when the Data Server was started.
- *<V3>* is the DB2 member on which the command should have been executed.

Remove the command from the Data Server startup file, or remove the DB2 member $\langle V3 \rangle$ if the command should be executed on a local DB2 subsystem.

FPEV0109I </V1> IFI ERROR WHEN ISSUING DB2COMMAND '<V2>' ON MEMBER <V3>. IFI RC <V4>, REASON <V5>

Explanation

The DB2 command issued on member <V3> has failed.

- <V1> is the DB2 subsystem ID.
- <V2> is the DB2 command.
- *<V3>* is the DB2 member in the data sharing group for which the command was executed.
- *<V4>* is the IFI return code.
- *<V5>* is the IFI reason code.

User response

For a more detailed description of the problem, see the *DB2 9 Administration Guide*.

FPEV0110I </V1> DATASHARINGGROUP=<V2>

Explanation

This message is issued in response to a DISPLAY command or during the Data Server startup.

- <V1> is the DB2 subsystem ID.
- <V2> is:

YES

The data sharing group is monitored if the subsystem referenced by $\langle V1 \rangle$ is connected to a data sharing group.

NO

Only the DB2 subsystem *<V1>* is monitored, even if connected to a data sharing group.

User response

None.

FPEV0111I

<V1>

DB2COMMAND=('<*V*2>','<*V*3>')

Explanation

This message is issued in response to a DISPLAY command or during the Data Server startup.

- <V1> is the DB2 subsystem ID.
- *<V2>* is the DB2 command specified when the Data Server was started.
- *<V3>* is the DB2 member in the data sharing group for which the command was executed (optional).

User response

None.

FPEV0112I	<v1> USEUSERAUTHEXIT=<v2></v2></v1>
-----------	-------------------------------------

Explanation

- <V1> is the DB2 subsystem ID.
- <V2> is:
- YES

A user-provided exit is used to restrict the user's authority to specific areas, for example, statistics data only or thread data only.

NO

The DB2 security scheme is used to restrict the user's authority.

User response

None.

FPEV0113S	<v1> SERVER INSTANCE IS NOT</v1>
	AUTHORIZED TO USE THE
	SPECIFIED PLAN <v2> OR PLAN</v2>
	DOES NOT EXIST

Explanation

This message is issued during the Data Server startup if the data collector cannot access the required DB2 plan. It is the result of the following DB2 reason codes:

00F30034

DB2 plan authorization failure or plan is not available

00F30040

Resource is not available or unknown

- <V1> is the DB2 subsystem ID.
- *<V2>* is the plan name as it was specified in the startup parameter PLANNAME.

User response

Ensure that the Data Server plans are installed and that access is granted to the Data Server user ID.

FPEV0114I SERVICE LEVEL IS <V1> APAR <V2>

This message is issued during the startup of the PE Server subtask.

- <*V1>* is the date and the time when the PE Server subtask is compiled.
- *<V2>* is the APAR number of the installed PE Server subtask service level.

User response

None.

FPEV0115I

<V1> - SQLCACHE IS BEING COLLECTED, INTERVAL=<V2> SECONDS

Explanation

This message is issued in response to a DISPLAY command or during the Data Server startup.

- <V1> is the DB2 subsystem ID.
- *<V2>* is the interval in which this data is gathered by the Data Server.

User response

None.

FPEV0116I <V1> - DATA SET STATISTICS IS BEING COLLECTED, INTERVAL=<V2> SECONDS

Explanation

This message is issued in response to a DISPLAY command or during the Data Server startup.

- <V1> is the DB2 subsystem ID.
- *<V2>* is the interval in which this data is gathered by the Data Server.

User response

None.

FPEV0118S </V1> DB2 <V2> IS NOT SUPPORTED BY THIS VERSION OF OMEGAMON XE DB2 PE.

Explanation

You have tried to monitor a DB2 subsystem version that is not supported by this version of OMEGAMON XE DB2 PE. This can happen if your DB2 version is much older than your OMEGAMON XE DB2 PE version or if your OMEGAMON XE DB2 PE version is older than the DB2 version you want to monitor.

• <V1> is the DB2 subsystem ID.

• *<V2>* is the DB2 version and release.

User response

Depending on the reason for this message, install a higher OMEGAMON XE DB2 PE version or upgrade your DB2 subsystem.

```
FPEV0119I </V1> USER NOT ALLOWED TO
EXECUTE OMEGAMON XE DB2 PE
OPERATOR COMMANDS.
COMMAND CANCELED
```

Explanation

This is an internal message which is not displayed on the system.

User response

None.

```
FPEV0121I </V1> KEYWORD <V2> IS
OBSOLETE AND IGNORED, USE
<V3> INSTEAD
```

Explanation

The obsolete keyword *<V2>* was found in the Data Server parmlib RKD2PAR. The keyword *<V3>* is used instead.

- <V1> is the DB2 subsystem ID.
- *<V2>* is the obsolete keyword.
- *<V3>* is the keyword that is used instead of the one that has become obsolete.

User response

To avoid this message in future, remove the obsolete keyword from the Data Server parmlib. Refer to *DB2 Installation Guide* manual for further information about keyword <*V3*>.

```
FPEV0122I </V1> - MAXIMUM NUMBER OF
PARALLEL SESSIONS=<V2>
```

Explanation

This message is shown during the Data Server startup or in response to a DISPLAY command. It is ignored.

- *<V1>* is the DB2 subsystem ID.
- <V2> is the maximum allowed number of simultaneous sessions (APPC and TCP/IP).

User response

None.

FPEV0123I </V1> SESSION INFORMATION -BEGIN

Explanation

This message is displayed in response to a DISPLAY command.

• *<V1>* is the DB2 subsystem ID.

User response

None.

FPEV0124I <V1> SESSION STATUS UID DETAILS

Explanation

This message is displayed in response to a DISPLAY command.

• *<V1>* is the DB2 subsystem ID.

User response

None.

FPEV0125I </V1> </V2> </V3> </V4> </V5>

Explanation

This message is displayed in response to a DISPLAY command. The Data Server was started without support for workstation clients (for example, TCP/IP or APPC).

- *<V1>* is the DB2 subsystem ID.
- <V2> is the number of the session manager.
- <V3> is the status of the session manager. It can be:

INACT

The session manager is not active.

TCPIP-M

The client is connected to the session manager via TCP/IP and is using the multi-user mode.

TCPIP-S

The client is connected to the session manager via TCP/IP and is using the single-user mode.

APPC-S

The client is connected to the session manager via APPC and is using the single-user mode.

PEND-M

The session manager is inactive and waiting for outstanding DB2 responses. The client previously connected was using the multi-user mode.

PEND-S

The session manager is inactive and waiting for outstanding DB2 responses. The client previously connected was using the single-user mode.

- *<V4>* is the user ID of the connected client.
- *<V5>* is detailed information about the client connection. It can be:

IP: xxx.xxx.xxx.xxx:YYYYY

The client session was established via TCP/IP. xxx.xxx.xxx is the TCP/IP address of the client and yyyyy the port number of the client.

LU: xxx

The client session was established via APPC. xxx is the LU name of the connected client.

User response

None.

FPEV0126I	<v1> SESSION INFORMATION -</v1>
	END

Explanation

This message is displayed in response to a DISPLAY command.

• <V1> is the DB2 subsystem ID.

User response

None.

FPEV0127I	<v1> NO ACTIVE SESSIONS</v1>
	BECAUSE NO COMMUNICATION
	INTERFACE IS ACTIVE
FPEV0128S	<v1> CONNECT TO DB2 FAILED.</v1>
	MONITOR TRACE IS NOT STARTED

Explanation

This message is issued during the Data Server startup because the Monitor trace is not active.

• <V1> is the DB2 subsystem ID.

User response

F

Issue a DB2 **START TRACE** command for monitor class 1.

PEV0129I	<v1></v1>
	PERFORMANCEWAREHOUSE= <v2< th=""></v2<>
	>

This message is issued in response to a DISPLAY command.

- <V1> is the DB2 subsystem ID.
- *<V2>* is: YES Performance Warehouse is active. NO Performance Warehouse is inactive.

User response

None.

FPEV0130E	<v1> DATASERVERHLQ NOT</v1>
	SPECIFIED

Explanation

This message is shown during the Data Collector startup.

• *<V1>* is the name of the master controller inside the OMEGAMON Collector (MSTR).

User response

Specify the high-level qualifier for work data sets for the OMEGAMON Collector and the Performance Warehouse function. For further information on how to set up the OMEGAMON Collector, see *Installation and Configuration* and the Configuration Tool (formerly ICAT) online help.

FPEV0131E PERFORMANCEWAREHOUSE ADDRESSSPACENAME NOT SPECIFIED FOR SERVER INSTANCE <V2>

Explanation

This message is shown during the Data Server startup, if startup parameter PERFORMANCEWAREHOUSE is set, but required startup parameter PERFORMANCEWAREHOUSEADDRESSSPACENAME is missing.

User response

Specify the name for the Performance Warehouse JCL. For further information on how to set up the Data Server for the Performance Warehouse, see *Installation and Configuration* or the Configuration Tool (formerly ICAT) online help.

FPEV0133I

<V1> -PERFORMANCEWAREHOUSE ADDRESSSPACENAME=<V2>

Explanation

This message is issued in response to a DISPLAY command.

- <V1> is the DB2 subsystem ID.
- <*V2>* is the name of the Performance Warehouse JCL.

User response

None.

FPEV0134W <V1> PARAMETER <V2> CANNOT BE SPECIFIED AS STARTUP PARAMETER, IT IS IGNORED

Explanation

This message is issued during the Data Server startup, if a parameter was specified that is only accepted as MODIFY command via the system console.

- <V1> is the DB2 subsystem ID.
- <V2> is the parameter you tried to set

User response

Remove the parameter from the Data Server parmlib RKD2PAR.

FPEV0135W </V1> PERFORMANCEWAREHOUSE IS NOT REQUESTED. THE COMMAND IS IGNORED

Explanation

This message is issued in response to a MODIFY command. You tried to stop the Performance Warehouse function, but this function is already stopped.

• <V1> is the DB2 subsystem ID.

User response

None.

FPEV0136W <V1> PERFORMANCE WAREHOUSE IS ACTIVE. THE COMMAND IS IGNORED

Explanation

This message is issued in response to a MODIFY command. You tried to start the Performance Warehouse function while this function is already active.

• <V1> is the DB2 subsystem ID.

If you tried to start the Performance Warehouse function in forced mode, stop it first and then restart it in forced mode.

FPEV0137E LICENSE NOT FOUND

Explanation

The license FMID for OMEGAMON XE for DB2 PE is not correctly installed.

User response

If errors occurred during installation, correct them and try to use OMEGAMON XE for DB2 PE again.

If OMEGAMON XE for DB2 PE installed without errors, and you followed the recommended installation and customization procedures, and the problem persists, contact IBM support.

FPEV0140E

<V1> <V2> IS TOO SHORT FOR KEYWORD <V3>

Explanation

- <V1> is the DB2 subsystem ID.
- <*V*2> is the parameter you tried to set.
- <V3> is the keyword.

User response

Correct the input.

FPEV0143I </ V1> - FILE I/O TRACE=</ 2>

Explanation

This message is issued in response to a DISPLAY command.

- <V1> is the DB2 subsystem ID.
- <V2>
 - OFF: The file I/O trace is inactive.
 - ON: The file I/O trace is active.

User response

None.

FPEV0144I

<V1> - DB2C SYSTEM IS BEING COLLECTED, INTERVAL=<V2> SECONDS

Explanation

This message is issued in response to a DISPLAY command or during the Data Server startup.

- *<V1>* is the DB2 subsystem ID.
- *<V2>* is the interval in which this data is gathered by the Data Server.

User response

None.

FPEV0145I </V1> - DB2C APPLICATION IS BEING COLLECTED, INTERVAL=<V2> SECONDS

Explanation

This message is issued in response to a DISPLAY command or during the Data Server startup.

- <V1> is the DB2 subsystem ID.
- *<V2>* is the interval in which this data is gathered by the Data Server.

User response

None.

Explanation

This message is issued in response to an AUTOMATICAGENTUPDATE command or during the Data Server startup.

- <V1> is the DB2 subsystem ID.
- <V2> is the option (Yes or NO) specified with the command

User response

None.

```
FPEV0147I </1>
Kind Stress Stress
```

Explanation

This message is issued when access to a Performance Expert DB2 table is intended without proper bind of the corresponding DBRM.

• <V1> is the DB2 subsystem ID.

User response

Issue the corresponding BIND command or run the corresponding bind job, then restart the Data Server.

FPEV0148E<V1> VALUE EXCEEDS MAXIMUMOF <V2> FOR KEYWORD <V3>

None.

- <V1> is the DB2 subsystem ID.
- *<V2>* is the maximum value.
- <*V*3> is the keyword.

User response

Correct the input.

FPEV0149I </V1> NO AUTHORITY FOR REQUESTED OPERATION I DGOVWRPA FOR TABLE

REQUESTED OPERATION IN DGOVWRPA FOR TABLE DB2PM.PARAMETER NO DB2 CONNECT DATA IS COLLECTED

Explanation

This message is issued when access to a Performance Expert DB2 table is intended and the user does not have sufficient DB2 authority.

• <V1> is the DB2 subsystem ID.

User response

Grant the required authority to the user.

FPEV0150I </V1> NO AUTHORITY FOR REQUESTED OPERATION IN DGOVWRPA FOR TABLE DB2PM.HISTORYDATA. NO DB2 CONNECT DATA IS COLLECTED

Explanation

This message is issued when access to a Performance Expert DB2 table is intended and the user does not have sufficient DB2 authority.

• <V1> is the DB2 subsystem ID.

User response

Grant the required authority to the user.

FPEV0151I </V1> COLLECTING ALSO SYSTEM PARAMETERS DATA FOR HISTORY BECAUSE IT IS REQUIRED FOR ISPF ONLINE MONITOR

Explanation

None.

• <V1> is the DB2 subsystem ID.

FPEV0152I FPEVWR2C MISSING. NO DB2 CONNECT DATA IS COLLECTED

Explanation

This message is issued when access to a Performance Expert DB2 table is intended without proper bind of the corresponding DBRM.

• <V1> is the DB2 subsystem ID.

User response

Issue the corresponding BIND command or run the corresponding bind job, then restart the Data Server.

FPEV0153I </1> FPEV0153I </

Explanation

This message is issued when access to a Performance Expert DB2 table is intended without proper bind of the corresponding DBRM.

- <V1> is the DB2 subsystem ID.
- *<V2>* is the DBRM name.

User response

Issue the corresponding BIND command or run the corresponding bind job, then restart the Data Server.

FPEV0154I </V1> NO AUTHORITY FOR REQUESTED OPERATION IN </2> FOR TABLE </3>.

Explanation

This message is issued when access to a Performance Expert DB2 table is intended and the user does not have sufficient DB2 authority.

- <V1> is the DB2 subsystem ID.
- *<V2>* is the name of the executing module performing the DB2 operation.
- <V3> is the DB2 table name.

User response

Grant the required authority to the user.

FPEV0155I </V1> REQUESTED OPERATION IN <V2> FOR TABLE <V3> FAILED. SQLCODE <V4>.

Explanation

This message is issued when access to a Performance Expert DB2 table fails and no further specific information can be provided.

• <V1> is the DB2 subsystem ID.

- *<V2>* is the name of the executing module performing the DB2 operation.
- <*V*3> is the DB2 table name.
- <*V*4> is the SQL code.

See *DB2 Messages and Codes* (or the corresponding manual of the DB2 version you have installed) for an explanation of the SQL code.

FPEV0157E </V1> SERVER INSTANCE IS STOPPING BECAUSE OF AN ERROR IN THE DB2 INTERFACE.

Explanation

The DB2 interface returned errors in response to an essential Data Server request and the Data Server cannot recover automatically. The message is preceded by message FPEV0064I, which displays the corresponding return and reason codes provided by the DB2 interface.

User response

Take corrective action based on the displayed return and reason codes. Verify that the Data Server is installed and customized correctly. Restart the Data Server. Refer to *Installation and Configuration* and *IBM DB2 9 for z/OS - Messages and Codes* for more information.

FPEV0158W <V1> <V2> DATA SERVER DETECTED HIGH CYCLE TASK USAGE (<F3> %) IN TASK <V4>.

Explanation

Performance Expert detects high cycle task usage for one of its components.

- *<V1>* is the DB2 subsystem ID.
- <V2> is the local time.
- <F3> is the detected cycle usage.
- *<V4>* is the name of the task.

The OMEGAMON Collector subtask PESERVER periodically monitors the CPU cycle consumption of its subtasks in intervals of one minute. If the CPU cycle consumption of a subtask exceeds an internal threshold value, the server issues message FPEV0158W. The threshold value may vary with situation and subtask. Cycle usage is not percentage usage of total system CPU, but is the percentage usage of the maximum CPU available to that task typically percentage usage of a single CPU. Additionally, the internal server traces are started and message FPEV0162W is issued. If the cycle consumption of the subtask falls below the threshold within the next sample interval, the internal traces are switched off and normal processing continues. If the CPU consumption of the subtask remains above the threshold within the next sample interval, a dump is taken and message FPEV0159W is issued. If the cycle consumption of the subtask continues to exceed the threshold, the subtask will finally be reattached and message FPEV0161W is issued.

User response

This might occur sporadic because of brief peaks in resource usage and can be ignored. If this occurs regularly without obvious cause, then the server trace can be sent to IBM support for investigation.

FPEV0159W <V1> <V2> DUMP IS WRITTEN FOR FURTHER ANALYSIS OF HIGH CPU USAGE

Explanation

Performance Expert detects high CPU usage for one of its components and starts to dump data for further analysis. The dump is taken for the second occurrence of high CPU usage. The message is preceded by message FPEV0158W.

- *<V1>* is the DB2 subsystem ID.
- <V2> is the local time.

User response

Save the dump for further analysis by IBM.

```
FPEV0160I </V2> GPR <F3>-<F4>:
'<V5>'X, '<V6>'X, '<V7>'X, '<V8>'X
```

Explanation

Performance Expert detects high CPU usage for one of its components and starts to write the contents of the general purpose registers to the log for further analysis. The message is issued for the second occurrence of high CPU usage. The message is preceded by message FPEV0159W.

- <V1> is the DB2 subsystem ID.
- <*V*2> is the local time.
- <*F*3> to <*F*4> is the range of registers.
- <V5> to <V8> are the register contents.

User response

Save the Performance Expert log (SYSPRINT) for further analysis by IBM.

FPEV0161W

LW <V1> <V2> TASK <V3> WAS RESTARTED DUE TO CONTINUOUS HIGH CPU USAGE.

Explanation

Performance Expert detected high CPU usage for one of its components and the task was stopped and restarted because of continuous high CPU usage. The message is preceded by message FPEV0158W.

- <V1> is the DB2 subsystem ID.
- <V2> is the local time.
- *<V3>* is the name of the task.

User response

None.

FPEV0162W <V1> <V2> TRACES ARE STARTED FOR FURTHER ANALYSIS OF HIGH SUBTASK USAGE.

Explanation

Performance Expert detects high cycle usage for one of its components and is starting internal traces for further analysis. The message is preceded by message FPEV0158W.

- <V1> is the DB2 subsystem ID.
- <V2> is the local time.
- *<V3>* is the name of the task.

User response

If this situation occurs regularly with no obvious cause then save the Performance Expert log (SYSPRINT) for further analysis by IBM.

FPEV0163E DATA SERVER IS STOPPING BECAUSE AS COULD NOT BE MADE NONSWAPPABLE

Explanation

During startup of the OMEGAMON Collector, the address space could not be changed to nonswappable.

User response

Contact the system operator. If z/OS should allow to make address space nonswappable, contact IBM support.

FPEV0164I </V1> INSTANCE FOR DB2 SUBSYSTEM </2> IS STARTING

Explanation

This message is issued during the start of the OMEGAMON Collector, or if a monitored DB2 subsystem is brought online again. The corresponding OMEGAMON Collector parts, monitoring this DB2 subsystem, are being started.

- *<V1>* is the name of the master controller inside the OMEGAMON Collector (MSTR).
- <V2> is the DB2 subsystem ID.

User response

None.

FPEV0165I </V1> INSTANCE FOR DB2 SUBSYSTEM </2> IS STOPPING

Explanation

This message is issued during shutdown of the OMEGAMON Collector, or if a monitored DB2 subsystem is being stopped. The corresponding OMEGAMON Collector parts, monitoring this DB2 subsystem, are being stopped.

- *<V1>* is the name of the master controller inside the OMEGAMON Collector (MSTR).
- <V2> is the DB2 subsystem ID.

User response

None.

FPEV0166E<V1> SERVER INSTANCE FOR DB2
SUBSYSTEM <V2> ABENDED.
CODE <V3>

Explanation

The server instance for the specified DB2 subsystem failed with the indicated abend code.

- *<V1>* is the name of the master controller inside the OMEGAMON Collector (MSTR).
- <V2> is the DB2 subsystem ID.
- *<V3>* is the MVS abend code.

User response

Contact the system operator and check the abend code. If it is not a system problem, contact IBM support.

FPEV0167I<V1> SERVER INSTANCE FOR DB2SUBSYSTEM <V2> IS RESTARTED

The server instance for the specified DB2 subsystem was previously stopped because of an error or abend and is now being restarted.

- <*V1>* is the name of the master controller inside the OMEGAMON Collector (MSTR).
- <V2> is the DB2 subsystem ID.

User response

None.

FPEV0168E </V1> SERVER INSTANCE FOR DB2 SUBSYSTEM </2> IS NOT BEING REATTACHED DUE TO REPEATED ERRORS

Explanation

The server instance for the specified DB2 subsystem was previously stopped because of an error or abend and not being restarted because of repeated errors.

- *<V1>* is the name of the master controller inside the OMEGAMON Collector (MSTR).
- <V2> is the DB2 subsystem ID.

User response

Check SYSPRINT of the OMEGAMON Collector for details. Correct the error, if possible. Restart the OMEGAMON Collector.

FPEV0169E <V1> SERVER INSTANCE FOR DB2 SUBSYSTEM <V2> STOPPED WITH ERROR CODE <V3>

Explanation

The server instance for the specified DB2 subsystem has stopped because of errors.

- <*V1>* is the name of the master controller inside the OMEGAMON Collector (MSTR).
- <V2> is the DB2 subsystem ID.
- *<V3>* is the reason code.

User response

Check SYSPRINT of the job for stop reasons in preceding messages. If possible, correct the error. If the error persists, contact IBM support.

FPEV0170E </V1> SERVER INSTANCE FOR DB2 SUBSYSTEM </2> DID NOT REACT ON TERMINATION REQUEST

Explanation

During shutdown of the OMEGAMON Collector, a subtask did not respond to a termination request.

<V1> is the DB2 subsystem ID.

User response

This might be a temporary problem. If the problem recurs at the next server shutdown, contact IBM support.

```
FPEV0171E <V1> DATA SERVER IS OUT OF
MEMORY
```

Explanation

The OMEGAMON Collector failed while requesting additional memory. Depending on severity of failed operation, the server might stop.

• *<V1>* is the DB2 subsystem ID of the server instance that failed when requesting memory, or MSTR for the master controller of all server instances.

User response

Check the specified REGION SIZE in the OMEGAMON Collector JCL and verify that enough virtual storage is available for the OMEGAMON Collector. Then restart the OMEGAMON Collector. If the problem persists, contact IBM support.

FPEV0174E SPECIFIED DB2 SUBSYSTEM <V1> IS UNKNOWN

Explanation

The list of DB2 subsystems to be monitored in the OMEGAMON Collector startup configuration (parameter DB2SSID) contains an unknown DB2 subsystem ID.

• *<V1>* is the unknown DB2 subsystem ID.

User response

Use the Configuration Tool (formerly ICAT) and correct the list of DB2 subsystems to be monitored, then restart the OMEGAMON Collector.

FPEV0175E SYSTEM CONSOLE ATTACH FAILED (QEDIT INSTRUCTION)

Explanation

During startup of the OMEGAMON Collector, the server could not attach to the z/OS system log.

This might be a temporary problem. Restart the server. If the problem persists, contact IBM support.

FPEV0176E <V1> ISPF OLM RESOURCE MANAGER COULD NOT BE LOADED

Explanation

During startup of the OMEGAMON Collector, a module required for controlling access of the ISPF Online Monitor to the server could not be loaded.

• <V1> is the DB2 subsystem ID.

User response

This might be a temporary problem. Restart the server. If the problem persists, contact IBM support.

FPEV0177E <V1> ISPF OLM RESOURCE MANAGER COULD NOT BE UNLOADED

Explanation

During shutdown of the OMEGAMON Collector, a module required for controlling access of the ISPF Online Monitor to the server could not be unloaded.

• *<V1>* is the DB2 subsystem ID.

User response

This might be a temporary problem. If the problem recurs at the next server shutdown, contact IBM support.

FPEV0178E

<V1> AUTHORIZATION EXIT DEACTIVATED DUE TO ERROR (CODE <V2>)

Explanation

During startup of the OMEGAMON Collector, the DB2 user authorization exit (DSN3@ATH) was tested and returned an error. The usage of the authorization exit in OMEGAMON XE for DB2 PE is deactivated.

- <V1> is the DB2 subsystem ID.
- *<V2>* is the return code from the DB2 authorization exit.

User response

Verify that the user authorization exit is available to the OMEGAMON Collector (part of the STEPLIB search order of the OMEGAMON Collector JCL) and works properly. Then restart the server.

FPEV0179E

<V1> DATA SERVER IS NOT ALLOWED TO ACCESS DATASET <V2>

Explanation

The OMEGAMON Collector is not allowed to access the indicated data set. The data set is either the Snapshot History archive or the Exception Log data set.

- *<V1>* is the DB2 subsystem ID.
- <V2> is the name of the data set.

User response

Grant RACF ALTER privileges to the started task user ID or group ID of the OMEGAMON Collector. Then restart the server.

FPEV0180E <*V1>* DATA SERVER IS NOT ALLOWED TO CREATE DATASET, SEE JOB LOG FOR DETAILS

Explanation

The OMEGAMON Collector is not allowed to create a data set. The data set is either the Snapshot History archive or the exception event log data set.

• <V1> is the DB2 subsystem ID.

User response

Check the SYSPRINT output of the OMEGAMON Collector for details about the data set and the problem. Grant RACF ALTER privileges to the started task user ID or group ID of the OMEGAMON Collector and restart the server. Note that, for a nonexistent data set, the privileges must be granted with wildcards.

FPEV0181E <V1> FOUND HISTORY DATA SET <V2> IS NO LINEAR DATA SET (LDS)

Explanation

During startup of the OMEGAMON Collector, the existing Snapshot History data set was found as a non-LDS.

- <V1> is the DB2 subsystem ID.
- *<V2>* is the name of the Snapshot History data set.

User response

Delete or rename the existing data set and restart the OMEGAMON Collector, or, if the data set cannot be deleted or renamed, choose a different high-level qualifier in the Configuration Tool (formerly ICAT) for temporary server data sets.

FPEV0182E

<V1> ERROR IN ACCESSING HISTORY DATA SET <V2> (RC/RS '<V3>'X/'<V4>'X)

Explanation

Access to the Snapshot History data set failed.

- <V1> is the DB2 subsystem ID.
- <*V*2> is the name of the Snapshot History data set.
- <*V*3> is the hexadecimal return code.
- *<V4>* is the hexadecimal reason code.

User response

Contact the system operator and check the return and reason codes. The return and reason codes are either returned by Data-in-Virtual (DIV) operations or by SMS. See the appropriate documentation for description of these codes. If the problem is not a system problem, contact IBM support.

FPEV0183E <V1> FOUND EVENT DATA SET <V2> IS NO LINEAR DATA SET (LDS)

Explanation

During startup of the OMEGAMON Collector, the existing exception event data set was found as a non-LDS.

- *<V1>* is the DB2 subsystem ID.
- <*V*2> is the name of the exception event data set.

User response

Delete or rename the existing data set and restart the OMEGAMON Collector, or, if the data set cannot be deleted or renamed, choose a different high-level qualifier in the Configuration Tool (formerly ICAT) for temporary server data sets.

```
        FPEV0184E
        <V1> ERROR IN ACCESSING

        EVENT DATA SET <V2> (RC/RS

        '<V3>'X/'<V4>'X)
```

Explanation

Access to the exception event data set failed.

- *<V1>* is the DB2 subsystem ID.
- <*V*2> is the name of the exception event data sett.
- <V3> is the hexadecimal return code.
- *<V4>* is the hexadecimal reason code.

User response

Contact the system operator and check the return and reason codes. The return and reason codes are either returned by Data-in-Virtual (DIV) operations or by SMS. See the appropriate documentation for description of these codes. If the problem is not a system problem, contact IBM support.

FPEV0185I </V1> LIST OF MONITORED DB2 SUBSYSTEMS

Explanation

This message is issued in response to a DISPLAY command or during OMEGAMON Collector startup.

- OMEGAMON Collector
- *<V1>* is the name of the master controller inside the OMEGAMON Collector (MSTR).

User response

None.

FPEV0187I <V1> - <Name> <Status> <Detect> <Level> <Location> <Type> <Dsg> <Lpar>

Explanation

This message is issued in response to a DISPLAY command or during OMEGAMON Collector startup. It indicates that the indicated DB2 subsystem was autodetected at the LPAR and is monitored with limited functionality.

- *<V1>* is the name of the master controller inside the OMEGAMON Collector (MSTR).
- <Name> is the DB2 subsystem ID.
- <Status> is the monitoring status of the DB2 subsystem, which can be one of the following:

DENIED

The OMEGAMON Collector started task user ID does not have the required privileges to connect (IDENTIFY) to this DB2 subsystem.

DOWN

The DB2 subsystem is not running.

EXCLUDED

The DB2 subsystem is excluded from monitoring. This happens in the following cases:

- The indicated DB2 subsystem was marked in the Configuration Tool as not to be monitored.
- Monitoring of the indicated DB2 subsystem was stopped by an operator command.
- The monitoring subtask stopped because of a problem.

For other possible reasons check the SYSPRINT for messages that explain why the DB2 subsystem is not monitored.

IGNORED

The version of this DB2 subsystem is not supported. Therefore, this DB2 subsystem cannot be monitored.

INITIAL

The DB2 subsystem is known to the OMEGAMON Collector, but there is neither a connection established nor a monitoring subtask started yet.

MONITORED

The DB2 subsystem is monitored.

MONDSG

The indicated DB2 subsystem is monitored implicitly. The DB2 subsystem is a local member of a data sharing group that is excluded from monitoring (configuration) or it is not configured while AUTODETECT is disabled. The DB2 subsystem is monitored implicitly by another local data sharing group member without starting any additional subtasks for monitoring this DB2 subsystem.

RESTRICT

The DB2 subsystem is known to the OMEGAMON Collector, but the OMEGAMON Collector is not authorized to connect to the DB2 subsystem because the DB2 subsystem is started in restricted access mode (maintenance).

UNKNOWN

The status of the DB2 subsystem cannot be determined for one of the following reasons:

- The DB2 subsystem is a remote member of a data sharing group and no local member of the data sharing group is currently monitored. Therefore, no information about the DB2 subsystem can be obtained.
- The DB2 subsystem is a local member of a data sharing group that is excluded from monitoring (configuration) or it is not configured while AUTODETECT is disabled. This DB2 subsystem can be monitored implicitly by another local data sharing group member without starting additional subtasks for monitoring this DB2 subsystem. If explicit monitoring of all local data sharing group members is stopped, no implicit monitoring is possible, and therefore, no information can be obtained for local and remote members of the data sharing group.

UP

The DB2 subsystem is running, but the subtask that monitors this DB2 subsystem is not yet started.

• *<Detect>* indicates whether the DB2 subsystem was found by means of auto-detection.

Υ

This DB2 subsystem was auto-detected.

Ν

This DB2 subsystem was configured explicitly or is a remote or implicitly monitored data sharing group member.

- <Level> indicates the DB2 version, release, and modification level as a six-digit character string.
- <Location> indicates where the DB2 subsystem is running.

LOCAL

The DB2 subsystem runs in the same LPAR as the OMEGAMON Collector.

REMOTE

The DB2 subsystem is a data sharing group member that does not run on the same LPAR as the OMEGAMON Collector.

• <Type> indicates the type of the DB2 subsystem.

SINGLE

The DB2 subsystem does not run in a data sharing group environment.

MEMBER

The DB2 subsystem is a member of a data sharing group.

- *<Dsg>* The name of the data sharing group to which this DB2 subsystem belongs.
- <Lpar> indicates the name of the z/OS system where the member is running or was last running before monitoring stopped.

User response

If the status is DENIED, contact your security administrator and request authority for the OMEGAMON Collector to access this DB2 subsystem.

FPEV0188I <V1> <DB2_ID> <Status> <Detected> <Lvl> <Location> <Type> <Dsg> <Lpar>

Explanation

This message is issued in response to a DISPLAY command or during OMEGAMON Collector startup. It indicates that the specified DB2 subsystem was specified in the list of DB2 subsystems (parameter DB2SSID) to be monitored.

- *<V1>* is the name of the master controller inside the OMEGAMON Collector (MSTR).
- <DB2_ID> is the DB2 subsystem ID.

- *<Status>* is the monitoring status of the DB2 subsystem.
- *<Detected>* indicates whether the DB2 subsystem was found by means of auto-detection.
- <Lvl> indicates the DB2 version, release, and modification level as a three-digit character string.
- *<Location>* indicates where the DB2 subsystem is running.
- *<Type>* indicates whether the DB2 subsystem is a member of a data sharing group.
- *<Dsg>* is the name of the data sharing group to which this DB2 subsystem belongs.
- <Lpar> is the name of the z/OS system where the member is running.

See message FPEV0187I for details.

User response

None.

FPEV0189W <V1> PARAMETER <V2> IS NOT ALLOWED AS DB2 SUBSYSTEM SPECIFIC PARAMETER

Explanation

During startup of the OMEGAMON Collector, the indicated DB2 subsystem independent parameter was found in a DB2 specific startup member.

- <V1> is the DB2 subsystem ID.
- *<V2>* is the startup parameter.

User response

This can happen if the OMEGAMON Collector startup parameter members were changed manually. Use the Configuration Tool (formerly ICAT) for changing server configuration parameters. If the members have not been changed manually, or the problem occurs even if the Configuration Tool (formerly ICAT) is used, contact IBM support.

FPEV0190W <V1> PARAMETER <V2> IS NOT ALLOWED AS DB2 SUBSYSTEM INDEPENDENT GLOBAL PARAMETER

Explanation

During startup of the OMEGAMON Collector, the indicated DB2 subsystem dependent parameter was found in the DB2 independent startup member OMPEMSTR.

• *<V1>* is the name of the master controller inside the OMEGAMON Collector (MSTR).

• *<V2>* is the startup parameter.

User response

This can happen if the OMEGAMON Collector startup parameter members were changed manually. Use the Configuration Tool (formerly ICAT) for changing server configuration parameters. If the members have not been changed manually, or the problem occurs even if the Configuration Tool (formerly ICAT) is used, contact IBM support.

FPEV0191W	<v1> INSTANCE FOR DB2</v1>
	SUBSYSTEM <v2> NOT STARTED</v2>
	DUE TO ERRORS IN PARAMETER
	DATA SET

Explanation

During startup of the OMEGAMON Collector, the parameter data set member for the indicated DB2 subsystem contains errors. The DB2 subsystem is not being monitored.

- *<V1>* is the name of the master controller inside the OMEGAMON Collector (MSTR).
- <V2> is the DB2 subsystem ID.

User response

Check SYSPRINT for wrong startup parameters. Correct them and restart the server.

FPEV0192S	<v1> PARAMETER DATA SET</v1>
	MEMBER RKANPAR(OMPEMSTR)
	NOT FOUND

Explanation

The startup parameter data set member for DB2 subsystem independent configuration settings was not found. Either the specified data set RKD2PAR does not contain the member OMPEMSTR, or the OMEGAMON Collector JCL points to the wrong RKD2PAR data set.

• *<V1>* is the name of the master controller inside the OMEGAMON Collector (MSTR).

User response

Ensure that the OMEGAMON Collector JCL points to the right RKD2PAR data set. If the right data set is used and the problem persists, run the Configuration Tool (formerly ICAT) to generate the configuration member again.

FPEV0193W <V1> PARAMETER DATA SET COULD NOT BE READ. SEE JOB LOG FOR DETAILS

During startup of the OMEGAMON Collector, the startup data set member RKD2PAR(OMPEMSTR) was found, but could not be read.

• <*V1>* is the name of the master controller inside the OMEGAMON Collector (MSTR).

User response

Check SYSPRINT of the OMEGAMON Collector started task and correct the error. Restart the OMEGAMON Collector.

FPEV0194S </V1> PARAMETER DATA SET DDNAME 'RKANPAR' NOT SPECIFIED IN JCL

Explanation

The required DD statement "RKANPAR" for the configuration settings is not specified in the OMEGAMON Collector JCL.

• <*V1>* is the name of the master controller inside the OMEGAMON Collector (MSTR).

User response

Correct the OMEGAMON Collector JCL and restart the server.

FPEV0195I </V1> EVENTOBSERVATION=<V2>

Explanation

This message is issued in response to a DISPLAY command or during OMEGAMON Collector startup and indicates the state of DB2 event observation.

- <V1> is the DB2 subsystem ID.
- *<V1>* is either YES or NO.

User response

None.

FPEV0196I <V1> -EVENTDSEXTENTQUAL=<V2>

Explanation

This message is issued in response to a DISPLAY command or during OMEGAMON Collector startup.

- <V1> is the DB2 subsystem ID.
- *<V2>* is the threshold value that indicates when a DB2 data set extend alert will be sent.

User response

None.

FPEV0197I </1>

Explanation

This message is issued in response to a DISPLAY command or during OMEGAMON Collector startup.

- *<V1>* is the DB2 subsystem ID.
- <V2>
 - OFF: The debug trace is inactive.
 - ON: The debug trace is active.

User response

None.

```
FPEV0198I <V1> AUTODETECT=<V2>
```

Explanation

This message is issued in response to a DISPLAY command or during OMEGAMON Collector startup. If auto-detection of DB2 subsystems by the OMEGAMON Collector PESERVER subtask is switched off, *<V2>* is NO, otherwise YES.

- <V1> is the DB2 subsystem ID.
- *<V2>* is either YES or NO.

User response

None.

FPEV0199I </V1> - DB2 SUBSYSTEM <V2> (<V3>) HAS UNSUPPORTED VERSION

Explanation

This message is issued in response to a DISPLAY command or during OMEGAMON Collector startup, if the detected DB2 subsystem has an unsupported DB2 version and is therefore not monitored.

- *<V1>* is the name of the master controller inside the OMEGAMON Collector (MSTR).
- *<V2>* is the name of the monitored DB2 subsystem.
- *<V3>* is the version of the monitored DB2 subsystem.

User response

None.

FPEV0200I <V1> - DB2 SUBSYSTEM <V2> IS NOT FOUND

220 Messages and Troubleshooting Guide

This message is issued in response to a DISPLAY command or during OMEGAMON Collector startup. The indicated DB2 subsystem is not found in the list of DB2 subsystems (parameter DB2SSID).

- <*V1>* is the name of the master controller inside the OMEGAMON Collector (MSTR).
- <*V2>* is the name of the DB2 subsystem that is not found.

User response

None.

FPEV0201I </V1> CURRENT PARAMETERS FOR INSTANCE </2>

Explanation

This message is issued in response to a DISPLAY command or during OMEGAMON Collector startup.

- *<V1>* is the name of the master controller inside the OMEGAMON Collector (MSTR).
- <V2> is the DB2 subsystem ID.

User response

None.

FPEV0202I <V1> - MEMORY TRACE=<V2>

Explanation

This message is issued in response to a DISPLAY command or during OMEGAMON Collector startup.

- <V1> is the DB2 subsystem ID.
- <V2>
 - OFF: The memory trace is inactive.
 - ON: The memory trace is active.

User response

None.

FPEV0203W

V <V1> NO DATA SERVER INSTANCE COULD BE OBTAINED TO MONITOR THE SPECIFIED DB2 SUBSYSTEM <V2>. ALL <V3> AVAILABLE DATA SERVER INSTANCES ARE ALREADY IN USE.

Explanation

More DB2 subsystems are requested to be monitored than supported by the Data Server. The indicated DB2 subsystem will not be monitored.

- *<V1>* is the name of the master controller inside the OMEGAMON Collector (MSTR).
- <*V2*> is the DB2 subsystem ID of the subsystem that is not being monitored.
- *<V3>* is the number of maximum available Data Server instances.

User response

Reduce the number of DB2 subsystems specified in the master startup data set member RKD2PAR(OMPEMSTR). Stop and restart the Data Server using the MODIFY command.

FPEV0204I <V1> AUTOEXCPTHNAME=<V2>

Explanation

This message is issued in response to a DISPLAY command or during OMEGAMON Collector startup, if auto-exception processing is specified.

- <V1> is the DB2 subsystem ID.
- *<V2>* is the name of the threshold definition data set that is used for auto-exception processing.

User response

None.

FPEV0205I </1> - AUTOEXCPUSER=</2>

Explanation

This message is issued in response to a DISPLAY command or during OMEGAMON Collector startup, if auto-exception processing is specified.

- <V1> is the DB2 subsystem ID.
- <*V2>* is the user ID for which auto-exception processing is started.

User response

None.

FPEV0206I </1> - AUTOEXCPPERIOD=</2>

Explanation

This message is issued in response to a DISPLAY command or during OMEGAMON Collector startup, if auto-exception processing is specified.

• <V1> is the DB2 subsystem ID.

• *<V2>* is the interval (in seconds) at which the server is checking for threshold violations.

User response

None.

```
FPEV0207I </V1> - AUTOEXCPEXIT=</V2>
```

Explanation

This message is issued in response to a DISPLAY command or during OMEGAMON Collector startup, if auto-exception processing is specified.

- *<V1>* is the DB2 subsystem ID.
- <V2>
 - NO: Exception exit for auto-exception processing is disabled.
 - YES: Exception exit for auto-exception processing is enabled.

User response

None.

FPEV0208I <V1> - AUTOEXCPFILE=<V2>

Explanation

This message is issued in response to a DISPLAY command or during OMEGAMON Collector startup, if auto-exception processing is specified.

- *<V1>* is the DB2 subsystem ID.
- <V2>
 - NO: Exception are not written to a file data set.
 - YES: Exceptions are written in raw DB2 format to the specified file data set.

User response

None.

<V1> -AUTOEXCPFILENAME=<V2>

Explanation

FPEV0209I

This message is issued in response to a DISPLAY command or during OMEGAMON Collector startup, if auto-exception processing is specified.

- <V1> is the DB2 subsystem ID.
- <V2> is the name of the file data set to which detected exceptions for auto-exception processing are written in raw DB2 format.

User response

None.

FPEV0210I </V1> - AUTOEXCPFILEDISP=<V2>

Explanation

This message is issued in response to a DISPLAY command or during OMEGAMON Collector startup, if auto-exception processing is specified.

- <V1> is the DB2 subsystem ID.
- <*V2*> is the disposition of the file data set for autoexception processing (MOD or OLD).

User response

None.

```
FPEV0211I </V1> - AUTOEXCPLOG=<V2>
```

Explanation

This message is issued in response to a DISPLAY command or during OMEGAMON Collector startup, if auto-exception processing is specified.

- <V1> is the DB2 subsystem ID.
- <V2>
 - NO: Exception are not written to a LOG data set.
 - YES: Exceptions are written in log format to the specified LOG data set.

User response

None.

FPEV0212I <V1> - AUTOEXCPLOGNAME=<V2>

Explanation

This message is issued in response to a DISPLAY command or during OMEGAMON Collector startup, if auto-exception processing is specified.

- <V1> is the DB2 subsystem ID.
- <*V*2> is the name of the LOG data set to which detected exceptions for auto-exception processing are written in log format.

User response

None.

FPEV0213I <V1> - AUTOEXCPLOGDISP=<V2>

This message is issued in response to a DISPLAY command or during OMEGAMON Collector startup, if auto-exception processing is specified.

- <V1> is the DB2 subsystem ID.
- <V2> is the disposition of the LOG data set for autoexception processing (MOD or OLD).

User response

None.

FPEV0214W <V1> USER AUTHORIZATION CHECK FOR USER <V2> FAILED (RC <V3>, RS '<V4>'X). LOGON REJECTED.

Explanation

Necessary operations during verification of a user logon from the PE Client failed.

- <V1> is the DB2 subsystem ID.
- <*V*2> is the user ID of the user that tried to log on.
- *<V3>* is the return code of the failing operation.
- *<V4>* is the reason code of the failing operation.

User response

This might be a temporary problem. Retry the operation. If problem persists, please contact IBM support.

FPEV0215W<V1> DATA SERVER MASTERALREADY STARTED.

Explanation

A command was issued to start a Data Server that is already up and running. The command is ignored.

• *<V1>* is the name of the master controller inside the OMEGAMON Collector (MSTR).

User response

Contact IBM support.

FPEV0217I	<v1> BIND FOR MODULE</v1>
11 20021/1	FPEVWRP2 MISSING. NO DB2
	CONNECT DATA COLLECTING.
FPEV0218I	<v1> NO AUTHORITY FOR REQ OP</v1>
	IN DGOVWRP2 FOR TABLE
	DB2PM.PARAMETER. NO DB2
	CONNECT DATA COLLECTING.
FPEV0219I	<v1> NO AUTHORITY FOR REQ OP</v1>
	IN DGOVWRP2 FOR TABLE

DB2PM.HISTORYDATA. NO DB2 CONNECT DATA COLLECTING.

FPEV0220W <V1> COMMAND FAILED. THE SPECIFIED DB2 SUBSYSTEM <V2> IS NOT RECOGNIZED BY THE DATA SERVER.

Explanation

The subtask command issued to the Performance Expert Server subtask (PESERVER) failed because the specified identifier of the DB2 subsystem is not recognized by the PE Server subtask.

<*V1>* is the name of the master controller inside the OMEGAMON Collector (MSTR).

<V2> is the DB2 subsystem identifier.

User response

Verify that the specified DB2 subsystem exists and that the DB2 subsystem identifier is spelled correctly in the command string. Correct and reissue the command.

FPEV0221W <V1> COMMAND FAILED. THE DATA SERVER INSTANCE FOR THE SPECIFIED DB2 SUBSYSTEM <V2> IS NOT RUNNING.

Explanation

The subtask command issued to the PE Server subtask (PESERVER) failed because the server instance for the specified DB2 subsystem is not running.

Possible reasons that the server instance failed include the following:

- the PE Server subtask was not started because the Data Server is not configured to start monitoring for the specified DB2 subsystem.
- the PE Server subtask terminated because the DB2 subsystem terminated.
- the PE Server subtask ended abnormally.

<*V1*>is the name of the master controller inside the OMEGAMON Collector (MSTR).

<V2> is the DB2 subsystem identifier.

User response

Verify that the PE Server subtask is configured to monitor the specified DB2 subsystem and that the DB2 subsystem is running. Restart the PE Server subtask and reissue the command.

```
        FPEV0222E
        <V1> RRSAF LOAD FAILED.

        RC=<V2> RS=<V3>
```

Loading of the Resource Recovery Services Attachment Facility (RRSAF) modules failed.

- <V1> is the DB2 subsystem ID.
- <V2> is the return code.
- <V3> is the reason code.

User response

Ensure that the RRSAF modules are present and running or that they can be located in the normal search sequence.

FPEV0223E </V1> RRSAF-IDENTIFY REQUEST FAILED FOR DB2 SUBSYSTEM <V2>. RC= <V3> RS= <V4>

Explanation

The PE server issued an RRSAF - 'IDENTIFY' request. This request failed because RRS/MVS was not active or the DB2 subsystem was not attached to RRS/MVS.

- *<V1>* is the *originator of the message*.
- <V2> is the DB2 subsystem ID.
- <V3> is the DB2 return code.
- <V4> is the DB2 reason code.

User response

- If RRS/MVS is not started, start RRS/MVS and restart the OMEGAMON Collector started task.
- If RRS/MVS is started, restart the OMEGAMON Collector started task or use the MODIFY command to manually start the PE Server subtask for the DB2 subsystem reported in this error message.

FPEV0224I </1> INSTANCE FOR DB2 SUBSYSTEM </2> STOPPED

Explanation

The OMEGAMON Collector components that monitor the indicated DB2 subsystem have been stopped.

- <*V1*>is the name of the master controller inside the OMEGAMON Collector (MSTR).
- <*V2>* is the DB2 subsystem ID.

User response:

None.

FPEV0240I

```
</1> CURRENT PARAMETERS FOR NON-VSAM WORK DATASETS
```

Explanation

This message is issued in response to a DISPLAY command or during OMEGAMON Collector startup.

• *<V1>* is the name of the master controller inside the OMEGAMON Collector (MSTR).

User response:

None.

FPEV0241I </V1> CURRENT PARAMETERS FOR VSAM WORK DATASETS

Explanation

This message is issued in response to a DISPLAY command or during OMEGAMON Collector startup.

• *<V1>* is the name of the master controller inside the OMEGAMON Collector (MSTR).

User response:

None.

FPEV0242I </1> - </2>=</3>

Explanation

This message is issued in response to a DISPLAY command or during OMEGAMON Collector startup.

- *<V1>* is the name of the master controller inside the OMEGAMON Collector (MSTR).
- *<V2>* is a parameter keyword.
- *<V3>* is the parameter value.

User response:

None.

```
FPEV0243I </1>
COMMAND IGNORED. THE
PE SERVER SUBTASK FOR DB2
SUBSYSTEM </2> HAS ALREADY
BEEN STARTED.
```

Explanation

A PE Server subtask has already been started and is monitoring this DB2 subsystem, The subsequent command issued to start the PE Server subtask for this DB2 subsystem again is ignored.

- *<V1>* is the name of the master controller inside the OMEGAMON Collector (MSTR).
- <V2> is the DB2 subsystem ID.

User response:

FPEV0250I	<v1> EXCEPTION EVENT IFI</v1>
	ERROR. IFI RC <i><v2></v2></i> , REASON
	<v3></v3>

None.

- <V1> is the DB2 subsystem ID.
- <V2> is the IFI return code.
- <V3> is the IFI reason code.

User response

See *DB2 Messages and Codes* (or the corresponding manual of the DB2 version you have installed) for an explanation of the return and reason codes.

FPEV0252I </V1> EXCEPTION EVENT TRACES NOT STARTED

Explanation

No traces have been requested using the EXCEPTIONEVENT command.

• <V1> is the DB2 subsystem ID.

User response

None.

FPEV0254W </1> EXCEPTION EVENT DIV </2> ERROR. RC </3>-</4>

Explanation

None.

- <V1> is the DB2 subsystem ID.
- <V2> is the DIV service.
- *<V3>* is the return code.
- *<V4>* is the reason code.

User response

See *z/OS MVS Programming: Authorized Assembler Services Reference* for an explanation of the return and reason codes.

FPEV0255I </V1> EXCEPTION EVENT RECOVERY DATA SET WRAPPED

Explanation

This message is issued whenever the Exception Event begins to write the data set from the beginning of the physical data set.

• *<V1>* is the DB2 subsystem ID.

User response

None.

FPEV0256I </V1> EXCEPTION EVENT WAITING FOR DB2 INITIALIZATION

Explanation

DB2 has not completed initialization.

• <V1> is the DB2 subsystem ID.

User response

Start DB2 if it has not already been started.

FPEV0258I </br>

FPEV0258I
<V1> RRSAF ERROR WHEN
EXCEPTION EVENT ATTEMPTED
TO CONNECT TO DB2. RC <V2>,
REASON <V3>

Explanation

None.

- <V1> is the DB2 subsystem ID.
- <V2> is the IFI return code.
- <V3> is the IFI reason code.

User response

See *DB2 Messages and Codes* (or the corresponding manual of the DB2 version you have installed) for an explanation of the return and reason codes.

FPEV0259I <V1> RRSAF ERROR WHEN EXCEPTION EVENT ATTEMPTED TO DISCONNECT FROM DB2. RC <V2>, REASON <V3>

Explanation

None.

- <V1> is the DB2 subsystem ID.
- <V2> is the IFI return code.
- <V3> is the IFI reason code.

User response

See *DB2 Messages and Codes* (or the corresponding manual of the DB2 version you have installed) for an explanation of the return and reason codes.

FPEV0261I </2>

Explanation

None.

• <V1> is the DB2 subsystem ID.

None.

FPEV0262W <V1> AUTOMATIC EXCP STARTED WITH ERRORS

Explanation

None.

• <V1> is the DB2 subsystem ID.

User response

See the job log or SYSPRINT for accompanying messages and respective user actions.

FPEV0263E <V1> AUTOMATIC EXCP NOT STARTED - NO VALID THRESHOLD RECORDS

Explanation

None.

• <V1> is the DB2 subsystem ID.

User response

See the job log or SYSPRINT for accompanying messages and respective user actions.

FPEV0264E </V1> MISSING FILE DATA SET NAME FOR AUTOMATIC EXCP ON SERVER INSTANCE </V2>

Explanation

None.

• <V1> is the DB2 subsystem ID.

User response

Specify a data set associated with the AUTOEXCPFILENAME parameter in the subsystem startup data set member (RKD2PAR).

FPEV0266I<V1> EXCEPTION PROCESSINGDIAGNOSTIC DATA:<V2>

Explanation

One of the following occurred:

- The monitored DB2 subsystem did not return IFCID data within a specified amount of time when periodic exception processing requested the data.
- The timed out DB2 is the PWH that did not insert the found exceptions within the specified amount of time.
- *<V1>* is the DB2 subsystem ID.

• <*V2>* specifies whether the timeout happened on the monitored DB2, or on the PWH.

User response

If this message only appears once, then it can be ignored. If it appears many times for one DB2 subsystem, then contact your DB2 administrator.

FPEV0267I </1> EXCEPTION PROCESSING DIAGNOSTIC DATA: RA PRESERVED FOR LATER USE

Explanation

The return area (RA) will be reused for the next DB2 IFI request.

• *<V1>* is the DB2 subsystem ID.

User response

None.

FPEV0268E<V1> PERIODIC EXCEPTION LOG
DATA SET <V2> HAS WRONG
SETTINGS. SETTINGS FOUND:
RECFM = <V3>, LRECL = <V4>

Explanation

The Periodic Exception Log data set was allocated incorrectly.

- <V1> is the DB2 subsystem ID.
- *<V2>* is the data set name.
- <V3> is the record format.
- <V4> is the record length.

User response

Reallocate the Periodic Exception Log data set using the correct attributes.

RECFM

VB LRECL

≥512

FPEV0269E <V1> PERIODIC EXCEPTION FILE DATA SET <V2> HAS WRONG SETTINGS. SETTINGS FOUND: RECFM = <V3>, LRECL = <V4>

Explanation

The Periodic Exception File data set was allocated incorrectly.

- <V1> is the DB2 subsystem ID.
- <V2> is the data set name.

- <V3> is the record format.
- *<V4>* is the record length.

Reallocate the Periodic Exception File data set using the correct attributes.

RECFM

VBS

LRECL

≥32756

FPEV0270E<V1> PERIODIC EXCEPTION
THRESHOLD DATA SET <V2> HAS
WRONG SETTINGS. SETTINGS
FOUND: RECFM = <V3>, LRECL =
<V4>. PERIODIC EXCEPTION
PROCESSING NOT STARTED.

Explanation

The Periodic Exception Threshold data set was allocated incorrectly.

- <V1> is the DB2 subsystem ID.
- <V2> is the data set name.
- <V3> is the record format.
- *<V4>* is the record length.

User response

Reallocate the Periodic Exception File data set using the correct attributes.

RECFM

VB

LRECL

≥255

FPEV0271W <V1> THE FOLLOWING MODIFY COMMAND IS NOT ALLOWED:<V2>

Explanation

The private member configuration is not present for the indicated DB2 subsystem. No Modify commands are allowed. Only Display commands are allowed.

- <V1> is the DB2 subsystem ID.
- *<V2>* is the Modify command that is not allowed.

User response

Configure the DB2 subsystem with the Configuration Tool (formerly ICAT).

FPEV0273I	<v1> PARAMETER DATASET</v1>
	MEMBER <v2> NOT FOUND.</v2>
	MONITORING FOR DB2

SUBSYSTEM <V3> IS ENABLED WITH LIMITED FUNCTIONALITY

Explanation

During OMEGAMON Collector startup a DB2 subsystem was automatically detected and a PE Server subtask was started to monitor the DB2 subsystem. The corresponding parameter dataset member could not be found. Monitoring for the DB2 subsystem is enabled with limited functionality. Only realtime monitoring without DB2 Connect monitoring is supported.

- *<V1>* is the name of the master controller inside the OMEGAMON Collector (MSTR).
- *<V2>* is the name of the RKD2PAR parameter dataset member.
- <V3> is the DB2 subsystem ID.

User response

None, if real-time monitoring with limited functionality is acceptable. Otherwise, configure the indicated DB2 subsystem with the Configuration Tool (formerly ICAT), complete the configuration and restart the OMEGAMON Collector.

FPEV0274E <V1> PARAMETER DATASET MEMBER <V2> NOT FOUND. MONITORING FOR DB2 SUBSYSTEM <V3> IS DISABLED

Explanation

During OMEGAMON Collector startup a PE Server subtask was started to monitor a configured DB2 subsystem, or a Modify command was issued to explicitly start a PE Server subtask. The corresponding parameter dataset member could not be found for a configured DB2 subsystem. The configuration of the OMEGAMON Collector is not complete. Monitoring for the DB2 subsystem is disabled.

- *<V1>* is the name of the master controller inside the OMEGAMON Collector (MSTR).
- *<V2>* is the name of the RKD2PAR parameter dataset member.
- <V3> is the DB2 subsystem ID.

User response

Configure the indicated DB2 subsystem with the Configuration Tool (formerly ICAT), complete the configuration and restart the OMEGAMON Collector.

FPEV0275E<V1> ERROR WHEN PREPARING
PE SERVER SUBTASK.

MONITORING FOR DB2 SUBSYSTEM <V2> IS DISABLED

Explanation

During OMEGAMON Collector startup the preparation for the attach of a PE Server subtask failed. Monitoring for the DB2 subsystem is disabled.

- *<V1>* is the name of the master controller inside the OMEGAMON Collector (MSTR).
- *<V2>* is the DB2 subsystem ID.

User response

Check the job log for preceding error messages, correct the reported errors and restart the OMEGAMON Collector.

FPEV0303S FPEV03

Explanation

None.

- <V1> is the DB2 subsystem ID.
- <V2> is the DIV service.
- *<V3>* is the return code.
- *<V4>* is the reason code.

User response

See *MVS Messages and Codes* for an explanation of the return and reason codes. Check the log for preceding messages or abend codes. If the problem cannot be corrected and recurs, contact IBM support.

FPEV0400I	<v1> USER MANAGER TASK</v1>
	STARTED

Explanation

None.

• <V1> is the DB2 subsystem ID.

User response

None.

FPEV0401I </V1> USER MANAGER TASK ENDED

Explanation

None.

• <V1> is the DB2 subsystem ID.

User response

None.

FPEV0402E <V1> EXCEPTION EVENT TASK TERMINATED. RC <V2>

Explanation

None.

- <V1> is the DB2 subsystem ID.
- <V2> is the return code.

User response

Check the log for preceding messages or abend codes. If the problem cannot be corrected and recurs, contact IBM support.

FPEV0403E<V1> EXCEPTION EVENT TASK
ERROR. RC <V2>

Explanation

None.

- <V1> is the DB2 subsystem ID.
- *<V2>* is the return code.

User response

Check the log for preceding messages or abend codes. If the problem cannot be corrected and recurs, contact IBM support.

 FPEV0404E
 <V1> EXCEPTION EVENT TASK

 DID NOT RESPOND TO
 TERMINATION REQUEST

Explanation

None.

• <V1> is the DB2 subsystem ID.

User response

None.

FPEV0405E

</1>
<V1> CONNECTION BY USER </2>
FAILED, NO AUTHORITIES FOUND

Explanation

The user must have MONITOR1 or MONITOR2 privileges to use the online monitor.

If external security (RACF) is used to secure DB2 resources, the user or assigned group does not have read access for the corresponding profiles. If DB2 internal security is used to secure DB2 resources, no corresponding entry for the user or assigned group exists in SYSIBM.SYSUSERAUTH.

- <V1> is the DB2 subsystem ID.
- <V2> is the user ID.

System action:

The PE Server subtask does not support monitoring for the unauthorized user ID.

User response

Grant the required authority to the user or a group the user is assigned to. Refer to *Installation and Configuration*.

FPEV0406E <V1> CONNECTION BY USER <V2> FAILED DUE TO SQL ERROR <V3> <V4>

Explanation

None.

- <V1> is the DB2 subsystem ID.
- <V2> is the user ID.
- <V3> is either or blank.
- <*V*4> is the SQL error code.

User response

See *DB2 Messages and Codes* (or the corresponding manual of the DB2 version you have installed) for an explanation of the SQL code.

FPEV0408E <V1> PERIODIC EXCEPTION TASK FOR USER <V2> DID NOT RESPOND TO TERMINATION REQUEST.

Explanation

The user requested termination of periodic exception, but the task did not respond to the termination request. The periodic exception task can be forced to be terminated by stopping the Data Server subtask.

- <V1> is the DB2 subsystem ID.
- <V2> is the user ID.

User response

Stop and restart the Data Server subtask using the MODIFY command.

FPEV0409I </V1> PERIODIC EXCEPTION PROCESSING TASK STARTED FOR USER </V2>.

Explanation

The periodic exception task started for the user who requested periodic exception processing.

- *<V1>* is the DB2 subsystem ID.
- <V2> is the user ID.

User response

None.

FPEV0410I </1>
FPEV0410I
PROCESSING TASK STOPPING
FOR USER

Explanation

The periodic exception task stopped for the user who requested the termination of periodic exception processing.

- *<V1>* is the DB2 subsystem ID.
- *<V2>* is the user ID.

User response

None.

FPEV0411W <V1> PERIODIC EXCEPTION TASK DID NOT RESPOND TO DEACTIVATION REQUEST.

Explanation

A periodic exception task continues monitoring threshold exceptions although a user requested to stop periodic exception processing.

• <V1> is the DB2 subsystem ID.

User response

Retry to deactivate periodic exception processing. If the problem persists, terminate periodic exception processing.

```
FPEV0412I </PERIODIC EXCEPTION
PROCESSING DEACTIVATED FOR
USER </P>
```

Explanation

A periodic exception task discontinued to monitor threshold exceptions for the user who requested to stop periodic exception processing.

• <V1> is the DB2 subsystem ID.

User response

FPEV0413I

<V1> PERIODIC EXCEPTION PROCESSING ACTIVATED FOR USER <V2>

Explanation

A periodic exception task started to monitor threshold exceptions for the user who requested to start periodic exception processing.

- *<V1>* is the DB2 subsystem ID.
- <V2> is the user ID.

User response

None.

FPEV0414I </br>

<V1> THRESHOLD DATA SET FOR
USER <V2> CAUSED PARSE
WARNINGS. WARNING: <V3>,
COUNTER: '<V4>'X

Explanation

A periodic exception task was requested to monitor a given set of thresholds and the specified threshold set contains counters that are not supported by periodic exception processing.

- <V1> is the DB2 subsystem ID.
- <V2> is the user ID.
- *<V3>* is the reason for the error.
- <*V*4> is the identifier for the counter.

User response

Correct the provided threshold set and retry.

FPEV0415I </br>

<V1> DUMP FOR THRESHOLD SET

IS WRITTEN FOR FURTHER

ANALYSIS. DIAGNOSTICS: TABLE

ADDR <F2>, TABLE COUNT <F3>.

Explanation

The periodic exception task detected an error in the provided threshold set and starts to dump data for further analysis. The message is preceded by message FPEV0414I.

- <V1> is the DB2 subsystem ID.
- <F2> is the user ID.
- *<F3>* is the reason for the error.

User response

Save the Performance Expert log (SYSPRINT) and dump for further analysis by IBM. Correct the provided threshold set and retry.

FPEV0416E

<V1> EXCEPTION PROCESSING USER EXIT MODULE <V2> NOT FOUND. EXIT DISABLED

Explanation

The indicated module was not found when the exception processing user exit was called.

- <V1> is the DB2 subsystem ID (DB2SSID).
- <V2> is the name of the module.

User response

Try to retrieve and replace the indicated module from a backup version, or contact IBM support.

FPEV0417E <V1> SPECIFIED EXCEPTION LOG DATA SET '<V2>' COULD NOT BE ACCESSED. SEE JOB LOG FOR DETAILS

Explanation

None.

- <V1> is the DB2 subsystem ID.
- <V2> is the name of the Exception Log data set.

User response

Specify a data set that exists and is accessible.

FPEV0418E<V1> SPECIFIED EXCEPTION FILEDATA SET '<V2>' COULD NOT BEACCESSED. SEE JOB LOG FORDETAILS

Explanation

None.

- <V1> is the DB2 subsystem ID.
- <V2> is the name of the Exception File data set.

User response

Specify a data set that exists and is accessible.

FPEV0419E <V1> SPECIFIED EXCEPTION THRESHOLD DATA SET '<V2>' COULD NOT BE ACCESSED. SEE JOB LOG FOR DETAILS

Explanation

- <V1> is the DB2 subsystem ID.
- *<V2>* is the name of the exception threshold data set.

Specify a data set that exists and is accessible.

FPEV0450I INITIALIZING COMMON SERVICES

Explanation

An informational message.

FPEV0451I	SUBSCRIBING COMMON
	SERVICES

Explanation

An informational message.

FPEV0452I	TERMINATING COMMON
	SERVICES

Explanation

An informational message.

FPEV0453I	UNSUBSCRIBING COMMON
	SERVICES

Explanation

An informational message.

FPEV0454I COMMON SERVICES PARTIALLY TERMINATED

Explanation

An informational message.

FPEV0455S COMMON SERVICES INITIALIZATION FAILED

Explanation

A fatal error has occurred.

User response

Contact IBM support.

FPEV0503W <V1> SIZE OF HISTORY DATA SET IS CHANGED TO <V2> BECAUSE SPACE ALLOCATION REQUEST COULD NOT BE FULLY ACCOMPLISHED.

Explanation

DADSM EXTEND processing tried to allocate the next extent for the history data set but this request could not be accomplished.

• <V1> is the DB2 subsystem ID.

 <V2> is the new maximum number of 4 KB-pages of the history data set. The new value is less than the value that is specified in the SHDATASETSIZE startup parameter for the Data Server.

Check the SYSLOG data set and locate the FPEV0503W message. It should be accompanied by the system message IEC070I *rc-ccc*, ..., where *rc* is the reason code and *ccc* is the Problem Determination Function (PDF) code. These codes will help to identify the cause of the problem. Examples for *rc-ccc* are:

- 204-211 means the maximum number of extents has been reached because of a lack of space or space fragmentation problem
- 104-204 means no more volumes are available on which to allocate space.

User response

It is recommended that you reallocate the history data set to permit allocation of as many pages as are specified in the SHDATASETSIZE startup parameter. You might have to perform space defragmentation or use a separate storage class before the reallocation. To reallocate the history data set, perform the following:

- 1. Stop the OMEGAMON Collector started task.
- 2. Delete the VSAM cluster of the history data set by using the DELETE command of the IDCAMS utility.
- 3. Define the cluster by using the DEFINE CLUSTER command of the IDCAMS utility. Use the parameters VOLUMES, STORAGECLASS if enormous quantity of space is supposed to be allocated.

FPEV0504W <V1> HISTORY DATA SET IS NOT PRESENT

Explanation

None.

• *<V1>* is the DB2 subsystem ID.

User response

Either create a history data set or remove the SHDATASETSIZE parameter using the Configuration Tool (formerly ICAT).

FPEV0505W <V1> HISTORY MANAGER NOT COLLECTING DATA

Explanation

History Manager is not collecting data for the Db2 subsystem (*<V1>*) shown in the message.

Check the log for preceding messages.

Note: If history data is not being collected for the Db2 subsystem indicated in the message, you can disregard message FPEV0505W.

FPEV0507I </V1> HISTORY MANAGER TASK STARTED

Explanation

The snapshot history for the identified DB2 subsystem is successfully initialized.

• <V1> is the DB2 subsystem ID.

User response

None.

FPEV0508I <V1> HISTORY MANAGER TASK ENDED

Explanation

None.

• <V1> is the DB2 subsystem ID.

User response

None.

FPEV0509I FPEV0509IINDEX FROM HISTORY DATA SET

Explanation

None.

• *<V1>* is the DB2 subsystem ID.

User response

None.

FPEV0511I </V1> HISTORY DATA SET WRAPPED, <V2> INTERVALS STORED

Explanation

The history data exceeded the size of the history data set. The history data set was therefore wrapped. New history data will overwrite the earliest history data stored in the data set.

- <V1> is the DB2 subsystem ID.
- *<V2>* is the number of intervals (logical snapshots) stored when the history data set gets wrapped.

User response

None.

FPEV0513W </V1> RETURN AREA LARGER THAN DATA SET, SOME HISTORY DATA LOST

Explanation

The amount of data returned from DB2 for a particular history interval was larger than the allocated size of the history data set, and was lost.

<V1> is the DB2 subsystem ID.

User response

If the problem occurs frequently, use the Configuration Tool (formerly ICAT) and set the SHDATASETSIZE startup parameter to a larger value to allocate a larger history data set.

FPEV0515W<V1> HISTORY DATA SET SIZE
CHANGED TO <V2> PAGES

Explanation

The history data set cannot be made smaller than the space already used.

- <V1> is the DB2 subsystem ID.
- <V2> is the new maximum size of the history data set.

User response

None.

FPEV0518S <V1> HISTORY MANAGER TASK TERMINATED

Explanation

None.

<V1> is the DB2 subsystem ID.

User response

If history manager restart fails, restart the Data Server. If the problem recurs, contact IBM support.

FPEV0519S </V1> ERROR OCCURRED DURING HISTORY INDEX INITIALIZATION

Explanation

Some or all of the history data set has been corrupted.

• <V1> is the DB2 subsystem ID.

Reallocate the history data set using the Configuration Tool (formerly ICAT)-generated job, changing its size to correspond with the value specified in the SHDATASETSIZE startup parameter. If the problem recurs, contact IBM support.

FPEV0520W <V1> HISTORY MANAGER WAITING FOR DB2 INTERFACE INITIALIZATION

Explanation

Either DB2 has not started or the Monitor trace is not active.

• <V1> is the DB2 subsystem ID.

User response

Start DB2 and the Monitor trace.

FPEV0521I </1> HISTORY MANAGER COLLECTING DATA

Explanation

None.

• <V1> is the DB2 subsystem ID.

User response

None.

FPEV0522I </V1> HISTORY DATA SET SIZE IS TOO SMALL

Explanation

The OMEGAMON Collector detected that the size of the history data set, specified in the SHDATASETSIZE startup parameter, is too small to store even two logical snapshots (intervals). The message continues to be repeatedly issued, and an entry is written to the OMEGAMON Collector SYSPRINT log, each time after one current interval is stored. When further storing is not possible because of the size limitation, the History Manager task stops to avoid a corruption of the data and indexes in the history data set.

• <V1> is the DB2 subsystem ID.

User response

Use the Configuration Tool (formerly ICAT) and increase the SHDATASETSIZE startup parameter value to a reasonable size, based on the recommendations given in *Installation and Configuration* and the statistics provided by message FPEV0511I. Reallocate the history data set, changing its size so that it corresponds with the value specified in SHDATASETSIZE.

FPEV0523W <V1> INTERNAL BUFFER OVERFLOW OCCURRED DURING PROCESSING OF DB2 CONNECT DATA. RC <V2>, REASON <V3>

Explanation

The History Manager detected that one of its internal buffers was too small to hold current DB2 Connect data. As a result, part of the DB2 Connect data was not processed.

- <V1> is the DB2 subsystem ID.
- <V2> is the return code.
- <V3> is the reason code.

User response

If this error occurs, it is recommended that you contact IBM support. Proceed as follows:

- 1. Stop the OMEGAMON Collector.
- 2. Collect the data outlined in <u>"When you contact IBM</u> <u>support" on page 8</u>. Ensure that you save the history data, using the IDCAMS REPRO function. If you need assistance with the IDCAMS REPRO function, contact IBM support.
- 3. Restart the OMEGAMON Collector.

FPEV0552S <V1> HISTORY MANAGER DIV <V2> ERROR. RC <V3>-<V4>

Explanation

There is a problem with the history data set.

- <V1> is the DB2 subsystem ID.
- *<V2>* is the DIV function requested.
- *<V3>* is the return code.
- *<V4>* is the reason code.

User response

See *z/OS MVS Programming: Authorized Assembler Services Reference* for an explanation of the return and reason codes. Check the log for preceding messages or abend codes. If the problem persists, contact IBM support.

FPEV0553W	<v1> DB2 REPORTED IFI ERROR</v1>
	(RC <v2>, RS <v3>). CURRENT</v3></v2>
	HISTORY SNAPSHOT DOES NOT
	CONTAIN ALL DATA FOR THIS DB2

The History Manager requested data from DB2 and detected an IFI error. If data has been returned by DB2, it is saved to the History data set or History data space, but it does not contain all requested data.

- <V1> is the DB2 subsystem ID.
- *<V2>* is the IFI return code.
- <V3> is the IFI reason code.

User response

Check the status of DB2 and correct the DB2 problem. See *DB2 Messages and Codes* (or the corresponding manual of the DB2 version you have installed) for an explanation of the return and reason codes. If the problem persists, contact IBM support.

FPEV0555W </V1> DB2 REPORTED INACTIVE MONITOR TRACE. CURRENT HISTORY SNAPSHOT NOT SAVED. ISSUE "START TRACE(MON)" COMMAND

Explanation

The History Manager requested data from DB2 and detected that Monitor trace is not active. An active Monitor trace is necessary to receive performance data for History. No data was saved to the History data set or History data space.

• *<V1>* is the DB2 subsystem ID.

User response

Issue the DB2 command **START TRACE (MON)** manually. If the problem persists, stop the traces on the member and restart Monitor trace. If the problem persists, contact IBM support.

Explanation

The Performance Expert DB2 IFI return area is not large enough to store all the returned DB2 data for a history manager IFI READS request. Some data got lost. This can happen if you are requesting a data sharing group wide snapshot of the whole data sharing group for history saving.

• <V1> is the DB2 subsystem ID.

User response

None required. However, you can limit the amount of data requested from DB2 by using the Configuration

Tool (formerly ICAT) and specifying one or more history qualifiers (HQx) as Data Server startup parameters. For example, the specification of HQ1=(PL=CICS*, PL=MANUFACT, PL=HR*) invokes multiple IFI READS requests. However, depending on the number of history qualifiers (HQx) and how you specify them, a thread can match more than one qualification, multiple thread data can be collected, and problems can occur when past data is viewed.

FPEV0560E<V1> DB2 RETURNED INCORRECTDATA. REQUEST CANCELED

Explanation

Incorrect READS data was found, so the request to retrieve data was canceled.

<V1> is the DB2 subsystem ID.

User response

If the error recurs, trace the problem using the Data Server trace (tracelevel=36) and contact IBM support. Keep the archived SVC dump titled *INCORRECT RA -DB2I* and all JES outputs of OMEGAMON Collector Started Task for further analysis by IBM support.

FPEV0561E </V1> DB2 MEMBER </V2> IS TEMPORARILY OUT OF MEMORY (RS </V3>). CURRENT HISTORY SNAPSHOT DOES NOT CONTAIN ALL DATA FOR THIS MEMBER

Explanation

The History Manager requested group scope data from DB2 and detected that member $\langle V2 \rangle$ is temporarily out of memory (DB2 IFI code $\langle V3 \rangle$). The data is saved to the History data set or History data space, but it does not contain data for all group members.

- <V1> is the DB2 subsystem ID.
- <*V2>* is the DB2 member in this group reporting the problem.
- <V3> is the DB2 IFI reason code.

User response

Check the status of DB2 group member *<V2>* in this group and correct the DB2 problem. See *DB2 Messages and Codes* (or the corresponding manual of the DB2 version you have installed) for an explanation of the return and reason codes. If the problem persists, contact IBM support.

FPEV0562E </V1> DB2 IS TEMPORARILY OUT OF MEMORY (RS <V2>). CURRENT HISTORY SNAPSHOT DOES NOT CONTAIN ALL DATA FOR THIS DB2

The History Manager requested data from DB2 and detected that this DB2 subsystem is temporarily out of memory. If data has been returned by DB2, it is saved to the History data set or History data space, but it does not contain all requested data.

- <V1> is the DB2 subsystem ID.
- <*V*2> is the DB2 IFI reason code.

User response

Check the status of DB2 subsystem and correct the DB2 problem. See *DB2 Messages and Codes* (or the corresponding manual of the DB2 version you have installed) for an explanation of the reason code. If the problem persists, contact IBM support.

FPEV0563E </V1> DB2 MEMBER <V2> REPORTED AN INTERNAL ABEND (RS <V3>). CURRENT HISTORY SNAPSHOT DOES NOT CONTAIN ALL DATA FOR THIS MEMBER

Explanation

The History Manager requested group scope data from DB2 and detected an internal abend in member $\langle V2 \rangle$. The data is saved to the History data set or History data space, but it does not contain data for all group members.

- <V1> is the DB2 subsystem ID.
- <*V2>* is the DB2 member in this group reporting the problem.
- <V3> is the DB2 IFI reason code.

User response

Contact IBM support. See *DB2 Messages and Codes* (or the corresponding manual of the DB2 version you have installed) for an explanation of the reason code.

FPEV0564E <V1> DB2 REPORTED AN INTERNAL ABEND (RS <V2>). CURRENT HISTORY SNAPSHOT DOES NOT CONTAIN ALL DATA FOR THIS DB2

Explanation

The History Manager requested data from DB2 and detected an internal abend in DB2. If data has been returned by DB2, it is saved to the History data set or History data space, but it does not contain all requested data.

- <V1> is the DB2 subsystem ID.
- <V2> is the DB2 IFI reason code.

User response

Contact IBM support. See *DB2 Messages and Codes* (or the corresponding manual of the DB2 version you have installed) for an explanation of the reason code.

FPEV0565E </V1> DB2 MEMBER </2> REPORTED AN UNEXPECTED CONDITION (RS </3>). CURRENT HISTORY SNAPSHOT DOES NOT CONTAIN ALL DATA FOR THIS MEMBER

Explanation

The History Manager requested group scope data from DB2, and DB2 itself detected an unexpected condition within DB2. The data is saved to the History data set or History data space, but it does not contain data for all group members.

- *<V1>* is the DB2 subsystem ID.
- *<V2>* is the DB2 member in this group reporting the problem.
- *<V3>* is the DB2 IFI reason code.

User response

Check the status of DB2 group member *<V2>* in this group and correct the DB2 problem. See *DB2 Messages and Codes* (or the corresponding manual of the DB2 version you have installed) for an explanation of the reason code. If the problem persists, contact IBM support.

FPEV0566E	<v1> DB2 REPORTED AN</v1>
	UNEXPECTED CONDITION (RS
	<v2>). CURRENT HISTORY</v2>
	SNAPSHOT DOES NOT CONTAIN
	ALL DATA FOR THIS DB2

Explanation

The History Manager requested data from DB2, and DB2 itself detected an unexpected condition within DB2. If data has been returned by DB2, it is saved to the History data set or History data space, but it does not contain all requested data.

- <V1> is the DB2 subsystem ID.
- <V2> is the DB2 IFI reason code.

User response

Check the status of the DB2 subsystem and correct the DB2 problem. Refer to *DB2 Messages and Codes* (or the corresponding manual of the DB2 version you have installed) for an explanation of the reason code. If the problem persists, contact IBM support.

FPEV0567W

<V1> DB2 MEMBER <V2> REPORTED IFI ERROR (RC <V3>, RS <V4>). CURRENT HISTORY SNAPSHOT DOES NOT CONTAIN ALL DATA FOR THIS MEMBER

Explanation

The History Manager requested group scope data from DB2 and detected an IFI return code. The data is saved to the History data set or History data space, but it does not contain data for all group members.

- <V1> is the DB2 subsystem ID.
- *<V2>* is the DB2 member in this group reporting the problem.
- <*V*3> is the DB2 IFI return code.
- *<V4>* is the DB2 IFI reason code.

User response

Check the status of the DB2 group member $\langle V2 \rangle$ in this group and correct the DB2 problem. See *DB2 Messages and Codes* (or the corresponding manual of the DB2 version you have installed) for an explanation of the return and reason codes. If the problem persists, contact IBM support.

FPEV0568W	<v1> DB2 MEMBER <v2></v2></v1>
	REPORTED INACTIVE MONITOR
	TRACE. CURRENT HISTORY
	SNAPSHOT DOES NOT CONTAIN
	DATA FOR THIS MEMBER. ISSUE
	"START TRACE(MON)" COMMAND

Explanation

The History Manager requested group scope data from DB2 and detected that Monitor trace is not active at group member $\langle V2 \rangle$. An active Monitor trace is necessary to receive performance data for history. No data for this member was saved to the History data set or History data space.

- <V1> is the DB2 subsystem ID.
- <*V*2> is the DB2 member in this group reporting the problem.

User response

Issue the DB2 Command **START TRACE (MON)** manually on member $\langle V2 \rangle$. If the problem persists stop the traces on the member and restart the Monitor trace. If the problem persists, contact IBM support.

FPEV0570I </UN>
SIZE OF HISTORY DATA SET
HAS BEEN CHANGED. OLD DATA
SET IS ARCHIVED. PLEASE WAIT

Explanation

The server detected that the specified size for the history data set does not match the size of the allocated data set. The size might have been changed in the server parameters, using the Configuration Tool (formerly ICAT). The history data set is archived and a new data set with the new size allocated.

<V1> is the DB2 subsystem ID.

User response

None.

```
FPEV0571I 
V1> OLD HISTORY DATA SET
V2> SUCCESSFULLY ARCHIVED
```

Explanation

The old history data set was successfully archived and a new one was created.

- <V1> is the DB2 subsystem ID.
- *<V2>* is the name of the archived data set.

User response

If you are asked by IBM support to keep the archived data set for further problem analysis, use the REPRO command of the IDCAMS utility to save the data set.

FPEV0572E <*V1>* ARCHIVING OF OLD HISTORY DATASET FAILED. SEE JOB LOG FOR DETAILS

Explanation

The old history data set could not be archived.

• <V1> is the DB2 subsystem ID.

User response

Refer to SYSPRINT of the OMEGAMON Collector started task for more details and try to solve the problem. Restart the OMEGAMON Collector.

```
FPEV0573I<V1> INCONSISTENCY FOUND IN<br/>SNAPSHOT HISTORY DATASET.<br/>REASON <V2>
```

Explanation

When an existing Snapshot History data set is loaded during initialization of the snapshot history monitoring function, the snapshots are checked for consistency and integrity. The check failed with reason code *<V2>*. Possible reason codes are:

20

Maximum record length exceeded.

24

Invalid product section offset.

28

Product section not contained in record.

32

Product section exceeds end of record.

36

Invalid product section length.

40

Invalid type.

44

Invalid data.

48

Unsupported Db2 release.

- <V1> is the Db2 subsystem ID.
- <*V*2> is the reason code.

User response

If this message persists, terse the archive data set, open a PMR, and contact IBM Software Support for further assistance. Message FPEV0571I will provide the name of the archive data set.

FPEV0574I </1>
SNAPSHOT HISTORY
DATASET CANNOT BE USED. IT IS
ARCHIVED. PLEASE WAIT.

Explanation

Loading of an existing Snapshot History data set failed during initialization of the snapshot history manager. The data set cannot be used as current Snapshot History data set. The data set is being archived.

• <V1> is the DB2 subsystem ID.

User response

If the error recurs, trace the problem using the Data Server trace (tracelevel=128) and contact IBM support. Keep the archived Snapshot History data set for further analysis by IBM support.

FPEV0600I<V1> CPU PARALLELISM DATA
COLLECTION STARTED

<V1> CPU PARALLELISM DATA

COLLECTION STOPPED

Explanation

• <V1> is the DB2 subsystem ID.

User response

None.

FPEV0601I

Explanation

• *<V1>* is the DB2 subsystem ID.

User response

None.

```
FPEV0608E <V1> CPU PARALLELISM DATA
COLLECTION - NO STORAGE
AVAILABLE
```

Explanation

The storage size that is allocated to store monitoring data of the child thread exceeded.

Default value: 20 MB Minimum value: 5 MB Maximum value 50 MB

New incoming monitoring data is discarded. The processing of existing monitoring data continues.

• <V1> is the DB2 subsystem ID.

User response

Specify a value between 5 and 50 for the configuration parameter CPDATASIZE and restart the CPU parallelism data collection.

FPEV0610I<V1> USER AUTHORIZATIONTASK STARTED

Explanation

None.

• <V1> is the DB2 subsystem ID.

User response

None.

```
FPEV0611I </V1> USER AUTHORIZATION
TASK ENDED
```

Explanation

None.

• <V1> is the DB2 subsystem ID.

User response

None.

FPEV0612E </V1> USER AUTHORIZATION TASK DID NOT RESPOND TO TERMINATION REQUEST

When the Data Server was stopped, the user authorization task did not end correctly.

• *<V1>* is the DB2 subsystem ID.

User response

None.

FPEV0613I </V1> USER AUTHORIZATION EXIT INITIALIZATION PHASE TERMINATED WITH RC </V2>

Explanation

The user authorization exit was terminated during its initialization phase because it returned a nonzero return code.

- <V1> is the DB2 subsystem ID.
- *<V2>* is the return code passed by the authorization exit.

User response

Check the user authorization exit and restart the Data Server.

FPEV0614I </V1> UNRECOVERABLE ERROR IN USER AUTHORIZATION EXIT. STANDARD OMEGAMON XE DB2 PE AUTHORIZATION IS USED.

Explanation

The user authorization exit was terminated during its decide phase because it returned a return code other than 0 or 4. Standard Performance Expert authorization is used for further requests.

• <V1> is the DB2 subsystem ID.

User response

Check the user authorization exit and restart the Data Server.

FPEV0629I </1> CPU PARALLELISM DATA COLLECTION DID NOT START YET. THE COMMAND IS IGNORED.

Explanation

A **MODIFY** command is used to stop the CPU parallelism data collection, however, the CPU parallelism data collection already stopped.

<V1> is the DB2 subsystem ID.

System action:

None.

User response:

None.

FPEV0630I

Explanation

A **MODIFY** command is used to start the CPU parallelism data collection, however, the CPU parallelism data collection is already active.

<V1> is the DB2 subsystem ID.

System action:

None.

User response:

None.

FPEV0631I </V1> RESTART CPU PARALLELISM DATA COLLECTION FOR NEW DATA SPACE SIZE TO TAKE EFFECT.

Explanation

A **MODIFY** command is used to change the size of the data space that is used to store monitoring data of child threads.

<V1> is the DB2 subsystem ID.

System action:

The size of the data space is not changed immediately. The next time the CPU parallelism data collection is started or restarted, the new size is used.

User response:

Restart the CPU parallelism data collection.

FPEV0632E <V1> CPU PARALELLISM DATA COLLECTION ERROR. RC=<V2>, REASON=<V3>

Explanation

An error occurred when collecting CPU parallelism data.

- <V1> is the DB2 subsystem ID.
- *<V2>* is the return code of the component where the error occurred.
- *<V3>* is the reason code that is associated with the error situation.

System action:

None.

User response:

If the error recurs, trace the problem by using the data server trace (tracelevel=1) and contact IBM support.

FPEV0633I </1>

- <V1> is the DB2 subsystem ID.
- *<V2>* is the current setting of the CPMON configuration parameter.

System action:

None.

User response: None.

FPEV0634I </1>

Explanation

- <V1> is the DB2 subsystem ID.
- *<V2>* is the current setting of the CPDATASIZE configuration parameter.

System action:

None.

User response:

None.

FPEV0701S

GETMAIN FAILURE FOR <V1>. RC <V2>

Explanation

There was insufficient storage available.

- <V1> is the area being obtained.
- *<V2>* is the return code.

User response

Increase the region size and restart the OMEGAMON Collector.

FPEV0818S </V1> INVALID REQUEST TYPE </V2> IN RQE RECEIVED. COMPONENT </V3>

Explanation

The Data Server DB2 interface component has received an invalid request.

- *<V1>* is the DB2 subsystem ID.
- <*V*2> is the request type that was found not valid.
- *<V3>* is an internal identifier that is used by IBM for maintenance purposes.

User response

Restart the client. If the error recurs, contact IBM support.

FPEV0819S	<v1> <v2> NO RH PASSED TO</v2></v1>
	COMPONENT <v3></v3>

Explanation

The Data Server DB2 interface component has received a invalid request header.

- <V1> is the DB2 subsystem ID.
- <*V2>* is the number of the session manager.
- *<V3>* is an internal identifier that is used by IBM for maintenance purposes.

User response

Restart the client. If the error recurs, contact IBM support.

FPEV0820I (<V1>) <V2> <V3> CONTROL FLOW <V4> <V5> <V6>

Explanation

This is an internal trace message from the Data Server APPC host server.

- <V1> is the time when this message was written.
- <V2> is the DB2 subsystem ID.
- *<V3>* is the number of the session manager.
- *<V4>* is the trace text.
- *<V5>* is an internal variable of the Data Server.
- *<V6>* is an internal variable of the Data Server.

User response

None.

FPEV0821I </V1> </2> BUFFER CONTENT </V3>-</V4>-</V5>-</V6>

Explanation

This is an internal trace message from the Data Server APPC host server.

- <V1> is the DB2 subsystem ID.
- *<V2>* is the number of the session manager.
- <V3> is an excerpt of main storage that was traced.
- <V4> is an excerpt of main storage that was traced.
- <V5> is an excerpt of main storage that was traced.
- <V6> is an excerpt of main storage that was traced.

User response

None.

FPEV0850I </V1> DATA SERVER MAIN TASK STARTED

None.

• <V1> is the DB2 subsystem ID.

User response

None.

FPEV0851I </1> DATA SERVER MAIN TASK ENDED

Explanation

None.

• <V1> is the DB2 subsystem ID.

User response

None.

FPEV0852S </V1> DATA SERVER MAIN TASK ENDED DUE TO ERROR

Explanation

None.

• <V1> is the DB2 subsystem ID.

User response

Check the log for preceding messages or abend codes. If the problem cannot be corrected and recurs, contact IBM support.

FPEV0853I	(<v1>) <v2> <v3> CONTROL FLOW</v3></v2></v1>
	<v4> <v5> <v6></v6></v5></v4>

Explanation

This is an internal trace message from the Data Server APPC host server.

- *<V1>* is the time when this message was written.
- <V2> is the DB2 subsystem ID.
- *<V3>* shows the last four characters of the module name.
- <V4> is the trace text.
- <V5> is an internal variable of the Data Server.
- <V6> is an internal variable of the Data Server.

User response

None.

FPEV0854I </1> </2>-<

Explanation

This is an internal trace message from the Data Server.

- <V1> is the DB2 subsystem ID.
- <V2> is an excerpt of main storage that was traced.
- <V3> is an excerpt of main storage that was traced.
- <V4> is an excerpt of main storage that was traced.
- <V5> is an excerpt of main storage that was traced.
- <V6> is an excerpt of main storage that was traced.

User response

None.

FPEV0881E </V1> KEYWORD </2> WAS SPECIFIED MORE THAN ONCE

Explanation

The Data Server startup parameter $\langle V2 \rangle$ was specified more than once, but is allowed only once.

- <V1> is the DB2 subsystem ID.
- *<V2>* is the startup parameter, that was specified more than once.

User response

Ensure that keyword *<V2>* is specified only once in the Data Server parmlib RKD2PAR.

FPEV1104S <V1> INTERNAL ERROR IN AUTHORIZATION TASK. NUMBER <V2>, CODE <V3>

Explanation

An internal error has occurred.

- <V1> is the DB2 subsystem ID.
- *<V2>* is an internal error number that identifies the error.
- *<V3>* is an internal error code that identifies the error.

User response

Stop and restart the Data Server using the MODIFY command. If the problem recurs, contact IBM support.

FPEV1130I (<V1>) <V2> <V3> CONTROL FLOW <V4> <V5> <V6>

Explanation

This is an internal trace message from the authorized address space.

• *<V1>* is the time when this message was written.

- <V2> is the DB2 subsystem ID.
- <V3> is the user ID.
- *<V4>* is a variable trace text.
- <V5> is an internal variable of the Data Server.
- <V6> is an internal variable of the Data Server.

None.

FPEV1131I </V1> </2>-</V3>-</V4>-</V5> | </04>

Explanation

This is an internal trace message from the authorized address space.

- <V1> is the DB2 subsystem ID.
- <V2> is an excerpt of main storage that was traced.
- <V3> is an excerpt of main storage that was traced.
- <V4> is an excerpt of main storage that was traced.
- <V5> is an excerpt of main storage that was traced.
- <V6> is an excerpt of main storage that was traced.

User response

None.

FPEV1132I </V1> USER AUTHORIZATION MAIN TASK STARTED

Explanation

None.

• <V1> is the DB2 subsystem ID.

User response

None.

FPEV1133I </Pre>
Contemporation
Co

Explanation

None.

• <V1> is the DB2 subsystem ID.

User response

None.

FPEV1134S

<V1> USER AUTHORIZATION MAIN TASK ENDED DUE TO ERROR

Explanation

None.

• <V1> is the DB2 subsystem ID.

User response

Check the log for preceding messages or abend codes. If the problem cannot be corrected and recurs, contact IBM support.

FPEV1135I <V1> - AUTHORIZATION ADDRESS SPACE TRACE=<V2>

Explanation

This message is displayed in response to a DISPLAY command.

- <V1> is the DB2 subsystem ID.
- *<V2>* is:

OFF

The authorized address space trace is inactive.

ON

The authorized address space trace is active.

User response

None.

Explanation

When the Data Server was stopped, the authorization main task did not end correctly.

• <V1> is the DB2 subsystem ID.

User response

None.

FPEV1141I<V1> AUTHORIZATION ADDRESSSPACE INFORMATION - BEGIN

Explanation

This message is displayed in response to a DISPLAY command.

<V1> is the DB2 subsystem ID.

User response

None.

FPEV1142I </V1> AUTHORIZATION ADDRESS SPACE INFORMATION - END

This message is displayed in response to a DISPLAY command.

• *<V1>* is the DB2 subsystem ID.

User response

None.

FPEV1144I <*V1> <V2> <V3>*

Explanation

This message is displayed in response to a DISPLAY command.

- <V1> is the DB2 subsystem ID.
- *<V2>* is the user ID of an active user.
- <V3> is the group ID of an active user.

User response

None.

FPEV1145I	<v1> USER-ID GROUP-ID</v1>

Explanation

This message is displayed in response to a DISPLAY command.

• <V1> is the DB2 subsystem ID.

User response

None.

FPEV1146I

(<V1>) <V2> <V3> CONTROL FLOW <V4> <V5> <V6>

Explanation

This is an internal trace message from the application services.

- <V1> is the time when this message was written.
- <*V*2> is the DB2 subsystem ID.
- <V3> is the user ID.
- <V4> is a variable trace text.
- <*V*5> is an internal variable of the Data Server.
- <V6> is an internal variable of the Data Server.

User response

None.

FPEV1147I <*V1> <V2>-<V3>-<V4>-<V5>* | *<V6>*|

Explanation

This is an internal trace message from the application services.

- <V1> is the DB2 subsystem ID.
- <V2> is an excerpt of main storage that was traced.
- <V3> is an excerpt of main storage that was traced.
- <V4> is an excerpt of main storage that was traced.
- <V5> is an excerpt of main storage that was traced.
- <V6> is an excerpt of main storage that was traced.

User response

None.

FPEV1148I <V1> - APPLICATION SERVICES TRACE=<V2>

Explanation

This message is displayed in response to a DISPLAY command.

- <V1> is the DB2 subsystem ID.
- <V2> is:

OFF

The application services trace is inactive.

ON

The application services trace is active.

User response

None.

FPEV1152I

<V1> STORAGE MAP FOR USER *'<V2>'*, GROUP '*<V3>'*,

Explanation

This is the first portion of a message, which is displayed in response to the DISPLAY=(STORAGEMAP) command. It is always followed by message FPEV1153I, which represents the second portion.

- <V1> is the DB2 subsystem ID.
- <V2> is the user ID.
- *<V3>* is the group ID.

User response

FPEV1155I	<v1> - STORE-ID BUFFER1</v1>
	BUFFER2 TOTAL

This message is displayed in response to the DISPLAY=(STORAGEMAP) command. This message is the table header for message FPEV1156I.

- <V1> is the DB2 subsystem ID.
- The STORE-ID column denotes the snapshot store ID. Snapshot stores can be defined by Data Server processes or by using C-API verbs for snapshot stores.
- The BUFFER1 column denotes the virtual storage size of snapshot store BUFFER1.
- The BUFFER2 column denotes the virtual storage size of snapshot store BUFFER2.
- The TOTAL column denotes the total virtual buffer size of snapshot store BUFFER1 and snapshot store BUFFER2.

User response

None.

FPEV1156I <V1> <V2> <V3> <V4> <V5>

Explanation

This message is displayed in response to the DISPLAY=(STORAGEMAP) command. It follows the table header description of message FPEV1155I.

- <V1> is the DB2 subsystem ID.
- <V2> is the snapshot store ID.
- <V3> is the virtual storage size of BUFFER1.
- <V4> is the virtual storage size of BUFFER2.
- *<V5>* is the total virtual storage size of BUFFER1 and BUFFER2.

User response

None.

FPEV1158I<V1> TOTAL FOR AUTHORIZEDADDRESS SPACE = <V2> BYTES

Explanation

This message is displayed in response to the DISPLAY=(STORAGEMAP) command.

- <V1> is the DB2 subsystem ID.
- *<V2>* is the total virtual storage size of the user data and the snapshot stores for all users.

User response

None.

FPEV1162S<V1> ENQUEUEING REQUEST TO
INTERNAL THREAD FAILED.

Explanation

The internal inter-process communication inside the OMEGAMON Collector failed.

• <V1> is the DB2 subsystem ID.

User response

Contact IBM support.

FPEV1163I DBS2 USER CROSBBR DOES NOT HAVE REQUIRED MONITOR 1/2 PRIVILEGE (RC 8, REASON 15075364).

Explanation

Authorization is missing for the indicated user ID:

User response

None. For further information about return and reason codes, see *DB2 Messages and Codes*.

FPEV1200I<V1> APPLICATION SERVICESMAIN TASK STARTED

Explanation

None.

• <V1> is the DB2 subsystem ID.

User response

None.

Explanation

None.

• <V1> is the DB2 subsystem ID.

User response

None.

Explanation

None.

• <V1> is the DB2 subsystem ID.

Check the log for preceding messages or abend codes. If the problem cannot be corrected and recurs, contact IBM support.

FPEV1203S
V1> APPLICATION SERVICES MAIN TASK ENDED DUE TO BIND ERROR

Explanation

The Data Server could not start because the bind job OMBD < V1 > did not run successfully.

• <V1> is the DB2 subsystem ID.

User response

Resubmit the bind job in member RKD2SAM(OMBD<V1>), then restart the Data Server. For more information, refer to *Installation and Configuration*.

FPEV1204S <V1> APPLICATION SERVICES MAIN TASK ENDED DUE TO RESOURCE ERROR

Explanation

The indicated DB2 subsystem is not or is incorrectly defined in the Configuration Tool (formerly ICAT). All DB2 subsystems that you want to monitor must be defined in the Configuration Tool.

• *<V1>* is the DB2 subsystem ID.

User response

- Verify whether the indicated DB2 subsystem is defined in startup data set member RKD2PAR(OMPEMSTR).
- Check the PE Server subtask log for FPEV1339I messages. Each DB2 subsystem should report a unique TCP/IP port number in the messages. If required, use the Configuration Tool to redefine the port numbers.
- Ensure that Grants and Binds in RKD2PAR are run for all DB2 subsystems. Ensure that the DB2PM database has the appropriate authority.

FPEV1205S	<v1> APPLICATION SERVICES</v1>
	MAIN TASK ENDED DUE TO DB2
	RETURN CODE <v2></v2>

FPEV1206W <V1> APPLICATION SERVICES -WAITING FOR DB2 INITIALIZATION

Explanation

None.

• <V1> is the DB2 subsystem ID.

User response

None.

FPEV1210E </V1> APPLICATION SERVICES -RRSAF ERROR WHEN ATTEMPTED TO CONNECT TO DB2. RC </V2>, REASON </V3>

Explanation

None.

- <V1> is the DB2 subsystem ID.
- *<V2>* is the Resource Recovery Services Attachment Facility (RRSAF) return code.
- <V3> is the RRSAF reason code.

User response

None.

FPEV1211I </Pre>

Explanation

None.

- <V1> is the DB2 subsystem ID.
- *<V2>* is the Resource Recovery Services Attachment Facility (RRSAF) return code.
- <V3> is the RRSAF reason code.

User response

None.

```
FPEV1300I <V1> - TCP/IP TRACE=<V2>
```

Explanation

This message is displayed in response to a DISPLAY command.

- *<V1>* is the DB2 subsystem ID.
- *<V2>* is:

OFF

The TCP/IP trace is inactive.

ON

The TCP/IP trace is active.

User response

FPEV1301I </1>

Explanation

This message is displayed in response to a DISPLAY command.

- *<V1>* is the DB2 subsystem ID.
- <V2> is:
- YES

TCP/IP is active.

NO

TCP/IP is inactive.

User response

None.

```
FPEV1304I </V1> - IP ADDRESS OF SERVER
INSTANCE=</V2>.<V3>.<V4>.<V5>
```

Explanation

This message is displayed in response to a DISPLAY command.

- <V1> is the DB2 subsystem ID.
- <*V2*> is the IP address of the host TCP/IP server as specified in the startup parameter data set by the IPADDRESS keyword.

User response

None.

FPEV1305E </1> PORT NUMBER FOR TCP/IP SERVER NOT SPECIFIED VIA® 'PORT='

Explanation

TCPIP=YES was specified in the startup parameter data set, but a port number was not specified.

• <V1> is the DB2 subsystem ID.

User response

Specify a port number using the PORT keyword and restart the Data Server.

FPEV1306E </V1> TCP/IP MAIN TASK DID NOT RESPOND TO TERMINATION REQUEST

Explanation

When the Data Server was stopped, the TCP/IP server main task did not end correctly.

• <V1> is the DB2 subsystem ID.

User response

None.

FPEV1307I </V1> TCP/IP MAIN SERVER TASK STARTED

Explanation

None.

• <V1> is the DB2 subsystem ID.

User response

None.

```
FPEV1308I </1> TCP/IP MAIN SERVER TASK
ENDED
```

Explanation

None.

• <V1> is the DB2 subsystem ID.

User response

None.

```
FPEV1309S </V1> TCP/IP MAIN SERVER TASK
ENDED DUE TO ERROR
```

Explanation

None.

<V1> is the DB2 subsystem ID.

User response

Check the log for preceding messages or abend codes. If the problem cannot be corrected and recurs, contact IBM support.

FPEV1311I </V1> - TCPNAME=<V2>

Explanation

This message is displayed in response to a DISPLAY command.

- <V1> is the DB2 subsystem ID.
- <V2> is the TCP/IP address space name that was specified by means of the Configuration Tool (formerly ICAT).

User response

```
FPEV1312E <V1> <V2> TCP/IP FUNCTION
CALL <V3> FAILED. ERRNO=<V4>
```

The TCP/IP function call failed. See the *z/OS Communications Server IP Application Programming Interface Guide* for a detailed description of the ERRNO.

- *<V1>* is the DB2 subsystem ID.
- *<V2>* is the TCP/IP session manager ID.
- <V3> is the TCP/IP function call as described in the z/OS Communications Server IP Application Programming Interface Guide.
- <*V4>* is the error number of the TCP/IP function call in error.

User response

Analyze ERRNO and take appropriate action.

```
        FPEV1313I
        (<V1>)<V2><V3><V4> CONTROL

        FLOW
        <V5><V6><V7>
```

Explanation

This is an internal trace message from the TCP/IP server.

- *<V1>* is the time when this message was written.
- <*V*2> is the DB2 subsystem ID.
- *<V3>* is the TCP/IP session manager ID.
- <V4> is the user ID.
- *<V5>* is a variable trace text.
- *<V6>* is an internal variable of the Data Server.
- <V7> is an internal variable of the Data Server.

User response

None.

FPEV1314I <*V1> <V2> <V3>-<V4>-<V5>-<V6>* |*<V7>*|

Explanation

This is an internal trace message from the TCP/IP server.

- <V1> is the DB2 subsystem ID.
- *<V2>* is a TCP/IP session manager ID.
- <V3> is an excerpt of main storage that was traced.
- <*V*4> is an excerpt of main storage that was traced.
- *<V5>* is an excerpt of main storage that was traced.
- <V6> is an excerpt of main storage that was traced.
- <V7> is an excerpt of main storage that was traced.

User response

None.

FPEV1315I </V1> NUMBER OF PARALLEL SESSIONS EXCEEDS SPECIFIED MAXIMUM

Explanation

A CONNECT request was rejected because the maximum number of TCP/IP connections was exceeded.

• <V1> is the DB2 subsystem ID.

User response

Try again later, or increase the size of the MAXSESSION parameter using the Configuration Tool (formerly ICAT), and restart the Data Server. See the Installation and Configuration

FPEV1316I </V1> TCP/IP SESSION MANAGER TASK DID NOT RESPOND TO TERMINATION REQUEST

Explanation

When the Data Server was stopped, the session manager task did not end correctly.

• <V1> is the DB2 subsystem ID.

User response

None.

```
FPEV1317I </V1> TCP/IP SESSION MANAGER
TASK </V2> STARTED
```

Explanation

None.

- <V1> is the DB2 subsystem ID.
- <V2> is the number of the TCP/IP session manager.

User response

None.

```
FPEV1318I </V1> TCP/IP SESSION MANAGER
TASK </V2> ENDED
```

Explanation

- <V1> is the DB2 subsystem ID.
- <V2> is the number of the TCP/IP session manager.

None.

FPEV1319S

9S </V1> TCP/IP SESSION MANAGER TASK ENDED DUE TO ERROR

Explanation

None.

• <V1> is the DB2 subsystem ID.

User response

Check the log for preceding messages or abend codes. If the problem cannot be corrected and recurs, contact IBM support.

FPEV1320S </V2> TCP/IP SESSION MANAGER RECEIVED INVALID REQUEST FROM IP ADDRESS </V3> PORT </V4>

Explanation

An invalid request was received by the Data Server TCP/IP session manager. The session is deallocated.

- <V1> is the DB2 subsystem ID.
- <V2> is the number of the TCP/IP session manager.
- *<V3>* is the IP address of the originator sending the invalid request.
- *<V4>* is the port number of the originator sending the invalid request.

User response

If the IP address originates from a PE client, restart the client. If the IP address does not originate from a PE client, identify the application in the network which is erroneously trying to connect to the Data Server port and correct the configuration of this application. If the error recurs, trace the problem using the TCP/IP trace function and contact IBM support.

FPEV1321S </V2> TCP/IP PROTOCOL VIOLATION. CHANNEL ALREADY IN USE

Explanation

A duplicate request was received by the Data Server TCP/IP host server. The request is rejected.

- *<V1>* is the DB2 subsystem ID.
- <*V*2> is the number of the TCP/IP session manager.

User response

Restart the client. If the error recurs, trace the problem using the TCP/IP trace and contact IBM support.

FPEV1322S<V1> <V2> INVALID CHANNEL<V3> RECEIVED

Explanation

A not valid channel number was passed to the TCP/IP server. The request is rejected.

- <V1> is the DB2 subsystem ID.
- <V2> is the number of the TCP/IP session manager.
- *<V3>* is the invalid channel number.

User response

Restart the client. If the error recurs, trace the problem using the TCP/IP trace and contact IBM support.

FPEV1329I	<v1> TCP/IP NOT STARTED.</v1>
	•
	SERVER INSTANCE ATTEMPTS TO
	ESTABLISH A TCP/IP
	CONNECTION EVERY MINUTE

Explanation

The Data Server TCP/IP server tries to connect to the TCP/IP interface once every minute until TCP/IP is started. This message is displayed each time an attempt to establish a TCP/IP connection has failed.

• <V1> is the DB2 subsystem ID.

User response

Start TCP/IP.

FPEV1330I </V1> SERVER TCP/IP SERVER HAS SUCCESSFULLY STARTED

Explanation

This message is displayed when the Data Server TCP/IP server was able to successfully establish a TCP/IP connection.

• <V1> is the DB2 subsystem ID.

User response

None.

FPEV1331E </V2> TCP/IP REPORTS THE UNSOLICITED EVENT </V3>. TCP/IP SESSION MANAGER WILL BE TERMINATED

The unsolicited event exit routine of the TCP/IP server was invoked by TCP/IP.

- <V1> is the DB2 subsystem ID.
- <V2> is the TCP/IP session manager ID.
- *<V3>* is the invocation reason code of the unsolicited event exit routine.

Examples of reason codes:

1

TCP/IP address space has terminated.

2

TCP/IP has terminated the connection to the user.

User response

See the *z/OS Communications Server IP Application Programming Interface Guide* for a detailed description of the invocation reason codes, verify the invocation reason code, and take appropriate action.

FPEV1337W <V1>OMEGAMON XE DB2 PE TCP/IP TASK FAILED. PORT IN USE

Explanation

You have specified a port number for a Performance Expert TCP/IP server that is already in use by a different program. See the startup parameter PORT for the used TCP/IP port.

• <V1> is the DB2 subsystem ID.

User response

Set the TCP/IP port number to a different value or stop the program using this port. Then restart the Data Server using the MODIFY command.

FPEV1339I </1>

Explanation

This message is displayed in response to a DISPLAY command.

- <V1> is the DB2 subsystem ID.
- *<V2>* is the port number as specified in the startup parameter data set by the PORT keyword.

User response

None.

FPEV1339W PROTOCOL VIOLATION DETECTED. PLEASE INSTALL LATEST LEVEL OF PE WORKSTATION CLIENT.

Explanation

Communication between the Data Server and Performance Expert Clients via TCP/IP is becoming increasingly inefficient and is likely to discontinue.

User response

The Performance Expert Client users must update their Clients to the latest maintenance level.

FPEV1340W	TCP/IP PROTOCOL VIOLATION
	DETECTED.

Explanation

An error occurred in the TCP/IP communication either between the OMEGAMON Collector and the OMEGAMON XE for DB2 PE Client or the OMEGAMON Collector and the Extended Insight feature. This error might have occurred because another application is using the TCP/IP port number that is used by the OMEGAMON Collector PE Server subtask.

User response

Check whether the TCP/IP port is used by another application. Make sure that your PE Client is at least at level 1317. If the problem persists, contact IBM support.

FPEV1342I MSTR EXCLUDEDDB2SSID=(<V1>)

Explanation

This message is displayed during the startup of the PE Server subtask controller (MSTR) and in response to a DISPLAY command.

<V1> is the list of comma separated DB2 subsystem IDs. A listed DB2 subsystem can be excluded from being monitored because of the following reasons:

- During the configuration step, it is specified that the subsystem does not start monitoring.
- The PE Server subtask controller access to the DB2 subsystem is denied.
- The configured DB2 subsystem does not exist.
- A required parameter data set member for the DB2 subsystem does not exist.
- An error occurred during the preparation or the startup of the monitoring PE Server subtask.

User response

If the DB2 subsystem is expected to be excluded from being monitored: none.

Otherwise, see the PE Server subtask logs SYSPRINT or JESMSGLG for related error messages, correct the

error, and restart the OMEGAMON Collector started task.

FPEV1456I

I (<V1>) <V2> <V3> CONTROL FLOW <V4> <V5> <V6> <V7>

Explanation

This is an internal trace message from the Collect Report Data address space.

- *<V1>* is the time when this message was written.
- <V2> is the DB2 subsystem ID.
- <V3> is the user ID.
- *<V4>* is a variable trace text.
- <V5> is an internal variable of the Data Server.
- *<V6>* is an internal variable of the Data Server.
- <V7> is an internal variable of the Data Server.

User response

None.

FPEV1457I

<V1> <V2> <V3>-<V4>-<V5>-<V6> |<V7>|

Explanation

This is an internal trace message from the Collect Report Data address space.

- <V1> is the DB2 subsystem ID.
- <V2> is an excerpt of main storage that was traced.
- <V3> is an excerpt of main storage that was traced.
- <V4> is an excerpt of main storage that was traced.
- <*V5*> is an excerpt of main storage that was traced.
- <V6> is an excerpt of main storage that was traced.
- <*V*7> is an excerpt of main storage that was traced.

User response

None.

FPEV2006EINSTALLATION IS INCOMPLETE

Explanation

The licence FMID is not correctly installed.

User response

If errors occurred during installation, correct them and try to use the product again.

If Performance Expert, or DB2 PM, installed without errors, and you followed the recommended installation and customization procedures, and the problem persists, contact IBM support.

FPEV2100I

<V1> <V2>ELAPSED PROCESSING TIME <V3> SEC FOR DB2 INTERFACE TASK EXCEEDS THRESHOLD \varn<V4> SEC

Explanation

The following list shows the current settings for the processing time threshold:

- <V1> is the DB2 subsystem ID.
- <V2> is the current time stamp.
- <*V*3> is the actual elapsed processing time.
- *<V4>* is the threshold value for the elapsed processing time.

User response

The current time stamp and the actual elapsed processing time can be used to further analyze the slowdown.

```
FPEV2101I<V1> EPTT=<F2> (ELAPSEDPROCESSING TIME THRESHOLD)
```

Explanation

This message is preceded by message FPEV2100I or FPEV2103I. An SVC dump is initiated for the OMEGAMON Collector and the DB2 address spaces of the DB2 subsystem that is currently handling a call to the DB2 instrumentation facility interface issued by the PE Server subtask.

- <V1> is the DB2 subsystem ID.
- <V2> is the list of address space IDs.

The address space identifiers are listed in the sequence OMEGAMON Collector, DB2 MSTR, DB2 IRLM, DB2 DBM1, and DB2 DIST.

User response

Provide the OMEGAMON Collector started task job output and dump to IBM for further analysis.

FPEV2102W DB2 IFI RESPONSE TIME EXCEEDS MAX WAIT TIME BY *n* SEC

Explanation

Reports timeout conditions when PESERVER subtask processing of data retrieval requests issued by the Classic Interface exceed internal timeout value n seconds.

Try the request again. PESERVER or Db2 Instrumentation Interface is experiencing delays. If this message occurs repeatedly, contact IBM Support.

FPEV2104I<V1> EPTT=<F2> (ELAPSED
PROCESSING TIME THRESHOLD)

Explanation

The following list shows the current settings for the processing time threshold:

- <V1> is the DB2 subsystem ID.
- *<F2>* is the elapsed processing time threshold in seconds.

FPEV2105I

<V1> TONT=<F2> (TIMEOUT NOTIFY THRESHOLD)

Explanation

The following list shows the current settings for the timeout notification threshold:

- <V1> is the DB2 subsystem ID.
- <*F*2> is the timeout notification threshold in seconds.

FPEV2106I </V1> DB2 MONITOR PRIVILEGE CHECK PASSED FOR USER </V2>

Explanation

If a user interface connects to a PE Server subtask, the PE Server subtask checks whether the user has DB2 MONITOR privilege. This check passed.

- <V1> is the DB2 subsystem ID.
- <V2> is the user ID.

User response:

None.

FPEV2107E </1> CHECK FAILED FOR USER </2>

Explanation

If a user interface connects to a PE Server subtask, the PE Server subtask checks whether the user has DB2 MONITOR privilege. This check failed.

- <V1> is the DB2 subsystem ID.
- <V2> is the user ID.

User response:

Grant MONITOR1 or MONITOR2 privilege to the user ID.

FPEV2108E

<*V1>* DB2 MONITOR PRIVILEGE CHECK USING RACF FAILED FOR USER <*V2>*

Explanation

If a user interface connects to a PE Server subtask, the PE Server subtask checks whether the user has DB2 MONITOR privilege. This check failed.

- <V1> is the DB2 subsystem ID.
- <V2> is the user ID.

System action:

The PE Server subtask does not support monitoring for the unauthorized user ID.

User response:

Grant the user ID or assigned group read access to profile MONITOR1 or MONITOR2.

FPEV2109E <*V1>* DB2 MONITOR PRIVILEGE CHECK USING RACF FAILED FOR USER *V2>* (RACROUTE RC=*V3>*, RACF RC=*V4>* RS=*V5>*)

Explanation

If a user interface connects to a PE Server subtask, the PE Server subtask checks whether the user has DB2 MONITOR privilege. This check failed.

The displayed return and reason codes in decimal are obtained from macro RACROUTE, which is called to process the privilege check.

- <V1> is the DB2 subsystem ID.
- <V2> is the user ID.
- <V3> is the RACROUTE return code.
- <V4> is the RACF return code.
- <*V5*> is the RACF reason code.

System action:

The PE Server subtask does not support monitoring for the specified user ID.

User response:

For return and reason codes refer to *z*/OS Security Server RACF Macros and Interfaces.

FPEV2702I </V1> DB2 MESSAGES COLLECTOR STARTED.

Explanation

• <V1> is the DB2 subsystem ID.

User response

None.

FPEV2703I

<V1> DB2 MESSAGES COLLECTOR STOPPED.

Explanation

• <V1> is the DB2 subsystem ID.

User response

None.

FPEV2704S </1>
KEADA COLLECTOR
SUPPORT TASK ENDED DUE TO
ERROR.

Explanation

• <V1> is the DB2 subsystem ID.

User response

Check the log for preceding messages or abend codes. If the problem persists, contact IBM support.

FPEV2705E </1> FPEV2705E SUPPORT TASK DID NOT RESPOND TO TERMINATION REQUEST

Explanation

When the PE Server subtask is stopped, it requests the READA collector to terminate. However, the READA collector does not respond to the termination request.

• <V1> is the DB2 subsystem ID.

User response

None.

FPEV2706S </V1> READA COLLECTOR SUPPORT TASK RECEIVED INVALID REQUEST TYPE </2> IN RQE

Explanation

The request that is sent to the PE Server subtask interface component is incorrect.

- <V1> is the DB2 subsystem ID.
- <*V*2> is the incorrect request type.

User response

If the error recurs, trace the problem by using the Data Server trace (tracelevel=128) and contact IBM support.

FPEV2708I

<V1> READA COLLECTOR SUPPORT TASK - WAITING FOR DB2 INITIALIZATION.

Explanation

The initialization of DB2 is not yet completed.

• <V1> is the DB2 subsystem ID.

User response

None.

FPEV2709I

9I </V1> READA COLLECTOR SUPPORT TASK - DB2 COMMAND OUTPUT BEGINS.

Explanation

The READA collector support task issues DB2 commands to start, stop, or restart the necessary DB2 traces. If DB2 returns information messages, they are displayed between the messages FPEV2709I and FPEV2710I.

• <V1> is the DB2 subsystem ID.

User response

None.

FPEV2710I </V1> READA COLLECTOR SUPPORT TASK - DB2 COMMAND OUTPUT ENDS.

Explanation

The READA collector support task issues DB2 commands to start, stop, or restart the necessary DB2 traces. If DB2 returns information messages, they are displayed between the messages FPEV2709I and FPEV2710I.

<V1> is the DB2 subsystem ID.

User response

None.

FPEV2712I

SUPPORT TASK - READA COMMAND OUTPUT BEGINS.

<V1> READA COLLECTOR

Explanation

The READA collector support task issues READA commands to retrieve performance data from DB2. If DB2 returns information messages, they are displayed between the messages FPEV2712I and FPEV2713I.

• <V1> is the DB2 subsystem ID.

None.

FPEV2713I

<V1> READA COLLECTOR SUPPORT TASK - READA COMMAND OUTPUT ENDS.

Explanation

The READA collector support task issues READA commands to retrieve performance data from DB2. If DB2 returns information messages, they are displayed between the messages FPEV2712I and FPEV2713I.

• <V1> is the DB2 subsystem ID.

User response

None.

FPEV2714E <V1> READA COLLECTOR SUPPORT TASK - IFI ERROR ON READA CALL. RC <V2>, REASON <V3>

Explanation

- <V1> is the DB2 subsystem ID.
- <V2> is the IFI return code.
- <V3> is the IFI reason code.

User response

For an explanation of the return codes and the reason codes, see *DB2 Messages and Codes* or the corresponding manual of the DB2 version that you are using.

FPEV2715I </V1>READA COLLECTOR SUPPORT TASK - DB2 TRACE LOST

Explanation

The OP buffer that is assigned to the READA collector is lost. The trace that is started by the READA collector might be stopped manually by using an operator command. The READA collector support task stopped.

• <V1> is the DB2 subsystem ID.

User response

If the READA collector support task is not stopped intentionally, restart it by using MVS operator commands.

FPEV2716W <V1> DB2 MESSAGES COLLECTOR IS NOT STARTED. THE COMMAND IGNORED

Explanation

A MODIFY command is used to stop the DB2 messages collector, however, this collector is already stopped.

• <V1> is the DB2 subsystem ID.

User response

None.

FPEV2717W </V1> DB2 MESSAGES COLLECTOR IS ACTIVE. THE COMMAND IS IGNORED.

Explanation

A MODIFY command is used to start the DB2 messages collector, however, this collector is already active.

• <V1> is the DB2 subsystem ID.

User response

None.

FPEV2718E </V1> DB2 MESSAGES COLLECTOR IS NOT SUPPORTED FOR THIS DB2 VERSION.

Explanation

A MODIFY command is used to start or stop the DB2 messages collector for a DB2 subsystem version that is not supported. The DB2 messages collector is supported for DB2 Version 9 or later.

• <V1> is the DB2 subsystem ID.

User response

None.

FPEV2719E </V1> READA COLLECTOR SUPPORT TASK - RRSAF ERROR WHEN ATTEMPTED TO CONNECT TO DB2. RC </2>, REASON </3>

Explanation

- <V1> is the DB2 subsystem ID.
- <V2> is the IFI return code.
- <V3> is the IFI reason code.

User response

For an explanation of the return codes and the reason codes, see *DB2 Messages and Codes* or the corresponding manual of the DB2 version that you are using.

FPEV2720I

<V1> STORED PROCEDURE COLLECTOR STARTED.

Explanation

<V1> is the DB2 subsystem ID.

User response

None.

FPEV2721I </V1> STORED PROCEDURE COLLECTOR STOPPED.

Explanation

<V1> is the DB2 subsystem ID.

User response

None.

FPEV2722E<V1> STORED PROCEDURE
COLLECTOR IS NOT SUPPORTED
FOR THIS DB2 VERSION.

Explanation

<*V1>* is the DB2 subsystem ID.

A MODIFY command is used to start or to stop the stored procedure collector for a DB2 subsystem version that is not supported. The stored procedure collector is only supported for DB2 10 or later.

User response

None.

FPEV2723W <V1> STORED PROCEDURE COLLECTOR NOT STARTED. THE COMMAND IS IGNORED.

Explanation

A MODIFY command is used to stop the stored procedure collector, however, the stored procedure collector is already stopped.

<V1> is the DB2 subsystem ID.

User response

None.

FPEV2724W <V1> STORED PROCEDURE COLLECTOR IS ACTIVE. THE COMMAND IS IGNORED.

Explanation

A MODIFY command is used to start the stored procedure collector, however, the stored procedure collector is already active.

<V1> is the DB2 subsystem ID.

User response

None.

FPEV2725E </V1> READA COLLECTOR SUPPORT TASK - OP BUFFER RELATED ERROR. RC </2>, REASON </3>

Explanation

- <V1> is the DB2 subsystem ID.
- *<V2>* is the return code of the component where the error occurs.
- *<V3>* is the reason code that is associated with the error situation.

User response

For an explanation of return codes and reason codes, see *DB2 Messages and Codes* or the corresponding manual of the DB2 version that you are using.

If the reported reason code is not a DB2 reason code and if the error recurs, trace the problem by using the Data Server trace (tracelevel=1) and contact IBM support.

FPEV2726I </V1> READA COLLECTOR SUPPORT TASK STARTED.

Explanation

<V1> is the DB2 subsystem ID.

User response

None.

FPEV2727I </V1> READA COLLECTOR SUPPORT TASK IS STOPPING.

Explanation

<*V*1> is the DB2 subsystem ID.

User response

None.

FPEV2728I </V1> READA COLLECTOR SUPPORT TASK ENDED.

<*V1>* is the DB2 subsystem ID.

User response

None.

FPEV2729I </V1> DB2 MESSAGES COLLECTOR IS STOPPING.

Explanation

<V1> is the DB2 subsystem ID.

User response

None.

FPEV2730I<V1> STORED PROCEDURE
COLLECTOR IS STOPPING.

Explanation

<V1> is the DB2 subsystem ID.

User response

None.

FPEV2731E<V1> DB2 MESSAGES COLLECTOR
ERROR. RC <V2>, REASON <V3>

Explanation

- *<V1>* is the DB2 subsystem ID.
- *<V2>* is the return code of the component where the error occurs.
- *<V3>* is the reason code that is associated with the error situation.

User response

If the error recurs, trace the problem by using the Data Server trace (tracelevel=1) and contact IBM support.

FPEV2732E <V1> STORED PROCEDURE COLLECTOR ERROR. RC <V2>, REASON <V3>

Explanation

An error occurs in the stored procedure collector.

- <V1> is the DB2 subsystem ID.
- *<V2>* is the return code of the component where the error occurs.
- *<V3>* is the reason code that is associated with the error situation.

User response

If the error recurs, trace the problem by using the Data Server trace (tracelevel=1) and contact IBM support.

FPEV2733I </V1> READA COLLECTOR SUPPORT TASK NOT STARTED. OP BUFFER CHANGES TAKE EFFECT AT NEXT STARTUP.

Explanation

A MODIFY command is used to change the characteristics of the OP BUFFER that is used by the READA collector support task, however, the READA collector support task is not active.

<V1> is the DB2 subsystem ID.

User response

None.

FPEV2734I </V1> READA COLLECTOR SUPPORT TASK STORAGE THRESHOLD REACHED. STORED PROCEDURE COLLECTOR DATA IS IGNORED.

Explanation

An internal data structure that is used by the stored procedure collector exceeds its maximum size. The monitoring data of the stored procedure is discarded. The processing continues.

<V1> is the DB2 subsystem ID.

User response

Modify the characteristics of the OP buffer that is used by the READA collector support task to ensure that READA data is processed as soon as possible. For example, you might want to reduce the OP buffer threshold by using a MODIFY command. If the problem persists, contact IBM support.

FPEV2735I	<v1> READA COLLECTOR</v1>
	SUPPORT TASK STORAGE
	THRESHOLD REACHED.
	STATEMENT HIERARCHY IS
	INVALIDATED.

Explanation

An internal data structure that is used by the stored procedure collector exceeds its maximum size. The monitoring data of the stored procedure is discarded. The processing continues.

<V1> is the DB2 subsystem ID.

If the problem persists, contact IBM support.

FPEV2736I </V1> READA COLLECTOR SUPPORT TASK STORAGE THRESHOLD REACHED. STORED PROCEDURE COLLECTOR CACHE IS RECYCLED.

Explanation

An internal data structure that is used by the stored procedure collector has exceeded its expected maximum size. The stored procedure monitoring data is discarded and processing continues. This can happen if stored procedure monitoring data is not requested by IBM InfoSphere[®] Optim Performance Manager for a long time.

<V1> is the DB2 subsystem ID.

User response

Ensure that IBM InfoSphere Optim Performance Manager setup is correct, i.e. connection to OMEGAMON collector is established and stored procedure metric data collector is started and returns monitoring data. If the problem persists, contact IBM support.

FPEV2737I </V1> DB2 MESSAGES COLLECTOR TIMEOUT OCCURRED.

Explanation

A request from a user interface cannot be handled by the Data Server instance because a timeout occurred. The request could not be completed in time.

<V1> is the DB2 subsystem ID.

User response:

Resubmit the request. If the problem persists, contact IBM support.

FPEV3001E <V1> THE DATA SERVER INSTANCE RECEIVED AN INVALID REQUEST.

Explanation

A request from a user interface cannot be handled by the Data Server instance because the request was not provided or the provided request is not valid.

• *<V1>* is the DB2 subsystem ID.

User response

Resubmit the request. If the problem persists, contact IBM support.

FPEV3002E

<V1> NO DATA SERVER INSTANCE IS AVAILABLE TO HANDLE THE REQUEST.

Explanation

A request from a user interface cannot be handled by the Data Server because the Data Server or the Data Server instance dedicated to the specified DB2 subsystem has not been started.

• *<V1>* is the DB2 subsystem ID.

User response

Verify that the DB2 subsystem is contained in the list of DB2 subsystems in the master startup data set member RKD2PAR(OMPEMSTR). If it is not, then add the DB2 subsystem to the list. Stop and restart the Data Server using the MODIFY command. Verify that the Data Server is started before requests are submitted.

FPEV3003E <V1> THE DB2 SUBSYSTEM IS UNKNOWN TO THE DATA SERVER.

Explanation

A request from a user interface cannot be handled by the Data Server because the specified DB2 subsystem is unknown to the Data Server.

• <V1> is the DB2 subsystem ID.

User response

Verify that the DB2 subsystem is contained in the list of DB2 subsystems in the master startup data set member RKD2PAR(OMPEMSTR). If it is not, then add the DB2 subsystem to the list. Stop and restart the Data Server using the MODIFY command. Verify that the Data Server is started before requests are submitted.

FPEV3004E <V1> THE DB2 SUBSYSTEM OR DEDICATED DATA SERVER INSTANCE IS NOT ACTIVE.

Explanation

A request from a user interface cannot be handled by the Data Server because the specified DB2 subsystem or the dedicated Data Server instance is not active.

• <V1> is the DB2 subsystem ID.

User response

Verify that the DB2 subsystem and Data Server instance is running.

FPEV3005E

<V1> THE DATA SERVER INSTANCE INPUT QUEUE FOR REQUESTS IS NOT AVAILABLE.

Explanation

A request from a user interface cannot be handled by the Data Server because there is no input queue available to handle the request.

• *<V1>* is the DB2 subsystem ID.

User response

Stop and restart the Data Server using the MODIFY command. If the problem persists, contact IBM support.

FPEV3006E <V1> THE INTER-SERVER INTERFACE COULD NOT OBTAIN A FREE RESPONSE QUEUE FROM THE RESPONSE QUEUE POOL OF THE DATA SERVER INSTANCE.

Explanation

A request from a user interface cannot be handled by the Data Server instance because there is no free response queue available to handle the request. This situation occurs if more parallel requests are submitted to a Data Server instance than supported.

• <V1> is the DB2 subsystem ID.

User response

Resubmit the request.

FPEV3007E

<V1> THE INTER-SERVER INTERFACE CANNOT ACCESS THE RESPONSE QUEUE.

Explanation

A request from a user interface cannot be handled by the Data Server instance because the response queue cannot be accessed.

• <V1> is the DB2 subsystem ID.

User response

Resubmit the request. If the problem persists, contact IBM support.

FPEV3008E <V1> THE INTER-SERVER INTERFACE CANNOT COPY THE SUBMITTED REQUEST TO THE INTERNAL WORK AREA.

Explanation

A request from a user interface cannot be handled by the Data Server instance because the provided request cannot be copied to the internal work area. Either the request is not valid or no storage could be obtained.

• <V1> is the DB2 subsystem ID.

User response

Resubmit the request. If the problem persists, contact IBM support.

FPEV3009E <V1> THE INTER-SERVER INTERFACE CANNOT QUEUE THE SUBMITTED REQUEST TO THE INPUT QUEUE OF THE DATA SERVER INSTANCE.

Explanation

A request from a user interface cannot be handled by the Data Server instance because the provided request cannot be queued into the input queue of the Data Server instance.

• <V1> is the DB2 subsystem ID.

User response

Resubmit the request. If the problem persists, contact IBM support.

FPEV3010E <V1> THE INTER-SERVER INTERFACE CANNOT RETURN THE COMPLETED REQUEST.

Explanation

A request from a user interface cannot be handled by the Data Server instance because the completed request cannot be returned. Either the provided request or the internal work area became obsolete.

• <V1> is the DB2 subsystem ID.

User response

Resubmit the request. If the problem persists, contact IBM support.

FPEV3011E <V1> AN INTER-SERVER INTERFACE TIMEOUT OCCURRED WHILE PROCESSING A REQUEST BECAUSE THE DATA SERVER INSTANCE BECAME INACTIVE.

Explanation

A request from a user interface cannot be handled by the Data Server instance because a timeout occurred. Either the inter server interface is not available or has terminated unexpectedly.

• *<V1>* is the DB2 subsystem ID.

User response

Resubmit the request. If the problem persists, contact IBM support.

FPEV3012E <V1> AN INTER-SERVER INTERFACE TIMEOUT OCCURRED WHILE PROCESSING A REQUEST DURING DATA SERVER INSTANCE RESTART.

Explanation

A request from a user interface cannot be handled by the Data Server instance because a timeout occurred. The Data Server instance became unavailable because of a restart.

• *<V1>* is the DB2 subsystem ID.

User response

Resubmit the request. If the problem persists, contact IBM support.

FPEV3013E </1> A TIMEOUT OCCURRED WHILE PROCESSING A REQUEST.

Explanation

A request from a user interface cannot be handled by the Data Server instance because a timeout occurred. The request could not be completed in time.

• *<V1>* is the DB2 subsystem ID.

User response

Resubmit the request. If the problem persists, contact IBM support.

FPEV3014E <V1> THE RESPONSE FROM THE DATA SERVER INSTANCE DOES NOT MATCH THE REQUEST.

Explanation

A request from a user interface cannot be handled by the Data Server instance because the response does not match the request.

• *<V1>* is the DB2 subsystem ID.

User response

Resubmit the request. If the problem persists, contact IBM support.

FPEV3016W<V1> NO PATH TO THE PE SERVER
INSTANCE FOUND BECAUSE NO
ACTIVE PE SERVER INSTANCE IS
AVAILABLE.

Explanation

A user interface requests performance data for a specified DB2 subsystem. The PE Server receives the request and tries to route the request to a monitoring PE Server subtask. In a data sharing group a PE Server subtask must be started for at least one member that resides on the same LPAR as the OMEGAMON Collector (called local member) to be able to monitor members of the data sharing group. The data retrieval request fails if no PE Server subtask is started for the specified DB2 subsystem or a local member of the data sharing group.

• *<V1>* is the DB2 subsystem ID.

User response

Configure the indicated DB2 subsystem or a local member of the data sharing group with the Configuration Tool (formerly ICAT), complete the configuration and restart the OMEGAMON Collector. When the indicated DB2 subsystem or local member of the data sharing group has already been configured or the DB2 subsystems shall be auto-detected, check the OMEGAMON started task job log for preceding error messages during PE Server subtask start up, PE Server subtask termination or the occurrence of an abend. Restart the PE Server subtask. If the problem persists, contact IBM support.

FPEV3200I <V1> PSEUDO IFCID GENERATOR STARTED

Explanation

The Data Server instance has started a subtask named Pseudo IFCID Generator. The subtask compiles data structures similar to IFCIDs provided by DB2. These data structures are called pseudo IFCIDs because they do not originate from DB2. The pseudo IFCIDs are performance data which are derived from DB2 IFCID data or originate from other data sources. The pseudo IFCIDs are used internally to communicate performance data among the Data Server components.

• <V1> is the DB2 subsystem ID.

User response

None.

FPEV3201I <V1> PSEUDO IFCID GENERATOR ENDED

The Pseudo IFCID Generator subtask of the Data Server instance has ended during normal termination of the Data Server.

• <V1> is the DB2 subsystem ID.

User response

None.

FPEV3202S <V1> PSEUDO IFCID GENERATOR ENDED DUE TO ERROR

Explanation

An abend occurred within the subtask.

• <V1> is the DB2 subsystem ID.

User response

Check the log for preceding messages or abends. If the problem cannot be corrected and recurs, contact IBM support.

FPEV3203S <V1> PSEUDO IFCID GENERATOR TASK DID NOT RESPOND TO TERMINATION REQUEST

Explanation

During normal termination of the Data Server the Data Server instance requests the subtask named Pseudo IFCID Generator to end. The subtask does not react within the given time and is immediately being terminated by the Data Server instance.

• <V1> is the DB2 subsystem ID.

User response

None.

FPEV3204S <V1> PSEUDO IFCID GENERATOR RECEIVED INVALID REQUEST TYPE <V2>

Explanation

The subtask received an invalid request.

- <V1> is the DB2 subsystem ID.
- <V2> is the invalid request type.

User response

If the error recurs, trace the problem using the Data Server trace (tracelevel=1) and contact IBM support.

```
FPEV5001I <V1> PWH SERVER IS STARTING
```

Explanation

None.

<V1> is the DB2 subsystem ID.

User response

None.

```
FPEV5002I <V1> PWH SERVER IS STOPPING
```

Explanation

None.

• <V1> is the DB2 subsystem ID.

User response

None.

FPEV5003I **<V1> CHECKING DATABASE FOR NECESSARY CHANGES. PLEASE** WAIT

Explanation

Performance Warehouse is checking if the database model for database DB2PM is up to date. The Data Server may, for example, be forced to update the database if the database model was changed.

• <V1> is the DB2 subsystem ID.

User response

None.

FPEV5004S <V1> DATABASE UPDATE FAILED. SEE JOB LOG FOR DETAILS

Explanation

None.

• <V1> is the DB2 subsystem ID.

User response

Check the SYSPRINT output of theData Server for detailed information about the error. Then solve the problem and restart the Performance Warehouse function in the Data Server by means of the MODIFY command 'PERFORMANCEWAREHOUSE=YES'.

FPEV5005I <V1> DATABASE UPDATE COMPLETE

Explanation

None.

• <V1> is the DB2 subsystem ID.

None.

FPEV5009I <*V1>* <*V2>*

Explanation

This message is used for trace purposes of the Performance Warehouse function and only written to the SYSPRINT output of the Data Server.

- *<V1>* is the DB2 subsystem ID.
- *<V2>* is the trace information.

User response

None.

FPEV5010S </V1> DB2 CONNECTION FAILED. SEE JOB LOG FOR DETAILS

Explanation

None.

• <V1> is the DB2 subsystem ID.

User response

Check the SYSPRINT output of the Data Server for detailed information about the error. Then solve the problem and restart the Performance Warehouse function in the Data Server by means of the MODIFY command 'PERFORMANCEWAREHOUSE=YES'.

FPEV5011I </V1> CREATION OF PLAN DB2PM WAS SUCCESSFUL

Explanation

None.

• *<V1>* is the DB2 subsystem ID.

User response

None.

FPEV5012S<V1> CREATION OF PLAN DB2PMFAILED. SEE BIND JOB OUTPUT

Explanation

None.

• <V1> is the DB2 subsystem ID.

User response

Check the SYSPRINT output of the Data Server for detailed information about the error. Then solve the problem and restart the Performance Warehouse function in the Data Server by means of the MODIFY command 'PERFORMANCEWAREHOUSE=YES'.

FPEV5013I<V1> REQUIRED PLAN DB2PMNOT FOUND. CREATING IT

Explanation

The Performance Warehouse function of the Data Server requires a DB2 PLAN DB2PM. This plan was not found and is now created.

• *<V1>* is the DB2 subsystem ID.

User response

None.

FPEV5014W<V1> SERVER IS STOPPING. DB2V6 OR LATER IS REQUIRED.

Explanation

The Performance Warehouse function in the Data Server was requested. DB2 version 6 or later is necessary for this function.

• <V1> is the DB2 subsystem ID.

User response

Use the Configuration Tool (formerly ICAT) and set the Data Server startup parameter PERFORMANCEWAREHOUSE to NO.

```
FPEV5015I </V1> UPDATING DATABASE IN
FORCED MODE. PLEASE WAIT
```

Explanation

The Performance Warehouse function in the Data Server was started in forced mode to check the database model for consistency.

<V1> is the DB2 subsystem ID.

User response

None.

FPEV5016I

<V1> REQUIRED DBRM <V2> NOT BOUND. BINDING IT

Explanation

A DBRM module of the Performance Warehouse function misses a DB2 BIND and is now being bound.

- <V1> is the DB2 subsystem ID.
- <*V*2> is the database request module (DBRM).

None.

FPEV5017I </2>

Explanation

The Performance Warehouse function of the data collector is started in forced mode. Therefore the DBRM is being bound.

- *<V1>* is the DB2 subsystem ID.
- <*V*2> is the database request module (DBRM).

User response

None.

FPEV5018S <V1> DB2 DISCONNECT FAILED. SEE FOR DETAILS

Explanation

None.

• <V1> is the DB2 subsystem ID.

User response

Check the SYSPRINT output of the Data Server for detailed information about the error.

FPEV5019E <*V1>* DATASET SERVICE TERMINATED. LIBRARY SEARCH MAY HAVE FAILED.

Explanation

None.

• <V1> is the DB2 subsystem ID.

User response

Check the system log for details about the abend. Try to restart the MVS system catalog and restart the Data Server. If the problem persists, contact IBM support.

FPEV5020I </V1> PERFORMANCE EXPERT REQUIRES A NEW TABLE SPACE </V2>, PLEASE ENTER STORAGE GROUP TO USE, OR BLANK FOR DEFAULT STORAGE GROUP.

Explanation

This message is shown during the Data Server start, if the Performance Warehouse function is requested and requires a new table space.

- <V1> is the DB2 subsystem ID.
- *<V2>* is the new required table space.

User response

Enter the name of the storage group to use for the new table space through operator reply. To do this, search for the corresponding 'write to operator' output and locate the number of this output. Then enter a 'write to operator' reply: '/r NO#,REPLY' where NO# is the located number and REPLY is the chosen storage group (enter a blank as REPLY if you want to use the assigned default storage group). For further information on how to set up the Data Server for the Performance Warehouse, see *Installation and Configuration*.

FPEV5021I
 <V1> PLEASE ENTER THE NAME

 OF BUFFER POOL TO USE FOR

 TABLE SPACE

 BLANK FOR DEFAULT BUFFER

 POOL.

Explanation

This message is shown during the Data Server start, if the Performance Warehouse function is requested and requires a new table space.

- <V1> is the DB2 subsystem ID.
- *<V2>* is the new required table space.

User response

Enter the name of the buffer pool to use for the new table space through operator reply. To do this, search for the corresponding 'write to operator' output and locate the number of this output. Then enter a 'write to operator' reply: '/r NO#,REPLY' where NO# is the located number and REPLY is the chosen buffer pool (enter a blank as REPLY if you want to use the assigned default buffer pool). For further information on how to set up the Data Server for the Performance Warehouse, see Installation and Configuration.

FPEV5022S<V1> ENTERED STORAGEGROUP<V2> IS UNKNOWN

Explanation

None.

- <V1> is the DB2 subsystem ID.
- *<V2>* is the storage group requested in message FPEV5020I.

User response

Create a new storage group in DB2 or choose a different existing one. Then restart the Performance Warehouse function in the Data Server by means of the MODIFY command 'PERFORMANCEWAREHOUSE=YES' and specify the chosen storage group name.

FPEV5023S </V1> ENTERED BUFFER POOL </V2> IS UNKNOWN

Explanation

None.

- <V1> is the DB2 subsystem ID.
- *<V2>* is the buffer pool requested in message FPEV5021I.

User response

Restart the Performance Warehouse function in the Data Server by means of the MODIFY command 'PERFORMANCEWAREHOUSE=YES' and specify the correct buffer pool name.

FPEV5024S </V1> ENTERED STORAGE GROUP </V2> OR BUFFER POOL <V3> IS UNKNOWN

Explanation

None.

- *<V1>* is the DB2 subsystem ID.
- *<V2>* is the storage group requested in message FPEV5020I.
- *<V3>* is the buffer pool requested in message FPEV5021I.

User response

Verify the specified storage group and buffer pool name. Both names must be known to DB2 and the Data Server userID/groupID must have usage privileges of both DB2 objects. Then restart the Performance Warehouse function in the Data Server using the MODIFY command 'PERFORMANCEWAREHOUSE=YES'. You can then enter the correct names again.

FPEV5025S </Pre>

TO ACCESS DATABASE DB2PM

Explanation

- *<V1>* is the DB2 subsystem ID.
- *<V2>* is the storage group requested in message FPEV5020I.

User response

Ensure that the Data Server userID/groupID DB2PM has USE privileges for the specified storage group and

has DBADM privileges on database DB2PM. Then restart the Performance Warehouse function in the Data Server using the MODIFY command 'PERFORMANCEWAREHOUSE=YES'.

FPEV5026S </V1> SERVER IS NOT ALLOWED TO USE BUFFER POOL </2> OR TO ACCESS DATABASE DB2PM

Explanation

- *<V1>* is the DB2 subsystem ID.
- *<V2>* is the buffer pool requested in message FPEV5021I.

User response

Ensure that the Data Server userID/groupID DB2PM has USAGE privilege for the specified buffer pool and has DBADM privilege on database DB2PM. Then restart the Performance Warehouse function in the Data Server using the MODIFY command with 'PERFORMANCEWAREHOUSE=YES'.

FPEV5027S<V1> SERVER IS NOT ALLOWED
TO USE STORAGE GROUP <V2>,
BUFFER POOL <V3> OR TO
ACCESS DATABASE DB2PM

Explanation

None.

- <V1> is the DB2 subsystem ID.
- *<V2>* is the storage group requested in message FPEV5020I.
- *<V3>* is the buffer pool requested in message FPEV5021I.

User response

Ensure that the Data Server userID/groupID DB2PM has USAGE privilege for the specified buffer pool and storage group and has DBADM privilege on database DB2PM. Then restart the Performance Warehouse function in the Data Server using the MODIFY command with 'PERFORMANCEWAREHOUSE=YES'.

FPEV5028I </V1> REQUIRED DATABASE DB2PM NOT FOUND. CREATING IT

Explanation

The Performance Warehouse function of the Data Server requires a DB2 database DB2PM. This database was not found and is now created.

• <V1> is the DB2 subsystem ID.

None.

FPEV5029I

29I </V1> CREATION OF DATABASE DB2PM WAS SUCCESSFUL

Explanation

None.

• <V1> is the DB2 subsystem ID.

User response

None.

FPEV5030S </P>

Explanation

None.

• <V1> is the DB2 subsystem ID.

User response

You can either grant CREATEDBA privileges to the userID or group DB2PM, or create the DB2PM database manually and grant DBADM privileges to the DB2PM userid or group. Then restart the Performance Warehouse function in the Data Server using the MODIFY 'PERFORMANCEWAREHOUSE=YES' command. For further information on how to set up the Data Server for the Performance Warehouse, see Installation and Configuration.

FPEV5031S </V1> SERVER IS NOT STARTED WITH USERID DB2PM OR IS NOT MEMBER OF GROUP DB2PM

Explanation

Performance Warehouse functions started from the Data Server must be started using the MVS task user ID DB2PM, or a member of the DB2PM RACF group.

• <V1> is the DB2 subsystem ID.

This message is written if a SET CURRENT SQLID = 'DB2PM' fails with SQLCODE = -553, which is specified as: "*auth-id* SPECIFIED IS NOT ONE OF THE VALID AUTHORIZATION IDS" and further explained as: "The authorization ID specified as the value of the 'authorization-id' or host variable in the SQL SET CURRENT SQLID statement is neither the user's primary authorization ID nor one of the associated secondary authorization IDs."

User response

Change the MVS task user ID to DB2PM or to the DB2PM RACF group, then restart the Data Server. For further information on how to set up the Data Server for the Performance Warehouse, see *Installation and Configuration*.

One way to analyze this error is to run an Audit trace when authorization changes happen. The trace shows the IFCIDs 55 (Set Current SOLID), 83 (End Of Identify request), and 87 (End Of Signon request). These IFCIDs report the primary and secondary, respectively the old and the new SQLID. You can start the Audit trace data collection with AUDIT CLASS(7) or with USER CLASS(30) IFCID(55,83,87). To collect the trace data into your private sequential data set, you can use the ISPF Collect Report Data function (option 3, then option 6a). After the Audit trace data was collected, you can run an AUDIT TRACE TYPE(ALL) batch report or provide IBM with the sequential files containing the collected Audit trace data. The data should show the result from the inaction between DB2 and RACF. especially whether the DB2PM group name was returned to DB2 as one of the secondary authorization IDs.

FPEV5032S </P>

Explanation

None.

• <V1> is the DB2 subsystem ID.

User response

Check the system log for details about the abend. Try to restart the MVS system catalog and restart the Data Server. If the problem persists, contact IBM support.

FPEV5033W <V1> SERVER RUNNING OUT OF MEMORY, SEE JOB LOG FOR DETAILS

Explanation

The Data Server could not obtain sufficient memory to contain data.

• <V1> is the DB2 subsystem ID.

User response

This could be a temporary problem. If the problem persists, increase the region size for the OMEGAMON Collector and restart the Data Server, or contact IBM support.

FPEV5034I	<v1> PLEASE ENTER NOW THE</v1>
	NAME OF THE 32 KB BUFFER

POOL TO USE FOR TABLE SPACE </2>. ENTER BLANK FOR DEFAULT BUFFER POOL.

Explanation

• *<V1>* is the DB2 subsystem ID.

Performance Expert needs to associate a 32 KB buffer pool to a table space.

User response

Enter the name of a 32 KB buffer pool (BP32K, or a name in the range BP32K1-BP32K9) as a write to operator (WTO) reply. To do this, locate the number of this WTO message in the system log. Then enter '/r xxx,buffer pool', where xxx is the WTO number and 'buffer pool' is the name of the buffer pool. The Data Server requires USAGE privilege for this buffer pool.

FPEV5035E <V1> SPECIFIED BUFFER POOL <V2> IS NOT A VALID 32 KB BUFFER POOL NAME

Explanation

- *<V1>* is the DB2 subsystem ID.
- <V2> is the buffer pool name entered in response to message FPEV5034I.

The entered name is not a valid 32 KB buffer pool.

User response

Message FPEV5034I is shown again. Enter the correct 32 KB buffer pool name. This must be BP32K, or a name in the range BP32K1-BP32K9.

FPEV5036I <V1> PWH SERVER WAITING FOR DB2 INITIALIZATION

Explanation

DB2 subsystem is stopped. Performance Warehouse is waiting for DB2 restart.

• <V1> is the DB2 subsystem ID.

User response

None.

FPEV5037E<V1> BUFFER POOL <V2> FOR
TABLESPACE <V3> IN RESPONSE
FILE IS NO 32K BUFFER POOL

Explanation

During the creation of the Performance Warehouse for the indicated subsystem a response data set was

found and used. However, the buffer pool specified in this response data set is not a 32 KB buffer pool.

- <V1> is the DB2 subsystem ID.
- <*V2>* is the specified buffer pool that is not a 32 KB buffer pool.
- *<V3>* is the table space for which the buffer pool was specified.

User response

Edit the response data set and correct the specified buffer pool. The response data set can be found in <*HLQ>*. <*DB2SSID>*. SRVRESP, where <*HLQ>* is the high-level qualifier specified in the Configuration Tool (formerly ICAT) for temporary data sets of the OMEGAMON Collector, and <*DB2SSID>* is the DB2 subsystem ID indicated in <*V1>*.

FPEV5040E	<v1> PWH FOUND AN</v1>
	INCOMPATIBLE DATABASE
	DB2PM

Explanation

During Performance Warehouse (PWH) startup an incompatible database DB2PM was detected.

• <V1> is the DB2 subsystem ID.

User response

Stop the OMEGAMON Collector, drop or migrate the existing Performance Warehouse database as described in the product documentation and restart the OMEGAMON Collector.

FPEV504 HISTORY DATA SET OR HISTORY DATA SPACE MUST BE SPECIFIED

Explanation

Both, history data set size and data space size were reset to 0 in the Data Server Parameters window.

User response

Specify a size value for either history data set or history data space.

FPEV613 USER AUTHORIZATION EXIT DENIED YOUR REQUEST

Explanation

You tried to perform a Performance Expert function. The authorization specified for your user ID in the user authorization exit rejected your access to this function.

See your database administrator to clarify if you can get the proper authorization to use this function.

FPEV614 USER AUTHORIZATION EXIT RETURNS NO DATA

Explanation

According to the authorization specified for your user ID in the user authorization exit, no data is to to be returned to you.

User response

None.

FPEV615 SEVERE ERROR OCCURRED IN USER AUTHORIZATION EXIT

Explanation

The user authorization exit failed with a severe error.

User response

Contact your system programmer.

FPEV6801E </V1> READING SERVER PARAMETER FAILED, SEE JOB LOG FOR DETAILS

Explanation

During the start of the Collect Report Data job the output data set could not be created.

• <V1> is the DB2 subsystem ID.

User response

Check SYSPRINT of the job for more details and correct the error. Restart the PWH process.

FPEV6802E<V1> INCORRECT SERVER CRD
START PARAMETER

Explanation

During the start of the Collect Report Data job the required job parameters were not found.

• *<V1>* is the DB2 subsystem ID.

User response

Check the JCL of the Performance Warehouse job.

FPEV6803E <V1> UPDATING SERVER CRD STATUS FAILED, SEE JOB LOG FOR DETAILS

Explanation

During the start of the Collect Report Data job the output data set could not be created.

• <V1> is the DB2 subsystem ID.

User response

Check SYSPRINT of the job for more details and correct the error. Restart the PWH process using the previously used GUI (XE, VTAM, PE Client, Performance Warehouse).

FPEV6804I <V1> <V2> IS STARTING

Explanation

A Collect Report Data job or an internal CRD subtask is starting.

- *<V1>* is the DB2 subsystem ID.
- *<V1>* is the name of the Performance Warehouse function (Collect Report Data).

User response

None.

```
FPEV6805I <V1> <V2> IS STOPPING
```

Explanation

A Collect Report Data job or an internal CRD subtask is stopping.

- <V1> is the DB2 subsystem ID.
- *<V1>* is the name of the Performance Warehouse function (Collect Report Data).

User response

None.

FPEV6806I<V1> <V2> IS RESTARTING DB2TRACE

Explanation

During the collection of DB2 trace data the started trace was lost. The trace is restarted. This might happen, for example, if the trace was stopped manually using a DB2 STOP TRACE command.

- <V1> is the DB2 subsystem ID.
- *<V1>* is the name of the Performance Warehouse function (Collect Report Data).

User response

If the message is not caused by STOP TRACE commands, and if the message shows up several

times during the collection of DB2 trace data, contact IBM support.

FPEV6807I </2> TRACES LOST

Explanation

During the collection of DB2 trace data the started trace was lost. The trace is restarted. This might happen, for example, if the trace was stopped manually using a DB2 STOP TRACE command.

- <V1> is the DB2 subsystem ID.
- *<V1>* is the name of the Performance Warehouse function (Collect Report Data).

User response

If the message is not caused by STOP TRACE commands, and if the message shows up several times during the collection of DB2 trace data, contact IBM support.

FPEV6808E<V1> <V2> TRACES FAILED, SEEJOB LOG FOR DETAILS

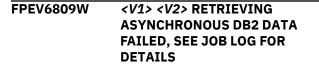
Explanation

During the collection of DB2 trace data the necessary DB2 operation failed.

- <V1> is the DB2 subsystem ID.
- *<V1>* is the name of the Performance Warehouse function (Collect Report Data).

User response

This might be a temporary DB2 problem. Check SYSPRINT of the job for more details. Restart the PWH process using the previously used GUI (XE, VTAM, PE Client, Performance Warehouse).



Explanation

During the collection of DB2 trace data the necessary DB2 operation failed.

- <V1> is the DB2 subsystem ID.
- <*V1>* is the name of the Performance Warehouse function (Collect Report Data).

User response

This might be a temporary DB2 problem. Check SYSPRINT of the job for more details. Restart the PWH process using the previously used GUI (XE, VTAM, PE Client, Performance Warehouse).

FPEV6810W <V1> TASK <V2> DID NOT RESPOND TO TERMINATION REQUEST

Explanation

During the termination of a Collect Report Data job a subtask did not respond to the termination request.

- *<V1>* is the DB2 subsystem ID.
- *<V1>* is the name of the Collect Report Data subtask.

User response

This might be a temporary system problem. If the problem occurs at the end of each Collect Report Data job, contact IBM support.

FPEV6811W <V1> SYSTEM EXCEPTION CAUGHT, COLLECT REPORT DATA TASK ENDING ABNORMALLY

Explanation

During the execution of a Collect Report Data job the job received an MVS system exception.

• <V1> is the DB2 subsystem ID.

User response

Check the system log for details about the abend.

Explanation

The collection of DB2 trace data was stopped.

- <V1> is the DB2 subsystem ID.
- <V1> is the reason why the collection was stopped.

User response

Check the indicated reason. Usually, the collection stops according to specified stop conditions. If preceding of following messages indicate an error, check SYSPRINT for additional details.

FPEV6813I </V1> SPECIFIED OP BUFFER SIZE TO HIGH FOR THIS DB2, REDUCED IT TO 1 MB

Explanation

The configuration of the Collect Report Data step in the Performance Warehouse contains a OP buffer size

that is not supported with this DB2 version. The OP buffer size is adjusted to 1 MB.

• *<V1>* is the DB2 subsystem ID.

User response

None.

FPEV6814I </V1> USER </V2> DOES NOT HAVE REQUIRED MONITOR1/2 PRIVILEGE TO COLLECT REPORT DATA

Explanation

The Collect Report Data did not start because the user does not have sufficient DB2 authority.

- *<V1>* is the DB2 subsystem ID.
- <*V2*> is the user ID of the Performance Warehouse job.

User response

The system administrator should grant the necessary MONITOR1 or MONITOR2 privileges for the user ID or group ID of the Performance Warehouse job.

FPEV6823ECOMMAND <V1> NOT FOUND IN
SYSIN. PARSING STOPPED

Explanation

An invalid command was found.

• <*V1>* is the invalid command name.

User response

Correct the command and retry.

FPEV6831W <V1> UNSUPPORTED COMMAND <V2> AT LINE <F3>, POSITION <F4> IGNORED

Explanation

The OMEGAMON Collector startup configuration contains an invalid parameter.

- <V1> is the DB2 subsystem ID.
- *<V2>* is the command name.
- <F3> is the line number.
- *<F4>* is the position number.

User response

Use the Configuration Tool (formerly ICAT) and correct the parameter.

FPEV6834W <V1> DB2 SUBSYSTEM (<V2>) -THIS DB2 VERSION IS NOT SUPPORTED

Explanation

This message is issued when trying to collect data for an unsupported DB2 version.

- <V1> is the name of the monitored DB2 subsystem.
- *<V2>* is the version of the monitored DB2 subsystem.

User response

None.

FPEV701	SERVER <v1> NO LONGER</v1>
	AVAILABLE

Explanation

None.

• <V1> is the DB2 subsystem ID.

User response

Restart the Data Server if necessary and reconnect to it.

FPEV702 UNABLE TO CONNECT TO SERVER </1>

Explanation

Unexpected error.

• <V1> is the DB2 subsystem ID.

User response

Check the log for any Data Server errors. Log on to TSO/E again. If the problem recurs, contact IBM support.

```
FPEV703 ANOTHER USER IS UPDATING
THE PARAMETERS FOR SERVER
<V1>
```

Explanation

None.

• <V1> is the DB2 subsystem ID.

User response

Try again later.

FPEV704

<V1> IS NOT AUTHORIZED TO UPDATE THE PARAMETERS FOR SERVER <V2>

None.

- *<V1>* is the user ID.
- <V2> is the DB2 subsystem ID.

User response

Use the ADMINUSER command to add this user.

FPEV705

THE PARAMETERS FOR SERVER <V1> ARE CURRENTLY UNAVAILABLE

Explanation

Unexpected error.

• <V1> is the DB2 subsystem ID.

User response

Check the log for any Data Server errors. Log on to TSO/E again. If the problem recurs, contact IBM support.

FPEV706 LOADING THE QUALIFICATIONS FOR SERVER *<V1>* FAILED

Explanation

Unexpected error.

• <V1> is the DB2 subsystem ID.

User response

Check the log for any Data Server errors. Log on to TSO/E again. If the problem recurs, contact IBM support.

FPEV710 <V1> IS AN INVALID COMMAND

Explanation

You are not allowed to issue this command here.

• *<V1>* is the invalid command you issued.

User response

Do not issue this command.

FPEV711 COLLECTION INTERVAL MUST BE NUMERIC IN THE RANGE 1 TO 86400 SECONDS

Explanation

None.

User response

Correct the field.

FPEV712 MAXIMUM SIZE OF HISTORY DATA SET MUST BE NUMERIC IN THE RANGE 0 TO 9999999 KILOBYTES

Explanation

None.

User response

Use the Configuration Tool (formerly ICAT) and specify a larger size.

FPEV713 DATASPACE SIZE MUST BE NUMERIC IN THE RANGE 0 TO 2097148 KILOBYTES

Explanation

None.

User response

Correct the field.

FPEV714 NUMBER OF EXTENTS MUST BE NUMERIC

Explanation

None.

User response

Enter a positive integer.

FPEV801 ERROR SAVING PARAMETERS FOR SERVER <V1>

Explanation

An unexpected error has occurred.

• <V1> is the DB2 subsystem ID.

User response

Reconnect. If the problem recurs, contact IBM support.

FPEV911 ERROR PROCESSING GETMAIN. RC <V1>

Explanation

An error occurred attempting to allocate virtual storage.

• *<V1>* is the return code.

User response

Increase the region size and retry the OMEGAMON Collector administrator's dialog.

FPEV921 TBCREATE FAILURE. RC <V1>

Explanation

An unexpected error has occurred.

• *<V1>* is the return code.

User response

Reconnect. If the problem recurs, contact IBM support.

FPEV922 TBDISPL FAILURE. RC <V1>

Explanation

An unexpected error has occurred.

• *<V1>* is the return code.

User response

Reconnect. If the problem recurs, contact IBM support.

FPEV923 TBADD FAILURE. RC <V1>

Explanation

An unexpected error has occurred.

FPEW - System Parameters report set messages

FPEW0110U	INSUFFICIENT STORAGE AVAILABLE TO STORE SYSTEM PARAMETERS DATA	FPEW0130U	INSUFFICIENT STORAGE AVAILABLE TO EXTEND SYSTEM PARAMETERS DATA
Explanation		Explanation	
	ufficient storage available to continue System Parameters report.		sufficient storage available to continue System Parameters report.
User response		User response	
Increase the rea	gion size and rerun the job.	Increase the re	gion size and rerun the job.
FPEW0120I	IFCID 106 NOT SUPPORTED	FPEW1246S	UNSUCCESSFUL ATTEMPT WRITING TO THE FILE DATA SET
Explanation			OF SYSTEM PARAMETERS
None.		Explanation	
User response			ed while writing data to the system
None.		parameters file	data set.

• *<V1>* is the return code.

User response

Reconnect. If the problem recurs, contact IBM support.

FPEV9997I </U2> </U3> </U3> </U5> </U6> </U7> </U8> </U9>

Explanation

For IBM support personnel only.

User response

None.

FPEV9999I <V1>

Explanation

A Performance Expert internal error has occurred. This message is meant for IBM support personnel.

• *<V1>* is a symptom record used by IBM support personnel to diagnose the problem.

User response

Save the information provided in the message and contact IBM support.

Check for system messages detailing the problem.

FPEX - Audit report set messages

FPEX0600S EXCEPTIONAL CONDITION OCCURRED DURING AUDIT PROCESSING. MAIN STORAGE ALLOCATION FAILED

Explanation

There was not enough storage available to continue Audit processing.

User response

Increase the region size, and rerun the job.

FPEX0610S EXCEPTIONAL CONDITION OCCURRED DURING AUDIT PROCESSING. MAIN STORAGE RELEASE FAILED

Explanation

An attempt to release storage failed.

FPEY - Explain report set messages

FPEY0001W DB2 RELEASE <V1> IS NOT SUPPORTED BY THIS PRODUCT VERSION. AN EXPLAIN REQUEST FOR <V2> HAS BEEN IGNORED

Explanation

The DB2 subsystem is at a release level that is not supported by this version of OMEGAMON XE for DB2 PE.

- <V1> is the DB2 release.
- <V2> is the subsystem ID.

FPEY0002W CALL ATTACH FUNCTION <V1> FAILED. RETURN CODE <V2>, REASON CODE <V3>

Explanation

A problem was encountered establishing the required connection between OMEGAMON XE for DB2 PE and DB2.

- *<V1>* is the Call Attach Facility (CAF) function.
- *<V2>* is the return code.
- <*V*3> is the reason code.

User response

Rerun the job. If the problem recurs, contact IBM support.

FPEX4252I<V1> <V2> RECORDS WRITTEN TO
DDNAME <V3>

Explanation

An AUDIT FILE subcommand has completed its function.

- *<V1>* is the number of records written.
- <*V*2> is the file type (for example, AUTHFAIL).
- *<V3>* is the ddname for the file.

User response

None.

User response

Ensure that the OMEGAMON XE for DB2 PE Explain plan name (DB2PMX32) exists. If the Explain plan was bound with a name other than the default plan name, this must be specified in the GLOBAL PLANEXPLAIN parameter of a OMEGAMON XE for DB2 PE batch Explain request job.

FPEY0003W DB2 CAF SUPPORT CANNOT BE LOADED. DB2 LOAD LIBRARY MAY NOT BE SPECIFIED IN STEPLIB

Explanation

OMEGAMON XE for DB2 PE could notload the Call Attach Facility (CAF) support modules. The DB2 load library may be missing in the STEPLIB DD statement.

User response

Determine why OMEGAMON XE for DB2 PE cannot load the required modules. Resubmit the job.

FPEY0100I ACCORDING TO THE DB2 CATALOG YOU DO NOT HAVE A PLAN_TABLE. A PLAN_TABLE WILL NOW BE CREATED FOR AUTHORIZATION ID <V1>

A PLAN_TABLE could not be found for the current authorization ID. A PLAN_TABLE is then created providing that proper authorization exists. If successful, this message is followed by message FPEY0102I.

• *<V1>* is the authorization ID.

User response

None.

FPEY0102I EXPLAIN TABLE NAMED <V1>.PLAN_TABLE CREATED IN THE DEFAULT DATABASE

Explanation

An Explain table was created for the current authorization ID in the default database.

• *<V1>* is the authorization ID.

User response

None.

FPEY0104I COLUMN <V1> HAS BEEN ADDED TO <V2>.PLAN_TABLE

Explanation

The PLAN_TABLE for the current authorization ID has been altered with columns compatible to the DB2 release being run.

- *<V1>* is the column name.
- *<V2>* is the authorization ID.

User response

None.

FPEY0105ILAST COLUMN <V1> HAS BEENADDED TO <V2>.PLAN_TABLE

Explanation

The PLAN_TABLE for the current authorization ID has been altered with columns compatible to the DB2 release being run.

- <V1> is the column name
- <V2> is the authorization ID

User response

No action required.

FPEY0106I LAST COLUMN <V1> HAS BEEN ALTERED FOR <V2>.PLAN_TABLE

Explanation

The PLAN_TABLE for the current authorization ID has been altered with columns compatible to the DB2 release being run.

- <V1> is the column name
- <V2> is the authorization ID

User response

No action required.

FPEY0110I NO STATISTICS AVAILABLE -EXECUTE RUNSTATS

Explanation

No DB2 catalog statistics are available for the current table space.

User response

Perform RUNSTATS against the table space before you use OMEGAMON XE for DB2 PE Explain.

FPEY0120I INDEX INFORMATION SUPPRESSED BY USER REQUEST

Explanation

The user has specified *INDEX=N* for the EXPLAIN PLAN, EXPLAIN QMFQUERY, or EXPLAIN QUERYNO request. No column information for the chosen index will be shown.

User response

None.

FPEY0140I NOTE: <V1>.<V2> CONTAINS <V3> ACTIVE PAGES - CONSIDER A USABLE INDEX

Explanation

This message is produced if DB2 has chosen a table space scan for a table located in a table space larger than 10 active pages.

- *<V1>* is the database name.
- *<V2>* is the table space name.
- <V3> is the number of active pages.

User response

If the access path should be index-based, create a usable index, otherwise no action is required.

FPEY0162I	PACKAGE REPORTS NOT
	REQUESTED

You have specified that packages should not be explained for a specific plan. All DBRMs are explained, but no packages.

User response

None.

FPEY0164I PLAN <V1> HAS MORE THAN <V2> PACKAGES

Explanation

The number of packages contained in the plan to be explained is greater than PACKLIMIT. The packages listed after the message include all versions if PACKAGES(ALL) has been specified. Otherwise only the latest versions are displayed.

- *<V1>* is the plan name.
- <V2> is the PACKLIMIT.

User response

Increase the number of packages from a plan that can be explained by specifying a PACKLIMIT greater than the number of packages to be explained. If PACKAGES(ALL) has been specified, then the number of packages to be explained can be reduced by changing the PACKAGES(ALL) specification to PACKAGES(YES).

FPEY0166I PACKAGE <V1> IN COLLECTION <V2> HAS THE FOLLOWING VERSIONS

Explanation

The package specified exists in several versions. All version identifications are listed. The number of packages explained by OMEGAMON XE for DB2 PE is controlled by the *PACKAGES, GEN,* and *FORCE* options. Processing continues.

- <V1> is the package name.
- *<V2>* is the collection name.

User response

None.

FPEY0180I CONNECTION TO SERVER <V1> SUCCESSFUL

Explanation

None.

• <V1> is the server.

User response

None.

```
FPEY0182I CONNECTION RESET TO <V1>
SUCCESSFUL
```

Explanation

None.

• <V1> is the local server.

User response

None.

FPEY0310I QUERY NO. <V1> DOES NOT EXIST FOR USER <V2> - REQUEST IGNORED

Explanation

The query number specified in an EXPLAIN QUERYNO request could not be located in the accessed PLAN_TABLE. If necessary, specify the correct authorization ID in the *OWNER* parameter. The statement is ignored, and processing continues with the next Explain request.

- *<V1>* is the query number.
- <V2> is the user.

User response

Verify that the query number does exist in the table. Also verify that the correct PLAN_TABLE is being accessed.

 FPEY0314I
 QNO <V1> IN DBRM <V2> PLAN

 <V3> IS NOT IN

 <V4>.PLAN_TABLE

Explanation

The specified query number could not be located for the plan and DBRM listed in the PLAN_TABLE of the plan binder. OMEGAMON XE for DB2 PE Explain continues looking for the next query number for the same plan.

- *<V1>* is the query number.
- <V2> is the DBRM.
- <V3> is the plan.
- *<V4>* is the authorization ID.

User response

None.

FPEY0316I

QNO <V1> IN PACKAGE <V2>.<V3> NOT IN <V4>.PLAN_TABLE

Explanation

The specified query number could not be located for the collection ID and package name listed in the PLAN_TABLE of the plan binder. OMEGAMON XE for DB2 PE Explain continues looking for the next query number for the same collection ID and package name.

- <V1> is the query number.
- <V2> is the collection ID.
- *<V3>* is the package name.
- *<V4>* is the authorization ID.

User response

None.

FPEY0320I PLAN <V1> NOT BOUND WITH EXPLAIN OPTION - REQUEST IGNORED

Explanation

The plan specified in an EXPLAIN PLAN request was not bound with the *EXPLAIN(YES)* bind option. The statement is ignored, and processing continues with the next Explain request.

• <V1> is the plan.

User response

Rebind the plan and rerun the job with the same input record.

FPEY0322I DBRM <V1> HAS NO ROWS IN <V2>.PLAN_TABLE - REQUEST IGNORED

Explanation

The plan specified in an EXPLAIN PLAN request was bound with the *EXPLAIN(YES)* bind option, but the rows in the PLAN_TABLE owned by the authorization ID have been deleted for the given DBRM. The statement is ignored, and processing continues with the next Explain request.

- *<V1>* is the DBRM.
- *<V2>* is the authorization ID.

User response

Rebind the plan and rerun the job with the same input record.

FPEY0324I PLAN_TABLE FOR USER <V1> DOES NOT EXIST - REQUEST IGNORED

Explanation

The authorization ID given as the *OWNER* for an EXPLAIN QUERYNO request has no PLAN_TABLE. The statement is ignored, and processing continues with the next Explain request.

• *<V1>* is the user.

User response

None.

FPEY0325I UNABLE TO EXPLAIN *<V1>* - NOT AUTHORIZED TO ACCESS *<V2>*.PLAN_TABLE

Explanation

The authorization ID does not have the privilege to perform the access to the PLAN_TABLE.

- <*V1>* is the collection ID and package name or the plan name.
- *<V2>* is the authorization ID.

User response

See your system programmer to get authorization.

FPEY0368I LOCATION CANNOT BE DETERMINED UNTIL EXECUTION TIME - PACKAGE IGNORED

Explanation

The *PACKAGES(YES)* specification on the EXPLAIN PLAN request has been ignored.

User response

None.

FPEY0370IPACKAGE <V1>.<V2>.(<V3>) NOTBOUND WITH EXPLAIN OPTION

Explanation

The package specified in an EXPLAIN PACKAGE request was not bound with the *EXPLAIN(YES)* bind option. The statement is ignored, and processing continues with the next Explain request.

- *<V1>* is the collection ID.
- *<V2>* is the package ID.
- <V3> is the version ID.

None.

FPEY0372I THIS REQUEST WILL RESULT IN <V1> PACKAGES WITH A TOTAL OF <V2> SOL STATEMENTS

OF <*V2>* SQL STATEMENTS (INCLUDING NON-EXPLAINABLE)

Explanation

The package statement you have specified will result in Explain of more than one package with a total of more than 300 SQL statements (counting both explainable and non-explainable). If this is what you require, the request should be reissued with the *FORCE(YES)* subparameter specified. The statement is ignored, and processing continues with the next Explain request.

- <V1> is the number of packages.
- *<V2>* is the number of SQL statements.

User response

None.

FPEY0374I NO PACKAGES FOUND FOR: <//2>

Explanation

No packages were found in SYSIBM.SYSPACKAGE that would satisfy the input specification. The statement is ignored, and processing continues with the next Explain request.

• *<V1>* is the input specification.

User response

None.

FPEY0376I NO PACKAGES FOUND FOR PLAN </12>. MATCHING PACKAGE </13>.</14></12> SPECIFIED IN SYSPACKLIST

Explanation

No packages were found in SYSIBM.SYSPACKAGE for the specified plan. The statement is ignored, and processing continues with the next Explain request.

- *<V1>* is the plan.
- *<V2>* is the location ID.
- *<V3>* is the collection ID.
- *<V4>* is the package ID.

User response

None.

FPEY0378I PACKAGE <V1>.<V2>.(<V3>) HAS NO ROWS IN SYSIBM.SYSPACKSTMT

Explanation

No rows were found in SYSIBM.SYSPACKSTMT for the specified package in the specified collection. The statement is ignored, and processing continues with the next Explain request.

- *<V1>* is the collection ID.
- *<V2>* is the package ID.
- <V3> is the version ID.

User response

None.

```
FPEY0380I QMF QUERY <V1>.<V2> DOES NOT
EXIST - REQUEST IGNORED
```

Explanation

A QMF query name specified in an EXPLAIN QMFQUERY request does not exist. If the OMEGAMON XE for DB2 PE Explain submitter is not the owner of the query, the query name must be prefixed with the authorization ID, like "AUTHID.QNAME". The statement is ignored, and processing continues with the next Explain request.

- *<V1>* is the authorization ID.
- *<V2>* is the query name.

User response

Verify that the query name is spelled correctly.

FPEY0382I QMF OBJECT <V1>.<V2> IS A <V3> AND NOT A QUERY -REQUEST IGNORED

Explanation

The QMF object specified as the query name is not a query. The statement is ignored, and processing continues with the next Explain request.

- *<V1>* is the authorization ID.
- <V2> is the query name.
- *<V3>* is either a *PROC* or a *FORM*.

User response

None.

FPEY0384I QUERY <V1>.<V2> IS A <V3> QUERY, MUST BE SQL - REQUEST IGNORED

The QMF query specified as the query name is not an SQL query. The statement is ignored, and processing continues with the next Explain request.

- *<V1>* is the authorization ID.
- <*V*2> is the query name.
- *<V3>* is either *QBE* or *PROMPTED*.

User response

None.

```
FPEY0386I QMF QUERY <V1> IS RESTRICTED
TO OWNER - REQUEST IGNORED
```

Explanation

The QMF query specified as the query name can only be explained by its owner. The statement is ignored, and processing continues with the next Explain request.

• *<V1>* is the specified QMF query.

User response

To explain a QMF query created by a different authorization ID, the query must be saved with the *SHARE=YES* parameter.

FPEY0388I END OF QMF QUERY NOT FOUND -REQUEST IGNORED

Explanation

The QMF statement was found to be larger than 32KB. Either the QMF query is more than 409 lines or the end-of-statement marker was not found. In either case, the request is ignored, and processing continues with the next Explain request.

User response

None.

FPEY0500W PREPARE OF <V1> FAILED. SQL CODE: <V2>

Explanation

A prepare statement failed during preparing a select statement for *<V1>*. A formatted print of the SQLCA and an error message are provided.

- *<V1>* is the object of the select statement.
- <V2> is the SQL code.

User response

Check the SQL code and follow the instructions given in *DB2 Messages and Codes* (or in the corresponding manual of the DB2 version you have installed).

FPEY0501I </V1>.PLAN_TABLE DOES NOT EXIST

Explanation

None.

• *<V1>* is the authorization ID.

User response

None.

FPEY0502I	PLAN <v1> BOUND WITH *</v1>
	PACKLIST BIND OPTION.
	PACKAGES SHOWN MAY NOT BE
	FACKAGES SHOWN MAT NOT DE
	USED IN PLAN

Explanation

Since the *PACKLIST* bind option contained a wildcard specification when the plan was bound, DB2 will not determine the packages to be used until runtime. OMEGAMON XE for DB2 PE Explain may report on all eligible packages, not just those used by the plan.

• <V1> is the plan.

User response

None.

FPEY0504W DECLARE OF <V1> FAILED. SQL CODE: <V2>

Explanation

A declare statement failed during declaring the program cursor. A formatted print of the SQLCA and an error message are provided.

- *<V1>* is the program cursor.
- *<V2>* is the SQL code.

User response

Check the SQL code and follow the instructions given in *DB2 Messages and Codes* (or in the corresponding manual of the DB2 version you have installed).

FPEY0508W OPEN OF <V1> FAILED. SQL CODE: <V2>

An open statement failed during opening the program cursor. A formatted print of the SQLCA and an error message are provided.

- *<V1>* is the program cursor.
- <*V*2> is the SQL code.

User response

Check the SQL code and follow the instructions given in *DB2 Messages and Codes* (or in the corresponding manual of the DB2 version you have installed).

FPEY0509WFUNCTION STEP <V1> FOR TABLE<V2>FAILED. SQL CODE <V3>

Explanation

An SQL statement failed. A formatted print of the SQLCA and an error message are provided.

• <V1> is the function step keyword:

STORAGE

No storage is available for the table row

SELECT

SQL SELECT statement failed

SELECT COUNT

SQL SELECT COUNT statement failed

INSERT

SQL INSERT statement failed

PROGERR

Internal program error.

- <*V*2> is the table name.
- <*V*3> is the SQL code.

User response

Check the SQL code and follow the instructions given in *DB2 Messages and Codes* (or in the corresponding manual of the DB2 version you have installed).

FPEY0510W FUNCTION STEP <V1> FOR CURSOR <V2> WITH TABLE <V3>FAILED. SQL CODE <V4>

Explanation

An SQL statement failed. A formatted print of the SQLCA and an error message are provided.

• <V1> is the function step keyword:

STORAGE

No storage is available for the table row

OPEN

SQL OPEN CURSOR statement failed

FETCH

SQL FETCH CURSOR statement failed

CLOSE

SQL CLOSE CURSOR statement failed

PROGERR

Internal program error.

- <V2> is the cursor name.
- *<V3>* is the table name.
- <V4> is the SQL code.

User response

Check the SQL code and follow the instructions given in *DB2 Messages and Codes* (or in the corresponding manual of the DB2 version you have installed).

FPEY0514W CURRENT SQLID COULD NOT BE OBTAINED, WILL USE AUTHORIZATION ID: *<V1>*

Explanation

The OMEGAMON XE for DB2 PE Explain function could not select the current SQLID (secondary authorization ID). The program continues using the primary authorization ID. A formatted print of the SQLCA and an error message are provided.

• *<V1>* is the primary authorization ID.

User response

None.

FPEY0515ECURRENT DEGREE <V1> COULD
NOT BE OBTAINED

Explanation

The OMEGAMON XE for DB2 PE Explain function could not set the current degree specified in the EXPLAIN command. A formatted printout of the SQLCA is produced.

• *<V1>* is the degree specified in the command.

User response

See *DB2 Messages and Codes* for a description of the SQL code.

FPEY0520W OPEN OF C_KEYS FAILED. SQL CODE: <V1>

Explanation

An error was detected during opening a cursor for SYSIBM.SYSKEYS joined with SYSIBM.SYSINDEXES. OMEGAMON XE for DB2 PE Explain continues with the current request, after printing the formatted SQLCA and the error message.

• <V1> is the SQL code.

User response

See *DB2 Messages and Codes* (or the corresponding manual of the DB2 version you have installed) for a description of the SQL code.

FPEY0522W FETCH OF C_KEYS FAILED. SQL CODE: <V1>

Explanation

An error was detected during fetch from SYSIBM.SYSKEYS joined with SYSIBM.SYSINDEXES. OMEGAMON XE for DB2 PE Explain continues with the current request, after printing the formatted SQLCA and the error message.

• <V1> is the SQL code.

User response

See *DB2 Messages and Codes* (or the corresponding manual of the DB2 version you have installed) for a description of the SQL code.

FPEY0524W OPEN OF C_IXCOL FAILED. SQL CODE: <V1>

Explanation

An error was detected during opening a cursor for SYSIBM.SYSKEYS joined with SYSIBM.SYSINDEXES and SYSIBM.SYSTABLES. OMEGAMON XE for DB2 PE Explain continues with the current request, after printing the formatted SQLCA and the error message.

• <V1> is the SQL code.

User response

See *DB2 Messages and Codes* (or the corresponding manual of the DB2 version you have installed) for a description of the SQL code.

FPEY0526W FETCH OF C_IXCOL FAILED. SQL CODE: <V1>

Explanation

An error was detected during fetch from SYSIBM.SYSKEYS joined with SYSIBM.SYSINDEXES and SYSIBM.SYSTABLES. OMEGAMON XE for DB2 PE Explain continues with the current request, after printing the formatted SQLCA and the error message.

• <V1> is the SQL code.

User response

See *DB2 Messages and Codes* (or the corresponding manual of the DB2 version you have installed) for a description of the SQL code.

FPEY0528W OPEN OF C_STMT FAILED. SQL CODE: <V1>

Explanation

An error was detected during opening a cursor for SYSIBM.SYSSTMT. A formatted print of the SQLCA and an error message are provided. Processing of the current request is stopped and continues with the next Explain request.

• *<V1>* is the SQL code.

User response

None.

FPEY0530W FETCH OF C_STMT FAILED. SQL CODE: <V1>

Explanation

An error was detected during a fetch from SYSIBM.SYSSTMT. A formatted print of the SQLCA and an error message are provided.

• <V1> is the SQL code.

User response

None.

FPEY0536W EXPLAIN OF A REMOTE OBJECT IS NOT ALLOWED. SQL CODE: <V1>

Explanation

An immediate EXPLAIN statement failed, because the statement being explained contained a table located in another DB2 system. The EXPLAIN statement may only contain local objects. Processing continues with the next Explain request.

• <V1> is the SQL code.

User response

See *DB2 Messages and Codes* (or the corresponding manual of the DB2 version you have installed) for a description of the SQL code.

FPEY0538W	EXPLAIN OF SUPPLIED SQL-
	STATEMENT FAILED. SQL CODE:
	<v1></v1>

An immediate EXPLAIN statement failed. A formatted print of the SQLCA and an error message are provided together with the statement to be explained. Processing continues with the next Explain request.

• <V1> is the SQL code.

User response

See *DB2 Messages and Codes* (or the corresponding manual of the DB2 version you have installed) for a description of the SQL code.

FPEY0540W TABLE SPACE <V1>.<V2> NOT FOUND IN SYSIBM.SYSTABLESPACE. SQL CODE: <V3>

Explanation

The listed table space could not be found in SYSIBM.SYSTABLESPACE.

- <V1> is the database name.
- <V2> is the table space name.
- <*V*3> is the SQL code.

User response

See *DB2 Messages and Codes* (or the corresponding manual of the DB2 version you have installed) for a description of the SQL code.

FPEY0542W TABLE <V1>.<V2> NOT FOUND IN SYSIBM.SYSTABLES. SQL CODE: <V3>

Explanation

The listed table could not be found in SYSIBM.SYSTABLES.

- <V1> is the authorization ID.
- <V2> is the table name.
- <V3> is the SQL code.

User response

See *DB2 Messages and Codes* (or the corresponding manual of the DB2 version you have installed) for a description of the SQL code.

FPEY0544W COLUMN <V1> NOT FETCHED FROM SYSIBM.SYSCOLUMNS. SQL CODE: <V2>

Explanation

The listed table could not be found in SYSIBM.SYSCOLUMNS. For other SQL codes, OMEGAMON XE for DB2 PE Explain continues with the current request, after printing the formatted SQLCA and the error message.

- *<V1>* is the column name.
- <V2> is the SQL code.

User response

See *DB2 Messages and Codes* (or the corresponding manual of the DB2 version you have installed) for a description of the SQL code.

FPEY0546W INDEX <V1>.<V2> NOT FOUND FROM SYSIBM.SYSINDEXES. SQL CODE: <V3>

Explanation

The listed index could not be found in SYSIBM.SYSINDEXES. A formatted print of the SQLCA and an error message are provided.

- *<V1>* is the authorization ID.
- <V2> is the index name.
- <V3> is the SQL code.

User response

See *DB2 Messages and Codes* (or the corresponding manual of the DB2 version you have installed) for a description of the SQL code.

FPEY0548W PLAN <V1> NOT FOUND IN SYSIBM.SYSPLAN. SQL CODE: <V2>

Explanation

The listed plan could not be found in SYSIBM.SYSPLAN.

- *<V1>* is the plan name.
- <V2> is the SQL code.

User response

See *DB2 Messages and Codes* (or the corresponding manual of the DB2 version you have installed) for a description of the SQL code.

FPEY0554W	DATABASE <v1>.<v2> NOT</v2></v1>
	FOUND IN
	SYSIBM.SYSDATABASE. SQL
	CODE: /3

The listed database could not be found in SYSIBM.SYSDATABASE.

- *<V1>* is the authorization ID.
- *<V2>* is the database name.
- <V3> is the SQL code.

User response

See *DB2 Messages and Codes* (or the corresponding manual of the DB2 version you have installed) for a description of the SQL code.

FPEY0560W OPEN OF C_TSKEYS FAILED. SQL CODE: <V1>

Explanation

An error was detected during opening a cursor for SYSIBM.SYSKEYS. OMEGAMON XE for DB2 PE Explain continues with the current request, after printing the formatted SQLCA and the error message.

• <V1> is the SQL code.

User response

See *DB2 Messages and Codes* (or the corresponding manual of the DB2 version you have installed) for a description of the SQL code.

FPEY0580W UNAUTHORIZED ACCESS TO THE Q.OBJECT_DIRECTORY TABLE -REQUEST IGNORED

Explanation

The user has specified an input record with an EXPLAIN QMFQUERY request. The plan does not have select authorization to the Q.OBJECT_DIRECTORY table and returns an SQL code of either -551 or -552. Processing continues with the next Explain request.

User response

None.

FPEY0582W UNAUTHORIZED ACCESS TO THE Q.OBJECT_DATA TABLE -REQUEST IGNORED

Explanation

The user has specified an input record with an EXPLAIN QMFQUERY request. The plan does not have select authorization to the Q.OBJECT_DATA table and returns an SQL code of either -551 or -552. Processing continues with the next Explain request.

User response

None.

FPEY0584W ACCESS TO THE TABLE Q.OBJECT_DIRECTORY FAILED. SQL CODE: <V1>

Explanation

The user has specified an input record with an EXPLAIN QMFQUERY request. The plan does not have proper authorization to the Q.OBJECT_DIRECTORY table. A formatted print of the SQLCA and an error message is provided.

• <V1> is the SQL code.

User response

See *DB2 Messages and Codes* (or the corresponding manual of the DB2 version you have installed) for a description of the SQL code.

FPEY0586W	ACCESS TO THE TABLE
	Q.OBJECT_DATA FAILED. SQL
	CODE: 1

Explanation

The user has specified an input record with an EXPLAIN QMFQUERY request. The plan does not have proper authorization to the Q.OBJECT_DATA table. A formatted print of the SQLCA and an error message are provided. Processing continues with the next Explain request.

• <V1> is the SQL code.

User response

See *DB2 Messages and Codes* (or the corresponding manual of the DB2 version you have installed) for a description of the SQL code.

FPEY0587WQMF QUERY EXCEEDS LIMIT OF 32KB LENGTH, QUERY TRUNCATED

Explanation

You wanted to explain a QMF query that exceeds the 32 KB work area.

User response

If the query contains many comments, remove them and try again.

FPEY0600W	THE EXPLAIN TABLE
	<v1>.PLAN_TABLE WAS NOT</v1>
	CREATED. SQL CODE: <v2></v2>

An attempt to create a PLAN_TABLE failed. The reason is that the CREATETAB authorization is missing. A formatted print of the SQLCA and an error message are provided. Processing is terminated.

- *<V1>* is the authorization ID.
- <V2> is the SQL code.

User response

See *DB2 Messages and Codes* (or the corresponding manual of the DB2 version you have installed) for a description of the SQL code.

FPEY0602W ADDITION OF THREE V2R2 COLUMNS TO <V1>.PLAN_TABLE FAILED. SQL CODE: <V2>

Explanation

An attempt was made to ALTER the three columns PREFETCH, COLUMN_FN_EVAL, and MIXOPSEQ to the user's existing PLAN_TABLE. One or more of the three ALTER statements failed.

- *<V1>* is the authorization ID.
- <*V*2> is the SQL code.

User response

None.

FPEY0605W ADDITION OF FOUR V3 COLUMNS TO <V1>.PLAN_TABLE FAILED. SQL CODE: <V2>

Explanation

An attempt was made to ALTER the four columns ACCESS_DEGREE, ACCESS_PGROUP_ID, JOIN_DEGREE, and JOIN_PGROUP_ID to the user's existing PLAN_TABLE. One or more of the four ALTER statements failed.

- *<V1>* is the authorization ID.
- <V2> is the SQL code.

User response

None.

FPEY0606WPLAN_TABLE IS NOT COMPATIBLEWITH DB2 REL V1>. SQL CODE:<V2>

Explanation

The format of the PLAN_TABLE is not compatible with the current release of DB2.

- *<V1>* is the DB2 version.
- <V2> is the SQL code.

User response

Check the number of columns in your PLAN_TABLE to determine what level of PLAN_TABLE exists, and correct as necessary before executing OMEGAMON XE for DB2 PE Explain.

FPEY0607E PLAN_TABLE BELONGING TO PLAN OR PACKAGE OWNER IS NOT SUPPORTED BY DB2 PE

Explanation

The PLAN_TABLE to be accessed is checked against the used DB2 version for validity. If the PLAN_TABLE fits a prior DB2 version, it is adapted to the currently used version of DB2. In this case the PLAN_TABLE may not have the right number of columns for the DB2 versions supported by DB2 PE. Thus, OMEGAMON XE for DB2 PE cannot alter the PLAN_TABLE to support the currently active DB2 version.

User response

Ask your system administrator to correct the PLAN_TABLE. If necessary, new columns must be added.

FPEY0608W ADDITION OF NINE V41 COLUMNS TO <V1>.PLAN_TABLE FAILED. SQL CODE: <V2>

Explanation

An attempt was made to ALTER the nine columns SORTC_PGROUP_ID, SORTN_PGROUP_ID, PARALLELISM_MODE, MERGE_JOIN_COLS, CORRELATION_NAME, PAGE_RANGE, JOIN_TYPE, GROUP_MEMBER, IBM_SERVICE_DATA to the user's existing PLAN_TABLE. One or more of the nine ALTER statements failed.

- *<V1>* is the authorization ID.
- <V2> is the SQL code.

User response

Ask your system administrator to correct the PLAN_TABLE. If necessary, new columns must be added.

FPEY0609W ADDITION OF ONE V5 COLUMN TO <V1>.PLAN_TABLE FAILED. SQL CODE: <V2>

An attempt was made to ALTER the column WHEN_OPTIMIZE to the user's existing PLAN_TABLE. The ALTER statement failed.

- *<V1>* is the authorization ID.
- <*V*2> is the SQL code.

User response

Ask your system administrator to correct the PLAN_TABLE. If necessary, new columns must be added.

FPEY0612W ADDITION OF LAST COLUMN <V1> TO <V2>.PLAN_TABLE IN STEP <V3>FAILED. SQL CODE <V4>

Explanation

An SQL statement failed. A formatted print of the SQLCA and an error message are provided.

- *<V1>* is the column name.
- *<V2>* is the authorization ID.
- <*V*3> is the function step keyword:

ALTER TABLE

SQL ALTER TABLE statement failed

COMMENT ON

SQL COMMENT ON statement failed

COMMIT

SQL COMMIT statement failed

PROGERR

Internal program error.

• <V4> is the SQL code.

User response

Check the SQL code and follow the instructions given in *DB2 Messages and Codes* (or in the corresponding manual of the DB2 version you have installed).

FPEY0613W ALTERATION OF LAST COLUMN <V1> FOR <V2>. PLAN_TABLE IN STEP <V3>FAILED. SQL CODE <V4>

Explanation

An SQL statement failed. A formatted print of the SQLCA and an error message are provided.

- <V1> is the column name.
- <V2> is the authorization ID.
- *<V3>* is the function step keyword:

ALTER TABLE

SQL ALTER TABLE statement failed

COMMENT ON

SQL COMMENT ON statement failed

COMMIT

SQL COMMIT statement failed

PROGERR

Internal program error.

• *<V4>* is the SQL code.

User response

Check the SQL code and follow the instructions given in *DB2 Messages and Codes* (or in the corresponding manual of the DB2 version you have installed).

```
FPEY0636W OPEN OF C_EEEPL FAILED. SQL
CODE: <V1>
```

Explanation

An error was detected during opening a cursor for binder.DGO_DGOPLAN. Printing of plan history information is stopped. Normal processing continues.

• *<V1>* is the SQL code.

User response

See *DB2 Messages and Codes* (or the corresponding manual of the DB2 version you have installed) for a description of the SQL code.

FPEY0638W OPEN OF C_EEED2 FAILED. SQL CODE: <V1>

Explanation

An error was detected during opening a cursor for binder.DGO_DGODBRM. Printing of DBRM information is stopped. Normal processing continues.

• *<V1>* is the SQL code.

User response

See *DB2 Messages and Codes* (or the corresponding manual of the DB2 version you have installed) for a description of the SQL code.

```
FPEY0642W SELECT FROM DGO_DGOPLAN
FAILED. SQL CODE: <V1>
```

Explanation

An error was detected when selecting a row from binder.DGO_DGOPLAN. Saving plan information is stopped. Normal processing continues.

• <V1> is the SQL code.

See *DB2 Messages and Codes* (or the corresponding manual of the DB2 version you have installed) for a description of the SQL code.

FPEY0644W OPEN OF C_EEED1 FAILED. SQL CODE: <V1>

Explanation

An error was detected during opening a cursor for binder.DGO_DGODBRM. Saving of DBRM information is stopped. Normal processing continues.

• <*V1>* is the SQL code.

User response

See *DB2 Messages and Codes* (or the corresponding manual of the DB2 version you have installed) for a description of the SQL code.

FPEY0646W FETCH OF C_EEED1 FAILED. SQL CODE: <V1>

Explanation

An error was detected during opening a cursor for binder.DGO_DGODBRM. Saving of DBRM information is stopped. Normal processing continues.

• <V1> is the SQL code.

User response

See *DB2 Messages and Codes* (or the corresponding manual of the DB2 version you have installed) for a description of the SQL code.

FPEY0704W SELECT FROM SYSIBM.SYSPACKLIST FAILED. SQL CODE: <V1>

Explanation

An error was detected during a select from SYSIBM.SYSPACKLIST. Processing continues with the current request, after printing the formatted SQLCA and the error message.

• <V1> is the SQL code.

User response

See *DB2 Messages and Codes* (or the corresponding manual of the DB2 version you have installed) for a description of the SQL code.

FPEY0706W OPEN OF C_PACKAGES_NAVN FAILED. SQL CODE: <V1>

Explanation

An error was detected during opening a cursor for SYSIBM.SYSPACKAGE. Processing continues with the current request, after printing the formatted SQLCA and the error message.

• <V1> is the SQL code.

User response

See *DB2 Messages and Codes* (or the corresponding manual of the DB2 version you have installed) for a description of the SQL code.

FPEY0708WOPEN OF C_PACKAGES FAILED.
SQL CODE: SQL CODE:

Explanation

An error was detected during opening a cursor for SYSIBM.SYSPACKAGE. Processing continues with the current request, after printing the formatted SQLCA and the error message.

• *<V1>* is the SQL code.

User response

See *DB2 Messages and Codes* (or the corresponding manual of the DB2 version you have installed) for a description of the SQL code.

FPEY0709W	SELECT AGAINST SYSPACKAGE FAILED FOR PACKAGE <v1>.<v2>.(<v3>). SQLCODE: <v4></v4></v3></v2></v1>
	<v4></v4>

Explanation

OMEGAMON XE for DB2 PE could not access SYSIBM.SYSPACKAGE.

- *<V1>* is the collection ID.
- <V2> is the package ID.
- *<V3>* is the version ID.
- <V4> is the SQL code.

User response

See *DB2 Messages and Codes* (or the corresponding manual of the DB2 version you have installed) for a description of the SQL code.

FPEY0710WOPEN OF C_PACK_STMT FAILED.SQL CODE: <V1>

Explanation

An error was detected during opening a cursor for SYSIBM.SYSPACKSTMT. Processing continues with the

current request, after printing the formatted SQLCA and the error message.

• <V1> is the SQL code.

User response

See *DB2 Messages and Codes* (or the corresponding manual of the DB2 version you have installed) for a description of the SQL code.

FPEY0712W FETCH FROM C_PACK_STMT FAILED. SQL CODE: <V1>

Explanation

An error was detected during fetching a row from SYSIBM.SYSPACKSTMT. Processing continues with the current request, after printing the formatted SQLCA and the error message.

• <V1> is the SQL code.

User response

See *DB2 Messages and Codes* (or the corresponding manual of the DB2 version you have installed) for a description of the SQL code.

```
FPEY0714W OPEN OF C_SYSPACK_STMT
FAILED. SQL CODE: <V1>
```

Explanation

An error was detected during opening a cursor for SYSIBM.SYSPACKSTMT. Processing continues with the current request, after printing the formatted SQLCA and the error message.

• <V1> is the SQL code.

User response

See *DB2 Messages and Codes* (or the corresponding manual of the DB2 version you have installed) for a description of the SQL code.

FPEY0720W	CURRENT SERVER NAME COULD
	NOT BE ACQUIRED. SQL CODE:
	<v1></v1>

Explanation

An error was detected during selecting the CURRENT SERVER special register. Processing continues using 16 blanks as the current server identification.

• <V1> is the SQL code.

User response

See *DB2 Messages and Codes* (or the corresponding manual of the DB2 version you have installed) for a description of the SQL code.

FPEY0722W CONNECT RESET FAILED. SQL CODE: <V1>

Explanation

None.

• *<V1>* is the SQL code.

User response

See *DB2 Messages and Codes* (or the corresponding manual of the DB2 version you have installed) for a description of the SQL code.

```
FPEY0724W CONNECT TO <V1> FAILED (NON-
CONNECTABLE STATE). SQL
CODE: -752
```

Explanation

None.

• <V1> is the server.

User response

See *DB2 Messages and Codes* (or the corresponding manual of the DB2 version you have installed) for a description of the SQL code.

FPEY0726W CONNECT TO *<V1>* FAILED (SERVER NAME NOT KNOWN). SQL CODE: -950

Explanation

None.

• <V1> is the server.

User response

See *DB2 Messages and Codes* (or the corresponding manual of the DB2 version you have installed) for a description of the SQL code.

FPEY0728W CONNECT TO <V1> FAILED. SQL CODE: <V2>

Explanation

None.

- <V1> is the server.
- <V2> is the SQL code.

See DB2 Messages and Codes (or the corresponding manual of the DB2 version you have installed) for a description of the SQL code.

FPEY8001W CANNOT ACCESS SYSDBRM FOR <V1> IN <V2>. SQL CODE: <V3>

Explanation

None.

FPEZ - Migrate/Convert function messages

FPEZ1000E INPUT PARAMETER IS AN			
INVALID REQUEST	See the VSAM o	documentation.	
TE or CONVERT was	FPEZ1004E	INPUT FILE IS NOT A RECOGNIZED ACCOUNTING OR STATISTICS SAVE FILE	
	Explanation		
RT.	None.		
EEN REQUESTED	User response		
	Use a valid Acc data set.	ounting Save data set or Statistics Save	
n requested.	FPEZ1005E	MIGRATE WAS REQUESTED BUT	
or CONVERT.	FILE IS NOT		
		PRODUCT RELEASE.	
	Explanation		
	The input file is migrated with t	s a Save data set that cannot be this release.	
	User response		
An error occurred attempting to open the input file.		Use only Save data sets of the last and next-to-last releases as input for the save-file utility MIGRATE	
	function.		
or is in the correct	FPEZ1006E	CONVERT WAS REQUESTED BUT THE INPUT FILE IS NOT A CURRENT VERSION SAVE FILE	
		CORRENT VERSION SAVE FILE	
	-	a Save data set that is not compatible	
a road the input file	The input file is a Save data set that is not compatible with this release. Save data sets from earlier version		
 An error occurred attempting to read the input file. <v1> is the return code.</v1> <v2> is the reason code.</v2> 		must be migrated by the save-file utility MIGRATE function before being converted.	

- <V1> is the DBRM name.
- *<V2>* is the plan name.
- <*V*3> is the SQL code.

User response

See DB2 Messages and Codes (or the corresponding manual of the DB2 version you have installed) for a description of the SQL code.

Use only Save data sets of the current release or of the last and next-to-last releases that have been migrated as input for the save-file CONVERT function.

FPEZ1007E UNABLE TO OPEN OUTPUT FILE. PROCESSING TERMINATED

Explanation

An error occurred attempting to open the output file.

User response

Check that the output file has been allocated correctly.

FPEZ1008I <V1> <V2> HAS STARTED

Explanation

The accounting or statistics migrate function or convert function has started.

- <V1> is accounting or statistics.
- *<V2>* is the migrate or convert function.

User response

None.

FPEZ1009EUNABLE TO WRITE TO OUTPUTFILE. RC <V1>, REASON <V2>

Explanation

An error occurred attempting to write to the output file.

- <V1> is the return code.
- <V2> is the reason code.

User response

See the VSAM documentation.

FPEZ1010I <V1> <V2> HAS FINISHED

Explanation

The accounting or statistics migrate function or convert function has finished.

- *<V1>* is accounting or statistics.
- <*V*2> is the migrate or convert function.

User response

None.

FPEZ1011IRECORDS IN: IN: OUT:

Explanation

This message shows the number of input records processed and the number of records written to the output file.

- *<V1>* is the number of input records.
- *<V2>* is the number of output records.

User response

None.

FPEZ1014E A DUPLICATE KEY WAS ENCOUNTERED IN THE OUTPUT FILE. THE FILE SHOULD BE EMPTY

Explanation

This message shows the number of input records processed and the number of records that are written to the output file.

- *<V1>* is the number of input records.
- *<V2>* is the number of output records.

User response

None.

FPEZ1015E INVALID FORMAT OF SAVE INPUT FILE. PROCESSING TERMINATED

Explanation

The SAVE file contains an invalid structure and could not be migrated.

User response

None.

FPEZ1016E SAVE INPUT FILE COMES FROM VERSION <V1>

Explanation

This informational message indicates the underlying save file product version (520 or 530).

User response

None.

KDP - Tivoli Enterprise Monitoring Agent (TEMA) for DB2 messages

In the following error messages from KDPAnn01E to KDPAnn10I, nn represents one of the plex level

agents in the range of p0 through pd. nn identifies the unique error message number. Node header is not available. Explanation KDPAnn01E The storage area to be used to run SQL requests with **Explanation** the TEMS HUB cannot be allocated. The plex level agent cannot find the storage area of the System action nodes that are registered at the TEMS. The control block address contains a NULL value. Therefore it The requested data cannot be retrieved. cannot be used. User response System action There might be a storage constraint on the started The requested data cannot be retrieved. task. You can adjust the limit statements in the KD5SYSIN parameter or in the KDSSYSIN parameter. **User response** If the problem persists after a restart, contact IBM Support. Contact IBM support to report this problem. KDPAnn05E Error %d occurred when creating KDPAnn02E Cannot resolve the global area an access plan. address. Explanation Explanation An SQL request failed. An internal error occurred when The plex level agent cannot find the storage area of a creating an access plan. global control block that contains information that is required by the table code. The address of the control

System action

The requested data cannot be retrieved.

User response

Contact IBM support to report this problem.

KDPAnn06E Error %d occurred when creating a **Create Request.**

Explanation

An SQL request failed. An internal error occurred when creating a Create request.

System action

The requested data cannot be retrieved.

User response

Contact IBM support to report this problem.

KDPAnn07E Cannot locate Input SQLDA.

Explanation

The SQL statement for obtaining the SQL structure that is used to define input parameters failed.

block contains a NULL value. Therefore it cannot be used.

System action

The requested data cannot be retrieved.

User response

Contact IBM support to report this problem.

KDPAnn03E Error %d from Init HUB.

Explanation

The connection to the HUB stopped. It cannot be reconnected.

System action

The requested data cannot be retrieved.

User response

Contact IBM support to report this problem.

KDPAnn04E **Cannot obtain SQLInterface** storage for %s.

The requested data cannot be retrieved.

User response

Contact IBM support to report this problem.

KDPAnn08E Error %d occurred when creating an Open Request.

Explanation

The SQL request failed. The return code in this error message indicates the failure type.

System action

The requested data cannot be retrieved.

User response

Contact IBM support to report this problem.

KDPAnn09E Cannot locate Output SQLDA.

Explanation

In the SQL interface, the SQLDA output area is missing. The SQLDA output area is required to map the data that is returned by other agents.

System action

The requested data cannot be retrieved.

User response

Contact IBM support to report this problem.

KDPAnn10I Cannot detect DB2 systems online.

Explanation

Currently, no DB2 systems are monitored.

System action

No data is returned for this request.

User response

Verify that the DB2 systems are running and that on each LPAR the KDPAGENTS are monitoring the systems. If at startup time the plex level agent started prior to the KDPAGENTS, online nodes cannot be detected. Wait a minute before restarting the request. If the problem persists, contact IBM Support to report the problem.

KDPAP01I Connect failed DB2 <ssid> RC=nnnnnnn RSN=nnnnnnn

Explanation

D5API could not establish the connection to the required DB2 instance in the OMPE server.

System action

Connection request is aborted. Possible causes are:

- The OMPE server is down
- The DB2 instance is terminated from the OMPE server

User response

None.

```
KDPAP02I Disconnect failed DB2 <ssid>
RC=nnnnnnn
```

Explanation

D5API disconnect request failed. Possible causes are OMPE server is down or the DB2 instance is terminated from OMPE server.

System action

Disconnect request is aborted.

User response

None.

KDPAP03E <ssid> table %%%%%%%%% -Collection timed out. RC=20

Explanation

D5API collection request for table %%%%%%%% could not complete because another collection request is still actively holding the resource. This usually indicates the active data collection took too long to complete causing the current collection request to fail.

System action

D5API collect request is aborted.

User response

Contact IBM support.

KDPAP04IDB2 <ssid> table %%%%%%%% -
D5API connection lost. RC=16

Explanation

D5API could not complete the table collection because the connection is terminated.

Collect request is aborted.

User response

None.

KDPAP05E Mutex init failed rc nnnn

Explanation

D5API resource control initialization failed.

System action

D5API request is aborted.

User response

Contact IBM support.

KDPAP06E Mutex trylock failed rc nnnn

Explanation

D5API connection request is unable to get hold of the resource.

System action

D5API connection request is aborted.

User response

None.

KDPAP07E Mutex unlock failed rc nnnn

Explanation

D5API resource control release request failed.

System action

D5API connection request is aborted.

User response

None.

KDPAT001 DPDC GLOBAL VECTOR TABLE NOT FOUND

Explanation

The global vector table has not been allocated, indicating that the KDPBGV routine failed to properly initialize the environment.

System action

None.

User response

Look for previous messages for an indication as to what failed. Contact IBM support.

KDPAT007DPDC COLLECTOR WAS NOT
ATTACHED FOR DB2 dbid.
R0(xxxxxxx) R1(xxxxxxxx)
R15(xxxxxxxx)

Explanation

The attempt failed to attach a new TCB for the KDPCOL00 module. Register 15 contains the error code from the attach request.

System action

None.

User response

Contact IBM support.

KDPAU00I DB2PLEX AUTODISCOVERY STARTED

Explanation

This is an informational message.

System action

None.

User response

None.

KDPAU01F AUTODISCOVERY INITIALIZATION FAILED

Explanation

OMEGAMON XE for DB2 could not recognize the DB2 subsystems that are currently online.

System action

None.

User response

Contact IBM support. Until a solution is found, you can use the Configuration Tool (formerly ICAT) to disable auto-discovery and manually identify the DB2 systems.

KDPAU02E MULTIPLE IPDC AUTODISCOVERY COMMANDS ISSUED

The auto-discovery command executed more than once.

System action

None.

User response

Check the RKANCMD file to ensure that only one AUTODISCOVER command is specified. Remove the extra commands.

KDPAU03F	UNABLE TO CREATE LOGICAL
	RESOURCE

Explanation

OMEGAMON XE for DB2 could not recognize the DB2 subsystems that are currently online.

System action

None.

User response

Contact IBM support. Until a solution is found, you can use the Configuration Tool (formerly ICAT) to disable auto-discovery and manually identify the DB2 systems.

KDPAU04F UNABLE TO ACQUIRE LOGICAL RESOURCE

Explanation

OMEGAMON XE for DB2 could not recognize the DB2 subsystems that are currently online.

System action

None.

User response

Contact IBM support. Until a solution is found, you can use the Configuration Tool (formerly ICAT) to disable auto-discovery and manually identify the DB2 systems.

KDPAU05F	RESOURCE LOCK ERROR
	ERRNO= <i>nnnn</i>

Explanation

A logic error is preventing the acquisition of a lock.

System action

User response

Contact IBM support. Until a solution is found, you can use the Configuration Tool (formerly ICAT) to disable auto-discovery and manually identify the DB2 systems.

KDPAU10F CONTROL BLOCK ALLOCATION FAILED

Explanation

Insufficient storage for this function. Either not enough storage is available for the started task or some type of storage overlay is preventing the allocation.

System action

None.

User response

Contact IBM support. Until a solution is found, you can use the Configuration Tool (formerly ICAT) to disable auto-discovery and manually identify the DB2 systems.

KDPAU11F CONDITION INITIALIZATION FAILED

Explanation

This is an internal error.

System action

None.

User response

Contact IBM support. Until a solution is found, you can use the Configuration Tool (formerly ICAT) to disable auto-discovery and manually identify the DB2 systems.

```
KDPAU12F CONDITION MUTEX
INITIALIZATION FAILED
```

Explanation

This is an internal error.

System action

None.

User response

Contact IBM support. Until a solution is found, you can use the Configuration Tool (formerly ICAT) to disable auto-discovery and manually identify the DB2 systems.

KDPAU13F MUTEX INITIALIZATION FAILED

Explanation

This is an internal error.

System action

None.

User response

Contact IBM support. Until a solution is found, you can use the Configuration Tool (formerly ICAT) to disable auto-discovery and manually identify the DB2 systems.

KDPAU14E COMMAND="command" FAILED. STATUS=nnnn

Explanation

The indicated command did not complete properly. The command was issued to either start collecting data for a new DB2 subsystem or to stop collecting data for a DB2 system that is no longer active.

System action

None.

User response

Contact IBM support.

KDPAU99I DB2PLEX AUTODISCOVERY SHUTDOWN

Explanation

Auto-discovery is no longer active.

System action

None.

User response

None.

KDPBG001 DPDC GVT ALREADY INSTALLED AT ADDRESS xxxxxxxx

Explanation

The KDPBGV00 routine has already run and allocated the global vector table (GVT).

System action

None.

User response

Contact IBM support.

KDPBG002 DPDC REQUIRES APF AUTHORIZATION

Explanation

The load library from where the program is loaded is not authorized.

System action

None.

User response

Add the library to the APF authorization list and restart the task.

KDPBG003 DPDC REQUIRES MVS/ESA

Explanation

This product is not supported on the MVS operating system you are currently running.

System action

None.

User response

Contact IBM support.

KDPBG004 DPDC UNABLE TO ACQUIRE STORAGE FOR GVT

Explanation

The storage request for the global vector table (GVT) failed. Either not enough virtual memory is available or that a storage corruption is preventing space allocation.

System action

None.

User response

Contact IBM support.

KDPCM001 DPDC IS NOT INITIALIZE

Explanation

The global vector table has not been allocated, indicating that the KDPBGV routine failed to properly initialize the environment.

None.

User response

Look for previous messages for an indication as to what failed. Contact IBM support.

KDPCM003 DPDC AVT ALLOCATION FAILURE, SIZE=nnnnn

Explanation

The storage request for the application vector table (AVT) failed. The size requested is shown as *nnnnn* bytes. Either not enough virtual memory is available or storage corruption is preventing space allocation.

System action

None.

User response

Contact IBM support.

KDPCM030 DPDC (*dbid*) MONITOR IS ALREADY STARTED

Explanation

The request to start the collection for the DB2 system was ignored because the collector is already started.

System action

None.

User response

None.

KDPCM031 DPDC (*dbid*) MONITOR IS ALREADY STOPPED

Explanation

The request to stop the collection for the DB2 system was ignored because the collector is already stopped.

System action

None.

User response

None.

KDPCM035 DPDC (*dbid*) MONITOR IS BEING TERMINATED

Explanation

The collector for the specified DB2 system is scheduled for termination.

System action

None.

User response

None.

KDPCM037

7 DPDC (*dbid*) MONITOR IS BEING RESTARTED. AVT ADDRESS=xxxxxxxx

Explanation

The collector for the specified DB2 system is being restarted. The address of the application vector table (AVT) is shown.

System action

None.

User response

None.

KDPCM039 DPDC COMMAND FORMAT ERROR

Explanation

An error was detected on the command displayed just before this message.

System action

None.

User response

Correct the syntax and reissue the command.

KDPCM042 IPDC ERROR LOADING MODULE modname

Explanation

The system could not load the auto-discovery module or the display module from the load library.

System action

None.

User response

Verify that the module exists.

KDPCT001 DPDC IS NOT INITIALIZED

Explanation

The global vector table has not been allocated, indicating that the KDPBGV routine failed to properly initialize the environment.

System action

None.

User response

Look for previous messages for an indication as to what failed. Contact IBM support.

KDPCT002	DPDC GVT CREATED.
	ADDRESS=xxxxxxxx

Explanation

The initialization of the global vector table has completed and the address is displayed.

System action

None.

User response

None.

KDPCT007 DPDC description (modname) ROUTINE NOT FOUND

Explanation

The program identified by the *description* and *module name* could not be loaded from the load library.

System action

None.

User response

Verify that the proper load libraries are used and that the specified member is present.

KDPDB001 DPDC GLOBAL VECTOR TABLE NOT FOUND

Explanation

The global vector table has not been allocated, indicating that the KDPBGV routine failed to properly initialize the environment.

System action

None.

User response

Look for previous messages for an indication as to what failed. Contact IBM support.

KDPDB007 DPDC SCOM SCAN (modname) ROUTINE NOT FOUND

Explanation

The program identified by the *module name* could not be loaded from the load library.

System action

None.

User response

Verify that the proper load libraries are used and that the specified member is present.

KDPDB020 DB2 MASTER REGION FOR DB2ID dbid IS NOT FOUND OR DB2 ERLY NOT VALID

Explanation

The collector code could not locate the DB2 master started task for the indicated DB2 system. This can be caused by the *dbid*MSTR started task not running or because the ERLY control block is invalid.

System action

None.

User response

If the master task is not running, restart the DB2 system. Otherwise, contact IBM support.

KDPDB025 JES CVT NOT FOUND

Explanation

This is an internal error.

System action

None.

User response

Contact IBM support.

KDPDB026 NO SUBSYSTEMS FOUND

This is an internal error.

System action

None.

User response

Contact IBM support.

KDPDC005	DPDC UNABLE TO OPEN RKANPAR
	DATASET R0(<i>xxxxxxx</i>)
	R1(<i>xxxxxxx</i>) R15(<i>xxxxxxx</i>)

Explanation

An error occurred when trying to open the PDS RKANPAR.

System action

None.

User response

Verify that the data set is available and not allocated to some other task in exclusive mode.

 KDPDC006
 DPDC UNABLE TO ENQUEUE

 RKANPAR DATASET R0(xxxxxxx)

 R1(xxxxxxx) R15(xxxxxxx)

Explanation

An ENQUEUE on the RKANPAR data could not be obtained. The return code from the ENQUEUE request is in R15.

System action

None.

User response

None.

KDPDC007 DPDC UNABLE TO FIND MEMBER member R0(xxxxxxx) R1(xxxxxxx) R15(xxxxxxx)

Explanation

The indicated member *member* is not located in the RKANPAR PDS. The Load Runtime Members job might not have been run successfully from the Configuration Tool (formerly ICAT).

System action

None.

User response

None.

KDPDC009	DPDC COMMAND {ENTERED
	PROCESSED}: ccccccc

Explanation

If PROCESSED is shown, the indicated command has been successfully executed.

If ENTERED is shown, the indicated command has failed. Message KDPDC039 follows this message.

System action

None.

User response

None.

KDPDC01E NO MATCHING KDPCNFG PARM FOR DB2ID (*dbid*)

Explanation

The data set member RKANPAR(KDPCFNFG) does not have collection information entries for this DB2 subsystem.

System action

None.

User response

None.

KDPDC039 DPDC COMMAND FORMAT ERROR

Explanation

The previous command has a format error.

System action

None.

User response

Correct the format and reissue the command.

KDPDC03F UNABLE TO ALLOCATE MEMORY FOR ANCHOR

Explanation

Insufficient storage for this function. Either not enough storage is available for the started task or some type of storage overlay is preventing the allocation.

None.

User response

Contact IBM support.

KDPDC04E NO DATA COLLECTORS SPECIFIED FOR DB2ID (*dbid*)

Explanation

A DB2 system was identified to be monitored, but there are no collectors defined for that DB2 subsystem.

System action

None.

User response

Verify that the specifications used in the Configuration Tool (formerly ICAT) for this DB2 system are correct.

KDPDC07E UNABLE TO ALLOCATE KDPDNFC PARM BLOCK

Explanation

Insufficient storage for this function. Either not enough storage is available for the started task or some type of storage overlay is preventing the allocation.

System action

None.

User response

Contact IBM support.

KDPDC08E INVALID SUBSYSTEM TYPE=cccccccc

Explanation

The subsystem type is not DB2ID.

System action

None.

User response

Verify the statements in KDPCNFG to ensure the format of the commands is proper. The commands should all start with DB2ID(*xxxx*).

KDPDC09E	INVALID SUBSYSTEM
	ID=ccccccccc

Explanation

The DB2 system name specified on the DB2ID statement is either missing or has more than 4 characters in the name.

System action

None.

User response

Correct this in the KDPCNFG member or rerun the Configuration Tool (formerly ICAT) using the proper name of the DB2 subsystem.

KDPDC10E INVALID COLLECTOR=cccccccc SPECIFIED

Explanation

The collector name is unknown. The valid collectors are COUPFAC(), THREAD(), OBJECTA(), OBJECTB(), OBJECTV, GBPSTAT(), CONFLICT() and SRM().

System action

None.

User response

None.

KDPDC11E ERROR OPENING RKANPAR(KDPCNFG)

Explanation

The system could not open the KDPCNFG member of the RKANPAR library. The Configuration Tool (formerly ICAT) creates this member when a LOAD operation is performed for this product.

System action

None.

User response

Verify that the member exists and can be accessed, and that the ICAT job succeeded.

KDPDC12E UNEXPECTED EOF IN RKANPAR(KDPCNFG)

Explanation

An EOF condition was raised while processing a command with a continuation indicator.

None.

User response

Check the KDPCNFG member to ensure that no continuation character is on the last line. The KDPCNFG member can be recreated using the Configuration Tool (formerly ICAT) job for loading the RTE.

KDPDC13E INVALID INTERVAL FOR DB2ID (dbid) cccccccc. IGNORED.

Explanation

The interval value specified is not numeric and cannot be processed. The value specified has to represent the number of seconds between samples.

System action

None.

User response

Verify the value in the KDPCNFG member and set it to a number from 30 to 999.

KDPDC14F	NO SUBSYSTEMS ENABLED IN
	RKANPAR(KDPCNFG)

Explanation

No parameters controlling the DB2 systems have been specified in the KDPCNFG member.

System action

None.

User response

Verify that the Configuration Tool (formerly ICAT) job to load the libraries has been run.

KDPDE007 DPDC COLLECTOR SUCCESSFULLY DETACHED FOR DB2 dbid. TCB ADDRESS=xxxxxxxxx

Explanation

The collector has successfully stopped and the TCB used by it was released.

System action

None.

User response

None.

KDPDS00I MONITORED SUBSYSTEMS:

Explanation

This message will appear in the RKLVLOG as a result of issuing the DPDC DISPLAY command. This is the first line of output from the DPDC DISPLAY command.

System action

None.

User response

None.

```
KDPDS02I DB2(dbid) STATE=cccccccc
COLLECTORS:
```

Explanation

This message is shown in RKLVLOG as a result of issuing the DPDC DISPLAY command. For each monitored DB2 system a line is shown with the identifier and its state. Valid states are STOPPING, STOPPED, STOPPED (NO AUTODISCOVERY), RESTARTING, RESTARTED, STARTING, STARTED, or UNKNOWN. The valid collectors are COUPFAC(), THREAD(), OBJECTA(), OBJECTB(), OBJECTV, GBPSTAT(), CONFLICT() and SRM().

System action

None.

User response

None.

```
KDPDS03I THREAD(nnn) OBJECTV(nnn)
SRM(nnn)
```

Explanation

This message is shown in the RKLVLOG as a result of the DPDC DISPLAY command. Each monitored DB2 system will display a line showing which collectors are active and the sampling interval.

System action

None.

User response

None.

KDPDS99I nnn SUBSYSTEMS DISPLAYED

This message is shown in the RKLVLOG as a result of the DPDC DISPLAY command. This last line of the output contains the number of DB2 subsystems being monitored.

System action

None.

User response

None.

KDPGOVM1 OBJECT ANALYSIS state FOR DSGROUP group ON DB2 SUBSYSTEM dbid

Explanation

This message is shown in the JESMSGL system output file and deals with group object analysis collection. Each DB2 system will display a line. The *state* value is either ACTIVE or INACTIVE, *group* is the data sharing group name or the DB2 name (when data sharing is not in use), and *dbid* identifies the monitored DB2 system.

System action

None.

User response

None.

KDPGOVM2 OBJECT ANALYSIS ON MVSID smfid USING JOB cccccccc

Explanation

This message is shown in the JESMSGL system output file and deals with group object analysis collection. The *smfid* identifies the MVS image where the DB2 is running and *ccccccc* is the name of the started task that collects data for the volume activity workspaces.

System action

None.

User response

None.

KDPGOVM3

OBJECT ANALYSIS ON MVSID smfid DISABLED

Explanation

This message isw shown in the JESMSGL system output file and deals with group object analysis collection. The OBJECTV data collector for the system identified by *smfid* has been disabled, because it reached its limit of five exceptions (abends) when trying to gather data. This collector will remain disabled until the address space is recycled.

System action

None.

User response

None.

KDPIN009 DPDC VECTOR TABLE NOT FOUND. DBDC NOT INITIALIZED

Explanation

The global vector table has not been allocated, indicating that the KDPBGV routine failed to properly initialize the environment.

System action

None.

User response

Look for previous messages for an indication as to what failed. Contact IBM support.

KDPIRA01I AGENT BASE INITIALIZATION COMPLETE

Explanation

The agent has completed basic initialization functions such as loading required modules.

System action

The agent will continue with other functions such as connecting to the TEMS and establishing server connections for DB2 subsystems that it will monitor.

User response

None.

KDPPIR10E The number of arguments exceeds the limit of 32.

Explanation

The number of arguments that is passed to the plex level agent at startup exceeds the predefined limit of 32 arguments.

The plex level agent stopped to prevent potential storage overlays.

User response

Verify the format of the command in the KD5AGST member of the RKANCMDU library. It should look like this:

```
AT ADD ID=KDPP DELAY=00:00:15
CMD='IRAMAN KDPPLEX START'
```

If there are text strings that do not match the example above, correct the text strings and restart the plex level agent.

```
KDPPIR11E The length of the argument string exceeds the limit of 4096 bytes.
```

Explanation

The length of the argument string that is passed to the plex level agent at startup exceeds the predefined limit of 4096 bytes.

System action

The plex level agent stopped to prevent potential storage overlays.

User response

Verify the format of the command in the KD5AGST member of the RKANCMDU library. It should look like this:

```
AT ADD ID=KDPP DELAY=00:00:15
CMD='IRAMAN KDPPLEX START'
```

If there are text strings that do not match the example above, correct the text strings and restart the plex level agent.

KDPPIR55E	Cannot allocate the DPGLOBAL
	control block.

Explanation

The storage for a common area that is required by the plex level agent cannot be allocated. There might be a storage constraint on the started task.

System action

The plex level agent stopped.

User response

Verify that the task that is started to run the plex level agent is not constrained by any memory restrictions in

the KD5SYSIN member of the RKANPAR library. If the plex level agent runs in the same address space as a TEMS, verify the storage specifications in the KDSSYSIN member of the RKANPAR library.

KDPPIR57E Cannot allocate the PLEX Status control block.

Explanation

The storage for a common area that is required by the plex level agent cannot be allocated. There might be a storage constraint on the started task.

System action

The plex level agent stopped.

User response

Verify that the task that is started to run the plex level agent is not constrained by any memory restrictions in the KD5SYSIN member of the RKANPAR library. If the plex level agent runs in the same address space as a TEMS, verify the storage specifications in the KDSSYSIN member of the RKANPAR library.

KDPPIR58E Error %d occurred when trying to find the PLEX status.

Explanation

The plex level agent cannot obtain the status information on the node that represents the plex level DB2 node. The status that is returned for the plex level DB2 node is unexpected. The following error codes for the status request are displayed:

8

Error returned while preparing the SQL statement.

12

Error returned while creating the request for the SQL statement.

16

Error returned while opening the request for the SQL statement.

20

Error returned while obtaining the SQLDA output area.

System action

The plex level agent stopped.

User response

An internal error might have occurred or the communication with the TEMS HUB failed. Verify that

the TEMS HUB is running and that it is correctly specified by the HUB_NAME parameter:

- If the HUB is down, restart the HUB.
- If the HUB is not correctly specified, correct the value for the HUB_NAME parameter in the KD5ENV member of the RKANPARU library.
- If the HUB is running and correctly specified, contact IBM Support to report the problem.

KDPPIR59E The KDPPLEX agent stopped because the global area is not allocated.

Explanation

The storage for a common area that is required by the plex level agent is not allocated.

System action

The plex level agent stopped because of an internal error.

User response

Contact IBM support to report this problem.

KDPPIR65E	Cannot allocate the Connection
	Object.

Explanation

The storage for a common area that is required by the plex level agent be cannot allocated. There might be a storage constraint on the started task.

System action

The plex level agent stopped.

User response

Verify that the task that is started to run the agent is not constrained by any memory restrictions in the KD5SYSIN member of the RKANPAR library. If the agent is running in the same address space as a TEMS, verify the storage specifications in the KDSSYSIN member of the RKANPAR library.

KDPPIR66E	Error %d occurred when
	connecting to %s on port %s

Explanation

An error occurred when connecting to the TEMS HUB. The error message contains the error number, the value for the HUB name, and the port number.

One of the following errors might have occurred:

8

Global area not found.

12

HUB_NAME not found.

16

Storage for connection not available.

20

Storage for nodes not available.

System action

The plex level agent stopped.

User response

The error codes indicate communication errors or storage errors.

- If the HUB NAME is not found, verify that the TEMS HUB is running and that the HUB_NAME variable is set correctly in the KD5ENV member of the RKANPAR library.
- If one of the other storage errors occurred, verify that the specifications in the KDSSYSIN member of the RKANPAR library are correct.

KDPPIR71E Connection failure message: %s

Explanation

The connection to the TEMS HUB failed as indicated by the message number KDPPIR66E, which is displayed before this message is displayed. This messages contains more information to resolve the connection error.

System action

The agent stopped because of one of the error situations that are described in the message number KDPPIR66E.

User response

Contact IBM support to report this problem.

KDPPIR72E	Cannot connect to TEMS HUB. Therefore KDPPLEX stopped: rc =
	%d

Explanation

The agent cannot connect to TEMS HUB. This message is usually preceded by the message number KDPPIR66E and KDPPIR71E.

System action

The plex level agent stopped.

The error codes indicate communication errors or storage errors.

- If the HUB NAME is not found, verify that the TEMS HUB is running and that the HUB_NAME variable is set correctly in the KD5ENV member of the RKANPAR library.
- If one of the other storage errors occurred, verify that the specifications in the KDSSYSIN member of the RKANPAR library are correct.

KDPSC001 DPDC GLOBAL VECTOR TABLE NOT FOUND

Explanation

The global vector table has not been allocated, indicating that the KDPBGV routine failed to properly initialize the environment.

System action

None.

KO2A - Anomaly Detection Messages

User response

Look for previous messages for an indication as to what failed. Contact IBM support.

KDP5004I <ssid> table %%%%%%%% -D5API connection lost. RC=16

Explanation

D5API could not complete the table collection because the connection is terminated.

System action

Collect request is aborted.

User response

None.

KO2AD000I xxxx Anomaly Detection <msg></msg>	Explanation
Explanation	For subsystem <i>xxxx</i> , shows messages from ADDBUG > 0.
For subsystem <i>xxxx</i> , shows informational messages at the start or end of anomaly detection.	System action
System action	None.
None.	User response
User response	This message is for the use of IBM Software Support. If requested, send diagnostic messages to
None.	IBM Software Support.
KO2AD020I xxxx <mgs></mgs>	KO2AD100E xxxx Agent is not processing Anomalies
Explanation	Explanation
For subsystem <i>xxxx</i> , shows messages from ADDBUG > 0.	For subsystem <i>xxxx</i> , more than 1000 anomalies were detected but the agent is not processing them to make
System action	them available for display.
None.	System action
User response	Anomaly detection is stopped until the agent begins to process the anomalies.
This message is for the use of IBM Software Support. If requested, send diagnostic messages to	User response
IBM Software Support. K02AD040I xxxx <mgs></mgs>	Verify that history collection for the Group DB2 Anomaly attribute is activated.

KO2AD101E	xxxx Anomaly Storage Areas are	Explanation
Explanation	being reused	The main control block for anomaly detection does not contain a valid eyecatcher.
Anomaly detecti	on has used all the memory locations	System action
allocated.		Anomaly detection stops.
System action		User response
Memory areas w	ill be reused.	Anomaly detection might need to be stopped and
User response		restarted.

Increase the memory allocation as appropriate.

KO2AD200W xxxx Anomaly Detection Ad header Eyecatcher error.

KO2D - D5API Collection for TEP and Enhanced 3270UI

K02D0000I	To display trace debug output, contact IBM Support to activate the traces.	K02D0005E	ssid Appl Client - RC: nnnnnnn RS: nnnnnnn Server RC: nnnnnnn RS: nnnnnnn OMRC: nnnnnnn (KO2APHLR)
K02D0001E	<i>ssid <repname></repname></i> CT_getCounterValueRaw <i><field></field></i> not found (KO2ABROW)	Explanation: An internal exce	eption occurred.
		User response	
Explanation		Contact IBM support to report the error codes.	
An internal exce	ption occurred.	K02D0006E	<i>ssid</i> CT_getCounterValue <i><field></field></i> not found (KO2ABROW)
User response			
Contact IBM sup	oport to report the error.	Explanation	
K02D0002E	Counter Table Address zero (KO2ABROW)	An internal exce	eption occurred.
Explanation		Contact IBM su	pport to report the error.
An internal exce	ption occurred.	K02D0007E	<i>ssid</i> CT_reset/CT_construct - Return Code= <i>nnnnnnn</i> - Reason
User response			Code= nnnnnnn (<module>).</module>
Contact IBM sup	oport to report the error.		
K02D0004E	ssid FL_addFieldByName	- Explanation	
	<field> - Return Code=<i>nnnnnnn -</i> Reason Code=<i>nnnnnnn (<module></module></i>).</field>		eption occurred in one of the modules 2AHLR, or KO2CPUCL.
		User response	
Explanation		Contact IBM su	pport to report the error codes.
An internal exce	ption occurred.	K02D0008E	ssid CT_ParseStream -
User response			Return Code= <i>nnnnnnnn</i> - Reason Code= <i>nnnnnnn (<module></module></i>).
Contact IBM sup	oport to report the error codes.		

An internal exception occurred in one of the modules KO2APHLR, KO2ABROW or KO2CPUCL.

User response

Contact IBM support to report the error codes.

K02D0009E	<i>ssid</i> FR_addCriteria <i><field></field></i> -
	Return Code= <i>nnnnnnnn</i> - Reason
	Code=nnnnnnnn (<module>)</module>

Explanation

An internal exception occurred in one of the modules KO2AHLR or KO2CPUCL.

User response

Contact IBM support to report the error codes.

K02D0010E	ssid Incorrect Collection Table
	Name (<module>)</module>

Explanation

An internal exception occurred in one of the modules KO2AHLR or KO2AFSAM.

User re

Explar

User re

KO2D

Explar

User re

Explanation

An internal exception has occurred in one of the modules KO2AFSAM, KO2AHLR, KO2APHLR, KO2CPUCL or KO2LACRA.

User response

Contact IBM support to report the error.

K02D0014I ssid Cancel thread thread ID

Explanation

This message provides detail about the cancellation action performed:

- Message ID (KO20014I)
- TSO ID of user who canceled thread
- DB2 subsystem ID
- · Thread ID of canceled thread
- DSNV message DSNV426I (thread canceled) or DSNV427I (invalid thread ID specified)

User response

None required.

User response Contact IBM support to report the error codes.		K02D0200W	xxxx STORAGE storage_action failed rc=xxxxxxxx
		Explanation	
KO2D0011E	<i>ssid</i> Moving value to a row would exceed table size <i>nnnnnnn</i> Field Name= <i><field></field></i> Length= <i>nnnnnn</i>	If <i>storage_action</i> is OBTAIN, anomaly detection cannot obtain storage to record an anomaly.	
Explanation			n is RELEASE, anomaly detection storage to record an anomaly.
An internal exce	eption occurred.	System action	
User response		The anomaly is r released.	not recorded or storage has not been
Contact IBM support to report the error.		Teleaseu.	
KO2D0012E ssid <routine> - Return Code=nnnnnnn - Reason</routine>		User response	
	Code=nnnnnnnn (<module>)</module>	None.	
Explanation		K02D0201E	xxxx IARV64 REQUEST=request failed rc=xxxxxxxx rs=xxxxxxxx (KO2AINTB)
	eption about <routine> has occurred in</routine>		
one of the modules KO2ABROW, KO2AFSAM, KO2AHLR, KO2APHLR or KO2CPUCL.		Explanation	
User response		Anomaly detect above the bar st	ion was not able to get or release orage.
Contact IBM su	pport to report the error codes	System action	
K02D0013E	ssid %%%%%%%%%%%%%%% %%%%%%% (<module>)</module>	If <i>request</i> is GET started.	STOR, anomaly detection is not

If request is DETACH, anomaly detection storage has	User response
not been freed correctly.	None.
User response	KO2D0203E xxxx \$ZTCAE ANOMALY failed
If <i>request</i> is GETSTOR, the amount of storage used by anomaly detection might need to be lowered.	rc=xxxxxxxx,rs=xxxxxxxx Explanation
If <i>request</i> is DETACH, the storage will probably be automatically freed by z/OS at TCB termination.	The main anomaly detection control block could not be found.
KO2D0202Exxxx TCBTOKEN failed rc=xxxx(KO2AINTB)	System action
Explanation	Anomalies will no longer be processed by the agent.
Anomaly detection was not able to obtain the TCB token.	User response
	Stop and restart anomaly detection.
System action	

Anomaly detection will not start.

KO2E - Object Analysis messages

K02E3000I	EVENTMGR INITIALIZATION IN	Explanation	
	PROGRESS		N XE for DB2 PE Event Collection
Explanation		Manager (EVEN MODIFY reques	TMGR) is currently carrying out an MVS t.
	XE for DB2 PE Event Collection MGR) is currently starting up.	System action	
U X		Processing cont	inues.
System action		C	
Processing conti	nues.	User response	
		None.	
User response None.		K02E3003I	EVENTMGR STOP PROCESSING IN PROGRESS
K02E3001I	EVENTMGR INITIALIZATION SUCCESSFUL	Explanation	
Explanation			N XE for DB2 PE Event Collection TMGR) is currently carrying out an MVS
	XE for DB2 PE Event Collection MGR) started successfully.	stop request.	
		System action	
System action		Processing cont	inues.
The Event Collec	tion Manager is now active.	User response	
User response		None.	
None.		K02E3004I	EVENTMGR TERMINATION
K02E3002I	EVENTMGR MODIFY PROCESSING IN PROGRESS		COMPLETE

The OMEGAMON XE for DB2 PE Event Collection Manager (EVENTMGR) has now shut down.

System action

None.

User response

None.

KO2E3005W EVENTMGR %%%% IS ALREADY ACTIVE IN SERVER %%%% -START REQUEST REJECTED

Explanation

The OMEGAMON XE for DB2 PE Event Collection Manager (EVENTMGR) is already active. You cannot start another, because only one Event Collection Manager is allowed for each version of OMEGAMON XE for DB2 PE that is running on any one MVS system.

System action

The start request is ignored.

User response

None.

KO2E3006E EVENTMGR MODIFY REQUEST CONTAINS INVALID SYNTAX

Explanation

A syntax error in the MVS MODIFY request is found. The OMEGAMON XE for DB2 PE Event Collection Manager (EVENTMGR) cannot respond.

System action

The MVS MODIFY request is ignored.

User response

Correct the MVS MODIFY request, then reissue it.

KO2E3007W START REQUEST IGNORED, MONITORING IS ACTIVE

Explanation

The start request has failed because collection is already active.

System action

The request is ignored.

User response

None.

```
KO2E3008E START DB2 FAILED, DB2 NOT
DEFINED
```

Explanation

The DB2 subsystem ID passed on the start request is not defined on the MVS system in use.

System action

The request is ignored.

User response

Correct the DB2 ID on the start request.

K02E3009S	START DB2 FAILED, DB2 NOT
	ACTIVE

Explanation

The DB2 subsystem ID passed on the start request is not currently active on the MVS system in use.

System action

The request is ignored.

User response

Correct the DB2 ID on the start request.

KO2E3010S START DB2 FAILED, DB2 VERSION NOT SUPPORTED

Explanation

The start request has failed because the DB2 version is not supported by this release of OMEGAMON XE for DB2 PE.

System action

The request is ignored.

User response

Contact IBM support.

K02E3011I NO DB2 SUBSYSTEM CURRENTLY MONITORED

Explanation

No collections are active for any DB2 subsystems.

Processing continues.

User response

None.

KO2E3012W STOP REQUEST DENIED, MONITORING NOT ACTIVE

Explanation

The stop request could not be processed because monitoring is not active for the specified DB2 subsystem.

System action

Processing continues.

User response

None.

KO2E3013E SYNTAX ERROR LOCATED IN PARM= AT STARTUP

Explanation

Usually, a parameter is configured using an automatic process, however the user has bypassed the usual configuration. Three data members might be incorrect in the RKD2PAR parameter data set. There might be a data member in RKDPAR that has the same name as the started task.

System action

Processing terminates.

User response

Rebuild the runtime environment by using the Configuration Tool (formerly ICAT) to restore the data set back to the correct values.

KO2E3014U INSTALL OF SSCVT HAS FAILED

Explanation

The Event Collection Manager (EVENTMGR) has encountered an error while starting up in the subsystem.

System action

Processing is terminated.

User response

Contact IBM support.

KO2E3040I VOLUME ANALYSIS INITIALIZATION COMPLETE

Explanation

Volume analysis collection has successfully completed its initialization processing. Volume analysis is started automatically when object analysis collection is started for the first DB2 subsystem being monitored.

System action

Processing continues; volume analysis is active.

User response

None.

KO2E3041I VOLUME ANALYSIS HAS TERMINATED

Explanation

Volume analysis collection has successfully shut down. This message is issued when the Event Collection Manager (EVENTMGR) terminates.

System action

None.

User response

None.

KO2E3042I VOLUME ANALYSIS TERMINATED FOR DB2=subsystem

Explanation

Volume analysis collection for the indicated DB2 subsystem has terminated because object analysis collection has terminated.

System action

Processing continues; but volume analysis for the indicated DB2 subsystem is terminated.

User response

None.

K02E3043S	VOLUME ANALYSIS ERROR
	RECOVERY: ID=V270,
	MOD=cccccccc, OFFSET=nnnnn,
	CODE=nnnn/nnnnnnnn

An error occurred during a Volume Analysis data gathering pass. Volume Analysis successfully recovered from this error. This message describes the type of error that occurred.

System action

Volume Analysis processing continues.

User response

No action is required.

KO2E3050I %%%% OBJECT ANALYSIS PHASE1 INITIALIZATION COMPLETE

Explanation

The startup of object analysis collection for the indicated DB2 subsystem has successfully completed phase 1 initialization processing.

System action

Processing continues.

User response

None.

KO2E3051I %%%% OBJECT ANALYSIS PHASE2 INITIALIZATION COMPLETE

Explanation

The startup of object analysis collection for the indicated DB2 subsystem has successfully completed phase 2 initialization processing.

System action

Processing continues.

User response

None.

KO2E3052E %%%% OBJECT ANALYSIS CANNOT ESTABLISH PREFETCH COLLECTION, RSN=nnnn

Explanation

Object Analysis cannot completely collect information about DB2 prefetch data.

System action

Processing continues.

User response

None.

```
KO2E3053I %%%% COMMON COLLECTOR
INTEGRATION WITH OMPE NOT
AVAILABLE
```

Explanation

The OMEGAMON Collector STEPLIB included the Db2 Data Access Common Collector (CQC) Library, but not at the correct level to support CQC management of OMPE functions.

System action

Processing continues.

User response

Programmer or Operator Response: If CQC management of Object Analysis is required, the PTF for CQC APAR PH01031 must be available to the OMPE Collector.

KO2E3054I	%%%% OBJECT ANALYSIS
	GETPAGE MANAGEMENT

Explanation

Indicates if Object Analysis will manage the GETPAGE data collection directly (ECTL) or will use the IBM Db2 Data Access Common Collector (CQC) to manage the collection.

System action

Processing continues.

User response

None.

KO2E3055E %%%% GETPAGE ENABLE ERROR CDE=xxxxxxxx, RC=xxxxxxxx, RSN=xxxxxxx

Explanation

An internal error occurred during GETPAGE processing enablement.

System action

None.

This indicates an internal logic error; contact IBM Support.

KO2E3061I %%%%% OBJECT ANALYSIS TERMINATION IN PROGRESS

Explanation

Object analysis is terminating collection for the indicated DB2 subsystem. This message is issued during object analysis termination.

System action

Processing continues.

User response

None.

KO2E3062I %%%%% OBJECT ANALYSIS PHASE1 TERMINATION COMPLETE

Explanation

Object analysis phase 1 termination was successful for the indicated DB2 subsystem. This message is issued during object analysis termination.

System action

Processing continues.

User response

None.

KO2E3063I %%%% OBJECT ANALYSIS PHASE2 TERMINATION COMPLETE

Explanation

Object analysis phase 2 termination was successful for the indicated DB2 subsystem. This message is issued during object analysis termination.

System action

Processing continues.

User response

None.

KO2E3064I %%%% OBJECT ANALYSIS TERMINATION SUCCESSFUL

Explanation

Object analysis termination was successful for the indicated DB2 subsystem. This message is issued upon completion of object analysis termination.

System action

Processing continues.

User response

None.

KO2E3065I %%%% OBJECT ANALYSIS HAS DETECTED THAT DB2 TERMINATED

Explanation

Object analysis collection has detected that the monitored DB2 subsystem has terminated.

System action

Object analysis collection for the indicated DB2 subsystem is terminating.

User response

None.

KO2E3066S %%%% OBJECT ANALYSIS INITIALIZATION FAILED REASON CODE=%%%%

Explanation

Object analysis for the indicated DB2 subsystem failed during initialization. The indicated reason code consists of four hexadecimal digits of the form *pnnn*.

p identifies the phase of Object Analysis initialization:

1

Initialization phase 1

2

Initialization phase 2

nnn identifies the error:

000

Internal DB2 control block validation failed.

001

Internal DB2 module validation failed.

002

OMEGAMON interface module load failed.

System action

Object analysis collection for the indicated DB2 subsystem is not started.

Contact IBM support.

KO2E3067S %%%% OBJECT ANALYSIS TERMINATION CLEANUP PHASE1 FAILED

Explanation

Object analysis for the indicated DB2 subsystem failed during phase 1 termination processing.

System action

Processing continues.

User response

Contact IBM support.

KO2E3068S %%%% OBJECT ANALYSIS TERMINATION CLEANUP PHSE2 FAILED

Explanation

Object analysis for the indicated DB2 subsystem failed during phase 2 termination processing.

System action

Processing continues.

User response

Contact IBM support.

KO2E3069U %%%% OBJECT ANALYSIS ABNORMAL TERMINATION IN PROGRESS

Explanation

An abnormal condition was detected in the Object Analysis GETPAGE or I/O intercepts. An MVS SVC dump has occurred and should be retained for problem determination. The DB2 subsystem being monitored is identified in the message text.

System action

The Object Analysis function for this DB2 subsystem is terminated.

User response

Contact IBM support.

KO2E3070I %%%% OBJECT ANALYSIS INITIALIZATION IN PROGRESS

Explanation

The object analysis collection for the indicated DB2 subsystem is starting. This message is written to the system log whenever an object analysis start request is being processed.

System action

Processing continues.

User response

None.

KO2E3071I %%%% OBJECT ANALYSIS INITIALIZATION SUCCESSFUL

Explanation

The startup of object analysis collection for the indicated DB2 subsystem was successful.

System action

Object analysis collection is now active.

User response

None.

KO2E3078S %%%% OBJECT ANALYSIS PHASE2 TERMINATION HAS FAILED

Explanation

Object analysis for the indicated DB2 subsystem failed during termination.

System action

Object analysis collection for the indicated DB2 subsystem did not successfully terminate.

User response

Contact IBM support.

KO2E3080I %%%% OBJECT ANALYSIS FORCED INTERVAL PROCESSING STARTED

Explanation

Object Analysis for the indicated DB2 subsystem detected a shortage of available virtual memory in the address space.

System action

None.

Modify the REGION= parameter on the started proc that runs Object Analysis. Increase the memory allocation for the address space running Object Analysis and restart Object Analysis.

KO2E3081I %%%% OBJECT ANALYSIS FORCED INTERVAL PROCESSING ENDED

Explanation

This message is issued a short time after the KO2E3080I message and indicates the successful completion of the interval processing.

System action

Object Analysis stops temporarily.

User response

Modify the REGION= parameter on the started proc that runs Object Analysis. Increase the memory allocation for the address space running Object Analysis and restart Object Analysis.

KO2E3082S %%%% OBJECT ANALYSIS MEMORY SHORTAGE SHUTDOWN

Explanation

Object Analysis cannot continue with current processing because of virtual storage constraints.

System action

None.

User response

Modify the REGION= parameter on the started proc that runs Object Analysis. Increase the memory allocation for the address space running Object Analysis and restart Object Analysis.

KO2E3083I %%%% OBJECT ANALYSIS RESTART WILL BE DONE ON DB2 RESTART

Explanation

Object Analysis detected that the indicated DB2 subsystem has stopped.

System action

Object Analysis will remain active and will restart its monitoring when the indicated DB2 subsystem restarts.

User response

None.

Explanation

Object Analysis could not restart its monitoring of the indicated DB2 subsystem.

System action

Object Analysis for the indicated DB2 subsystem is terminated.

User response

Manually restart Object Analysis for the indicated DB2 subsystem. If the attempt fails, contact IBM support.

KO2E3085I %%%% OBJECT ANALYSIS RESTART TERMINATED DUE TO B2 STOP COMMAND

Explanation

Object Analysis was waiting for the indicated DB2 subsystem to be restarted, but was stopped by the user via a **Stop** command.

System action

Object Analysis for the indicated DB2 subsystem is terminated.

User response

None.

KO2E3991E EVENTMGR INVALID START PARM SUPPLIED

Explanation

This message is issued by the Event Manager to indicate that an invalid START parameter has been specified in member EMGR<lpar> of the RKD2PAR parameter library.

System action

Event Manager initialization is terminated.

User response

Correct the parameter problem and restart the Event Manager.

KO2H - Near-Term History Data Collector messages

K02H0001W

ssid NEAR-TERM HISTORY DATA COLLECTOR - aaaaaaaaaa DB2 subsystem NOT ACTIVE. WAIT, OR REPLY ANOTHER DB2 ID, OR REPLY STOP

Explanation

The indicated DB2 subsystem is not active at this time. *aaaaaaaaaa* = COLLECTION, if this is the DB2 for which near-term history data is to be collected.

System action

Waits for a reply from the operator and then takes the requested action.

User response

Perform one of the following actions:

- Wait for the DB2 subsystem to become active and do not give a reply. This WTOR message is automatically canceled when the DB2 becomes active.
- Reply with the ID of another DB2 subsystem to be used in place of the inactive DB2.
- Reply **Stop** to terminate the attempted data collection for this DB2 subsystem.

To have near-term history collection wait for DB2 to become active without issuing this WTOR, add the NTHDB2I=WAIT option to the OMPEOPTS member of the RKD2PAR data set.

KO2H0002W ssid NEAR-TERM HISTORY DATA COLLECTOR - DB2 subsystem ALREADY BEING MONITORED BY MORE THAN n TASKS. REPLY 'GO', OR 'STOP'

Explanation

The Near-Term History Data Collector has detected that the requested DB2 subsystem is already being monitored.

System action

The system waits for a reply from the operator, then takes the requested action.

User response

Review the specified options to ensure that they are correct.

KO2H0003W ssid NEAR-TERM HISTORY DATA COLLECTOR - aaaaaaaaaa DB2 subsystem IS NOT VALID. REPLY ANOTHER DB2 ID, OR REPLY STOP

Explanation

The indicated DB2 is not valid on this system. *aaaaaaaaaa* = COLLECTION, if this is the DB2 subsystem for which near-term history data is to be collected.

System action

The system waits for a reply from the operator, and then takes requested action.

User response

Perform one of the following actions:

- Wait for the DB2 subsystem to become active and do not give a reply. This WTOR message is automatically canceled when the DB2 becomes active.
- Reply with the ID of another DB2 subsystem to be used.
- Reply **Stop** to terminate the attempted data collection for this DB2 subsystem.

KO2H0013E INVALID PARAMETER: parameter

Explanation

The indicated parameter is not valid in the current context.

System action

Processing continues with the next recognizable parameter, if possible. The report request is rejected, and processing continues with the next report statement (if any).

User response

Correct the parameter and rerun the report request. If the parameter seems correct, check the adjacent parameters for correct syntax of the entire statement.

KO2H0450I NEAR-TERM HISTORY DATA COLLECTOR - INITIALIZING COMMON SERVICES

Explanation

An informational message.

KO2H0452I

NEAR-TERM HISTORY DATA COLLECTOR - TERMINATING COMMON SERVICES

Explanation

An informational message.

KO2H0561I	H2 DATA SET dsname STATUS n%
	FULL

Explanation

This message supplies information about the status of all VSAM data sets specified in the collection options member. It shows whether the data set is actively storing data, available to store data, or unavailable. It also shows what percentage of the data set has been used.

System action

Processing continues.

User response

None.

KO2H0605I
KO2H06

Explanation

<*V1>* is the name of the DB2 subsystem. *<V2>* is the number of minutes.

This message might be issued every five minutes. The Near Term History task is waiting for the output writer task to complete the initialization.

System action

The output writer task might be pre-formatting the VSAM linear data sets or it might be processing the VSAM files.

User response

None.

KO2H0901U NEAR-TERM HISTORY DATA COLLECTOR - UNABLE TO LOAD BASE SERVICES

Explanation

An error occurred during initialization.

User response

Rerun the job. If the problem recurs, see your system programmer or contact IBM support.

KO2H0902U NEAR-TERM HISTORY DATA COLLECTOR - CANNOT LOCATE LOAD MODULE *module*. TERMINATING

Explanation

OMEGAMON XE for DB2 PE initialization processing could not locate the indicated load module. This message is usually caused by a failure to fully unload the OMEGAMON XE for DB2 PE product tape, or by a failure to migrate all modules to the runtime library.

System action

Processing terminates.

User response

Verify that the load module is in the proper library and restart OMEGAMON XE for DB2 PE.

KO2H0903U NEAR-TERM HISTORY DATA COLLECTOR - LOAD MODULE *module* IS AT THE WRONG RELEASE LEVEL. TERMINATING

Explanation

The indicated OMEGAMON XE for DB2 PE load module is not at the correct release level. This message is usually caused by a failure to fully unload the OMEGAMON XE for DB2 PE product tape, or by a failure to migrate all modules to the runtime library.

System action

Processing terminates.

User response

Place a version of the load module that is at the correct release level in the proper library and restart OMEGAMON XE for DB2 PE.

KO2H0904U NEAR-TERM HISTORY - THE NTHDB2I REAL-TIME OPTION SPECIFIED IS NOT VALID. NTHDB2I=WTOR DEFAULT USED. (H2INIT)

Explanation

The value specified with the NTHDB2I parameter in the OMPEOPTS member of RKD2PAR is not valid. Valid values are WTOR or WAIT.

Processing continues with the default value of WTOR.

User response

None.

KO2H0950 OMEGAMON XE for DB2 PE INCOMPATIBLE WITH THIS OPERATING SYSTEM. TERMINATING

Explanation

OMEGAMON XE for DB2 PE operates only in an MVS/XA or MVS/ESA environment.

System action

Processing terminates.

User response

Do not start OMEGAMON XE for DB2 PE on a non-MVS/XA or non-MVS/ESA operating system. Also, ensure that your operating system and your load library are compatible (both XA or both ESA).

KO2H1305U NEAR-TERM HISTORY DATA COLLECTOR NOT LICENSED FOR THIS SYSTEM. TERMINATING

Explanation

OMEGAMON XE for DB2 PE operates in an MVS/ESA environment, but you have an MVS/XA version of the OMEGAMON XE for DB2 PE near-term history component.

System action

Processing terminates.

User response

Use an MVS/ESA version of the OMEGAMON XE for DB2 PE near-term history component and restart the Near-Term History Data Collector.

KO2H1306E Near-Term History Data Collector REQUIRES APF LIBRARY. TERMINATING

Explanation

OMEGAMON XE for DB2 PE must run from an APFauthorized library.

System action

Processing terminates.

User response

Move the OMEGAMON XE for DB2 PE load modules to an APF-authorized library and restart the Near-Term History Data Collector.

KO2H1316I Near-Term History Data Collector HAS TERMINATED

Explanation

This is an informational message.

System action

Processing terminates.

User response

None.

KO2H1350E **NEAR-TERM HISTORY DATA COLLECTOR - PARM PROCESSOR** FAILED TO OBTAIN PARM WORK AREA

Explanation

An internal program error occurred where one task did not get passed from one area to another.

System action

Processing terminates.

User response

Contact DB2 support.

KO2H1351E NEAR-TERM HISTORY DATA COLLECTOR - CANNOT LOCATE RKD2PAR DATA SET

Explanation

Data set RKD2PAR could not be located. The data set probably does not exist.

System action

Processing terminates.

User response

Check the data set specified for ddname RKD2PAR and ensure that it is allocated.

KO2H1352E NEAR-TERM HISTORY DATA COLLECTOR - CANNOT OPEN RKD2PAR DATA SET

The RKD2PAR data set could not be opened. The data set probably does not exist.

System action

Processing terminates.

User response

Check the data set specified for ddname RKD2PAR and ensure that it is allocated.

KO2H1353E NEAR-TERM HISTORY DATA COLLECTOR - CANNOT LOCATE RKD2PAR MEMBER SPECIFIED

Explanation

The RKD2PAR member could not be located. The member probably does not exist.

System action

Processing terminates.

User response

Check the data set specified for ddname RKD2PAR and ensure that the member is allocated.

KO2H1354E NEAR-TERM HISTORY DATA COLLECTOR - CANNOT ACQUIRE ENOUGH STORAGE TO READ RKD2PAR DATA SET

Explanation

Unable to obtain sufficient storage to read the RKD2PAR data set.

System action

Processing terminates.

User response

Contact IBM support.

KO2H1355E NEAR-TERM HISTORY DATA COLLECTOR - CANNOT ACQUIRE BUFFER STORAGE TO READ RKD2PAR DATA SET

Explanation

Unable to acquire buffer storage to read the RKD2PAR data set.

System action

Processing terminates.

User response

Contact IBM support.

KO2H1356E NEAR-TERM HISTORY DATA COLLECTOR - CANNOT ACQUIRE SUFFICIENT STORAGE FOR PARM PROCESSING

Explanation

Unable to acquire sufficient storage for parameter processing.

System action

Processing terminates.

User response

Contact IBM support.

KO2H1357E ssid NEAR-TERM HISTORY DATA COLLECTOR - WORD WITH NON-ALPHANUMERIC CHARACTER IN THE RKD2PAR RECORD: record

Explanation

A not valid word with a non-alphanumeric character was found in the RKD2PAR record.

System action

Processing terminates.

User response

Check the *record* following the message and correct it in the RKD2PAR member. For more information about *record*, see *Configuration and Customization*, chapter "Monitoring Profiles", section "Exploiting Monitoring Profiles".

KO2H1358E ssid NEAR-TERM HISTORY DATA COLLECTOR - INSUFFICIENT PARMS IN THIS RKD2PAR RECORD: record

Explanation

Insufficient parameters for the keyword were found in this RKD2PAR record.

System action

Processing terminates.

Check the RKD2PAR record following this message and correct it in the RKD2PAR member.

KO2H1359E ssid NEAR-TERM HISTORY DATA COLLECTOR - UNBALANCED PARENTHESIS IN THIS RKD2PAR RECORD: record

Explanation

Unbalanced parentheses for the keyword were found in this RKD2PAR record.

System action

Processing terminates.

User response

Check the RKD2PAR record following this message and correct it in the RKD2PAR member.

KO2H1360E ssid NEAR-TERM HISTORY DATA COLLECTOR - INVALID KEYWORD/ PARAMETER IN THIS RKD2PAR RECORD: record

Explanation

A keyword or parameter greater than 27 characters or a wrong keyword was found in this RKD2PAR record.

System action

Processing terminates.

User response

Check the RKD2PAR record following this message and correct it in data set member RKD2PAR(COPTssid).

KO2H1361E ssid NEAR-TERM HISTORY DATA COLLECTOR - INVALID NONNUMERIC CHARACTER IN THIS RKD2PAR RECORD: record

Explanation

A not valid nonnumeric character for the keyword was found in this RKD2PAR record.

System action

Processing terminates.

User response

Check the RKD2PAR record following this message and correct it in the RKD2PAR member.

KO2H1362E

ssid NEAR-TERM HISTORY DATA COLLECTOR - ALPHA CHARS INSTEAD OF NUMBER IN THIS RKD2PAR RECORD: record

Explanation

An alphanumeric character for the keyword was found in this RKD2PAR record. The keyword requires a numeric value.

System action

Processing terminates.

User response

Check the RKD2PAR record following this message and correct it in the RKD2PAR member.

KO2H1363E ssid NEAR-TERM HISTORY DATA COLLECTOR - INVALID NUMERIC CHARACTER IN THIS RKD2PAR RECORD: record

Explanation

A not valid numeric character for the keyword was found in this RKD2PAR record.

System action

Processing terminates.

User response

Check the RKD2PAR record following this message and correct it in the RKD2PAR member.

KO2H1364E ssid NEAR-TERM HISTORY DATA COLLECTOR - TOO MANY PARMS IN THIS RKD2PAR RECORD: record

Explanation

Too many parameters for the keyword were found in this RKD2PAR record.

System action

Processing terminates.

User response

Check the RKD2PAR record following this message and correct it in the RKD2PAR member.

KO2H1365E ssid NEAR-TERM HISTORY DATA COLLECTOR - INVALID PARM FOR KEYWORD IN THIS RKD2PAR RECORD: record

A not valid parameter for the keyword was found in this RKD2PAR record.

System action

Processing terminates.

User response

Check the RKD2PAR record following this message and correct it in the RKD2PAR member.

KO2H1366E ssid NEAR-TERM HISTORY DATA COLLECTOR - PARM OUT OF NUMERIC RANGE IN THIS RKD2PAR RECORD: record

Explanation

A parameter out of numeric range was found in this RKD2PAR record.

System action

Processing terminates.

User response

Check the RKD2PAR record following this message and correct it in the RKD2PAR member.

KO2H1367E ssid NEAR-TERM HISTORY DATA COLLECTOR - DETECTED INSUFFICIENT PARMS IN THIS RKD2PAR RECORD: record

Explanation

Insufficient parameters for the keyword were found in this RKD2PAR record.

System action

Processing terminates.

User response

Check the RKD2PAR record following this message and correct it in the RKD2PAR member.

KO2H1369E ssid NEAR-TERM HISTORY DATA COLLECTOR - KEYWORD INVOKED TWICE IN THIS RKD2PAR RECORD: record

Explanation

A keyword was invoked twice in this RKD2PAR record.

System action

Processing terminates.

User response

Check the RKD2PAR record following this message and correct it in the RKD2PAR member.

KO2H1370E ssid NEAR-TERM HISTORY DATA COLLECTOR - READ ERROR FROM RKD2PAR DATA SET. SYNTAX MESSAGE FOLLOWS:

Explanation

An error occurred while reading the RKD2PAR data set.

System action

Processing terminates.

User response

Check the RKD2PAR data set. If a partitioned data set is used, ensure that the member name is specified.

KO2H1375E ssid NEAR-TERM HISTORY DATA COLLECTOR - INVALID PARAMETER FOR KEYWORD keyword

Explanation

A not valid parameter for the DSNZPARM keyword was found. Valid options are YES and NO.

System action

Processing terminates.

User response

Check the RKD2PAR member and ensure that the DSNZPARM option is specified correctly.

KO2H1376I ssid NEAR-TERM HISTORY DATA COLLECTOR - ONLY ONE DATASET NAME ALLOWED WITH @DATE@TIME OR GDG(+1)

Explanation

More than one specification of a data set was found in parameter SEQDATASET in RKD2PAR(COPTcccc). If the variables @DATE and @TIME are used in the specification of a data set name, or if a Generation Data Group (GDG) name is specified, only a single data set name is allowed.

Processing continues.

User response

Check and correct the SEQDATASET parameter value.

KO2H1377I ssid NEAR-TERM HISTORY DATA COLLECTOR - MAX GDG LENGTH IS 35 BYTES

Explanation

A GDG name with invalid length was found.

System action

Processing terminates.

User response

Specify a GDG name with a length of up to 35 bytes.

KO2H1378I ssid NEAR-TERM HISTORY DATA COLLECTOR - GDG SPEC IS NOT COMPATIBLE WITH @DATE@TIME VARIABLES

Explanation

The use of variables @DATE and @TIME is not allowed in the specification of a Generation Data Group (GDG) data set name.

System action

Processing continues.

User response

Correct the data set name in the SEQDATASET parameter in RKD2PAR(COPTcccc).

KO2H1379I ssid NEAR-TERM HISTORY DATA COLLECTOR - @DATE REQUIRES @TIME TO ASSURE UNIQUE DATA SET NAMES

Explanation

Either variable @DATE or @TIME was found in the specification of a data set name in parameter SEQDATASET in RKD2PAR(COPTcccc). However, to ensure a unique data set name, both variables must be used in the specification.

System action

Processing continues.

User response

Check and correct the SEQDATASET parameter value.

KO2H1380E ssid NEAR-TERM HISTORY DATA COLLECTOR - NOT USING ANY NEW PARMS FROM RKD2PAR MEMBER

Explanation

An error was detected. No further parameters from the RKD2PAR member will be processed.

System action

Processing terminates.

User response

Check the RKD2PAR member and correct the error.

KO2H1381I ssid NEAR-TERM HISTORY DATA COLLECTOR - DETECTED EMPTY RKD2PAR INPUT MEMBER OR DATA SET

Explanation

The parameter data set is empty.

System action

Processing continues.

User response

Rebuild the runtime environment by using the Configuration Tool (formerly ICAT) to restore the data set.

KO2H1382I ssid NEAR-TERM HISTORY DATA COLLECTOR - USED DEFAULT INTERVAL(15) TO EVALUATE MAXHOURS PARAMETER

Explanation

The default collection interval is used to calculate the maximum number of hours that the Near-Term History Data Collector can collect data.

System action

Processing continues.

User response

None.

KO2H1383I

ssid NEAR-TERM HISTORY DATA COLLECTOR - SPACE UNITS MUST BE SPECIFIED AS "CYL" OR "TRK"

Explanation

An invalid keyword for the specification of space units was found.

System action

Processing terminates.

User response

None.

KO2H1384I ssid NEAR-TERM HISTORY DATA COLLECTOR - ALLOCATION SPACE AMOUNT INVALID

Explanation

The SPACE parameter in RKD2PAR(COPTcccc) contains a wrong value for the primary or secondary allocation, or both.

System action

Processing continues.

User response

Check and correct the SPACE parameter value.

KO2H1391E ssid NEAR-TERM HISTORY DATA COLLECTOR - CANNOT LOCATE THE PROCESSING ROUTINE FOR KEYWORD n

Explanation

Unable to locate the processing routine for the indicated keyword.

System action

Processing terminates.

User response

Contact IBM support.

KO2H1392E ssid NEAR-TERM HISTORY DATA COLLECTOR - CANNOT PROCESS FILTERING OPTIONS. WORK AREA TOO SMALL

Explanation

The filtering options cannot be processed because the work area is too small.

System action

Processing terminates.

User response

Contact IBM support.

KO2H1393E ssid NEAR-TERM HISTORY DATA COLLECTOR - INVALID TABLE NAME/SYNONYM SPECIFIED IN THIS RKD2PAR RECORD:

Explanation

A not valid table name or synonym was specified.

System action

Processing terminates.

User response

Check the RKD2PAR record following this message and correct it in the RKD2PAR member.

KO2H1394E ssid NEAR-TERM HISTORY DATA COLLECTOR - INVALID QUALIFIER IN THIS RKD2PAR RECORD:

Explanation

A not valid qualifier was specified.

System action

Processing terminates.

User response

Check the RKD2PAR record following this message and correct it in the RKD2PAR member.

KO2H1395E ssid NEAR-TERM HISTORY DATA COLLECTOR - INVALID FILTERING VALUE IN THIS RKD2PAR RECORD:

Explanation

A not valid filtering value was specified.

System action

Processing terminates.

Check the RKD2PAR record following this message and correct it in the RKD2PAR member.

KO2H1399E ssid NEAR-TERM HISTORY DATA COLLECTOR - REQUIRED KEYWORD DB2SYS IS NOT SPECIFIED

Explanation

The DB2SYS keyword is not specified. This keyword is required for the Near-Term History Data Collector, data summarization, and data extraction if LOAD(NO) is specified.

System action

Processing terminates.

User response

Specify the required keyword DB2SYS. Resubmit the request.

KO2H1400I ssid NEAR-TERM HISTORY DATA COLLECTOR - THE MESSAGE NUMBER message-id IS NOT DEFINED

Explanation

The system attempted to write a message while parsing RKD2PAR(COPTcccc), but could not find the indicated *message-id*.

System action

Processing continues.

User response

Contact IBM support.

KO2H1401E ssid NEAR-TERM HISTORY DATA COLLECTOR - SORT OR SCAN OPTION IS SPECIFIED, BUT NOT ACCOUNTING CLASS

Explanation

SORT or SCAN data was requested, but accounting data is not being collected.

System action

Processing terminates.

User response

Check the specified keywords and make the necessary changes. Resubmit the request.

KO2H1402E ssid NEAR-TERM HISTORY DATA COLLECTOR - H2DATASET MUST BE SPECIFIED IF VSAM WRITE OPTION SELECTED

Explanation

VSAM was selected as the output destination, but the keyword H2DATASET was not specified.

System action

Processing terminates.

User response

Check the specified keywords and make the necessary changes. Resubmit the request.

KO2H1403E	ssid NEAR-TERM HISTORY DATA
	COLLECTOR - version-dependent
	text

Explanation

Version 3: *version-dependent text* is **WRITEOPTION KEYWORD VALUE MUST BE VSAM**: A wrong value for the WRITEOPTION keyword was specified.

Version 4: version-dependent text is WRITEOPTION KEYWORD VALUE VSAM MISSING: The indicated keyword value is missing.

System action

Processing terminates.

User response

Check the indicated keyword values and make the necessary changes. Resubmit the request.

KO2H1404I ssid NEAR-TERM HISTORY DATA COLLECTOR --WRITEOPTION(NONE) SPECIFIED, BUT NO STATISTICS DATA COLLECTED

Explanation

WRITEOPTION(NONE) was specified, but statistics data was not being collected.

System action

Processing terminates.

Check the specified keywords and make the necessary changes. Resubmit the request.

K02H1405W ssid NEAR-TERM HISTORY DATA **COLLECTOR - KEYWORDS** DYNAMICSQL/LOCKCONT/ LOCKSUSP IGNORED. versiondependent text

Explanation

Version 3: version-dependent text is (WRITEOPTION NOT VSAM): The keywords DYNAMICSQL, LOCKCONT, and LOCKSUSP are only valid with WRITEOPTION(VSAM).

Version 4: version-dependent text is (WRITEOPTION WITHOUT VSAM): The keywords DYNAMICSQL, LOCKCONT, and LOCKSUSP are only valid with WRITEOPTION(VSAM) or WRITEOPTION(VSAM, SEQ).

System action

The Near-Term History Data Collector terminates.

User response

None.

K02H1406W ssid NEAR-TERM HISTORY DATA **COLLECTOR - KEYWORD** *n* **IS OBSOLETE AND WAS IGNORED**

Explanation

None.

System action

Processing continues.

User response

None.

K02H1407E

ssid NEAR-TERM HISTORY DATA **COLLECTOR - THRDDATASET** MUST BE SPECIFIED IF THVSAM WRITE OPTION SELECTED

Explanation

In the COPT member for DB2 subsystem ssid, WRITEOPTION(THVSAM) has been specified but no THRDDATASET name prefix has been specified.

System action

History collection is not started for the DB2 subsystem ssid.

User response

Either add the THRDDATASET name prefix if you want to collect Thread History, or remove the THVSAM write option if you do not want to collect Thread History.

```
K02H1408W
               ssid NEAR-TERM HISTORY DATA
               COLLECTOR - Function for
               keyword keyword not yet
               implemented, option set to NO.
```

Explanation

In the COPT member for DB2 subsystem ssid, a Thread History collection keyword keyword has been specified which is not yet implemented in the Thread History collector.

System action

The keyword keyword is ignored and processing continues.

User response

The keyword keyword can be removed from rhilev.RKD2PAR(COPTssid) member to prevent the message from appearing.

ssid NEAR-TERM HISTORY DATA K02H1409E **COLLECTOR - THRDDATASET must** have * in name.

Explanation

In the COPT member for DB2 subsystem ssid, the THRDDATASET does not contain an asterisk (*). The THRDDATASET keyword specifies a prefix for the dataset names used by Thread History. The THRDLOG(nn) parameter specifies the number of thread history data sets. The asterisk (*) after the prefix is substituted with a four digit number starting with 0001 up to the number specified in THRDLOG.

System action

History collection is not started for the DB2 subsystem ssid.

User response

Correct the THRDDATASET parameter to include an asterisk (*) at the end of the prefix.

KO2H1413E XXXX NEAR-TERM HISTORY DATA **COLLECTOR - At least one of the**

Anomaly Detection Use keys must	Sys
be Y	Nea

Anomaly detection uses the Thread Identity fields for grouping metrics. At least one key must be specified for subsystem *xxxx*.

KO2I - D5API Framework messages

KO2I return codes

KO2I messages might be accompanied by the following return codes:

Return code

0000000

Operation completed successfully

0000004

Error in collector routine

80000008

Error in collector routine

0000012

Error in collector routine

0000016

Error detected by collector module KO2ACONB

0000020

Error detected by agent module KD5ATC00

0000024

Agent module KD5ATC00 timed out or abended

0000028

Agent module KD5ATC00 detected internal DCST table was not initialized

KO2I reason codes

KO2I messages might be accompanied by the following reason codes:

Reason code

0000000

Operation completed successfully

0000004

Invalid call type in D5API control structure

80000008

Invalid eyecatcher in D5APIUSE structure

0000012

Invalid D5APIUSE pointer in DAPICOMM structure

0000016

Collector address space is not active

0000020

Common collector registry entry not found

System action

Near term history and anomaly detection are not started.

User response

Correct the anomaly detection control cards for COPT*xxxx*.

0000024

Common collector registry not found

0000028

Common collector registry entry eyecatcher is invalid

0000032

D5APIUSE structure pointer in registry entry is zero

0000036

Agent attempt to connect to collector address space timed out

0000040

Agent attempt to collect data from collector timed out. Will retry

0000048

While connecting to the collector address space for a given DB2, the agent detected the DB2 subsystem was inactive.

0000052

Agent detected the collector address space common collector component (COMMCOLL) is inactive

0000056

Agent detected the collector address space common collector component (COMMCOLL) is inactive

0000060

Agent could not locate the ASCB address for the collector address space

0000064

Agent data collect call was issued for an unsuccessful connection

0000072

Agent data collect call occurred while connection was being disconnected

0000076

Common collector detected an invalid table name

0000080

Agent timed out attempting to disconnect from the collector address space

0000084

Agent detected that the common collector registry was not initialized

0000092

Agent could not locate the DAPICOMM structure for a given connection

00000104

Agent encountered an abend handling a connect, collect, or disconnect request

00000108

Agent detected that a connection to the collector address space already existed for a given DB2 subsystem

00000124

Common collector detected that the subtask to process IFI requests for a given DB2 subsystem was terminated

00000128

Common collector routine KO2AOMBB could not be loaded

00000132

Common collector cannot monitor a given DB2 subsystem. The PESERVER instance for it may not have started successfully, or it was stopped.

00000136

Agent timed out or encountered a problem handling a connection to the collector address space

00000140

Agent detected there were no free DAPICOMM structures for handling a connection request

00000144

Agent detected the internal DCST table was not initialized

00000152

Agent routine LOCDAPI routine abended and recovered

00000156

Agent routine GETDAPI routine abended and recovered

KO2I0100I D5API COLLECTOR INITIALIZATION IN PROGRESS Explanation		System action	
			N XE for DB2 PE address space is
		forcibly termina	ited.
The D5API Collector is currently being initialized.		User response	
.			MEGAMON XE for DB2 PE address
System action		space has terminated.	
None.		K02I0104I	D5API COLLECTOR STOP PROCESSING IN PROGRESS
User response			
None.		Explanation	
K02I0101I	D5API COLLECTOR INITIALIZATION COMPLETE		nd has been issued to terminate the r in the OMEGAMON XE for DB2 PE
Explanation		System action	
The D5API Colle	ector has been successfully initialized.	The D5API Collector is terminated.	
System action		llear rachanca	
None.		User response	05API Collector has terminated.
User response		K02I0105U	D5API ABEND ACCESSING
None.		K02101050	DAPICOMM
K02I0102I	D5API COLLECTOR MODIFY		
K02101021	COMMAND IN PROGRESS	Explanation	
		The DSAPI Colle	ector has abnormally terminated.
Explanation		System action	
The D5API Colle command.	ector is processing the requested	An SVC dump is scheduled.	
System action		User response	
Begins comman	d processing.	Contact IBM su	pport.
User response		K02I0553E	OINT Jobstep Program: pppppppp. OMPE Subsystem
None.			required.
K02I0103I	FORCE STOP REQUEST	Explanation	
	ACKNOWLEDGED	Program name '	pppppppp' is the name specified on
Explanation		the EXEC statement of the STC JCL. OMEGAMON XE	
A MODIFY command has been issued to force-stop the		for DB2 PE releases version 4.2.0 and higher require that PGM=K02ZT0BP is specified on the EXEC	
OMEGAMON XE for DB2 PE address space.		statement of the STC JCL statement.	
		System action	
		Started task ter	minates.

User response

Specify PGM=K02ZT0PB on the EXEC statement of the STC JCL statement.

KO2I0554E HINT Jobstep Program: pppppppp. OMPE Subsystem required.

Explanation

Program name 'pppppppp' is the name specified on the EXEC statement of the STC JCL. OMEGAMON XE for DB2 PE releases version 4.2.0 and higher require that **PGM=KO2ZTOBP** is specified on the EXEC statement of the STC JCL statement.

System action

Started task terminates.

User response

Specify PGM=K02ZT0PB on the EXEC statement of the STC JCL statement.

KO2I0107E D5API FAILED TO ATTACH A CONNECTION TO DB2 %%%% ON BEHALF OF AGENT %%%%%%% %

Explanation

The D5API common collector failed to attach a DB2 connection as requested by the XE agent.

System action

The XE agent Connect call is rejected.

User response

Contact IBM support.

KO2I0108E D5API COLLECTOR DETACH %% %ACON% FAILED

Explanation

The D5API Collector could not detach the Connect/ Collect subtask that was attached on behalf of an Agent address space.

System action

The D5API Collector resumes waiting for additional Agent address space requests.

User response

Contact IBM support.

K02I0109E

D5API COLLECTOR ALREADY ACTIVE IN D2 INSTANCE %%%% %%%%. START COMMCOLL REJECTED

Explanation

The D5API Collector is currently active in the D2 instance and cannot be started.

System action

The D5API Collector is not restarted in the current D2 instance.

User response

Stop the previously started OMEGAMON Collector, then reissue the START COMMCOLL Server command.

KO2I0109I D5API COLLECTOR DETACH %% %ACON% SUCCESSFUL

Explanation

The D5API Collector successfully detached the Connect/Collect subtask.

System action

None.

User response

None.

KO2I0110I D5API COLLECTOR STATUS DISPLAY

Explanation

The D5API Collector is currently processing the requested MODIFY command.

System action

The MODIFY command is processed.

User response

None.

Explanation

The D5API Collector is currently processing the requested MODIFY command.

The MODIFY command is processed.

User response

None.

KO2I0112I D5API COLLECTOR TRACEALL DISPLAY

Explanation

The D5API Collector is currently processing the requested MODIFY command.

System action

The MODIFY command is processed.

User response

None.

KO2I0113E D5API COLLECTOR TRACE TABLE NOT INITIALIZED

Explanation

The trace table for the D5API Collector is not initialized.

System action

The TRACEALL Modify command has failed.

User response

Contact IBM support.

KO2I0114I NO D5API COLLECTOR TRACE DATA TO DISPLAY

Explanation

No trace data is available for display at the current time.

System action

None.

User response

None.

KO2I0115I D5API STIMER WAIT VALUE SUCCESSFULLY CHANGED

Explanation

The D5API Collector collect timer wait value has been successfully changed.

System action

None.

User response

None.

KO2I0116E D5API INVALID STIMER WAIT VALUE SUPPLIED

Explanation

The D5API Collector collect timer wait value in the command is invalid.

System action

The command is rejected.

User response

Specify a valid wait value in the form of hhmmssth.

K02I0117I	D5API COLLECTOR RESMGR
	DISPLAY

Explanation

The D5API Collector is currently processing the requested MODIFY command.

System action

The MODIFY command is processed.

User response

None.

KO2I0118I D5API NO RESMGR ENTRIES DEFINED

Explanation

A D5API Collector command was issued to display resource manager entries, but no entries were found.

System action

The command is rejected.

User response

None.

KO2I0119I D5API COLLECTOR TERMINATION IN PROGRESS

Explanation

The D5API Collector is terminating.

System action

None.

User response

None.

KO2I0120E D5API CONTROL TABLE VALIDITY CHECK FAILED

Explanation

The D5API Collector could not validate the acronym name in the D5API control table.

System action

D5API Collector termination continues.

User response

Contact IBM support.

K02I0121E	PC TABLE STORAGE RELEASE
	FAILED

Explanation

The D5API Collector could not release the PC table common storage structure.

System action

D5API Collector termination continues.

User response

If the problem persists, contact IBM support.

KO2I0121I D5API COLLECTOR WAITING FOR SUBTASKS TO EXIT

Explanation

A MODIFY command has been issued to stop the D5API Collector. Stop processing is waiting for all subtasks to end before terminating.

System action

The D5API Collector waits for the subtasks to end.

User response

None.

KO2I0122I RESMGR DEFERRED RESOURCE CLEANUP COMPLETE

Explanation

The D5API Collector successfully released common ECSA resources.

System action

None.

User response

None.

KO2I0122W D5API COLLECTOR FORCIBLY TERMINATING

Explanation

A MODIFY command was previously issued to stop the D5API Collector. The timer interval used to wait for all subtasks to end has been exceeded, causing termination.

System action

The D5API Collector is forcibly terminated.

User response

If the problem persists, contact IBM support.

KO2I0123I D5API REGISTRATION ENTRY SUCCESSFULLY RELEASED

Explanation

The D5API Collector instance registration entry has been successfully released.

System action

None.

User response

None.

KO2I0124I D5API COLLECTOR TERMINATION COMPLETE

Explanation

The D5API Collector has terminated.

None.

User response

None.

KO2I0128U D5API ECSA STRUCTURES GETMAIN FAILED

Explanation

The D5API Collector could not obtain ECSA virtual storage for the D5APIUSE structure.

System action

The D5API Collector task terminates with abend code 3100.

User response

Contact IBM support.

KO2I0129U D5API REGISTRATION ENTRY CREATE FAILED

Explanation

The D5API Collector could not create the instance registration table entry.

System action

The D5API Collector task abnormally terminates.

User response

Contact IBM support.

KO2I0130I D5API REGISTRATION ENTRY SUCCESSFULLY REBUILT

Explanation

The D5API Collector successfully rebuilt the registration table entry for this instance of OMEGAMON XE for DB2 PE.

System action

None.

User response

None.

K02I0131U

D5API REGISTRATION TOKEN DELETE FAILED

Explanation

The D5API Collector could not delete the system-level registration name/token pair.

System action

The D5API Collector task abnormally terminates.

User response

Contact IBM support.

KO2I0133U INTERNAL TRACE RECORDING TERMINATED DUE TO ABEND

Explanation

The D5API internal trace processing has abnormally terminated.

System action

Trace processing stops collecting internal trace data.

User response

Message KO2I0143I is issued indicating that recovery is successful. Contact IBM support if recovery is not successful.

K02I0133W

INTERNAL TRACE RECORDING PREVIOUSLY TERMINATED DUE TO ABEND. NO TRACE DATA TO DISPLAY

Explanation

A command was issued to display internal trace data, but no trace data is available to display because trace processing was previously terminated because of an abnormal end.

System action

The command is rejected.

User response

Shut down and restart OMEGAMON XE for DB2 PE. If the problem persists, contact IBM support.

KO2I0134I D5API REGISTRATION ENTRY SUCCESSFULLY CREATED

Explanation

The D5API Collector successfully created the registration table entry for this instance of OMEGAMON XE for DB2 PE.

None.

User response

None.

KO2I0136I D5API TASK-LEVEL TOKEN SUCCESSFULLY CREATED

Explanation

The D5API Collector successfully re-created the tasklevel name/token pair for Collect/Connect process functions.

System action

None.

User response

None.

KO2I0137E D5API RESMGR INITIALIZATION FAILED

Explanation

The D5API Collector could not initialize the resource manager table.

System action

The D5API Collector abnormally terminates.

User response

Contact IBM support.

KO2I0138I D5API RESMGR INITIALIZATION COMPLETE

Explanation

The D5API Collector successfully initialized the resource manager table.

System action

None.

User response

None.

KO2I0140E INVALID MODIFY COMMAND RECEIVED

Explanation

A not valid D5API Collector command has been entered.

System action

The command is rejected.

User response

Specify a valid command.

KO2I0140I D5API COLLECTOR MODIFY COMMAND COMPLETED

Explanation

A D5API Collector command has been successfully executed.

System action

The command is executed.

User response

None.

K02I0141I	D5API COLLECTOR TRACE SET TO
	<v1></v1>

Explanation

The D5API Collector has been started or modified with one of the following trace processing parameters $(\langle V1 \rangle)$:

- TRACE=NO No trace informational messages will be displayed in the OMEGAMON job log and Agent address space log.
- TRACE=YES Trace informational messages will be displayed in the OMEGAMON job log and Agent address space log.
- TRACE=YES, DATA Trace informational messages will be displayed in the OMEGAMON job log and Agent address space log, including collected DB2 table data.

System action

The D5API Collector sets the appropriate trace environment.

User response

None.

KO2I0142I D5API ATTACHED A CONNECTION TO DB2 DDDD ON BE HALF OF AGENT \$\$\$\$\$\$

The D5API common collector successfully attached a DB2 connection as requested by the XE agent.

System action

The D5API common collector monitors the DB2 connection for XE agent data collection requests.

User response

None.

KO2I0143I D5API COLLECTOR ABEND RECOVERY SUCCESSFUL. PROCESSING CONTINUES

Explanation

A D5API Collector component has been deactivated because of an abnormal termination.

System action

Processing continues without the failed component.

User response

Contact IBM support.

K02I0144I	D5API DB2 CONNECTIONS
	DISPLAY

Explanation

A D5API Collector command was issued to display DB2 Agent connections.

System action

The command is executed.

User response

None.

KO2I0144W D5API NO ACTIVE DB2 AGENT CONNECTIONS FOUND

Explanation

A D5API Collector command was issued to display DB2 Agent connections, but no active DB2 Agent connections were found.

System action

None.

User response

None.

KO2I0147U MODIFY COMMAND ABNORMALLY TERMINATED

Explanation

The requested MODIFY command has abnormally terminated.

System action

The D5API Collector resumes processing.

User response

Contact IBM support.

K02I0148I	D5API USING REGISTRATION
	TABLE %%%%%%%%%

Explanation

The D5API Collector successfully retrieved the persistent system-level name/token pair that is used to anchor the registration table address.

System action

None.

User response

None.

KO2I0149I D5API PTF BUILD IS <V1> <V2>

Explanation

This message displays the OMEGAMON XE for DB2 PE assembly date ($\langle V1 \rangle$) and time ($\langle V2 \rangle$) values.

System action

None.

User response

None.

KO2I0150E D5API UNKNOWN POST CODE RECEIVED ON BEHALF OF AGENT <V1> - DAPIPSTC=<V2> CALL=<V3>

Explanation

The D5API Collector received an unknown post code.

• <V1> is the name of the agent.

- <V2> is the D2 post code in the DAPIPSTC field. This field identifies the unknown post code received. Valid post codes are:
 - 00000001 Discover action
 - 00000002 Connect action
 - 00000003 Collect action
 - 00000005 Disconnect action
- •
- <*V3>* is the type of call being processed. This field identifies the invalid processing request. Valid processing requests are:
 - DSV Discover call
 - CON Connect call
 - COL Collect call
 - DIS Disconnect call

The Agent Connect/Collect call is not processed.

User response

Contact IBM support.

KO2I0151W D5API COLLECTOR FAILED TO LOCATE DB2 ssid ON BEHALF OF AGENT %%%%%%%%

Explanation

The OMEGAMON XE D5API common collector could not connect to the specified DB2 *ssid* as requested by Agent %%%%%%%%.

System action

The Agent Connect call is terminated.

User response

Verify that the DB2 subsystem *ssid* is started and functioning properly.

KO2I0152U D5API COLLECTOR DETECTED DB2 *ssid* IS NOT OPERATIONAL ON THIS SYSTEM

Explanation

The OMEGAMON XE D5API common collector could not connect to the indicated DB2 subsystem.

System action

The Agent Connect call is terminated.

User response

This condition occurs when the target DB2 subsystem normally or abnormally terminates while the D5API Connect call is in progress. Verify that the indicated DB2 subsystem is started and functioning properly.

KO2I0152W D5API UNABLE TO LOCATE AGENT ADDRESS SPACE

Explanation

The D5API Collector Connect/Collect task could not determine the status of the Agent address space.

System action

The D5API Collector Connect/Collect task is terminated.

User response

Determine why the Agent address space terminated, and take appropriate action.

KO2I0153I D5API COLLECTOR WAITING FOR AGENT %%%%%%%% CONNECTION REQUESTS

Explanation

An OMEGAMON XE for DB2 PE agent caused the DB2 collection driver module to be attached.

System action

Waiting for Agent connection requests.

User response

None.

KO2I0154I D5API COLLECTOR IS CONNECTING TO DB2 %%%% ON BEHALF OF AGENT %%%%%%% %.

Explanation

An OMEGAMON XE for DB2 PE agent caused the DB2 collection driver module to connect to the specified DB2 subsystem to collect data.

System action

The connection request is processed.

User response

None.

K02I0155I

I D5API COLLECTOR SUCCESSFULLY COLLECTED DATA FROM DB2 %%%% ON BEHALF OF AGENT %%%%%%%%%

Explanation

A DB2 collection request was issued by an OMEGAMON XE for DB2 PE agent, and data was successfully collected from the indicated DB2 subsystem.

System action

The requested data is collected.

User response

None.

KO2I0156I D5API COLLECTOR FOUND NO DATA TO COLLECT FROM DB2 ssid ON BEHALF OF AGENT %%%%% %%%

Explanation

The OMEGAMON XE D5API common collector found no data to collect from the specified DB2 subsystem *ssid* as requested by Agent %%%%%%%%%.

System action

The Agent is notified that no data has been returned.

User response

Verify that the DB2 subsystem *ssid* is started and functioning properly.

KO2I0157I D5API COLLECTOR DISCONNECTED FROM DB2 %%% % ON BEHALF OF AGENT %%%% %%%%

Explanation

An OMEGAMON XE for DB2 PE shutdown request was issued and the active DB2 Agent connection was terminated.

System action

The active DB2 connection is terminated.

User response

None.

K02I0158W

D5API COLLECTOR UNABLE TO LOCATE DB2 %%%% ON BEHALF OF AGENT %%%%%%%%%

Explanation

The D5API Collector could not locate the indicated DB2 subsystem.

System action

The connection request is rejected.

User response

Specify a valid DB2 SSID and check that the DB2 bind for the Agent's plan has been run.

KO2I0159W D5API COLLECTOR UNABLE TO ACCESS AGENT %%%%%%%% COMMUNICATION DATA AREA <DAPICOMM>

Explanation

The D5API Collector tried to cross-memory post the Agent for completion of a Connect, Collect, or Disconnect call, but could not access the Agent DAPICOMM communication structure.

System action

The D5API Collector unit of work associated with the request is terminated.

User response

Verify that the Agent address space is still active in the system. If the Agent address space is not active in the system, restart it.

KO2I0180U LOCAL DAPICOMM STORAGE RELEASE ERROR

Explanation

The XE Agent failed to release a local storage communication structure used to communicate with the D5API common collector.

System action

Normal disconnect processing continues.

User response

Contact IBM support.

KO2I0181W D5API IS NOT ACTIVE IN D2=%% %%%%%% ADDRESS SPACE.

CONNECT CALL FAILED FOR DB2 %%%%%

Explanation

The D5API Collector is not active in the OMEGAMON XE for DB2 PE address space.

System action

The Agent Connect call is rejected.

User response

Verify that the OMEGAMON XE for DB2 PE address space is active in the system. If not, restart it.

KO2I0182E FAILED TO LOCATE THE D2=%%% %%%%% ADDRESS SPACE

Explanation

The OMEGAMON XE for DB2 PE address space is not active in the system.

System action

The Agent Connect call is rejected.

User response

Verify that the OMEGAMON XE for DB2 PE address space is active in the system. If not, restart it.

KO2I0183W D5API IS NOT ACTIVE IN D2 %% %%%%%% ADDRESS SPACE. COLLECT CALL FAILED FOR DB2 % %%%

Explanation

The OMEGAMON XE D5API Agent collection function could not collect data from the specified D2 Server address space.

System action

The Agent Collect call is terminated.

User response

Verify that the D5API Collector component is active in the D2 Server address space by issuing the following STATUS MODIFY command: **F**

02CI, COMMCOLL, STATUS. For STATUS=INACTIVE, stop the D5API Collector and restart it. To stop the D5API Collector, issue the following MODIFY command: **F 02CI, F COMMCOLL, STOP**. To restart the D5API Collector, issue the following MODIFY command: **F 02CI, F COMMCOLL, START**. Replace **02CI** with your D2 Server started task name.

K02I0184E

LOCASCB FAILED TO LOCATE THE D2=%%%%%%%%% ADDRESS SPACE

Explanation

The OMEGAMON XE for DB2 PE address space is not active in the system.

System action

The Agent Connect call is rejected.

User response

Verify that the OMEGAMON XE for DB2 PE address space is active in the system. If not, restart it.

KO2I0185ECONTROL TABLE LOCATE ERRORD2=%%%%%%%%%

Explanation

The OMEGAMON XE for DB2 PE address space is not active in the system.

System action

The Agent Connect call is rejected.

User response

Verify that the OMEGAMON XE for DB2 PE address space is active in the system. If not, restart it.

KO2I0186E D5API PC ENVIRONMENT NOT INITIALIZED D2=%%%%%%%%%

Explanation

The OMEGAMON XE for DB2 PE address space has not yet initialized the cross-memory environment.

System action

The Agent Connect call is rejected.

User response

Verify that the OMEGAMON XE for DB2 PE address space is active in the system. If not, restart it.

KO2I0186U DB2 %%%% CONNECTION ALREADY EXISTS IN OM %%%% %%%% - CONNECT CALL REJECTED

Explanation

The D5API Connect call failed because a DB2 connection already exists.

The Connect call is rejected.

User response

Shut down and restart the Agent address space.

KO2I0187W D5API IS NOT ACTIVE IN D2 NNNNNNN ADDRESS SPACE. DISCOVER CALL FAILED

Explanation

The OMEGAMON XE D5API Agent Discover function could not discover the status of active DB2 subsystem IDs known to the D2 Server address space.

System action

The Agent Discover call is terminated.

User response

Verify that the D5API Collector component is active in the D2 Server address space by issuing the following STATUS MODIFY command: **F 02CI,F COMMCOLL,STATUS**. For STATUS=INACTIVE, stop the D5API Collector and restart it. To stop the D5API Collector, issue the following MODIFY command: **F 02CI,F COMMCOLL,STOP**. To restart the D5API Collector, issue the following MODIFY command: **F 02CI,F COMMCOLL,START**. Replace **02CI** with your D2 Server started task name.

KO2I0188E LOCASCB FAILED TO LOCATE THE D2=%%%%%%%% ADDRESS SPACE

Explanation

The OMEGAMON XE for DB2 PE address space is not active in the system.

System action

The Agent Disconnect call is rejected.

User response

Verify that the OMEGAMON XE for DB2 PE address space is active in the system. If not, restart it.

KO2I0190W CONNECT TIME LIMIT EXCEEDED. CONNECT CALL FAILED

Explanation

The OMEGAMON XE D5API Collector Agent connection function exceeded the internally specified nine minutes connect time allowance.

System action

The Agent Connect call is terminated.

User response

Check the OMEGAMON collector job log or OMEGAMON XE for DB2 PE agent RKLVLOG for possible causes.

KO2I0191W COLLECT TIME LIMIT EXCEEDED. COLLECT CALL FAILED

Explanation

The OMEGAMON XE D5API Collector Agent data collection function exceeded the internally specified 30 seconds collect time interval.

System action

The Agent Collect call is terminated

User response

Issue the **F 02CI, F COMMCOLL, STIMER=hhmmssth** MODIFY D2 Server command to change the default collect time interval. **02CI** is the D2 Server started task name and *hhmmssth* is used to specify a new collect time interval. Example: **F 02CI, F COMMCOLL, STIMER=00050000** changes the collect time interval to 50 seconds.

K02I0192W	DISCONNECT TIME LIMIT EXCEEDED. DISCONNECT CALL FAILED.
K02I0193I	AGENT %%%%%%%%% CONNECTED TO %%%%%%%%%% DB2 %%%%

Explanation

The OMEGAMON XE for DB2 PE agent successfully connected to the OMEGAMON common collector for the indicated DB2 subsystem.

System action

The agent Connect call succeeded.

User response

None.

KO2I0194I AGENT %%%%%%%%% FAILED TO CONNECT TO %%%%%%%%% -DB2 %%%%

The OMEGAMON XE for DB2 PE agent failed to connect to the OMEGAMON common collector for the indicated DB2 subsystem.

System action

The agent Connect call failed.

User response

Check the OMEGAMON collector job log or OMEGAMON XE for DB2 PE agent RKLVLOG for possible causes.

KO2I0195I AGENT %%%%%%%% DISCONNECTED FROM %%%%% %%% - DB2 %%%%

Explanation

The OMEGAMON XE for DB2 PE agent disconnected from the OMEGAMON common collector for the indicated DB2 subsystem.

System action

The agent is disconnected from the common collector.

User response

None. It might be that the OMEGAMON common collector or DB2 system was recycled.

KO2I0200U UNABLE TO LOG COLLECTED DATA. ZERO UAB ADDRESS SUPPLIED

Explanation

The D5API Agent could not locate the User Agent Block (UAB) supplied by the caller.

System action

Log data is not collected.

User response

Contact IBM support.

KO2I0201U UNABLE TO LOG COLLECTED DATA. UAB FAILED VALIDITY CHECK

Explanation

The D5API Agent could not validate the User Agent Block (UAB) supplied by the caller.

System action

Log data is not collected.

User response

Contact IBM support.

KO2I0202U UNABLE TO LOG COLLECTED DATA. UAB BUFFER OVERFLOW

Explanation

The D5API Agent could not locate a User Agent Block (UAB) buffer required to log collected data.

System action

Log data is not collected.

User response

Contact IBM support.

KO2I0203U DAPICOMM STRUCTURE CELL ELEMENT OBTAIN FAILURE

Explanation

The D5API call could not obtain a communication data structure that is required to communicate Connect calls to the common collector.

System action

The Connect call is rejected.

User response

Contact IBM support.

KO2I0203W TASK TYPE RESMGR INITIALIZATION FAILED

Explanation

The D5API Agent could not define a task type resource manager.

System action

Processing continues without the resource manager.

User response

None.

K02I0204U

LOCAL DAPICOMM STORAGE OBTAIN ERROR

The XE Agent could not obtain local storage for the communication structure that is required to perform a Connect call to the D5API common collector.

System action

The XE agent Connect call is rejected.

User response

Increase the XE agent address space region size and restart the agent started task.

KO2I0205I DISCONNECT CALL ISSUED ON BEHALF OF AGENT BY D5API EOT RESOURCE MANAGER

Explanation

The D5API Collector end-of-task resource manager detected that the Agent did not release its connection control structure during termination processing.

System action

The end-of-task resource manager releases the Agent connection structure on behalf of the terminating Agent address space.

User response

None.

KO2I0205U UNABLE TO LOCATE COMMON COLLECTOR REGISTRY ENTRY FOR OM SERVER %%%%%%%%%

Explanation

The D5API call could not locate the common collector registry for the specified OMEGAMON Collector.

System action

The Connect, Collect, or Disconnect call is terminated.

User response

Verify that the OMEGAMON Collector that the Agent is trying to communicate with is active in the system. If it is not active, start the OMEGAMON Collector.

KO2I0206U UNABLE TO VALIDITY-CHECK DAPICOMM STRUCTURE STATUS DUE TO QUEUE SCAN FAILURE

Explanation

The D5API call could not locate the communication data structure that is required to process the common collector Collect or Disconnect call.

System action

The Collect or Disconnect call is rejected.

User response

Contact IBM support.

KO2I0207U D5API CONTROL STRUCTURE FOR D2 %%%%%%%% FAILED INTEGRITY CHECKS. CONNECT CALL FAILED

Explanation

The Agent program call (PC) routine could not successfully reference processing information in the D5API Collector control structure.

System action

The Connect call is rejected.

User response

Contact IBM support.

KO2I0208U AGENT DAPICOMM STRUCTURE FAILED INTEGRITY CHECKS. CONNECT CALL FAILED

Explanation

The Agent program call (PC) routine could not successfully reference processing information in the DAPICOMM communication structure.

System action

The Connect call is rejected.

User response

Contact IBM support.

KO2I0209U AGENT COLLECT CALL FAILED. CONNECT CALL NOT PREVIOUSLY ISSUED. COLLECT CALL FAILED

Explanation

The Agent program call (PC) routine could not process the Collect call because Connect was not previously issued.

The Connect call is rejected.

User response

Contact IBM support.

KO2I0210W AGENT TERMINATING DB2 %%% % CONNECTION IN D2 %%%%% %%%

Explanation

The Agent program call (PC) routine disconnected the specified DB2 from the D5API Collector because the Agent issued a Connect call to the same DB2 subsystem twice without a Disconnect call being issued.

System action

The connection to the specified DB2 is reestablished.

User response

None.

KO2I0211W DAPICOMM STRUCTURE ACCESS FAILED FOR DB2 <ssid> RECOVERY SUCCESSFUL

Explanation

The D5API agent disconnect function tried to storage release a previously freed ECSA DAPICOMM structure.

System action

The error is ignored and the Disconnect call request is successfully processed.

User response

None.

KO2I0212I AGENT SUCCESSFULLY RELEASED DAPICOMM STRUCTURE FOR DB2 ssid

Explanation

The D5API agent disconnect function successfully storage released the ECSA DAPICOMM structure.

System action

Disconnect call processing continues.

User response

None.

KO2I0212UUNABLE TO LOCATE A
CONNECTION TO DB2=ssid IN OM
SERVER server-name - [COLLECT |
DISCONNECT] CALL FAILED

Explanation

The D5API call could not locate a connection for the specified DB2 subsystem on the target OMEGAMON Collector.

System action

The specified D5API call is terminated and error and reason codes are returned to the calling agent.

User response

Contact IBM support.

K02I0213U	UNABLE TO LOCATE SPECIFIED
	DB2=%%%% SUBSYSTEM - %%%
	%%%%% CALL FAILED

Explanation

The D5API Connect or Collect call failed because the DB2 subsystem was not found.

System action

The Connect or Collect call is rejected.

User response

Start the specified DB2 subsystem.

KO2I0214U INVALID TABLE NAME SUPPLIED BY AGENT %%%%%%%% TABLE=%%%%%%%%% DB2=%% %%

Explanation

The D5API common collector detected that the table name supplied by the XE agent is invalid.

System action

The XE agent collect call is rejected.

User response

Contact IBM support.

K02I0215U	IFI SUBTASK IS INACTIVE FOR
	AGENT < <i>V1></i> , TABLE=< <i>V2></i> ,
	DB2= <ssid></ssid>

None.

System action

None.

User response

None.

KO2I0929E UNSUPPORTED IMS VERSION <V1>

Explanation

An active thread originated from an IMS version that is not supported by the product.

• *<V1>* is the unsupported IMS version.

System action

IMS-specific information, such as transaction ID, is displayed as N/A.

User response

Request a product upgrade for support of IMS version <*V*1>.

KO2I1000W Connection to OMPE Server sssssss Failed. Subsystem db2 Return=return Reason=reason. Retrying in nn Seconds)

Explanation

The XE Agent's attempt to connect to the OMEGAMON for Db2 PE Collector failed.

- Return= indicates the return code. For more information, see "KO2I return codes" on page 318.
- Reason= indicates the reason code. For more information, see "KO2I reason codes" on page 318.

System action

The Agent will keep retrying to connect to the OMPE Server until it is started.

User response

Start the OMPE Server.

KO2I1001W Connection to OMPE Server sssssss Lost. Return=return Reason=reason CollectReturn=return2

Explanation

The XE Agent has detected that the OMPE Server is no longer running.

- Return= indicates the return code. For more information, see "KO2I return codes" on page 318.
- Reason= indicates the reason code. For more information, see <u>"KO2I reason codes" on page 318</u>.

CollectReturn

0000000

Collection completed successfully

0000004

The number of rows returned exceeded the capacity of the agent.

80000008

An abend occurred in the collection routine.

System action

None.

User response

Restart the OMPE Server.

K02I1002E	Connection to OMPE Server
	sssssss Failed. Subsystem db2
	Return= <i>return</i> Reason= <i>reason</i> . Not
	Retrying

Explanation

The XE Agent has detected that the OMPE Server is not configured for this DB2 subsystem and cannot monitor it.

- Return= indicates the return code. For more information, see "KO2I return codes" on page 318.
- Reason= indicates the reason code. For more information, see "KO2I reason codes" on page 318.

System action

The Agent does not try to reconnect to the OMPE Server until it is configured and restarted.

User response

If you want to monitor the indicated DB2 subsystem, reconfigure and restart the OMPE Server and the OMEGAMON XE Agent . Otherwise, remove this subsystem from Auto Discovery.

K02I9999I <V1>

An internal error has occurred. *<V1>* provides information necessary for debugging and troubleshooting.

KO2M - ISPF messages

K02M001 OMEGAMON XE for DB2 PE VTAM System action session ended successfully None. **Explanation User response** The task "View online DB2 activity - Classic Interface" None. was successfully ended by a user action. K02M004 Data set name is not available System action K02M005 Module *name* is not available in dsname None. Explanation **User response** EXEC FPEJINIT could not locate the indicated module None. in the indicated data set. K02M002 **OMEGAMON XE for DB2 PE VTAM** session ended. Return code rc System action K02M003 **RETURN PF key has been modified** The start process terminated. **Explanation User response** The immediate return function was successfully Ensure that the indicated library is accessible. modified by a user action.

KO2O - VTAM Display Logic messages

K0200450I	INITIALIZING COMMON	System action		
	SERVICES	U U	tinues, but the data extractor cannot formance data from GTF or SMF.	
Explanation	Explanation		extract any performance data non-err of own.	
An informationa	al message.	User response		
K0200452I	TERMINATING COMMON SERVICES	If the error cod contact IBM su	e does not indicate an I/O error, pport.	
Explanation		K0200501E	Near-Term History Data Collector - CLOSE VSAM DATA SET FAILED	
An informational message.		WITH RETURN CODE= CODE= <i>rs</i>	WITH RETURN CODE= <i>rc</i> , REASON CODE= <i>rs</i>	
K0200500E	Near-Term History Data Collector - OPEN VSAM DATA SET FAILED WITH RETURN CODE=rc. REASON			
OPEN VSAM DATA SET FAILED WITH RETURN CODE=rc, REAS CODE=rs		Explanation		
		An error occurred while a CLOSE was issued to the VSAM data set. This problem could be caused by an		
Explanation		I/O error on the VSAM data set.		
An error occurred while an OPEN request was issued to the VSAM data set. This problem could be caused by an I/O error on the VSAM data set.		System action		
		Processing continues, but the VSAM data set was not closed.		

User response

Contact IBM Software Support.

User response

If the error code does not indicate an I/O error, contact IBM support.

KO2O0502E Near-Term History Data Collector -SHOWCB/GENCB RPL FAILED WITH RETURN CODE=rc, REASON CODE=rs

Explanation

An error occurred while SHOWCB/GENCB RPL was issued against the VSAM data set. This problem could be caused by an I/O error on the VSAM data set.

System action

Processing continues, but the data extractor cannot extract any performance data from GTF or SMF.

User response

If the error code does not indicate an I/O error, contact IBM support.

KO2O0503E Near-Term History Data Collector -SHOWCB/GENCB EXLST FAILED WITH RETURN CODE=rc, REASON CODE=rs

Explanation

An error occurred while SHOWCB/GENCB EXLST was issued against the VSAM data set. This problem could be caused by an I/O error on the VSAM data set.

System action

Processing continues, but the data extractor cannot extract any performance data from GTF or SMF.

User response

If the error code does not indicate an I/O error, contact IBM support.

KO2O0504E Near-Term History Data Collector -SHOWCB/GENCB ACB FAILED WITH RETURN CODE=rc, REASON CODE=rs

Explanation

An error occurred while SHOWCB/GENCB ACB was issued against the VSAM data set. This problem could be caused by an I/O error on the VSAM data set.

System action

Processing continues, but data extractor cannot extract any performance data from GTF or SMF.

User response

If the error code does not indicate an I/O error, contact IBM support.

KO200505E Near-Term History Data Collector -VSAM PUT FAILED WITH RETURN CODE=rc, REASON CODE=rs

Explanation

An error occurred while a PUT was issued to the VSAM data set. This problem could be caused by an I/O error on the VSAM data set.

System action

Processing continues, but the data extractor cannot extract any performance data from GTF or SMF.

User response

If the error code does not indicate an I/O error, contact IBM support.

KO200507E Near-Term History Data Collector -VSAM LOGICAL I/O ERROR WITH RETURN CODE=*rc*, REASON CODE=*rs*

Explanation

A logical I/O error occurred while a PUT was issued to the VSAM data set. This problem could be caused by an I/O error on the VSAM data set.

System action

Processing continues, but the data extractor cannot extract any performance data from GTF or SMF.

User response

If the error code does not indicate an I/O error, contact IBM support.

KO2O0602W %%%% Trace data lost - too many buffers in use.

Explanation

%%%% is the name of the DB2 subsystem. DB2 produces IFCID records faster than the Near-Term History Collector can process. Currently, more than 15 buffers are used. The collection of IFCID records is suspended until 15 or less buffers are used.

Records are skipped until the Near-Term History Collector can reduce the backlog of records to be processed.

User response

You can solve the problem by doing one or more of the following actions.

Note:

Use the Configuration Tool (previously called ICAT, panel KD261P8 and KD261PB) to modify the BUFSIZE-, NEGSQL-, SCAN-, SORT-, DYNAMICSQL- and POSTPCT- parameters below.

If you do not use the Configuration Tool to record and update the parameter library, changes might be reversed the next time you are using it.

1. Increase the buffer size by setting its value to 2048. Try different values and evaluate the results.

By default, the buffer size (BUFSIZE) is 1024. This value might be too small for high volume production systems. The upper limit for the buffer size is the maximum value for a - START TRACE command. For more information, see the DB2 commands reference.

For the OMEGAMON Near-Term History collector, the recommended value for the buffer size is 2048.

2. Reduce the number of IFCIDs to be written to the OPx by using the following settings:

NEGSQL(NO)

Use this setting to not collect return codes on SQL events.

Affected IFCIDs: 58, 59, 60, 61, 62, 64, 65, 66, 233.

If Near-Term History data is not collected to sequential files, there is no reason to collect this data.

Near-Term History data is not externalized by the real time product. However, it can be externalized by batch reporting if it is collected to sequential files.

SCAN(NO)

Use this setting to not collect SCAN data.

Affected IFCIDs: 15, 16, 17, 18.

SORT(NO)

Use this setting to not collect SORT data.

Affected IFCIDs 95, 96.

DYNAMICSQL(NO)

Use this setting to not collect SQL text from dynamic SQL statements.

Affected IFCIDs 22, 63.

The collection of NEGSQL-, SCAN-, SORT-, and DYNAMICSQL-data results in a high volume of trace data that is generated by the DB2 subsystem. This increases the CPU utilization. Furthermore, it exposes the application to DSNW133I messages.

3. Reduce the POSTPCT value to read buffers more frequently. Try different values and evaluate the results.

By default, the POSTPCT value is set to POSTPCT(70). This means that the OP buffers are read when they are full up to 70%.

- 4. Ensure that the OMPE collector task is running at the same or at a higher service level than the monitored DB2 subsystems.
- 5. Restart the OMEGAMON for DB2 started task to start using the modified parameters.

KO200508E Near-Term History Data Collector -VSAM PHYSICAL I/O ERROR WITH RETURN CODE=*rc*, REASON CODE=*rs*

Explanation

A physical I/O error occurred while a PUT was issued to the VSAM data set. This problem could be caused by an I/O error on the VSAM data set.

System action

Processing continues, but the data extractor cannot extract any performance data from GTF or SMF.

User response

If the error code does not indicate an I/O error, contact IBM support.

KO200509E Near-Term History Data Collector -ERROR IN VSAM PUT SEQUENT. WITH RETURN CODE=rc, REASON CODE=rs

Explanation

An error occurred while a PUT sequential was issued to the VSAM data set. This problem could be caused by an I/O error on the VSAM data set.

System action

Processing continues, but the data extractor cannot extract any performance data from GTF or SMF.

User response

If the error code does not indicate an I/O error, contact IBM support.

KO2O0510E Near-Term History Data Collector -ERROR IN VSAM PUT DIRECT WITH RETURN CODE=rc, REASON CODE=rs

Explanation

An error occurred while a PUT direct was issued to the VSAM data set. This problem could be caused by an I/O error on the VSAM data set.

System action

Processing continues, but the data extractor cannot extract any performance data from GTF or SMF.

User response

If the error code does not indicate an I/O error, contact IBM support.

KO2O0511E Near-Term History Data Collector -END OF VOLUME DETECTED. NO MORE PERFORMANCE DATA IS COLLECTED

Explanation

An end of volume is detected, and performance data will not be extracted any more.

System action

Processing continues, but the data extractor cannot extract any performance data from GTF or SMF.

User response

Allocate another VSAM data set or reallocate the VSAM data set and try the data extractor again.

KO2O0512E Near-Term History Data Collector -VSAM POINT MACRO FAILED WITH RETURN CODE=rc, REASON CODE=rs

Explanation

An error occurred while a POINT was issued to the VSAM data set.

System action

Processing continues, but the data extractor cannot extract any performance data from GTF or SMF.

User response

If the error code does not indicate an I/O error, contact IBM support.

KO2O0513E Near-Term History Data Collector -KEY LENGTH FOR VSAM FILE IS NOT CORRECT

Explanation

The key length specified for the VSAM data set was incorrect.

System action

Processing continues, but the data extractor cannot extract any performance data from GTF or SMF.

User response

Correct the key length to 80 and allocate the VSAM data set again.

K0200514E	Near-Term History Data Collector -	
	MAXIMUM RECORD LENGTH FOR	
	VSAM FILE IS NOT CORRECT	

Explanation

The maximum record length specified for the VSAM data set was incorrect.

System action

Processing continues, but the data extractor cannot extract any performance data from GTF or SMF.

User response

Correct the maximum record length to 4096 and allocate the VSAM data set again.

KO200515E Near-Term History Data Collector -VSAM GET MACRO FAILED WITH RETURN CODE=rc, REASON CODE=rs

Explanation

An error occurred while a GET was issued to the VSAM data set. This problem could be caused by an I/O error on the VSAM data set.

System action

Processing continues, but the data extractor cannot extract any performance data from GTF or SMF.

User response

If the error code does not indicate an I/O error, contact IBM support.

KO2O0516E Near-Term History Data Collector -VSAM DATA SET IS NOT INITIALIZED. PERFORM. DATA IS NOT COLLECTED

Explanation

The specified VSAM data set was not initialized.

System action

Processing continues, but the data extractor cannot extract any performance data from GTF or SMF.

User response

Initialize the VSAM data set using the H2VSMINT utility. The JCL to initialize the VSAM data set is in *rhilev*.RKD2SAM(ACRTcccc).

KO2O0517I Near-Term History Data Collector -DATA SET *dsname* INITIALIZED

Explanation

The indicated H2 (near-term history) data set was initialized successfully.

System action

None.

User response

None.

KO200518E Near-Term History Data Collector -DATA SET *dsname* INIT FAILED

Explanation

The indicated H2 (near-term history) data set could not be initialized because of an error.

System action

None.

User response

Check for other error messages associated with this message and correct the error.

KO2O0519E Near-Term History Data Collector -VSAM DATA SET DDNAME H2VSAM IS NOT SPECIFIED

Explanation

The ddname H2VSAM is not specified, but is required for data extraction.

System action

Processing continues, but the data extractor cannot extract any performance data from GTF or SMF.

User response

Add the DD card H2VSAM, together with the VSAM data set name, to the data extractor JCL.

KO200520E Near-Term History Data Collector -VSAM ENDREQ FAILED WITH RETURN CODE=*rc*, REASON CODE=*rs*

Explanation

Internal error.

System action

Processing terminates.

User response

Contact IBM support.

KO200521E Near-Term History Data Collector -VSAM VERIFY FAILED WITH RETURN CODE=*rc*, REASON CODE=*rs*

Explanation

Internal error.

System action

Processing terminates.

User response

Contact IBM support.

KO200522E Near-Term History Data Collector -RECORD LENGTH EXCEEDED MAXIMUM RECORD LENGTH. RECORD TRUNCATED

Explanation

The length of the performance record exceeds the maximum record length defined in the VSAM data set. The record is truncated.

Processing continues.

User response

Contact IBM support.

KO2O0523E Near-Term History Data Collector -RETRIEVE RECORD FAILED. END OF DATA SET REACHED

Explanation

The length of the performance record exceeds the maximum record length defined in the VSAM data set. The record is truncated.

System action

Processing continues.

User response

Contact IBM support.

KO200550E NEAR-TERM HISTORY DATA COLLECTOR - DDNAME name IS NOT SPECIFIED IN THE LOG ARCHIVE JCL

Explanation

The indicated ddname is not specified in the model archive JCL specified by the ARCHIVEJCL parameter.

System action

Processing continues, but no JCL is generated to archive the full Near-Term History Data Collector data set.

User response

Correct the model archive JCL.

KO2O0551E Near-Term History Data Collector -OPEN FAILED FOR DATA SET WITH DDNAME *dd*

Explanation

The indicated data set in the model archive JCL specified by the ARCHIVEJCL parameter could not be opened.

System action

Processing continues, but no JCL is generated to archive the full Near-Term History Data Collector data set.

User response

Correct the model archive JCL.

KO200553E Near-Term History Data Collector -FAILED TO LOAD MODULE *c*

Explanation

The indicated module could not be loaded.

System action

Processing stops.

User response

Ensure that this module is in the OMEGAMON XE for DB2 PE load library.

KO200554E Near-Term History Data Collector -UNABLE TO CREATE JCL TO ARCHIVE H2 DATA SET

Explanation

OMEGAMON XE for DB2 PE could not create the JCL that is needed to archive the Near-Term History Data Collector data set.

System action

Processing continues.

User response

Ensure that the member specified by the ARCHIVEJCL parameter exists in the data set allocated to the RKD2PAR DD statement.

KO200555I Near-Term History Data Collector -A BATCH JOB IS SUBMITTED TO FLUSH THE CONTENTS OF THE H2 DATA SET

Explanation

This is an informational message.

System action

Processing continues.

User response

None.

KO200557W Near-Term History Data Collector -ONLY ONE H2 DATA SET IS AVAILABLE FOR FUTURE LOG SWITCHING

This is an informational message.

System action

Processing continues.

User response

None.

KO2O0558E Near-Term History Data Collector -NO H2 DATA SET IS AVAILABLE, DB2 DATA IS NOT WRITTEN TO H2 DATA SET

Explanation

No data set is available for storing near-term history data, so the collected DB2 data cannot be saved.

System action

Processing continues.

User response

Specify at least one H2 (near-term history) data set in the collection options member you are using.

KO2O0559W Near-Term History Data Collector -NO H2 DATA SET IS AVAILABLE FOR FUTURE LOG SWITCHING

Explanation

No data set is available to store near-term history data after the active data set is full.

System action

Processing continues.

User response

Be sure that the maximum of three data sets have been specified in the collection options member.

KO200560W Near-Term History Data Collector -WRONG DISPOS. FOR *dsname*

Explanation

The disposition mode for the named data set is not correct. Either MOD or NEW is specified; however, only SHR and OLD are supported.

System action

Processing continues.

User response

Change the disposition to SHR or OLD in the JCL and try again.

KO2O0561I	Near-Term History Data Collector -
	H2 DATA SET dsname STATUS n %
	FULL

Explanation

This message supplies information about the status of all VSAM data sets specified in the collection options member. It shows whether the data set is actively storing data, available to store data, or unavailable. It also shows what percentage of the data set has been used.

System action

Processing continues.

User response

None.

KO200562W Near-Term History Data Collector n H2 RECORDS WERE LOST WHILE NO H2 DATA SET WAS AVAILABLE TO STORE DB2 DATA

Explanation

*n*near-term history data records were lost because no output buffer or no H2 (near-term history) data set was available for some time to store collected data. This might also happen when the DB2 subsystem is terminating.

System action

Processing continues.

User response

Ensure that the maximum number of H2 (near-term history) data sets (3) is specified in the collection options member, so it will be unlikely to lose data in the future.

KO200563W NO H2 DATA SET INFORMATION IS PROVIDED BECAUSE VSAM WRITE OPTION IS NOT USED

Explanation

You have attempted to display the status of your VSAM data sets, but the Near-Term History Data Collector is not writing to VSAM because the WRITEOPTION keyword is not set to VSAM.

Processing continues.

User response

None.

KO200564W H2 DATA SET IS NOT SWITCHED BECAUSE VSAM WRITE OPTION IS NOT USED

Explanation

You have attempted to manually switch VSAM data sets, but the Near-Term History Data Collector is not writing to VSAM because the WRITEOPTION keyword is not set to VSAM.

System action

Processing continues.

User response

None.

KO200565W NO SUBSTITUTION IS DONE IN ARCHIVE DATA SET. PLEASE CHECK ARCHIVE JCL

Explanation

An error exists in variable usage for @DB2, @DATE, or @TIME in the model archive JCL.

System action

Processing continues, but the archive job is not submitted.

User response

Check variable usage in the model archive JCL and correct any errors.

KO200566E ARCHIVE DATA SET NAME IS LONGER THAN 44 BYTES AFTER SUBSTITUTION. ARCHIVE JOB IS NOT SUBMITTED

Explanation

The variable @DB2, @DATE, or @TIME in the model archive JCL is improperly used.

System action

Processing continues, but the archive job is not submitted.

User response

Check and correct the use of the variables in the model archive JCL.

KO2O0567I THERE ARE NO RECORDS IN H2 DATA SET AND SO IT IS NOT BEING ARCHIVED

Explanation

The Near-Term History Data Collector received a SWITCH command and detected that the current log does not have any Accounting, Audit, or Statistics records.

System action

Switches to the next log, but does not submit the archive JCL.

Note: This message is displayed when the SWITCH command processing determines that no Statistics, Accounting or Audit records are in the current log data set. As a result, the archive JCL is not submitted.

User response

If you wish to archive any other records, for example, DKNZPARM records, submit the archive JCL manually.

Note: This message may be displayed if two SWITCH commands are given in rapid succession. This may create a situation in which there are no records to archive, depending on the level of DB2 activity.

KO200568W ARCHIVEJCL OPTION IS NOT SPECIFIED, SO NO ARCHIVE JOB IS SUBMITTED

Explanation

No archival JCL member name was specified at the time a SWITCH command was executed.

System action

Switches Near-Term History Data Collector log data sets and continues processing.

User response

Check that the archive JCL member of the *rhilev*. RKD2SAM data set was not deleted. The member supplied by IBM is ARCV*cccc*, where *cccc* is the identifier for the DB2 system being monitored.

Note: You can manually submit the archive JCL to correct the situation.

K0200590E

Near-Term History Data Collector -INVALID COLLECTION OPTION MEMBER c IS SPECIFIED

Explanation

The collection options member name specified in the Near-Term History Data Collector startup member or the vary option of the MODIFY command is not valid.

System action

If a not valid collection options member is specified in the Near-Term History Data Collector startup member, the Near-Term History Data Collector terminated. If a not valid collection options member was specified by means of the MODIFY command, no collection option is changed.

User response

Check the collection options member name and reissue the command with a valid member name.

KO2O0591E Near-Term History Data Collector -VSAM DATA SET IS NOT INITIALIZED. DB2 DATA IS NOT COLLECTED

Explanation

See member DFNLOG1 or DFNLOG2 in the RKD2SAM data set for information on how to initialize a VSAM data set before it can be used by the Near-Term History Data Collector.

System action

Processing continues with the next VSAM data set specified in the collection options member, if any.

User response

Initialize the VSAM data set.

KO200592E DATA SET name IS ALLOCATED TO ANOTHER JOB

Explanation

This message is related to the Near-Term History Data Collector. The named data set is already allocated to another job. However, a different data set name is required for each DB2 on each LPAR.

System action

Processing terminates.

User response

Check the Configuration Tool (formerly ICAT) configuration to ensure that different data set names are used.

KO200593E DYNAMIC ALLOC FAILED - R15=n, S99ERROR=n, S99INFO=n, S99ERSN=n, DSN=dsname

Explanation

Unable to dynamically allocate one of the data sets specified in the options member.

System action

Processing continues.

User response

Check the return code and reason code provided in the message and resolve the problem. See the MVS system programming library Application Development Guide, section 19-19, for return codes and reason codes.

K0200594E	DATA SET <i>name</i> CANNOT BE FOUND
KO2O0595W	NO AUTHORIZATION TO ACCESS DB2 SYSUTIL DATA SET AND NO STOPPED UTILITY INFORMATION COLLECTED

Explanation

Unable to collect any stopped utility information because of missing authorization to access the DB2 SYSUTIL data set.

System action

Processing continues.

User response

If you are using an external security package, such as RACF or CA-ACF2, give O2CI Read access to the SYSUTIL data set, then try again. The SYSUTIL data set name is

ccccccc.DSNDBC.DSNDB01.SYSUTIL.I0001.A001, where cccccccc is the DB2 catalog name.

KO200600E ARGUMENT FOR TRAC COMMAND NOT VALID. TERMINATING

Explanation

Invalid argument found when trying to process the TRAC command.

The command is not processed.

User response

Check and correct the arguments. Resubmit the command.

KO200601E TRAC COMMAND ID NUMBER MUST BE LESS THAN 256. COMMAND TERMINATING

Explanation

OMEGAMON XE for DB2 PE found an ID number greater than 256 when it tried to process the TRAC command.

System action

The command is not processed.

User response

Supply an ID number less than 256. Resubmit the command.

KO200700E EXCEPTION PROCESSING NOT INITIALIZED. COMMAND TERMINATING

Explanation

OMEGAMON XE for DB2 PE exception processing is not initialized. OMEGAMON XE for DB2 PE cannot perform exception monitoring.

System action

Processing continues, ignoring exception analysis.

User response

Contact IBM support.

KO200701E EXCEPTION PROCESSING FAILED TO INITIALIZE. RC=rc. EXCEPTION PROCESSING INACTIVE

Explanation

OMEGAMON XE for DB2 PE exception processing ended during initialization with the indicated error code OMEGAMON XE for DB2 PE cannot monitor exceptions.

System action

Processing continues without monitoring exceptions.

User response

Contact IBM support.

KO200702E EXCEPTION PROCESSING FAILED TO LOCATE FIRST XECB. EXCEPTION PROCESSING NOT ACTIVE

Explanation

OMEGAMON XE for DB2 PE could not locate the first exception control block during initialization. OMEGAMON XE for DB2 PE cannot monitor exceptions.

System action

Processing continues without monitoring exceptions.

User response

Contact IBM support.

K0200703EEXCEPTION PROCESSING FAILEDTO PROCESS EXCEPTION cccc

Explanation

OMEGAMON XE for DB2 PE cannot process the indicated exception. This error is probably caused by a storage overlay.

System action

Processing continues, but the indicated exception is ignored.

User response

Contact IBM support.

KO200704E EXCEPTION PROCESSING FAILED TO PROCESS EXCEPTION cccc. TABLE NOT EXPANDABLE

Explanation

OMEGAMON XE for DB2 PE cannot process the indicated exception because the exception table is not expandable.

System action

Processing continues, but the indicated exception is ignored.

User response

Check the installation region constraints for storage above the 16M line. If necessary, increase the amount

of storage available above the line. If the problem persists, contact IBM support.

KO200705E EXCEPTION PROCESSING FAILED TO INITIALIZE. RC = rc. EXCEPTION PROCESSING NOT ACTIVE

Explanation

The OMEGAMON XE for DB2 PE exception processing routine could not initialize and ended with the indicated return code.

System action

Processing continues without monitoring exceptions.

User response

Verify that OMEGAMON XE for DB2 PE is not being constrained by installation parameters that restrict the use of storage above the 16M line. If the problem persists, contact IBM support.

KO200706E EXCEPTION PROCESSING FAILED TO OBTAIN ID INFORMATION. DATA OMITTED

Explanation

OMEGAMON XE for DB2 PE exception processing could not obtain identification information about the specified exception.

System action

Processing continues. OMEGAMON XE for DB2 PE omits the data it could not obtain from the display.

User response

If this message is displayed after message KO200717, it is a normal occurrence. If it does not, the problem is probably caused by a storage overlay. Contact IBM support.

KO200707E EXCEPTION PROCESSING FAILED TO OBTAIN ID. ZOOMING ERRATIC

Explanation

OMEGAMON XE for DB2 PE exception processing could not obtain identification information about the specified exception. OMEGAMON XE for DB2 PE might not have enough information to go to the expected panel when you press F11 (Zoom).

System action

Processing continues.

User response

Press F11 (Zoom) again. If the problem persists, contact IBM support.

KO200708E EXCEPTION PROCESSING FAILED TO LOCATE XGRP TABLE. EXCEPTION PROCESSING NOT ACTIVE

Explanation

OMEGAMON XE for DB2 PE exception processing could not locate the exception group table. OMEGAMON XE for DB2 PE exception processing is not active.

System action

Processing continues without monitoring exceptions.

User response

Contact IBM support.

KO200709E EXCEPTION PROCESSING FAILED TO FORMAT XGRP TABLE. EXCEPTION PROCESSING NOT ACTIVE

Explanation

OMEGAMON XE for DB2 PE exception processing could not format the exception group table.

System action

Processing continues without monitoring exceptions.

User response

Contact IBM support.

KO200710E EXCEPTION PROCESSING FAILED TO OBTAIN cccccc CELL.

Explanation

OMEGAMON XE for DB2 PE exception processing could not obtain the *cccccc* cell.

System action

OMEGAMON XE for DB2 PE exception processing continues, but might not produce the expected results.

User response

Verify that OMEGAMON XE for DB2 PE is not being constrained by installation parameters that restrict the use of storage above the 16M line. If the problem persists, contact IBM support.

KO200711E EXCEPTION PROCESSING FAILED TO LOCATE EXCEPTION TABLE ENTRY. EXCEPTION cccc

Explanation

OMEGAMON XE for DB2 PE exception processing could not locate the table entry for the indicated exception. This error is probably caused by a storage overlay.

System action

Processing continues, but OMEGAMON XE for DB2 PE does not display data for this exception.

User response

Contact IBM support.

KO200713E EXCEPTION PROCESSING FAILED TO FIND MESSAGE FOR EXCEPTION cccc

Explanation

OMEGAMON XE for DB2 PE exception processing could not locate the message for the indicated exception. This error is probably caused by a storage overlay.

System action

Processing continues without displaying data for this exception.

User response

Contact IBM support.

KO200714E EXCEPTION PROCESSING FAILED TO FORMAT EXCEPTION MESSAGE cccc

Explanation

OMEGAMON XE for DB2 PE exception processing could not format the message for the specified exception. This error is probably caused by a storage overlay.

System action

Processing continues without displaying data for this exception.

User response

Contact IBM support.

KO200715E EXCEPTION PROCESSING FAILED TO OBTAIN OUTPUT CELL. UPDATE OMITTED

Explanation

A request for additional virtual storage was denied.

System action

Processing continues, but exception information and highlighting are incomplete.

User response

Verify that OMEGAMON XE for DB2 PE is not being constrained by installation parameters that restrict the use of storage above the 16M line. If the problem persists, contact IBM support.

KO200716E EXCEPTION PROCESSING FAILED TO FIND CICS JOB NAME. ID OMITTED

Explanation

OMEGAMON XE for DB2 PE could not determine the CICS job name associated with an exception. This error is probably caused by a storage overlay.

System action

Processing continues, but exception information and highlighting are incomplete.

User response

Contact IBM support.

KO200717E EXCEPTION PROCESSING THREAD ID NOT AVAILABLE. THREAD TERMINATED

Explanation

A thread related to an exception that exceeded its threshold value has terminated.

System action

Processing continues without displaying these exceptions.

User response

This is a normal occurrence if the thread has just terminated. If the problem persists, contact IBM support.

KO200718E EXCEPTION PROCESSING FAILED WITH UNEXPECTED PROGRAM CHECK IN routine

Explanation

The OMEGAMON XE for DB2 PE exception processing routine unexpectedly encountered a program check in the indicated routine.

System action

Processing continues, but OMEGAMON XE for DB2 PE exceptions might not produce the expected results.

User response

Take a note of this message, including the *routine*, and contact IBM support.

```
KO200719E EXCEPTION PROCESSING FAILED
WITH UNEXPECTED PROGRAM
CHECK IN TRIP PROCESSING
```

Explanation

The OMEGAMON XE for DB2 PE exception processing routine unexpectedly encountered a program check in a routine when an exception exceeded its threshold value.

System action

Processing continues, but OMEGAMON XE for DB2 PE exceptions might not produce the expected results.

User response

Verify that OMEGAMON XE for DB2 PE is not being constrained by installation parameters that restrict the use of storage above the 16M line. If the problem persists, contact IBM support.

KO200720E EXCEPTION PROCESSING FAILED TO LOCATE cccc EXCEPTION TABLE ENTRY

Explanation

OMEGAMON XE for DB2 PE exception processing could not locate the table entry for the indicated exception. This is probably caused by a storage overlay.

System action

Processing continues, but OMEGAMON XE for DB2 PE does not display data for this exception.

User response

Restart OMEGAMON XE for DB2 PE. Contact IBM support.

KO200740E EXCEPTION PROCESSING FAILED TO OBTAIN STORAGE FOR MESSAGE EXCEPTION TABLE

Explanation

The OMEGAMON XE for DB2 PE exception processing routine could not obtain enough storage for its exception message table.

System action

Processing continues, but OMEGAMON XE for DB2 PE cannot monitor any exceptions.

User response

Verify that OMEGAMON XE for DB2 PE is not being constrained by installation parameters that restrict the use of storage above the 16M line. If the problem persists, contact IBM support.

KO200741E EXCEPTION PROCESSING FAILED TO OBTAIN MSGE EXCEPTION CONTROL BLOCKS

Explanation

The OMEGAMON XE for DB2 PE exception processing routine could not obtain the control blocks it needs to process the MSGE exception.

System action

Processing continues, but OMEGAMON XE for DB2 PE cannot monitor the MSGE exception.

User response

Verify that OMEGAMON XE for DB2 PE is not being constrained by installation parameters that restrict the use of storage above the 16M line. If the problem persists, contact IBM support.

KO200742E ERROR ENCOUNTERED IN USER PROFILE FACILITY. MSGE EXCEPTION NOT AVAILABLE

OMEGAMON XE for DB2 PE encountered an error during profile processing that prohibits the MSGE exception from operating properly.

System action

OMEGAMON XE for DB2 PE continues processing, but cannot monitor the MSGE exception.

User response

Contact IBM support.

KO200743E ERROR ENCOUNTERED IN USER PROFILE FACILITY. POPT OPTION WILL NOT BE USED

Explanation

User profile processing failed.

System action

Processing terminates.

User response

Contact IBM support.

KO200750E ABEND IN NEW CYCLE SUBROUTINE cccccccc

Explanation

OMEGAMON XE for DB2 PE terminated in the indicated new cycle subroutine.

System action

Processing continues, but the data OMEGAMON XE for DB2 PE displays might not be correct.

User response

Contact IBM support.

KO200751E ABEND IN NEW CYCLE DRIVER. REPORTED DATA MIGHT BE ERRATIC

Explanation

OMEGAMON XE for DB2 PE terminated in the driver that controls new cycles.

System action

Processing continues, but the data OMEGAMON XE for DB2 PE displays might not be correct.

User response

Contact IBM support.

KO200752I MONITORED DB2 IS NO LONGER ACTIVE. DISPLAYED DATA IS FROM LAST CYCLE

Explanation

The DB2 that OMEGAMON XE for DB2 PE was monitoring is no longer active.

System action

OMEGAMON XE for DB2 PE displays the data it collected during the previous OMEGAMON XE for DB2 PE cycle. Processing continues.

User response

Determine why the DB2 that OMEGAMON XE for DB2 PE was monitoring is no longer active, and then restart DB2.

KO200753E ABEND IN THREAD CPU COLLECTION ROUTINE

Explanation

OMEGAMON XE for DB2 PE terminated in the routine that collects data about the CPU used by a thread.

System action

Processing terminates.

User response

Contact IBM support.

KO200754W THREAD CPU COLLECTION HAS BEEN DISABLED

Explanation

OMEGAMON XE for DB2 PE has disabled the routine that collects data about the CPU used by a thread.

System action

Processing terminates.

User response

Contact IBM support.

K0200755E	ABEND IN CPU COLLECTION
	ROUTINE

OMEGAMON XE for DB2 PE terminated in the routine that collects data about the CPU usage.

System action

Processing terminates.

User response

Contact IBM support.

KO200756W CPU COLLECTION HAS BEEN DISABLED

Explanation

OMEGAMON XE for DB2 PE has disabled the routine that collects data about the CPU usage.

System action

Processing terminates.

User response

Contact IBM support.

KO200757E TRACE STATUS COLLECTION HAS TERMINATED

Explanation

OMEGAMON XE for DB2 PE terminated in the routine that collects data about the status of the global trace.

System action

Processing terminates.

User response

Contact IBM support.

KO200758W TRACE STATUS COLLECTION HAS BEEN DISABLED

Explanation

OMEGAMON XE for DB2 PE has disabled the routine that collects data about the status of the global trace.

System action

Processing terminates.

User response

Contact IBM support.

KO200800E INVALID SSCVT FOUND WITH SSCTID NOT EQUAL TO SSCT. TERMINATING

Explanation

The JES SSCVT chain contains a not valid SSCVT, one without an SSCTID equal to SSCT.

System action

OMEGAMON XE for DB2 PE stops its search of the SSCVT chain and terminates processing.

User response

Identify and correct the invalid SSCVT. (Your MVS systems programmer can help you trace the SSCVT chain to correct the invalid SSCVT.)

KO200900E OMEGAMON XE for DB2 PE INCOMPATIBLE WITH THIS OPERATING SYSTEM. TERMINATING

Explanation

OMEGAMON XE for DB2 PE operates only in an MVS/XA or MVS/ESA environment.

System action

Processing terminates.

User response

Do not start OMEGAMON XE for DB2 PE on a non-MVS/XA or non-MVS/ESA operating system. Also, ensure that your operating system and your load library are compatible (both XA or both ESA).

KO200901E OMEGAMON XE for DB2 PE MUST RUN FROM AN APF-AUTHORIZED LIBRARY. TERMINATING

Explanation

OMEGAMON XE for DB2 PE must run from an APFauthorized library.

System action

Processing terminates.

User response

Move the OMEGAMON XE for DB2 PE load modules to an APF-authorized library and restart the OMEGAMON XE for DB2 PE Common Interface.

K0200902U

CANNOT LOCATE LOAD MODULE module. TERMINATING

Explanation

OMEGAMON XE for DB2 PE initialization processing could not locate the indicated load module. This message is usually caused by a failure to fully unload the OMEGAMON XE for DB2 PE product tape, or by a failure to migrate all modules to the runtime library.

System action

Processing terminates.

User response

Verify that the indicated load module is in the proper library and restart OMEGAMON XE for DB2 PE.

KO2O0903U LOAD MODULE module IS AT THE WRONG RELEASE LEVEL. TERMINATING

Explanation

The indicated OMEGAMON XE for DB2 PE load module is not at the correct release level. This message is usually caused by a failure to fully unload the OMEGAMON XE for DB2 PE product tape, or by a failure to migrate all modules to the runtime library.

System action

Processing terminates.

User response

Place a version of the load module that is at the correct release level in the proper library and restart OMEGAMON XE for DB2 PE.

KO200904E OMEGAMON XE for DB2 PE REQUIRES A DB2= DB2ID AT LOGON. TERMINATING

Explanation

OMEGAMON XE for DB2 PE did not find a DB2 subsystem services address space matching the ID of the specified DB2 subsystem to be monitored when the session was started.

System action

Processing terminates.

User response

Use the DB2= parameter when you log on to indicate the ID of the DB2 subsystem to be monitored.

Alternatively, specify DB2= on the START OMVTAM statement to supply a default DB2 ID.

KO200905E SPECIFIED DB2 ID IS GREATER THAN 8 CHARACTERS. SESSION TERMINATING

Explanation

The DB2 ID specified for the DB2= parameter is longer than 8 characters. The ID for the DB2 subsystem to be monitored cannot be longer than 8 characters.

System action

Processing terminates.

User response

Supply a valid DB2 ID.

KO200906E COULD NOT LOCATE SPECIFIED DB2 cccccccc. TERMINATING

Explanation

OMEGAMON XE for DB2 PE could not locate a DB2 subsystem with a system services address space named cccccccc.

System action

Processing terminates.

User response

Supply a valid DB2 ID to monitor.

KO200907W OMEGAMON XE FOR DB2 PE TERMINATING BECAUSE DB2 NOT YET INITIALIZED OR TERMINATING

Explanation

OMEGAMON XE for DB2 PE tried to check the release level of the DB2 subsystem to be monitored and did not find the normal set of DB2 control blocks during initialization. This problem can occur when DB2 is initializing or terminating.

System action

Processing terminates.

User response

Check to see whether the DB2 to be monitored is still active. If so, restart OMEGAMON XE for DB2 PE.

KO200908W OMEGAMON XE for DB2 PE DOES NOT SUPPORT DB2 RELEASE vrm. TERMINATING

Explanation

OMEGAMON XE for DB2 PE does not support the release level of the DB2 to be monitored.

System action

Processing terminates.

User response

None.

KO2O0910W DB2 HAS TERMINATED. THE FOLLOWING DISPLAY DATA WAS COLLECTED ON dd/mm/yy AT hh:mm:ss

Explanation

The DB2 subsystem that OMEGAMON XE for DB2 PE was monitoring has terminated. The data that appears on this display was collected at the specified date and time.

System action

OMEGAMON XE for DB2 PE continues processing.

User response

None.

KO200911E FAILED TO LOCATE IRLM JOB cccccccc. TERMINATING

Explanation

OMEGAMON XE for DB2 PE could not locate the Internal Resource Lock Manager (IRLM) associated with the DB2 to be monitored at initialization time.

System action

Processing terminates.

User response

Start or restart the IRLM used by DB2.

KO200912W DB2 HAS TERMINATED. NO DISPLAY DATA HAS BEEN COLLECTED DURING THIS SESSION

Explanation

The DB2 subsystem that OMEGAMON XE for DB2 PE was monitoring has terminated. OMEGAMON XE for DB2 PE cannot collect data about this DB2.

System action

OMEGAMON XE for DB2 PE continues processing, but cannot display data about this DB2.

User response

Restart the DB2 subsystem or direct OMEGAMON XE for DB2 PE to monitor a different DB2.

KO200913E OMEGAMON XE for DB2 PE SUPPORTED BY COMMON INTERFACE VERSION 230 AND ABOVE ONLY. VERSION IS vrm

Explanation

OMEGAMON XE for DB2 PE only operates with a Common Interface at version 230 or later.

System action

OMEGAMON XE for DB2 PE terminates processing.

User response

Verify that OMEGAMON XE for DB2 PE is using an appropriate version of the common interface. If the problem persists, contact IBM support.

KO200914E FAILED TO LOCATE IRLM JOB. TERMINATING

Explanation

The Internal Resource Lock Manager (IRLM) address space is not active.

System action

OMEGAMON XE for DB2 PE terminates.

User response

Verify that the IRLM address space is active and restart OMEGAMON XE for DB2 PE.

KO200920E FAILED TO LOCATE DB2 CONTROL BLOCK cccc FOR xxxx. TERMINATING

Explanation

OMEGAMON XE for DB2 PE could not locate the indicated main DB2 cccc control block during initialization.

Processing terminates.

User response

Verify that the specified DB2 *xxxx* is active, and restart OMEGAMON XE for DB2 PE.

KO200921E FAILED TO LOCATE IRLM CONTROL BLOCK ccccc FOR xxxx. TERMINATING

Explanation

OMEGAMON XE for DB2 PE could not locate the indicated main Internal Resource Lock Manager (IRLM) *cccc* control block during initialization.

System action

Processing terminates.

User response

Verify that the IRLM associated with DB2 *xxxx* is active, and restart OMEGAMON XE for DB2 PE.

KO200922E DB2 DBAS ADDRESS SPACE NOT YET ACTIVE FOR xxxx. TERMINATING

Explanation

OMEGAMON XE for DB2 PE could not locate the database address space (DBAS) for DB2 *xxxx* during OMEGAMON XE for DB2 PE initialization.

System action

Processing terminates.

User response

Verify that the DBAS address space initialized successfully. If not, restart DB2 and then restart OMEGAMON XE for DB2 PE.

KO200923E SUBSYSTEM CODE HAS STOPPED. CONTACT IBM SOFTWARE SUPPORT

Explanation

A portion of OMEGAMON XE for DB2 PE code stopped.

System action

OMEGAMON XE for DB2 PE processing terminates.

User response

Contact IBM support.

KO200924E OMEGAMON XE FOR DB2 PE INITIALIZATION FAILED BECAUSE DB2 xxxx IS TERMINATING

Explanation

DB2 *xxxx* terminated during OMEGAMON XE for DB2 PE initialization.

System action

Processing terminates.

User response

Determine why DB2 terminated. Restart DB2 and then restart OMEGAMON XE for DB2 PE.

KO200925E OMEGAMON XE FOR DB2 PE INITIALIZATION TERMINATED BECAUSE DB2 xxxx IS NOT USABE

Explanation

DB2 *xxxx* not usable during OMEGAMON XE for DB2 PE initialization.

System action

Processing terminates.

User response

Determine why DB2 not usable and then restart OMEGAMON XE for DB2 PE.

KO200926E OMEGAMON XE for DB2 PE B37 SNAP FAILURE OCCURRED. SNAP DEBUGGING FACILITY DISABLED (ABENDXIT)

Explanation

The data set in use by the O2CI O2SNAP ddname is full. The O2SNAP data set is used for diagnostic purposes.

System action

OMEGAMON XE for DB2 PE stops producing diagnostics.

User response

Terminate the O2CI, then delete and reallocate the O2SNAP data set.

K0200927U

UNRECOVERABLEOMEGAMON XE for DB2 PE SNAP FAILURE. TERMINATING

Explanation

A SNAP dump is taken, but failed to complete.

System action

Processing terminates.

User response

Contact IBM support.

KO200928E UNSUPPORTED COMBINATION OF DB2 AND IRLM RELEASES. USING DEFAULT IRLM Rvrm

Explanation

A compatibility problem between DB2 and the Internal Resource Lock Manager (IRLM) was detected.

System action

Processing terminates.

User response

Call IBM support.

KO2O0930E INVALID VALUE FOR OPTION= PARAMETER. TERMINATING %% %%%

Explanation

A not valid parameter was found, usually being configured by the Configuration Tool (formerly ICAT).

System action

Processing terminates.

User response

Rebuild the runtime environment by using the Configuration Tool (formerly ICAT).

KO200930W - ** WARNING ** - EP ADDR TO RTN routine IS UNRESOLVED!

Explanation

An entry point address to the indicated routine could not be resolved. This happens if a program component in OMEGAMON XE for DB2 PE tries to call another entry point that does not exist.

System action

Processing terminates.

User response

Contact IBM support.

KO200951U OMEGAMON XE for DB2 PE MUST RUN FROM AN APF-AUTHORIZED LIBRARY. TERMINATING

Explanation

OMEGAMON XE for DB2 PE must run from an APFauthorized library.

System action

Processing terminates.

User response

Move the OMEGAMON XE for DB2 PE load modules to an APF-authorized library and restart the OMEGAMON XE for DB2 PE Common Interface.

KO200952E GETMEM > LIMIT: X1 T1 R1 W1 C1 R14=X2

Explanation

An internal memory request was denied. If allowed, the address space will run short on storage.

- X1 is the requested amount.
- T1 is the request type.
- *R1* is the requesting routine name.
- W1 is the requested work area.
- *C1* is the calling routine.
- X2 is the requesting return address.

System action

The memory request is denied.

User response

Contact IBM support.

KO2O1000W DB2 ACCOUNTING CLASS ONE TRACE STATUS IS INACTIVE, ALL FIELDS CONTAINING N/A ARE UNAVAILABLE

Explanation

OMEGAMON XE for DB2 PE cannot provide data for some fields when Accounting trace class 1 is not

active. OMEGAMON XE for DB2 PE indicates these fields by displaying the characters N/A as their output.

System action

OMEGAMON XE for DB2 PE processing continues.

User response

To display accurate data in these fields, start Accounting trace class 1.

KO2O1001E TABLE OVERFLOW. NOT ALL THREADS CAN BE DISPLAYED. INCREASE LROWS LOGON PARAMETER

Explanation

The number of threads that can be displayed is limited by the LROWS parameter.

System action

Processing terminates.

User response

Use the Configuration Tool (formerly ICAT) to increase the LROWS parameter.

KO201100E AN APPLICATION TRACE REQUEST IS ALREADY ACTIVE. TRACE REQUEST CANNOT BE PROCESSED

Explanation

The Application Trace Facility (ATF) received a request to start a trace, but is already tracing an application. The ATF can only trace one application for each OMEGAMON XE for DB2 PE session.

System action

The ATF ignores the request.

User response

Wait for the current trace to end, or stop it manually, then resubmit the request.

KO2O1101I APPLICATION TRACE REQUEST HAS BEEN STARTED. TRACE INITIALIZATION IS IN PROGRESS

Explanation

The Application Trace Facility (ATF) received a request to trace an application and is preparing to start the trace.

System action

The ATF initializes its trace data collector.

User response

None.

```
KO2O1103E APPLICATION TRACE START
REQUEST HAS FAILED.
COLLECTOR ATTACH HAS FAILED
```

Explanation

OMEGAMON XE for DB2 PE could not start the application trace request because it could not attach its collector to capture the trace data.

System action

The Application Trace Facility (ATF) terminates the trace request.

User response

Call IBM support.

KO2O1104E APPLICATION TRACE START REQUEST HAS FAILED. MODULE NAME DSNALI WAS NOT FOUND

Explanation

OMEGAMON XE for DB2 PE could not start the application trace request because it could not locate the DSNALI module.

System action

The Application Trace Facility (ATF) terminates the trace request.

User response

Verify that the DSNALI module is available to the common interface. If the DB2 load modules do not reside in MVS LPALIB or a LINKLIST data set, ensure that the installation data set is concatenated to the STEPLIB ddname in the O2CI JCL and that the installation data set is APF-authorized.

```
KO2O1105E APPLICATION TRACE START
REQUEST HAS FAILED. MODULE
NAME DSNWLI2 WAS NOT FOUND
```

Explanation

OMEGAMON XE for DB2 PE could not start the application trace request because it could not locate the DSNWLI2 module.

The Application Trace Facility (ATF) terminates the trace request.

User response

Verify that the DSNWLI2 module is available to the common interface. If the DB2 load modules do not reside in MVS LPALIB or a LINKLIST data set, ensure that the installation data set is concatenated to the STEPLIB ddname in the O2CI JCL and that the installation data set is APF-authorized.

KO2O1106E APPLICATION TRACE START REQUEST HAS FAILED. MODULE NAME O2ATccc WAS NOT FOUND

Explanation

OMEGAMON XE for DB2 PE could not start the application trace request because it could not locate the O2ATccc module (where ccc is the DB2 version being monitored).

System action

The Application Trace Facility (ATF) terminates the trace request.

User response

Verify that the O2ATccc module is in the proper library; then restart OMEGAMON XE for DB2 PE and resubmit the request.

KO2O1107E APPLICATION TRACE REQUEST KEYWORD=value CONTAINS AN INVALID VALUE. CORRECT AND PRESS ENTER

Explanation

The indicated value of the specified keyword is incorrect.

System action

OMEGAMON XE for DB2 PE does not start the application trace request.

User response

Correct the value of the specified keyword. Resubmit the request.

KO2O1108E ATF START date or time GREATER THAN END. CORRECT AND PRESS ENTER

Explanation

The indicated start date or start time is greater than the end date or end time.

System action

OMEGAMON XE for DB2 PE does not start the application trace request.

User response

Correct the date or time value. Resubmit the request.

KO2O1109E APPLICATION TRACE REQUEST KEYWORD=value IS MISSING OR INVALID. CORRECT AND PRESS ENTER

Explanation

The indicated keyword is missing or contains a not valid value.

System action

OMEGAMON XE for DB2 PE does not start the application trace request.

User response

Correct or supply the value for the keyword. Resubmit the request.

KO201110W APPLICATION TRACE REQUEST ATTACH KEYWORDS MAY ONLY BE SPECIFIED FOR A SINGLE DB2 CONNECTION TYPE

Explanation

The Application Trace Facility (ATF) received a trace request that contained qualifiers for more than one connection type. A value was provided for more than one of these options:

TSOUSER= Job Name	TSO UserID JOBNAME=
CICSTRAN=	CICS Trans ID CICSCONN=
CICS Conn. ID PSBNAME=	IMS PSB Name IMSID=
IMS Region ID	

System action

OMEGAMON for Db2 Performance Expert does not start the trace.

User response

Review the application trace request. Clarify the request to contain qualifiers only for the connection type of the plan you want to trace.

KO2O1111I ATF DATA IS FROM AN UNSUPPORTED DB2 VERSION <V1>.

Explanation

The Application Trace Facility (ATF) received a trace request to display trace data that is captured in a VSAM data set, however, the data was collected from a DB2 version that is no longer supported by OMEGAMON for Db2 PE version 5.2.0.

System action

The Application Trace Facility (ATF) ignores the request.

User response

You can do one of the following actions:

- Use a version of OMEGAMON for Db2 PE that supports the DB2 version that was used to collect the trace data.
- Reinitialize the VSAM data set and collect new ATF trace data by using OMEGAMON for Db2 PE version 5.2.0.

KO2O1112I APPLICATION TRACE INFORMATION UNAVAILABLE. AN APPLICATION TRACE HAS NOT BEEN REQUESTED

Explanation

The Application Trace Facility (ATF) received a request to display trace data, but no application trace was started.

System action

The Application Trace Facility (ATF) ignores the request.

User response

Start an application trace, then navigate to the Display Trace Data panels.

KO2O1113I APPLICATION TRACE INFORMATION UNAVAILABLE. NO DATA MATCHING TRACE CRITERIA HAS BEEN COLLECTED

Explanation

The Application Trace Facility (ATF) received a request to display trace data, but it could not find any data that matched the trace request criteria.

System action

OMEGAMON XE for DB2 PE displays this message. There is no data to display.

User response

Verify whether the trace request criteria were specified accurately.

KO201114E APPLICATION TRACE PROGRAM SUMMARY DISPLAY IS NOT POSSIBLE. ZOOM FROM UNIT OF WORK SUMMARY

Explanation

The Application Trace Facility (ATF) was not able to produce the Program Summary panel.

System action

The request is ignored.

User response

Navigate to the Program Summary panel from the Unit of Work panel.

KO201115E APPLICATION TRACE PROGRAM DETAIL DISPLAY IS NOT POSSIBLE. ZOOM FROM TRACE PROGRAM SUMMARY

Explanation

The Application Trace Facility (ATF) was not able to produce the Program Detail panel.

System action

The request is ignored.

User response

Navigate to the Program Detail panel from the Thread Unit of Work panel.

K0201116I	APPLICATION TRACE PROGRAM
	DETAIL HAS NOT LOCATED
	SUFFICIENT TRACE DATA TO
	PRODUCE A DISPLAY

Explanation

The Application Trace Facility (ATF) received a request to display trace data, but it could not find enough information to produce the requested display.

System action

OMEGAMON XE for DB2 PE displays this message. There is no data to display.

User response

Wait for OMEGAMON XE for DB2 PE to collect more trace data.

KO2O1117E APPLICATION TRACE SCROLL CONTROL ARGUMENT IS NONNUMERIC

Explanation

A nonnumeric argument was specified with either the +nnnn, -nnnn, or Snnnn ATF control keyword. +nnnn scrolls forward nnnn records, -nnnn scrolls backward nnnn records, and Snnnn selects the specified record.

System action

The request is ignored.

User response

Specify a numeric value for *nnnnn* and press Enter to continue.

KO2O1118E APPLICATION TRACE CONTROL KEYWORD ARGUMENT IS INVALID. LENGTH EXCEEDS SIX CHARACTERS

Explanation

A scroll request (+*nnnn* scroll forward, –*nnnn* scroll backward, S*nnnn* select the specified record) was made on the Detail panel, but the argument is too long.

System action

The request is ignored.

User response

Correct the length of the argument and press Enter to continue.

K0201119E	APPLICATION TRACE CONTROL
	KEYWORD ARGUMENT IS NOT
	VALID

Explanation

The Application Trace Facility (ATF) received a not valid argument for the control keyword.

System action

The request is ignored.

User response

Supply a valid argument for the keyword and press Enter to continue.

KO201120E APPLICATION TRACE CONTROL KEYWORD NOT LOCATED

Explanation

The Detail panel does not contain a control keyword.

System action

OMEGAMON XE for DB2 PE displays this message and chooses the current SQL statement as the control keyword on the Detail panel.

User response

Press Enter to continue.

KO2O1121I APPLICATION TRACE INFORMATION UNAVAILABLE. NO SQL CALLS LOCATED

Explanation

The Application Trace Facility (ATF) received a request to display SQL Detail data, but it could not find any data that matched the trace request criteria.

System action

OMEGAMON XE for DB2 PE displays this message. There is no data to display.

User response

Wait for OMEGAMON XE for DB2 PE to collect more trace data, or evaluate the trace criteria specified for the current trace.

KO2O1122I APPLICATION TRACE INFORMATION UNAVAILABLE. SQL CALL REQUESTED NOT LOCATED

Explanation

The Application Trace Facility (ATF) Detail panel received a plus, minus, or select request to display

trace data for a selected SQL statement, but the SQL statement was out of range.

System action

OMEGAMON XE for DB2 PE displays this message.

User response

Correct the control keyword argument and press Enter to continue.

KO2O1123I APPLICATION TRACE SQL DETAIL REQUEST MUST BE SELECTED FROM PROGRAM SUMMARY DISPLAY

Explanation

The Application Trace Facility (ATF) could not produce the requested panel.

System action

OMEGAMON XE for DB2 PE ignores the request.

User response

Navigate to the SQL Detail panel by selecting it from the Program Summary panel.

KO2O1124I APPLICATION TRACE HAS TERMINATED. TRACE HAS BEEN TERMINATED DUE TO - STOP TRACE BEING ISSUED

Explanation

The Application Trace Facility (ATF) trace collector has terminated because DB2 received a DB2 STOP TRACE command that terminated the DB2 trace that the ATF uses to collect data.

System action

The Application Trace Facility (ATF) does not collect data.

User response

Determine why the STOP TRACE command was issued. Restart the trace and then issue an ATF trace request.

KO2O1125E APPLICATION TRACE START REQUEST HAS FAILED. PLAN NAME *plan* NOT FOUND OR NOT AUTHORIZED

Explanation

The plan name required by the Application Trace Facility (ATF) was not found or is not authorized for use by the Common Interface.

System action

DB2 stops attempting to create a thread and terminates the Application Trace Facility (ATF) trace collection.

User response

Determine if the customization tasks have been completed for the DB2 subsystem being monitored. Bind the indicated plan name and authorize it for use through the OMEGAMON XE for DB2 PE Common Interface.

```
KO2O1126E APPLICATION TRACE START
REQUEST HAS FAILED. START
TRACE IS NOT AUTHORIZED
```

Explanation

The Application Trace Facility (ATF) trace collector was not able to execute a **START TRACE** request to the DB2 subsystem being monitored; therefore, it could not start.

System action

DB2 **START TRACE** attempt fails and the ATF terminates.

User response

Authorize the Common Interface to issue DB2 trace requests.

KO201127E APPLICATION TRACE START REQUEST HAS FAILED. PLAN NAME *plan* IS NOT AUTHORIZED FOR USE

Explanation

The indicated OMEGAMON XE for DB2 PE plan name is not authorized for use by the Common Interface. (This was determined during the request to start an Application Trace Facility (ATF) trace.)

System action

The DB2 connection fails and the ATF terminates.

User response

Authorize the Common Interface to use the specified plan name.

KO2O1128E APPLICATION TRACE START REQUEST HAS FAILED. DB2 CONNECT IS NOT AUTHORIZED

Explanation

The Application Trace Facility (ATF) attempted to connect to DB2 as a result of a **START TRACE** request. The connection was rejected by DB2 because the Common Interface was not authorized to connect.

System action

The **START TRACE** request is rejected by DB2, and the ATF trace collection is terminated.

User response

If external security is being used to control the ability to connect to DB2, then authorize the Common Interface to allow it to connect to the DB2 subsystem being monitored. If external security is not being used, contact IBM support.

KO2O1129E APPLICATION TRACE HAS BEEN TERMINATED. TRACE DATA COLLECTION WORK AREA IS FULL

Explanation

The Application Trace Facility (ATF) stopped its current trace because the trace data collection work area is full.

System action

The ATF trace collector stops.

User response

Attempt to reduce the amount of trace data that is collected by qualifying the trace criteria supplied in the **START TRACE** request. If the amount of trace data collected is insufficient, contact IBM support.

KO2O1130E APPLICATION TRACE START REQUEST HAS FAILED. DB2 CONNECT REJECTED. MAX CONNECTIONS REACHED

Explanation

The Application Trace Facility (ATF) could not start the requested trace because it could not connect to DB2. DB2 has reached the maximum number of connections allowed at this time.

System action

The **START TRACE** request is rejected.

User response

Increase the value of the CTHREAD parameter in the DSNZPARM module, if necessary. Wait for the background collection to stop and reissue the trace request.

KO2O1131E APPLICATION TRACE START REQUEST HAS FAILED. TRACE MONITOR2 NOT AUTHORIZED

Explanation

The DB2 subsystem being monitored has not authorized the Common Interface to issue DB2 trace requests. (This was determined during the request to start an Application Trace Facility (ATF) trace.)

System action

DB2 rejects any stop trace requests, and the ATF trace collection terminates.

User response

Grant trace authority to the Common Interface.

KO2O1132E APPLICATION TRACE START REQUEST HAS FAILED. ALL TRACE OPX DESTINATIONS ARE IN USE

Explanation

The Application Trace Facility (ATF) start trace request determined that all OPX destinations are in use.

System action

The start trace request is rejected by DB2, and the ATF trace collection is terminated.

User response

Call IBM support.

KO2O1133E APPLICATION TRACE DATA HAS BEEN LOST. COLLECTOR UNABLE TO PROCESS VOLUME OF DATA COLLECTED

Explanation

The Application Trace Facility (ATF) determined that it cannot process the volume of trace data being generated by DB2. As a result, some data has been lost.

System action

The trace collector remains active.

User response

Attempt to further qualify the trace criteria to limit the amount of trace data collected. Specify a plan name and authid in the trace request. If the problem persists, contact IBM support.

KO2O1134E APPLICATION TRACE UNIT OF WORK DISPLAY IS NOT POSSIBLE. ZOOM FROM TRACE THREAD SUMMARY

Explanation

The Application Trace Facility (ATF) could not produce the Unit of Work panel.

System action

The request is ignored.

User response

Navigate to the Unit of Work panel from the Thread Summary panel.

KO2O1135E APPLICATION TRACE UOW SUMMARY HAS NOT LOCATED SUFFICIENT TRACE DATA TO PRODUCE A DISPLAY

Explanation

The Application Trace Facility (ATF) could not produce the Unit of Work panel.

System action

The request is ignored.

User response

Navigate to the Unit of Work panel from the Thread Summary panel.

KO2O1136E APPLICATION TRACE PROG SUMMARY HAS NOT LOCATED SUFFICIENT TRACE DATA TO PRODUCE A DISPLAY

Explanation

The Application Trace Facility (ATF) could not produce the Unit of Work panel.

System action

The request is ignored.

User response

Navigate to the Unit of Work panel from the Thread Summary panel.

KO2O1137E APPLICATION TRACE SQL INDEX HAS LOCATED MORE ENTRIES THAN CAN BE DISPLAYED

Explanation

The Application Trace Facility (ATF) could not produce the SQL Index panel.

System action

The request is ignored.

User response

Try again when more data is collected.

K0201138E	ATF AUTHORIZATION IDENTIFIER
	IN USE = authid

Explanation

This message follows other ATF authorization failure messages and shows the AUTHID for which access was denied.

System action

None.

User response

Grant authorization to the indicated AUTHID, then try again.

KO2O1139E OVERLAPPING OR DUPLICATE DATA HAS RESULTED IN INSUFFICIENT TRACE DATA

Explanation

The Application Trace Facility (ATF) could not return the required trace information because of overlapping or duplicate data.

Overlapping data can occur if the DB2 time stamp for performance trace records has overlapped for the same thread.

System action

The request is ignored.

User response

If you are able to determine that duplicate data is the source of the problem, then invoke the Application

Trace Facility (ATF) again. If you cannot determine the source of the problem, contact IBM support.

KO2O1140E APPLICATION TRACE CAPTURE REQUEST FAILED. UNABLE TO LOAD O2ATCccc, O2ATCAP1, O2ATCAP2

Explanation

The Application Trace Facility (ATF) could not load all of the mentioned modules.

System action

Application trace capture to VSAM data set is denied.

User response

Ensure that the load library used to start up OMEGAMON XE for DB2 PE contains the mentioned modules. Correct the problem and invoke the Application Trace Facility (ATF) again.

KO2O1141E APPLICATION TRACE DSNAME INCOMPLETE. SINGLE QUALIFIER NOT ALLOWED. REENTER THE TRACE REQUEST

Explanation

The Application Trace Facility (ATF) trace data set name must have two or more qualifiers.

System action

The ATF terminates the trace request.

User response

Respecify the trace request.

KO201142E APPLICATION TRACE value LIMIT REQUESTED IS NOT VALID. REENTER THE TRACE REQUEST

Explanation

The indicated keyword value is not valid.

System action

The Application Trace Facility (ATF) terminates the trace request.

User response

Re-specify the trace request with a valid value for the keyword.

KO201143E APPLICATION TRACE REQUEST FAILED FOR AN UNDETERMINED REASON

Explanation

The attempt to start the Application Trace Facility (ATF) trace has failed for a reason not checked by the ATF. The DB2 return code and reason code from the **START TRACE** command are displayed below this message.

System action

The ATF terminates the trace request.

User response

Locate the reason code in *DB2 Messages and Codes* to determine why the ATF trace request was not successful. Correct the problem and reenter the trace request.

K0201144E	APPLICATION TRACE START
	REQUEST HAS FAILED. UNABLE
	TO ALLOCATE SPECIFIED DATA
	SET

Explanation

The Application Trace Facility (ATF) could not allocate the specified VSAM data set for use.

System action

The ATF is terminated.

User response

Specify the name of a VSAM linear data set and invoke the ATF again.

KO2O1145E APPLICATION TRACE START REQUEST HAS FAILED. THE VSAM DATA SET CANNOT BE OPENED. CHECK LOG

Explanation

The Application Trace Facility (ATF) detected an error when opening the VSAM data set for use.

System action

The ATF is terminated.

User response

Check the system log for the specific reason. Correct the problem, and invoke the ATF again.

KO201146E ALLOCATION FAILED, DSN: dsname REASON CODE: rs

Explanation

The dynamic allocation of the named data set failed. The supervisor call instruction (SVC) 99 returned with the named reason code.

System action

Processing terminates.

User response

See MVS Messages and Codes for more information.

KO2O1147E ATF CAPTURE ERROR: request ON type RETURN= rc REASON= rs INFO=info

Explanation

The Application Trace Facility (ATF) detected an error with the VSAM data set while using the capture server API. The API request and type information are returned along with the failing return code, reason code, and information code.

System action

Application trace capture to VSAM data set is discontinued.

User response

Examine the associated MVS messages and other capture server messages prefixed by KO2R. Correct the problem, and invoke the ATF again.

KO2O1148E ATF DATA SET SPECIFIED COULD NOT BE FOUND OR IS NOT A VSAM DATA SET

Explanation

The specified Application Trace Facility (ATF) data set does not exist or is not a VSAM data set.

System action

OMEGAMON XE for DB2 PE does not start the ATF trace request.

User response

Correct the data set name. Resubmit the request.

KO2O1149I ATF DATA SET SPECIFIED HAS BEEN MIGRATED. PRESS ENTER TO PROCEED

Explanation

The specified Application Trace Facility (ATF) data set has been migrated.

System action

None.

User response

Press Enter to use the data set, specify a different data set name, or press PF3 to cancel the request.

KO2O1150W APPLICATION TRACE REQUEST PLANNAME=ALL DISABLED VIA INSTALLATION EXIT

Explanation

This warning was programmed on purpose. When OMEGAMON XE for DB2 PE was installed, it was configured that PLANNAME = ALL is not allowed for the Application Trace Facility (ATF).

System action

Processing continues.

User response

If required, ask your administrator to allow this parameter.

KO2O1151E ATF SMF=Y and GTF=Y ARE MUTUALLY EXCLUSIVE. CORRECT AND PRESS ENTER TO PROCEED

Explanation

Only SMF=Y or GTF=Y can be specified.

System action

OMEGAMON XE for DB2 PE does not start the Application Trace Facility (ATF) trace request.

User response

Change one or both of these parameters to N. Resubmit the request.

KO2O1152 NUMBER OF TRACE RECORDS LOST DUE TO VSAM TASK: n

Explanation

The Application Trace Facility (ATF) lost *n* trace records produced by DB2 because of high volume.

None.

User response

Use selection criteria that restrict the volume of records to be captured by the ATF.

KO2O1152E THE APPLICATION TRACE START FAILED. THE VSAM DATASET IS FULL.

Explanation

The application trace cannot be started because the VSAM dataset is full and the option MODE=APPEND is used.

System action

None.

User response

Use a different VSAM dataset or use the option MODE=REUSE to overwrite existing data in the dataset.

KO2O1153 NUMBER OF UOW RECORDS LOST DUE TO VSAM TASK: n

Explanation

The Application Trace Facility (ATF) lost *n*Unit of Work (UOW) records because of high volume UOWs in DB2.

System action

None.

User response

Use selection criteria that restrict the volume of records to be captured by the ATF.

KO2O1160E APPLICATION TRACE REPORT REQUEST FAILED. UNABLE TO LOAD 02AR210, 02AR220, 02ATRPT

Explanation

The Application Trace Facility (ATF) could not load all of the mentioned modules.

System action

Application trace reporting is denied.

User response

Ensure that the load library used to start up OMEGAMON XE for DB2 PE contains the mentioned modules. Correct the problem and invoke the ATF again.

KO201161E MULTIPLE ENTRIES NOT ALLOWED FOR field1 AND field2.

Explanation

You can enter multiple values for the Trace Specification Fields PLANNAME, PACKNAME, COLLID, PKGLOC and AUTHID. However, DB2 TRACE only supports the specification of multiple values for one of the fields.

System action

Application Trace Facility will not continue trace specification until the field(s) have been corrected.

User response

Either enter a value in the filter field, or change the exclude field to N.

KO201161I xxxx STARTING APPLICATION TRACE

Explanation

An application trace is being started for DB2 subsystem *xxxx*.

System action

The application trace is being initialized.

User response

None.

```
KO2O1162I xxxx START TRACE yyyy
```

Explanation

A **START TRACE** command *yyyy* is issued to DB2 subsystem *xxxx*.

System action

The application trace is being initialized.

User response

None.

KO2O1163E NO VALUE SPECIFIED FOR FIELD field1, field2 = YES IS INVALID

Explanation

The exclude option field can only be requested if the corresponding value field has one or more values entered.

System action

ATF will not continue trace specification until the field(s) have been corrected.

User response

Either enter a value in the filter field, or change the exclude option field to N.

KO2O1163I XXXX STOPPING APPLICATION TRACE

Explanation

An application trace on DB2 subsystem *xxxx* has run for the specified duration or has been stopped manually.

System action

The application trace is being stopped.

User response

None.

KO2O1164E XPLN=Y NOT ALLOWED WHEN PLAN=ALL SPECIFIED

Explanation

To exclude plans, you must enter a specific plan name. *ALL* plans cannot be excluded.

System action

ATF will not continue trace specification until the field(s) have been corrected.

User response

Either enter specific plan names instead of *ALL* or set *XPLN* to N.

KO2O1164I xxxx STOP TRACE yyyy

Explanation

A STOP TRACE command *yyyy* is issued to DB2 subsystem *xxxx*.

System action

The application trace is being stopped.

User response

None.

KO2O1165E ROUTINE FILTERING NOT ALLOWED WHEN XXXXXXXX SPECIFIED

Explanation

When *ROUTINE1* or *ROUTINE2* is specified, some ATF filter options are not supported. In the message, where *XXXXXXXX* is given in the example above, the actual text may be *PACKNAME*, *COLLID*, or *PKGLOC*.

System action

ATF will not continue trace specification until the field(s) have been corrected.

User response

Either remove *ROUTINE* from trace specification or remove other filter value.

KO2O1165W APPLICATION TRACE DBID/OBID BUFFER FULL

Explanation

The Application Trace Facility (ATF) buffer, used to hold DBID/OBID information, is full. Some DBID/OBID will not be translated.

System action

Processing continues.

User response

Contact IBM support.

K0201167E THE VTAM TRACE CANNOT BE PROCESSED. REASON: <V1> OR <V2>

Explanation

TIME OVERLAP OCCURRED

If a deferred trace in ATF is scheduled to write to a particular dataset at a particular time, and you specify another deferred trace to write to this particular dataset at this particular time, this trace cannot be executed because the VSAM dataset is not available.

<V2> MODE=APPEND REQUIRED

If there are one or more deferred traces that write to a particular dataset, and you specify another deferred trace to write to this particular dataset by using the option MODE=REUSE, this trace cannot be started because it would overwrite data from the other traces.

System action

None.

User response

- If <V1> is issued, specify a different dataset or modify the start time or the duration of the trace so that the scheduled time does not overlap with other requests to this dataset.
- If <V2> is issued, specify a different dataset or use the option MODE=APPEND.

None.

K0201169I	THE START DATE IS NOT
	SPECIFIED. THE CURRENT DATE
	IS USED.

Explanation

If the start time is specified without specifying the start date, the current date is used as the start date of the deferred ATF trace.

System action

None.

User response

None.

KO201170E ROUTINEX REQUIRES BOTH SCHEMA AND NAME TO BE SPECIFIED

Explanation

When *ROUTINE1* or *ROUTINE2* is specified, both the schema and name fields must be filled in.

System action

Trace specification cannot be completed.

User response

If routine filtering is requested, provide values for both fields.

KO201171E TRACING ROUTINES REQUIRES SQLDATA=Y TO BE SPECIFIED

Explanation

Routine filtering requires SQLDATA=Y to be specified.

System action

Trace specification cannot be completed.

User response

If routine filtering is requested, specify SQLDATA=Y.

KO201174E ROUTINE FILTERING REQUIRES DSN SPECIFICATION

Explanation

Routine filtering requires VSAM data set output.

System action

Trace specification cannot be completed.

User response

If routine filtering is requested, specify an OUTPUT data set name.

KO2O1200E UNABLE TO ISSUE DB2 COMMAND. DB2 NOT ACTIVE

Explanation

OMEGAMON XE for DB2 PE could not issue the command requested because the DB2 to which the command was issued is not active.

System action

Processing continues.

User response

Issue the command to an active DB2 subsystem, or wait for this DB2 to become active.

KO2O12O1E UNABLE TO ISSUE DB2 COMMAND. GETMAIN FAILED

Explanation

OMEGAMON XE for DB2 PE could not issue the command requested because its getmain request failed.

System action

Processing continues.

User response

Verify that OMEGAMON XE for DB2 PE is not being constrained by installation parameters that restrict the use of storage above the 16M line. If the problem persists, contact IBM support.

KO201221I OMEGAMON XE FOR DB2 PE MESSAGE SUBSYSTEM IS SUCCESSFULLY INITIALIZED

Explanation

OMEGAMON XE for DB2 PE successfully initialized its message subsystem.

System action

Processing continues.

User response

None.

K0201222E

OMEGAMON XE for DB2 PE MESSAGE SUBSYSTEM INITIALIZATION FAILED

Explanation

OMEGAMON XE for DB2 PE could not initialize its message subsystem successfully.

System action

OMEGAMON XE for DB2 PE processing terminates.

User response

Contact IBM support.

KO201223E AN ERROR WAS FOUND OBTAINING DB2/IRLM MESSAGES

Explanation

OMEGAMON XE for DB2 PE encountered an error while collecting DB2/IRLM messages.

System action

OMEGAMON XE for DB2 PE processing continues, but OMEGAMON XE for DB2 PE cannot display any DB2/ IRLM messages. OMEGAMON XE for DB2 PE writes a SNAP dump to the O2SNAP data set and terminates the command.

User response

Verify that OMEGAMON XE for DB2 PE is not being constrained by installation parameters that restrict the use of storage above the 16M line. If the problem persists, contact IBM support.

KO2O1224E O2 MESSAGE SUBSYSTEM IS NOT ACTIVE. PLEASE TRY RECYCLING THE O2CI STARTED TASK

Explanation

The OMEGAMON XE for DB2 PE message subsystem is not active. OMEGAMON XE for DB2 PE cannot display DB2/IRLM messages.

System action

OMEGAMON XE for DB2 PE processing continues, but OMEGAMON XE for DB2 PE cannot display any DB2/ IRLM messages. OMEGAMON XE for DB2 PE writes a SNAP dump to the O2SNAP data set and terminates the command.

User response

Verify that OMEGAMON XE for DB2 PE is not being constrained by installation parameters that restrict the use of storage above the 16M line. Contact IBM support.

```
KO201230E CONTROL BLOCK VALIDATION
ERROR
```

Explanation

OMEGAMON XE for DB2 PE could not validate a control block.

System action

Command execution terminates. OMEGAMON XE for DB2 PE writes a SNAP dump to the O2SNAP data set.

User response

Obtain the SNAP dump and contact IBM support.

KO201250E THE KEYWORD SPECIFIED IS NOT RECOGNIZED

Explanation

OMEGAMON XE for DB2 PE did not recognize the keyword you supplied.

System action

OMEGAMON XE for DB2 PE ignores the command.

User response

Correct the keyword and press Enter.

KO2O1251W NON-UNIQUE THREAD FOUND BASED ON SPECIFIED INFORMATION

Explanation

OMEGAMON XE for DB2 PE could not find a unique thread based on the plan name, connection ID,

correlation ID, and authorization ID supplied. The characters in the parentheses at the end of the message are an internal code.

System action

OMEGAMON XE for DB2 PE processing continues, but OMEGAMON XE for DB2 PE does not display thread information.

User response

Select the All Threads Connected to DB2 panel (by typing A. on the top line of the panel). From this panel, move the cursor to a thread for which detailed information is needed.

K0201252W THREAD NOT FOUND

Explanation

OMEGAMON XE for DB2 PE could not find the requested thread. The requested thread has probably terminated.

System action

OMEGAMON XE for DB2 PE continues processing.

User response

Specify another thread.

KO201253E UNABLE TO LOCATE IRLM CONTROL BLOCK block

Explanation

OMEGAMON XE for DB2 PE could not locate the indicated Internal Resource Lock Manager (IRLM) control block.

System action

OMEGAMON XE for DB2 PE continues processing, but cannot display all locking information for the specified thread.

User response

Specify a different thread. If the problem persists, contact IBM support.

KO201254W THREAD INDOUBT. THREAD DOES NOT OWN LOCKS OR CLAIMS

Explanation

The Locks/Claims Owned By a Thread panel could not find any locks or claims owned by the thread that is indoubt. Indoubt threads do not own locks or claims.

System action

The display is terminated.

User response

None.

KO201255W THREAD INDOUBT. THREAD DOES NOT WAIT FOR LOCKS OR DRAINS

Explanation

The Locks/Claims Causing a Thread to Wait panel could not find any locks or drain waits for the thread that is indoubt. Indoubt threads do not acquire locks and do not drain claims.

System action

The display is terminated.

User response

None.

Explanation

OMEGAMON XE for DB2 PE could not find the requested thread. The requested thread is indoubt.

System action

Processing continues.

User response

None.

K0201260E	INVALID KEYWORD ON COMMAND
	LINE (%%%%%)

Explanation

Related to exception processing.

KO2O1261E KEYWORD OPERATOR IS INVALID (%%%%%)

Explanation

Related to exception processing.

Explanation

Related to exception processing.

K0201263E

INVALID DATE OR TIME ENTERED (%%%%%)

Explanation

Related to exception processing.

K0201264E	INVALID RELATIVE TIME
	ENTERED (%%%%%)

Explanation

Related to exception processing.

K0201265E	TIME RANGE EXCEEDS THE
	MAXIMUM VALUE OF %%%%
	HOURS

Explanation

Related to exception processing.

K0201266E	RELATIVE TIME INVALID WHEN
	ABSOLUTE DATE/TIME IS ALSO
	SPECIFIED

Explanation

Related to exception processing.

KO2O1267E REPORT INTERVAL MUST BE A MULTIPLE OF %%% MINUTES THAT IS EVENLY DIVISIBLE INTO 60

Explanation

Related to exception processing.

K0201269E	DUPLICATE VALUE (%%%%%)
	REMOVED

Explanation

Related to exception processing.

KO201270E EXCEPTION NAME MUST BE ENTERED ON COMMAND LINE

Explanation

Related to exception processing.

K0201271E	EXCEPTION (%%%%) NOT
	CURRENTLY DEFINED TO
	EXCEPTION ANALYSIS

Explanation

Related to exception processing.

K0201272E	INVALID EXCEPTION HEADER
	(\$XECBH) FOUND

Explanation

Related to exception processing.

K0201273E	INVALID FUNCTION SPECIFIED
	(%%%%%)

Explanation

Related to exception processing.

K0201274E	KEYWORD SPECIFIED IS INVALID
	(%%%%%)

Explanation

Related to exception processing.

K0201275E	KEYWORD VALUE LENGTH IS
	INVALID (%%%%%)

Explanation

Related to exception processing.

K0201276E	KEYWORD VALUE IS INVALID (%
	%%%%)

Explanation

Related to exception processing.

K0201277I	NO EXCEPTION FILTERS EXIST
	FOR %%%%. USING DEFAULT
	FUNCTION=ADD

Explanation

Related to exception processing.

KO2O1278E RULE(%%%%%%. IS INVALID. INPUT HAS BEEN IGNORED

Explanation

Related to exception processing.

KO201279E INVALID RULE NUMBER FOR ADD. INPUT HAS BEEN IGNORED

Explanation

Related to exception processing.

K0201280E	ERROR IN THE OMEGAMON XE for
	DB2 PE USER PROFILE FACILITY
	\$PSVC (ADD). RETURN CODE= <i>rc</i>
K0201281E	ERROR IN THE OMEGAMON XE for
	DB2 PE USER PROFILE FACILITY
	\$STTE. RETURN CODE= <i>rc</i>
K0201282E	ERROR DURING DELETION OF
	EXCEPTION RULE

K0201283E	ERROR IN THE OMEGAMON XE for
NUZUIZOJE	DB2 PE USER PROFILE FACILITY \$PSVC (DELETE). RETURN CODE=rc
K0201284I	ALL EXCEPTION RULES DELETED. DEFAULTING TO ADD
K0201285E	THE EXCEPTION ENTERED (%%% %) IS NOT A THREAD EXCEPTION
K0201286E	ERROR IN THE OMEGAMON XE for DB2 PE USER PROFILE FACILITY \$PSVC (FETCH). RETURN CODE=rc
K0201287E	THRESHOLD VALUE INVALID FOR EXCEPTION %%%%
K0201288E	RULE(%%%%%. INVALID. CONNTYPE NOT = CICS
K0201289E	RULE(%%%%%. INVALID. CONNTYPE NOT = IMS
K0201290E	RULE(%%%%%. INVALID. THRESHOLD OR EXCLUDE MUST BE SPECIFIED, NOT BOTH
K0201291E	INVALID RULE NUMBER SPECIFIED. DEFAULTING TO RULE=01
K0201292E	INVALID RULE NUMBER SPECIFIED. ADDING TO END OF CURRENTLY DEFINED RULES
K0201293E	INVALID RULE NUMBER SPECIFIED. DEFAULTING TO DISPLAY ALL
K0201294E	UNABLE TO USE THREAD EXCEPTION PROFILE %%%%%% %%. PROFILE IS OUTDATED, PLEASE DELETE AND REDEFINE.

Explanation

Exception processing routine found outdated user profile %%%%%%%%.

System action

Exception rules are skipped and processing continues.

User response

Delete and redefine %%%%%%%%% user profile..

KO2O1300E INVALID MODIFY REQUEST TO Near-Term History Data Collector RECEIVED. REQUEST IGNORED

Explanation

The VARY OPTION command specified is not valid.

System action

Processing continues with the previous collection options.

User response

Check the VARY OPTION command, correct the mistake and reissue the VARY command.

KO2O1301E Near-Term History Data Collector COULD NOT LOCATE MODULE module. TERMINATING

Explanation

The indicated module is required, but missing in the load library.

System action

Processing terminates.

User response

Add the module to the load library and restart the Near-Term History Data Collector.

KO2O1302E Near-Term History Data Collector LOAD MODULE *module* IS AT THE WRONG RELEASE LEVEL. TERMINATING

Explanation

The indicated module is at the wrong release level.

System action

Processing terminates.

User response

Move the module with the correct release level to the load library and restart the Near-Term History Data Collector.

KO2O1303E NEAR-TERM HISTORY DATA COLLECTOR SUPPORTED BY VERSION 250 AND ABOVE ONLY. ACTUAL VERSION IS *n*

Explanation

The OMNIMON version is not compatible with the Near-Term History Data Collector.

Processing terminates.

User response

Use the OMNIMON version delivered with OMEGAMON XE for DB2 PE and restart the Near-Term History Data Collector.

KO2O1304I Near-Term History Data Collector OPTION PARAMETERS PROCESSED SUCCESSFULLY FROM MEMBER member

Explanation

This is an informational message.

System action

Processing continues.

User response

None.

KO2O1305E NEAR-TERM HISTORY DATA COLLECTOR NOT LICENSED FOR THIS SYSTEM. TERMINATING

Explanation

OMEGAMON XE for DB2 PE operates in an MVS/ESA environment, but you have an MVS/XA version of the OMEGAMON XE for DB2 PEnear-term history component.

System action

Processing terminates.

User response

Use an MVS/ESA version of the OMEGAMON XE for DB2 PEnear-term history component and restart the Near-Term History Data Collector.

KO2O1306E Near-Term History Data Collector REQUIRES APF LIBRARY. TERMINATING

Explanation

OMEGAMON XE for DB2 PE must run from an APFauthorized library.

System action

Processing terminates.

User response

Move the OMEGAMON XE for DB2 PE load modules to an APF-authorized library and restart the Near-Term History Data Collector.

KO2O1307I Near-Term History Data Collector IS TERMINATING

Explanation

This is an informational message.

System action

Processing terminates.

User response

None.

KO201308I Near-Term History Data Collector ACTIVELY MONITORING DB2cccc

Explanation

This is an informational message.

System action

Processing continues.

User response

None.

KO2O1309I Near-Term History Data Collector SERVER cccccccc IS ACTIVE

Explanation

This is an informational message.

System action

Processing continues.

User response

None.

KO2O1310I Near-Term History Data Collector SERVER cccccccc HAS TERMINATED

Explanation

This is an informational message.

Processing terminates if a STOP H2 command was issued, unless an error is recoverable.

User response

If the Near-Term History Data Collector is terminating as a result of a STOP H2 command, no action is necessary. Otherwise, look for previous messages to determine the reason for termination, and action that is required.

KO2O1311I Near-Term History Data Collector SERVER cccccccc REATTACHED AFTER TERMINATION

Explanation

This is an informational message.

System action

Processing continues.

User response

None.

KO2O1312E ANOTHER Near-Term History Data Collector ALREADY ACTIVE FOR DB2 subsystem

Explanation

Another Near-Term History Data Collector is already monitoring this DB2 subsystem. There is only one active Near-Term History Data Collector for each DB2.

System action

Processing terminates during Near-Term History Data Collector startup. Processing continues if a new collection options member is used.

User response

None.

KO2O1313W Near-Term History Data Collector TEMPORARILY SUSPENDED DATA COLLECTION BECAUSE OF NO AVAIL. STORAGE

Explanation

This is an informational message.

System action

Processing continues.

User response

None.

KO2O1314I Near-Term History Data Collector RESUMED DATA COLLECTION. STORAGE AVAILABLE

Explanation

This is an informational message.

System action

Processing continues.

User response

None.

KO2O1315W NEAR-TERM HISTORY DATA COLLECTOR - INVALID OUTPUT RECEIVED xxx

Explanation

Invalid output was received.

• *xxx* is a short text string describing the reason for the invalid input.

System action

Processing continues.

User response

Contact IBM support.

KO2O1316I Near-Term History Data Collector HAS TERMINATED

Explanation

This is an informational message.

System action

Processing terminates.

User response

None.

KO2O1317E Near-Term History Data Collector SERVER ccccccc HAS EXCEEDED THE MAX. NBR OF ABENDS AND TERMINATED

Explanation

The OMEGAMON Collector failed more than 10 times and has terminated.

Processing terminates.

User response

Contact IBM support.

KO2O1318I Near-Term History Data Collector -NEW OPTIONS IN EFFECT FOR CURRENT INTERVAL

Explanation

This is an informational message.

System action

Processing continues.

User response

None.

KO2O1319E Near-Term History Data Collector -NEW INTERVAL OPTIONS REJECTED

Explanation

The specified check for DB2 failed.

System action

Processing continues.

User response

Contact IBM support.

KO2O1320E Near-Term History Data Collector -IDENTITY TO DB2 FAILED. RETURN CODE *rc*

Explanation

The Near-Term History Data Collector identified to DB2 failed.

System action

Processing terminates.

User response

Check the IFI return code in *DB2 Messages and Codes*. Correct the problem and restart the Near-Term History Data Collector.

KO2O1321E Near-Term History Data Collector -IDENTITY TO DB2 FAILED. REASON CODE *rs*

Explanation

The Near-Term History Data Collector identified to DB2 failed.

System action

Processing terminates.

User response

Check the IFI return code in *DB2 Messages and Codes*. Correct the problem and restart the Near-Term History Data Collector.

KO2O1322E Near-Term History Data Collector -CREATE THREAD FAILED. RETURN CODE *rc*

Explanation

The Near-Term History Data Collector could not create a thread to DB2.

System action

Processing terminates.

User response

Check the IFI return code in *DB2 Messages and Codes*. Correct the problem and restart the Near-Term History Data Collector.

KO2O1323E Near-Term History Data Collector -CREATE THREAD FAILED. REASON CODE *rs*

Explanation

The Near-Term History Data Collector could not create a thread to DB2.

System action

Processing terminates.

User response

Check the IFI return code in *DB2 Messages and Codes*. Correct the problem and restart the Near-Term History Data Collector.

KO2O1324E Near-Term History Data Collector -DISCONNECT FROM DB2 FAILED. RETURN CODE *rc*

Explanation

The Near-Term History Data Collector could not disconnect from DB2.

Processing terminates.

User response

Check the IFI return code in *DB2 Messages and Codes*. Correct the problem and restart the Near-Term History Data Collector.

KO2O1325E Near-Term History Data Collector -DISCONNECT FROM DB2 FAILED. REASON CODE *rs*

Explanation

The Near-Term History Data Collector could not disconnect from DB2.

System action

Processing terminates.

User response

Check the IFI return code in *DB2 Messages and Codes*. Correct the problem and restart the Near-Term History Data Collector.

KO2O1326E Near-Term History Data Collector -TRACE COMMAND FAILED. RETURN CODE *rc*

Explanation

The Near-Term History Data Collector could not start/ stop/modify a trace.

System action

Processing terminates.

User response

Check the IFI return code in *DB2 Messages and Codes*. Correct the problem and restart the Near-Term History Data Collector.

KO2O1327E Near-Term History Data Collector -TRACE COMMAND FAILED. REASON CODE *rs*

Explanation

The Near-Term History Data Collector could not start/ stop/modify a trace.

System action

Processing terminates.

User response

Check the IFI return code in *DB2 Messages and Codes*. Correct the problem and restart the Near-Term History Data Collector.

KO2O1328W Near-Term History Data Collector -DB2 *subsystem* SPECIFIED IN OPTIONS NOT ACTIVE

Explanation

The specified DB2 subsystem was not active. The Near-Term History Data Collector has waited for it to come up for 30 minutes.

System action

Processing terminates.

User response

Bring up the specified DB2 subsystem and restart the Near-Term History Data Collector.

KO2O1329E Near-Term History Data Collector IS TERMINATING BECAUSE OF A CRITICAL SERVER FAILURE

Explanation

The Near-Term History Data Collector terminated because it detected a critical server failure.

System action

Processing terminates.

User response

Contact IBM support.

KO2O1330W Near-Term History Data Collector TRACE STOPPED. NO STATISTICS DATA IS COLLECTED

Explanation

The trace started by the Near-Term History Data Collector was stopped. No statistics data was collected.

System action

Processing continues.

User response

Restart the Near-Term History Data Collector and ensure that traces started by the collector do not stop.

KO2O1331W Near-Term History Data Collector TRACE STOPPED. NO ACCOUNTING, AUDITING OR PERF. DATA COLLECTED

Explanation

The trace started by the Near-Term History Data Collector was stopped. As result, no accounting, audit, or performance data can be collected.

System action

Processing continues.

User response

Restart the Near-Term History Data Collector and ensure that traces started by the collector are not stopped.

KO2O1342E Near-Term History Data Collector -TRACE COMMAND FAILED. cccccccc HAS NO TRACE AUTHORIZATION

Explanation

The trace command did not go through because OMEGAMON XE for DB2 PE does not have DB2 trace authority.

System action

Processing terminates.

User response

Grant trace authority to O2CI DB2, then try again.

KO2O1343E Near-Term History Data Collector -TRACE COMMAND FAILED WITH DB2 MESSAGE ID *n*

Explanation

OMEGAMON XE for DB2 PE could not issue a DB2 trace command. The indicated message ID reveals why.

System action

Processing terminates.

User response

Contact IBM support for an explanation of the message and help in resolving the problem.

KO2O1345I Near-Term History Data Collector -NEW OPTIONS WILL TAKE EFFECT

WHEN THE CURRENT INTERVAL EXPIRES

Explanation

Newly specified options for the Near-Term History Data Collector will go into effect after the current interval ends.

System action

None.

User response

None.

KO2O1346E Near-Term History Data Collector -NO MORE STORAGE FOR UOW. PERFORMANCE DATA IS NOT COLLECTED

Explanation

Lack of storage was detected for Unit of Work (UOW).

System action

Processing terminates.

User response

Increase the region size.

KO2O1347E Near-Term History Data Collector -READA/READS FAILED. RETURN CODE *rc*

Explanation

READA/READS failed during online data collection.

System action

The Near-Term History Data Collector terminates.

User response

See *DB2 Messages and Codes* for an explanation of the return code.

KO2O1348E Near-Term History Data Collector -READA/READS FAILED. REASON CODE *rs*

Explanation

READA/READS failed during online data collection.

System action

The Near-Term History Data Collector terminates.

User response

See *DB2 Messages and Codes* for an explanation of the reason code.

KO2O1349W Near-Term History Data Collector -DYNAMIC BUFFER POOL CELL POOL IS FULL

Explanation

The buffer pool storage used to hold buffer pool information is full.

System action

Processing continues.

User response

Contact IBM support.

KO2O1350W Near-Term History Data Collector -READS RETRY LIMIT EXCEEDED

Explanation

DB2 has detected a temporary lack of storage on a READS command.

System action

The system re-executes the READS command 10 times. If lack of storage persists, the command terminates and returns to the caller with no data.

User response

See messages KO2O1347E and KO2O1348E for more information.

K0201351I variable message text

Explanation

Not applicable.

System action

Not applicable.

User response

Not applicable.

K0201352I variable message text

Explanation

Not applicable.

System action

Not applicable.

User response

Not applicable.

KO2O1353E %%%%> STOP TRACE NOT ISSUED. TRACE NUMBER IS NOT AVAILABLE

Explanation

Internal error.

System action

Processing terminates.

User response

Contact IBM support.

KO2O1355W Near-Term History Data Collector -APPROACHING STORAGE LIMIT. LOG ARCHIVE MIGHT BE REQUIRED

Explanation

DB2 has detected a temporary lack of storage on a READS command.

System action

The system re-executes the READS command 10 times. If lack of storage persists, the command terminates and returns to the caller with no data.

User response

See messages KO2O1347E and KO2O1348E for more information.

KO2O1360E NEAR-TERM HISTORY DATA COLLECTOR - DATA CAPTURE FAILED WITH RC=nn, RSC=nnnn, ARSC=nn, DB2=ssid

Explanation

The data capture request failed. The return code RC=*nn*, reason code RSC=*nnnn*, additional reason code ARSC=*nnnn*, and DB2 subsystem identifier DB2=*ssid* are provided for diagnostics.

RC

Meaning

00

REQUEST COMPLETED

The request is complete.

04

REQUEST COMPLETED/WARNING

The request was completed but warnings conditions are returned.

RSC

Meaning

0004

QUERY DATA IS INCOMPLETE

8000

SWITCHED- NO OUTPUT DS

08

REQUEST COMPLETE/NO ACTION

The request was completed but no action was taken.

RSC

Meaning

0104

RETR-NO DATA AVAIL

0108

RETR-INCOMPLETE DATA

010C

STORE-NO OUTPUT DATASETS

0C

DRIVER REQUEST FAILED

The driver request failed.

RSC

Meaning

0204

INVALID DTOKEN ADDRESS

0208

LOAD FAILED FOR PAPC

020C

DELETE OF PAPC FAILED

0210

INIT FAILED

ARSC

Meaning

04

NO STORAGE UNAVAILABLE

08

ATTACH FAILED

0C

INVALID STOP ECB

10

INVALID PARM LIST

14

NOT APF AUTHORIZED

ASSOCIATION FAILED ARSC Meaning 04 CS+CID ENQUE EXIST 08 INVALID CONNID LENGTH **0C** NON-UNQIUE CONNID 10 **INVALID SETECB** 14 STORAGE NOT AVAILABLE 18 **INPUT PARM ERROR** 0218 DRIVER INACTIVE 021C **TERMINATION FAILED** ARSC Meaning 04 DRIVER ALREADY TERM 0220 DRIVER REQUEST ABENDED 0224 **DEFINE FAILED** ARSC Meaning 04 CS ALREADY DEFINED 08 STORAGE NOT AVAIL **0C** CT ALREADY DEFINED 10 CT NOT FOUND 14 DS ALREADY DEFINED 18 **OBJ ALREADY DEFINED** 1C **INVALID PARM**

0214

0228 START FAILED

ARSC Meaning

04 ATTACH OF PCSV FAILED 08 SET NAME NOT FOUND **0C** SET ALREADY ACTIVE 10 NO CONTAINER DATA 14 CONTAINER ERRORS 022C STOP FAILED ARSC Meaning 04 DETACH OF PCSV FAILED 08 SET NAME NOT FOUND **0C DEQUE FAILED** 10 SET ALREADY INACTIVE 0230 SYNC REQUEST FAILED ARSC Meaning 04 SET NAME NOT FOUND **0**8 CONTAINER NOT FOUND **0C** CONTAINER SET INACTIVE 10 OUTPUT NOT INITIALIZED 0234 SWITCH REQUEST FAILED ARSC Meaning 04 SET NAME NOT FOUND 08 CONTAINER NOT FOUND **0C** CONTAINER SET INACTIVE 10 OUTPUT NOT INITIALIZED 14 NO CURRENT OUTPUT DS

18 CURRENT DS IS EMPTY 0238 CAP DQUERY CALL FAILED ARSC Meaning 04 OUERY STORAGE NOT AVAILABLE 08 **OUERY INPUT SPECIFIED IS INVALID** USER REQUEST FAILED RSC Meaning 0304 LOAD FAILED OF PAPC 0308 DELETE OF PAPC FAILED 030C SERVER IS INACTIVE 0310 INVALID CTOKEN ADDRESS 0314 CONNECT FAILED FOR ID ARSC Meaning 04 INVALID CONNECT ID 08 **GETMEM FAILED 0C** ATTACH TO PRDR FAILED 10 DID NOT FIND CID 0318 **INVALID PTOKEN ADDRESS** 031C **OPEN FAILED** ARSC Meaning 04 **OBJECT NOT FOUND** 08 NOT USED **0C** INVALID VERSION 10 GETMEM FAILED IN OPPATH

10

The following additional reason codes apply to "OPEN FOR OUTPUT":

14

DESCRIBE > MAXIMUM

1C

INVALID DESCRIPTION

18

DOESNT MATCH EXISTING

20

SERVER IS TERMINATING

24

NOT DEFINED TO CONTAINER

28

GETMEM FAILED IN CREATE

2C

OUTPUT NOT INITIALIZED

The following additional reason codes apply to "OPEN FOR INPUT":

40

DATASET NOT FOUND

44

DATASET NOT INITIALIZED

The following reason codes apply to "RETRIEVE/ STORE/QUERY/QUALIFY FUNCTIONS":

0320

INVALID AREA PARM

0324

INVALID AREA LEN PARM

0328

NO USER BUFFERS

032C

INVALID ACCESS MODE

0330

INVALID START/END TIME

0334

IO ERRORS ENCOUNTERED

0338

INVALID ARGUMENT (RUNTIME)

ARSC

Meaning

04

MISSING ARGUMENT END

08

COLUMN NOT FOUND

0C

INV LOGICAL OPER

10

INV ARGUMENT SET

14 LENGTH > THAN COLUMN 18 LIST MISSING COLUMN 033C **RETRIEVE BUFFER UNAVAIL** 0340 INVALID SEQUENCE AREA 0344 INVALID RPT DATE AREA

0348

QUALIFY QUALIFY SUBTYPE

ARSC

Meaning 04

INVALID QUALIFY SUBTYPE

08 INVALID VALUE (NO COLUMN)

0C

NO STORAGE AVAILABLE

034C

UNUSED

0350 INVALID PATH TYPE FOR REQ

0354 USER REQUEST ABEND

0358

DISCONNECT FAILED

ARSC

Meaning 04

ALREADY DISCONNECTED

08

PC# WAS NOT FOUND OR ALREADY DISCONNECTED

035C

CLOSE PATH FAILED

ARSC

Meaning

04

PATH ALREADY INACTIVE

08

PP# WAS NOT FOUND OR ALREADY CLOSED

0360

NO ARGUMENT AREA STORAGE

0364

INVALID MAX RECORD PARM

0368

INVALID RET OBJECT AREA

036C

INVALID RET VERSION AREA

0370

CAP QUERY CALL FAILED

ARSC

Meaning

04

QUERY STORAGE NOT AVAILABLE

08

QUERY INPUT SPECIFIED IS INVALID

14

INITIALIZATION ERROR

The request cannot be initiated.

RSC

Meaning

0404

NO STACK AREA

0408

CANT OBTAIN TASK WORK

18

INVALID REQUEST

The request is invalid.

RSC

Meaning

0504

INVALID REQUEST

System action

The Near-Term History Data Collector subtask processing terminates.

User response

Perform a near-term history log archive; repeat as needed for all defined log data sets. If the archive does not resolve the problem, delete and redefine the log data sets.

Ensure that your ARCV*ssid* JCL members containing the Archive JCL have been copied to *rhilev*. RKD2PAR. Near-term history is trying to execute the archive job from this dataset.

If the problem persists, contact IBM support.

KO2O1361E ARCHIVE Near-Term History Data Collector FILES FAILED. REDEFINE AND RETRY (CHKRETCD)

Explanation

The data capture request failed when attempting to open or access the log files.

System action

The Near-Term History Data Collector processing terminates or fails to start.

User response

Perform an near-term history log archive; repeat as needed for all defined log data sets. If the archive does not resolve the problem, delete and redefine the log data sets. If the problem persists, contact IBM support.

KO2O1362W Near-Term History Data Collector TEMPORARILY SUSPENDED DATA COLLECTION. NO VSAM FILES. DB2=db2

Explanation

Usually, a job is automatically submitted that deletes the oldest file. You get this message when all files are filled and the oldest one is not yet deleted.

System action

Processing is halted.

User response

Delete the oldest file.

KO2O1363I Near-Term History Data Collector RESUMED DATA COLLECTION. VSAM FILE AVAILABLE. DB2=db2

Explanation

This is an informational message.

System action

Processing continues.

User response

None.

KO2O1364E NEAR-TERM HISTORY DATA COLLECTOR - SEQUENTIAL COLLECTION SUSPENDED. REASON reason code

Explanation

The Near-Term History Data Collector stopped collecting data to the sequential output file.

Processing continues.

User response

Ensure there is enough space to allocate sequential data sets (for example, GDG).

KO2O1365I NEAR-TERM HISTORY DATA COLLECTOR - SEQUENTIAL OUTPUT TO dsn

Explanation

The Near-Term History Data Collector collects information in data set indicated by *dsn*.

System action

Processing continues.

User response

None.

KO2O1366E SEQ OUTPUT NEEDS DISP=OLD,DSN=xxx

Explanation

An attempt to allocate a new sequential file xxx or GDG generation xxx(+1) failed. Another process has an existing allocation against the file or GDG base xxx.

System action

This message is issued once. The Near-Term History Data Collector retries the allocation once a second. When the other process releases its allocation, the sequential file is allocated, output is resumed, and confirmation message Message KO2O1367I is issued.

User response

None. If required, the holding owner of the sequential file or GDG base can be determined by issuing the operator command D GRS, RES=(SYSDSN, *xxx*), where *xxx* is the DSN= value from the message.

KO2O1367I SEQ OUTPUT NOW RESUMED DSN=xxx

Explanation

A previously locked data set has successfully been allocated.

System action

The Near-Term History Data Collector continues writing IFCID trace output to the new sequential file.

User response

None.

KO2O1369I NEAR-TERM HISTORY DATA COLLECTOR - RECORD IS TOO LONG FOR SEQUENTIAL COLLECTION IFCID = <V1> DB2 subsystem = <V2>

Explanation

An IFI record length is longer than expected.

<*V*1> is the name of the IFCID. <*V*2> is the name of the DB2 subsystem.

System action

The record is skipped. Processing continues with the next record.

User response

None.

K0201371I </V1> RECORD IS TOO LONG FOR ATF DATASET COLLECTION. IFCID = <V2>

Explanation

An IFI record length is longer than expected.

<*V1>* is the name of the IFCID. <*V2>* is the name of the DB2 subsystem.

System action

The record is skipped. Processing continues with the next record.

User response

None.

KO2O1372E </V1> ACCTG CLASS(11) only valid for DB2 11 and above (IFITRACE).

Explanation

Accounting Class 11 is only valid for DB2 11 and later.

System action

Near Term History is not started for subsystem <v1>.

User response

Change Near Term History parameters to not use class 11 for this DB2 subsystem.

K0201373E

E <ssid> EXCESSIVE ENQ CONTENTION, SEQ Processing Temporarily Suspended

Explanation

While Near Term History (NTH) was writing to a sequential data set, the processing was delayed for over 10 seconds waiting for a system resource. As a result, Sequential Processing has been suspended.

System action

Sequential processing will be suspended to allow all other NTH functions to continue uninterrupted. Once the system resource is available, Sequential Processing will resume.

User response

Wait for resource to be released. Using the D GRS,C command can allow you to see what resource the OMEGAMON collector is waiting for, and action may need to be taken based on the holder of the resource.

KO2O1374I <ssid> ENQ CONTENTION Relieved, SEQ Processing Resuming

Explanation

ENQ Contention detected when earlier KO2O1373E MSG was issued has been relieved, SEQ processing will resume. Any records processed by Near Term History since the KO2O1373E message was issued will not be written to the sequential data set(s).

System action

Sequential file processing has been resumed, and will pick up with the next record processed.

User response

None

KO2O1385I SSN=ssn REQUEST=req FROM=mod RC=ret RS=rsn TCB=addr

Explanation

This message describes the Near-Term History Data Collector initialization process. It contains the following variable information:

- *ssn* is the DB2 subsystem name.
- *req* is the request string.
- mod is the module name (DSNRLI or DSNCLI).
- ret is the return code.

- rsn is the reason code.
- *addr* is the storage address of the requesting TCB.

System action

Processing continues.

User response

None.

KO2O1400W Near-Term History Data Collector DETECTED THAT RMF IS NOT ACTIVE. 15 MINUTE INTERVAL IS USED

Explanation

OMEGAMON XE for DB2 PE detects that RMF was not active when INTERVAL(RMF) was specified in the collection options member.

System action

Processing continues and a 15 minute interval is used.

User response

Activate RMF. Near-Term History Data Collector uses RMF interval if RMF is active when the current interval expires.

KO2O1401W Near-Term History Data Collector DETECTED THAT RMF IS ACTIVE. RMF INTERVAL IS USED

Explanation

OMEGAMON XE for DB2 PE detects that RMF was active so RMF interval was used. This message displays only if RMF was not active and INTERVAL(RMF) is specified in the collection options member.

System action

Processing continues.

User response

None.

K0201402W	Near-Term History Data Collector -
	SUBSYSTEM name IS IN
	MAINTENANCE MODE. WAITING
	FOR NORMAL RESTART

Explanation

The Near-Term History Data Collector has been started, but the DB2 subsystem to be monitored is currently running in maintenance mode.

System action

The Near-Term History Data Collector sends a message to the console and waits for the operator to reply.

User response

Read messages KO2H0001 and KO2H0003 for further for instructions.

KO2O1405E Near-Term History Data Collector -DB2 CONNECT FAILED. THE MAXIMUM NUMBER OF CONNECTIONS IS REACHED

Explanation

The maximum number of connections is reached. The DB2 connect failed.

System action

Processing terminates.

User response

Increase the maximum number of connections, or restart the Near-Term History Data Collector later.

KO2O1406E Near-Term History Data Collector -DB2 CONNECT FAILED. THE SPECIFIED DB2 SUBSYSTEM ID IS NOT VALID

Explanation

The DB2 subsystem ID specified is not valid and DB2 connection failed.

System action

Processing terminates.

User response

Ensure that the subsystem specified in the Near-Term History Data Collector options is active and restart the collector.

KO2O1407E Near-Term History Data Collector -DB2 SUBSYSTEM IS NOT ACTIVE OR IS TERMINATING

Explanation

The DB2 subsystem to be monitored is not active or is terminating.

System action

Processing terminates.

User response

Ensure that the DB2 subsystem specified in the Near-Term History Data Collector options is active, and restart the collector.

KO2O1408E Near-Term History Data Collector -DB2 CONNECT FAILED. USER NOT AUTHORIZED

Explanation

The DB2 connection failed because the Common Interface does not have authorization to connect to DB2.

System action

Processing terminates.

User response

Grant authorization to the Common Interface, then restart the Near-Term History Data Collector.

KO2O1409E Near-Term History Data Collector -DB2 CREATE THREAD FAILED. PLAN NOT FOUND OR NOT AUTHORIZED

Explanation

The plan was not found or not authorized, so the DB2 Create Thread failed.

System action

Processing terminates.

User response

Ensure that $KO2\nu rmHP$ has been bound and that the necessary authorizations have been given.

KO2O1410E Near-Term History Data Collector -DB2 CREATE THREAD FAILED. plan NOT AUTHORIZED

Explanation

The plan is not authorized for use by the Common Interface; therefore, the Create Thread failed.

Processing terminates.

User response

Ensure that $KO2\nu rmHP$ has been bound and that the necessary authorizations have been given.

KO2O1420W Near-Term History Data Collector DETECTED TERMINATION OF DB2 SUBSYSTEM subsystem

Explanation

The Near-Term History Data Collector detected termination of the indicated DB2 subsystem.

System action

Processing terminates.

User response

None.

KO2O1421E Near-Term History Data Collector -WORKLOAD cccccccc HAD LOOPED MORE THAEN TEN TIMES. TERMINATING

Explanation

The Near-Term History Data Collector detected that one of its workloads had looped more than ten times.

System action

Processing terminates.

User response

Contact IBM support.

```
KO2O1422E NEAR-TERM HISTORY DATA COLL.
- WORKLOAD %%%% HAD
PROGRAM CHECK MORE THAN 10
TIMES. TERMINATING
```

Explanation

The Near-Term History Data Collector detected that one of its workloads had a program check more than ten times.

System action

Processing terminates.

User response

Contact IBM support.

KO2O1423W DB2 SUBSYSTEM subsystem IS NOT ACTIVE, AND NEAR-TERM HISTORY DATA COLLECTOR IS WAITING FOR IT

Explanation

The indicated DB2 subsystem is to be monitored, but is not active at this time.

System action

The Near-Term History Data Collector issues WTOR message KO2H0001 and waits for a reply from the operator.

User response

Read message KO2H0001 and take appropriate action.

KO2O1425E Near-Term History Data Collector--DETECTED 50 VSAM LOGICAL ERRORS. DATA COLLECTION STOPPED

Explanation

Processing of near-term history data terminates.

User response

Contact IBM support.

KO2O1426I DB2 *subsystem* TERMINATED. Near-Term History Data Collector SUSPENDED DATA COLLECTION

Explanation

The DB2 subsystem being monitored by the Near-Term History Data Collector was terminated. Data collection was stopped and will resume when this DB2 subsystem is active again.

System action

The Near-Term History Data Collector waits for the DB2 subsystem to become active again.

User response

None.

KO2O1427I DB2 subsystem IS ACTIVE. Near-Term History Data Collector HAS RESUMED DATA COLLECTION

Explanation

The DB2 subsystem is active again, and the Near-Term History Data Collector has resumed data collection.

System action

Data collection continues.

User response

None.

KO2O1430E Near-Term History Data Collector IS TERMINATING. DB2 VERSION HAS BEEN CHANGED

Explanation

This conflict occurs if a version change of either DB2 or OMEGAMON XE for DB2 PE is detected.

System action

Processing terminates.

User response

Delete the near-term history files and redefine them.

KO2O1431E DB2 SUBSYSTEM *id* IS NOT VALID. RESPOND TO THE FOLLOWING MESSAGES TO PROCEED

Explanation

The DB2 subsystem to be monitored, identified by *id*, is not valid on this system.

System action

The Near-Term History Data Collector issues WTOR message KO2H0003 and waits for a reply from the operator.

User response

Read message KO2H0003 and take appropriate action.

KO2O1432E DB2 SUBSYSTEM *id* FOR INSERTION IS NOT VALID. RESPOND TO THE FOLLOWING MESSAGES TO PROCEED

Explanation

The DB2 subsystem to which near-term history data is to be written, identified by *id*, is not valid on this system.

System action

The Near-Term History Data Collector issues WTOR message KO2H0003 and waits for a reply from the operator.

User response

Read message KO2H0003 and take appropriate action.

KO2O1433W Near-term history does not support ACCUMACC greater than 25 (NEWINOPT)

Explanation

The QWAR accounting rolled-up information can only contain ACE values for up to 25 rolled-up records.

QWAR is used by Near-term history to determine the records to be included in a rolled up accounting record. If more than 25 records are rolled up, the records that are created by the threads can neither be found nor matched with the rolled up record.

System action

None.

User response

Specify a maximum number of 25 for the installation parameter ACCUMACC.

KO2O1434W Near-term history does not support ACCUMACC with DB2 9 (NEWINOPT)

Explanation

QWAR is used by Near-term history to determine the records to be rolled up by using the installation parameter ACCUMACC. With DB2 9, a QWAR cannot be created. Therefore roll-up processing is not possible.

System action

None.

User response

Specify the value NO for the installation parameter ACCUMACC.

KO201500E CANNOT OBTAIN STORAGE FOR NEAR-TERM HISTORY STATISTICS RECORD

Explanation

Additional storage was needed to keep statistics data for 96 intervals.

System action

Processing continues by reusing storage for the oldest interval.

User response

Increase region size and restart the CI.

KO2O1501E CANNOT OBTAIN STORAGE FOR NEAR-TERM HISTORY DDF STATISTICS RECORD

Explanation

Additional storage was needed to keep DDF statistics data for 96 intervals.

System action

Processing continues by reusing storage for the oldest interval.

User response

Increase region size.

KO201520W NEAR-TERM HISTORY DATA NOT AVAILABLE: reason

Explanation

Near-term history data is not available for one of the following reasons:

H2 IS NOT RUNNING

The Near-Term History Data Collector is not running.

NO STATISTIC DATA

Statistics data is not being collected.

NO DATA AVAILABLE First interval has not occurred yet.

NTHWORK NOT FOUND

Internal logic error.

System action

Processing continues.

User response

Perform the action that corresponds to the indicated reason:

H2 IS NOT RUNNING

Start the Near-Term History Data Collector.

NO STATISTIC DATA

Specify STATISTICS=YES in the Near-Term History Data Collector options.

NO DATA AVAILABLE Wait for the first interval.

NTHWORK NOT FOUND

Contact IBM support.

KO2O1531W REPORT COMBINE LEVEL IGNORED. COLLECTION INTERVAL DOES NOT DIVIDE EVENLY INTO 60 MINUTES

Explanation

The report combine level is set to HOURLY, but the selected collection interval does not divide evenly into 60 minutes.

System action

Processing continues; OMEGAMON XE for DB2 PE ignores the report combine level option.

User response

Change the report combine level to NONE on the Near-Term History Report Option panel. Or change the collection interval (use 1, 2, 3, 4, 5, 6, 10, 12, 15, 20, or 30 minutes) and restart the Near-Term History Data Collector.

KO2O1600I OBJECT ANALYSIS COLLECTION IS NOT ACTIVE

Explanation

Object analysis displays require object analysis collection to be active.

System action

The display is terminated.

User response

Start the collection by using the Start Object Analysis Collection panel.

KO201601I NO OBJECT ACTIVITY LOCATED FOR THIS COLLECTION INTERVAL

Explanation

Object analysis collection occurs on an interval basis. This message informs that no object activity has occurred for the current interval.

The display is terminated.

User response

None.

KO2O16O2I NO VOLUMES CONTAINING ALLOCATED DB2 OBJECTS LOCATED DURING THIS COLLECTION INTERVAL

Explanation

No volumes containing allocated DB2 objects could be located.

System action

The display is terminated.

User response

None.

KO2O1603I NO OBJECTS ARE CURRENTLY ALLOCATED

Explanation

No DB2 objects allocated to DB2 were located.

System action

The display is terminated.

User response

None.

KO2O1604I NO DB2 I/O ACTIVITY LOCATED FOR THIS VOLUME DURING THIS COLLECTION INTERVAL

Explanation

The volume being viewed has not incurred any DB2 I/O activity during the collection interval.

System action

The display is terminated.

User response

None.

KO2O1605I VOLUME CONTAINS NO DB2 ALLOCATED OBJECTS

Explanation

The volume viewed no longer contains any allocated DB2 objects.

System action

The display is terminated.

User response

None.

KO2O1606I NO DB2 I/O ACTIVITY LOCATED FOR THIS OBJECT DURING THIS COLLECTION INTERVAL

Explanation

No DB2 I/O activity could be located for the object in the current collection interval.

System action

The display is terminated.

User response

None.

K0201607E COLLECTION NOT SUCCESSFUL. VALIDATION FAILED

Explanation

An internal error was encountered during collection for the display.

System action

The display is terminated.

User response

Contact IBM support.

KO201608I NO OBJECTS ARE CURRENTLY ALLOCATED FOR THIS DATABASE

Explanation

The database being viewed is no longer allocated to DB2.

System action

The display is terminated.

User response

None.

KO201609I OBJECT IS

OBJECT IS NOT CURRENTLY ALLOCATED TO DB2

Explanation

The space name being viewed no longer contains any data sets allocated to DB2.

System action

The display is terminated.

User response

None.

KO201610E EVENTMGR O2ECNTL IS NOT ACTIVE. START REQUEST IS IGNORED

Explanation

OMEGAMON XE for DB2 PE could not start the objectand volume analysis collection because the Event Collection Manager O2ECNTL is not active.

System action

The start request is ignored.

User response

Start the OMEGAMON XE for DB2 PE Event Collection Manager under the O2CI. For instructions see *IBM Tivoli OMEGAMON XE for DB2 Performance Expert on z/OS: Configuration and Customization*.

KO2O1611I START REQUEST SUCCESSFULLY PROCESSED

Explanation

The start request for the object analysis collection was successfully issued.

System action

The display is terminated.

User response

If message KO2O1600 recurs, check the SYSLOG data set for O2CI messages. If necessary, contact IBM support.

K0201612I STOP REQUEST SUCCESSFULLY PROCESSED

Explanation

The stop request for the object analysis collection was successfully issued.

System action

The display is terminated.

User response

If object analysis remains active, check the SYSLOG data set for O2CI messages and contact IBM support if necessary.

KO201613I MODIFY REQUEST SUCCESSFULLY PROCESSED

Explanation

The modify request for the object analysis collection was successfully issued.

System action

The display is terminated.

User response

None.

KO2O1614E START REQUEST DENIED. COLLECTION IS ALREADY ACTIVE

Explanation

The start request is denied because the object analysis collection is already active.

System action

The display is terminated.

User response

None.

KO201615E STOP REQUEST DENIED. COLLECTION IS NOT ACTIVE

Explanation

The stop request is denied because the object analysis collection is not active.

System action

The display is terminated.

User response

None.

KO2O1616E STOP REQUEST DENIED. COLLECTION IS NOT ACTIVE

Explanation

The stop request is denied because the object analysis collection is not active.

System action

The display is terminated.

User response

None.

KO201617E VALID INTERVAL= keyword NOT LOCATED. REQUEST DENIED

Explanation

The start request for the object analysis collection could not be processed because the INTERVAL= *keyword* was missing or not valid.

System action

The start request is ignored.

User response

Correct the start request, by specifying a valid INTERVAL= operand. Valid interval range is 1 to 9999.

KO201618E REQUEST COULD NOT BE PROCESSED. TRY AGAIN

Explanation

OMEGAMON XE for DB2 PE could not start the objectand volume analysis collection because the Event Collection Manager (EVENTMGR) was busy.

System action

The request is ignored.

User response

Try issuing the request again. If the problem persists, contact IBM support.

KO2O1619I NO NEW DATA SET EXTENT ACTIVITY DETECTED

Explanation

Object analysis did not acquire any new extents by any data sets in the DB2 subsystem being monitored during the current interval. No new information to display.

System action

Processing continues.

User response

None.

K0201620I	OBJECT ANALYSIS THREAD SUPPORT IS NOT ACTIVE
K0201621I	NO THREAD ACTIVITY LOCATED FOR THIS COLLECTION INTERVAL

Explanation

No data has been found.

System action

Processing continues.

User response

None.

K0201700W CAPTURE SERVER INACTIVE

Explanation

The data capture facility is not available.

System action

Processing terminates.

User response

Call IBM support.

```
K0201701E CAPTURE SERVER CONNECTION
FAILED = reason
```

Explanation

The near-term thread history feature could not connect to the server for one of the following reasons:

H2 NOT ACTIVE

The Near-Term History Data Collector must be started to access near-term thread history information.

H2 NOT COLLECTING TO VSAM

The Near-Term History Data Collector must be collecting to VSAM data sets to access near-term thread history information.

INVALID CONNECT ID

Internal error.

CONNECT ID NOT FOUND

Internal error.

RC=nnnn, RSC=nnnn, ARSC=nnnn

Internal error. The reason code RC=*nnnn*, return code RSC=*nnnn*, and additional reason code ARSC=*nnnn* are provided for diagnostics.

System action

Processing terminates.

User response

Perform the action that corresponds to the indicated reason:

H2 NOT ACTIVE

Start the Near-Term History Data Collector.

H2 NOT COLLECTING TO VSAM

Customize the Near-Term History Data Collector to collect to VSAM data sets if use of the near-term thread history information is required.

All other reasons

Call IBM support.

KO201702E CAPTURE SERVER OPEN FAILED = reason

Explanation

The near-term thread history feature could not access the data for one of the following reasons:

OBJECT NOT DEFINED WITHIN CONTAINER

The current Near-Term History Data Collector VSAM data sets do not contain records required for the near-term thread history feature to function properly.

INVALID QUALIFY TO CAPTURE SERVICES

Internal error.

UNDETERMINABLE ERROR

Internal error.

CONNECT ID NOT FOUND

Internal error.

System action

Processing terminates.

User response

Perform the action that corresponds to the indicated reason:

OBJECT NOT DEFINED WITHIN CONTAINER

Ensure that the proper VSAM data sets have been defined to the Near-Term History Data Collector. If proper VSAM data sets have been defined, contact IBM support.

All other reasons

Call IBM support.

K0201750E	INVALID ORG - DSN: dsn - MUST
	BE PO

Explanation

The characteristic of the named data set is not correct. The sequential data set must be partitioned organized (PO).

System action

Processing terminates.

User response

Change the data set organization.

K0201751E	DYNAMIC ALLOCATION FAILED -
	dsn

Explanation

The dynamic allocation of the named data set failed.

System action

Processing terminates.

User response

See MVS Messages and Codes for more information.

K0201761E	INVALID DSN: %%%%% - PLEASE
	RE-ENTER

Explanation

The name of the data set was entered incorrectly.

System action

Processing terminates.

User response

Correct the syntax of the data set name.

K0201762E	INVALID SIZE: %%%% - PLEASE RE-ENTER
K0201763E	INVALID VOLUME ID: %%%%%. PLEASE RE-ENTER

Explanation

The identifier of the volume was entered incorrectly, or the volume with the specified volume identifier does not exist.

System action

Processing terminates.

User response

Correct the syntax or specify a valid volume identifier.

KO2O1764E INVALID DSN: dsname DATA SET ALREADY EXISTS

Explanation

None.

System action

Processing terminates.

User response

Specify a different data set name that does not already exist.

KO201765E UNABLE TO LOAD MODULE ATRE. POSSIBLE REGION SIZE PROBLEM

Explanation

The application trace could not be started because there is not enough space in the storage region.

System action

Processing terminates.

User response

Increase the size of the storage region.

KO2O1768E IFCID TRACE DATA SET NAME INCOMPLETE. REENTER THE TRACE REQUEST

Explanation

A complete, valid data set name is required for the output of an IFCID trace.

System action

The IFCID trace request is rejected.

User response

Reenter the trace request using a complete data set name.

KO2O1769I IFCID TRACE IS NOT CURRENTLY RUNNING

Explanation

The user requested that the results of an IFCID trace be displayed, but the trace is not active.

System action

The IFCD command is rejected.

User response

None.

KO201801E TRACE CONNECT TO DB2 FAILED WITH RETURN CODE *rc*

Explanation

OMEGAMON XE for DB2 PE attempted to connect to DB2 to start an IFCID trace. The attempt to connect to DB2 failed with the return code indicated

System action

The IFCID trace was not started.

User response

Correct the condition that caused the failure and start the trace again.

KO2O1802E TRACE CONNECT TO DB2 FAILED WITH REASON CODE *rs*

Explanation

OMEGAMON XE for DB2 PE attempted to connect to DB2 to start an IFCID trace. The attempt to connect to DB2 failed with the reason code indicated.

System action

The IFCID trace was not started.

User response

Correct the condition that caused the failure and start the trace again.

KO201803E TRACE OPEN PLAN FAILED WITH RETURN CODE *rc*

Explanation

OMEGAMON XE for DB2 PE attempted to open the plan to start an IFCID trace. The attempt to open the plan failed with the return code indicated.

System action

The IFCID trace was not started.

User response

Correct the condition that caused the failure and start the IFCID trace again.

KO2O1804E TRACE OPEN PLAN FAILED WITH REASON CODE *rs*

Explanation

OMEGAMON XE for DB2 PE attempted to open the plan to start an IFCID trace. The attempt to open the plan failed with reason code indicated.

System action

The IFCID trace was not started.

User response

Correct the condition that caused the failure and start the IFCID trace again.

KO201805E START TRACE COMMAND FAILED WITH RETURN CODE *rc*

Explanation

The **START TRACE** command was issued to start an IFCID trace. The attempt failed with the return code indicated.

System action

The IFCID trace was not started.

User response

Correct the condition that caused the failure and start the IFCID trace again.

KO2O1806E START TRACE COMMAND FAILED WITH REASON CODE *rs*

Explanation

The **START TRACE** command was issued to start an IFCID trace. The attempt failed with the reason code indicated.

System action

The IFCID trace was not started.

User response

Correct the condition that caused the failure and start the IFCID trace again.

KO201808W TOO MANY IFCIDS SPECIFIED. LIST TRUNCATED

Explanation

The number of IFCIDs requested to be included in the IFCID trace exceeds the maximum allowed.

System action

IFCID trace is started without some of the requested IFCIDs.

User response

None.

KO2O1809E TRACE DATA SET SPECIFIED COULD NOT BE FOUND. CORRECT AND PRESS ENTER TO PROCEED

Explanation

The data set name specified for the IFCID trace output does not exist.

System action

OMEGAMON XE for DB2 PE waits for the user response.

User response

Enter a valid existing data set name.

KO2O1810W TRACE DATA SET SPECIFIED HAS BEEN MIGRATED. PRESS ENTER TO PROCEED

Explanation

The data set specified for the IFCID trace output has been migrated.

System action

OMEGAMON XE for DB2 PE waits for the user response.

User response

When the data set recall has completed, press Enter to proceed with the IFCID trace.

```
KO2O1811W TRACE DATA SET SPECIFIED IS
NOT QSAM. PRESS ENTER TO
PROCEED
```

Explanation

The data set specified for the IFCID trace output is not a QSAM data set.

System action

OMEGAMON XE for DB2 PE waits for the user response.

Press Enter to allow the correct data set name to be entered.

KO201901W IFI COLLECTOR MONITOR TRACE IS NO LONGER ACTIVE

Explanation

OMEGAMON XE for DB2 PE requires the monitor trace to be active to collected data.

KO2O1902E MONITOR1 AUTHORIZATION REQUIRED. NO DATA CAN BE COLLECTED

Explanation

OMEGAMON XE for DB2 PE requires MONITOR1 authorization to start the data collection process.

System action

Processing terminates.

User response

The system administrator should grant the necessary authorization.

K0201903E	STATISTICS COLLECTOR READS FAILED. MULTIPLE RETRY ATTEMPTS. READS ABANDONED
K0201904E	IFI COLLECTOR READS FAILED

WITH RETURN CODE rc

Explanation

A READS to the IFI failed with the indicated return code.

System action

Processing terminates.

User response

See message KO2O1906E. Analyze the return code, correct the problem, and retry.

KO2O1905E IFI COLLECTOR READS FAILED WITH REASON CODE *rs*

Explanation

A READS to the IFI failed with the indicated reason code.

System action

Processing terminates.

User response

See message KO2O1904E. Analyze the reason code, correct the problem, and retry.

KO201906E IFI COLLECTOR LOAD OF module FAILED

Explanation

module is either DSNALI or DSNRLI.

System action

Processing terminates.

User response

Check and correct the STEPLIB DD statement for the missing DB2 load library.

KO201907E IFI COLLECTOR LOAD OF DSNWLI2 FAILED

Explanation

OMEGAMON XE for DB2 PE could not load the required module.

System action

Processing terminates.

User response

Check and correct the STEPLIB DD statement for the missing DB2 load library.

KO2O1908E IFI COLLECTOR CONNECT FAILED - RETURN CODE *rc*

System action

Processing terminates.

KO201909E IFI COLLECTOR CONNECT FAILED - REASON CODE rs

System action

Processing terminates.

User response

If the reason code is 00F30013, check RACF CLASS DSNR, then look for profiles *xxxx* . RRSAF (where *xxxx* is the DB2 subsystem name).

KO201910E IFI COLLECTOR OPEN FAILED -RETURN CODE rc

System action

Processing terminates.

K0201911E	IFI COLLECTOR OPEN FAILED -
	REASON CODE <i>rs</i> PLAN
	NAME=name DB2=subsystem

System action

Processing terminates.

K0201912E	IFI COLLECTOR DISPLAY TRACE FAILEDIFI DISPLAY TRACE - FAILED RETURN CODE <i>rc</i> IFI DISPLAY TRACE - FAILED REASON CODE <i>rs</i>
K0201913E	IFI START TRACE - FAILED RETURN CODE <i>rc</i> IFI START TRACE - FAILED REASON CODE <i>rs</i>
K0201914W	IFI COLLECTOR NO MORE STORAGE FOR BUFFER USING %% %%%
K0201915W	IFI COLLECTOR REACHED MAXIMUM STORAGE AMOUNT <v1> <v2> <v3> <v4> <v5> <v6> <v7></v7></v6></v5></v4></v3></v2></v1>

Explanation

IFI Collector did not read all of the data because the maximum buffer size was exceeded.

<*V*1> is the buffer size.

<*V*2> is the number of bytes moved to the buffer.

</3> is the number of bytes not moved to the buffer.

<*V*4> is the global reason code.

<*V*5> is the return code.

<V6> is the reason code.

<V7> are the IFCIDS (two bytes per IFCID).

System action: Processing continues.

User response: Contact IBM support.

K0201916W IFI COLLECTOR TIMED OUT

Explanation

DB2 did not respond in time.

System action

The systems retries automatically.

User response

None.

K0201917E	IFI COLLECTOR CRE THRD FAILED
	- RETURN CODE rcIFI COLLECTOR
	CRE THRD FAILED - REASON CODE
	rsPLAN NAME=plan
	nameDB2=subsystem
K0201918I	subsystem + IFI COLLECTOR (CAF)
	CONNECTION ESTABLISHED
Evolopation	

Explanation

The IFI Collector uses a different type of connection through the Call Attach Facility (CAF).

System action

Processing continues.

User response

None.

KO201920I subsystem + IFI COLLECTOR (CAF) CONNECTION TERMINATED

Explanation

The session ended. The user is no longer connected through the Call Attach Facility (CAF).

System action

Processing ends normally.

User response

None.

K0201922I subsystem + IFI COLLECTOR (CAF) FORCIBLY DETACHED

Explanation

The call to DB2 through the Call Attach Facility (CAF) has been terminated because the program has terminated or the subsystem server has been shut down.

System action

Processing ends normally.

None.

KO2O1924I EPS1 <KO2PLAN> NOT USING IFI INTERFACE

Explanation

The DB2 plan needed by OMPE has not been bound to this DB2. OMEGAMON cannot use the IFI interface and cannot obtain complete monitoring information.

System action

Processing ends normally.

User response

None.

KO2O1925W THE AUTHORIZATION EXIT IS ACTIVE. ALL DATA IS SUPPRESSED.

Explanation

The parameter USEUSERAUTHEXIT=Y is configured. The authorization user exit is active.

This parameter is specified in the <HILEV>.RKD2PAR member OMPEMSTR.

System action

None.

User response

Contact your administrator.

KO201940E WLM SERVICE XX RC: 99 - YY REASON: ZZ

Explanation

OMEGAMON XE for DB2 PE on z/OS has requested information from one of the standard workload manager interfaces. The interface has issued a nonzero return code as a result of that request.

- XX is the name of the WLM interface:
 - IWMRCOLL
 - IWMCQRY
 - IWMRQRY
 - IWMPQRY
 - IWMDEXTR
- 99 is the nonzero return code:
 - 04

- 08
- 12
- 16
- YY is a short text describing the general type of error:
 - WARNING
 - INVOCATION ERROR
 - ENVIRONMENTAL ERROR
 - COMPONENT ERROR
- *ZZ* is a short text describing the specific error and may be one of the values listed in the table below. This table contains the short text string followed by the specific return code. This specific return code may be found in the WLM documentation in your MVS Bookshelf Programming: *Workload Manager Services*, SA22-7619.

INSUF ACCESS NOWLM NO MON ENV MON ENV NOT ALLOC COMPAT NO SYSEVENT RQD GOAL NO MON ENV NO PAR ENV RETURN CONT WORK NOT FOUND NO CONN OUTPUT AREA TOO SMALL NO SERVERS REGISTERED MON ENV LACKS INFO ICS DEFAULT ICS AREA TOO SMALL	X'00000C0E' X'00000401' X'00000402' X'00000403' X'00000405' X'00000405' X'00000406' X'00000408' X'00000408' X'00000408' X'0000040B' X'0000040B' X'0000040E'
STATE INV DATA RET TKN NO MATCH ENCL ACTIVE COMPAT MODE IDS DONT MATCH NULL CDS POLICY ACT IN PROGRESS POLICY UNDEFINED BAD SERV DE SERVER NOT REGISTERED SERVER ALREADY REG NO POL MGT NOT ENCLAVE BAD RES TKN NO IWM SVAEA SUBRECORD	X'0000040F' X'00000410' X'00000411' X'00000412' X'00000413' X'00000413' X'00000415' X'00000416' X'00000416' X'00000418' X'00000418' X'00000419' X'00000419' X'00000410' X'00000410' X'00000410'
EXEC ENV CHANGED SYS INFO INCOMPLETE UNKNOWN QUEUE NO IWM SVSEA SUBRECORD DEFAULT POLICY SYSTEM IGNORED NO SCH ENV SCH ENV NOT FOUND SCH ENV NOT AVAILABLE NO SCH ENV DEFINED RESOURCE NOT FOUND SCH ENV NO SYSTEM NO DATA ETOKEN NOMATCH CONTINUE RIP	X'0000041F' X'00000420' X'00000421' X'00000422' X'00000423' X'00000423' X'00000425' X'00000426' X'00000426' X'00000428' X'00000428' X'00000428' X'00000428' X'00000428' X'00000428' X'00000422' X'00000422'
SERVER NOT FOUND SECONDARY WORK DELETED CNTL REG NOT REG ACTIVE SERVERS	X'000042E'

UNKNOWN EXPORT TOKEN ENC ALREADY EXPORTED BAD ENTRY VERSION NO CACHE ENTRY BAD BUF SIZE INVALID SWITCH TOKEN NO AFFINITY FOUND REGION NOT FOUND SRB MODE XMEM USER KEY TKN DISABLED	X'00000432' X'00000433' X'00000434' X'00000435' X'00000436' X'00000437' X'00000439' X'00000439' X'00000438' X'00000801' X'00000802' X'00000803'
MON ENV PARENT BAD STOKEN MON ENV DEP CONT SRB USER KEY TKN TCB NOT OWNER USER KEY TKN BAD PL MON ENV LACKS DATA BAD SERV CLS ARR TIME GT END TIME NO USER KEY NTFY EUT FRR NO USER KEY RPT BAD ASCB	X '00000806' X '00000806' X '00000809' X '00000809' X '00000809' X '0000080B' X '0000080B' X '0000080C' X '0000080D' X '0000080E' X '0000080F' X '00000810' X '00000811' X '00000812'
USER KEY NO MON TKN USER KEY WRONG PRIM USER KEY WRONG SERVER DEP CONT EXISTS PAR ENV WORK RQST ABSENT BOTH ENV SAME TCB TCB ALREADY ASSOC CALLER NOT AUTH DEP ENV CALLER NOT AUTH PAR ENV CALLER NOT AUTH PAR ENV CONT EXISTS BAD ELT BAD LU62 TKN LEN NO RELATE BAD MON ENV BAD CONN	X'00000813' X'00000814' X'00000815' X'00000816' X'00000817' X'00000819' X'00000819' X'00000810' X'0000081C' X'0000081C' X'0000081E' X'0000081F' X'0000081F' X'00000820' X'00000821'
	X'00000822' X'00000823' X'00000824' X'00000825' X'00000826' X'00000828' X'00000829' X'00000829' X'00000828' X'00000828' X'00000828' X'00000820' X'00000820' X'00000822' X'00000825' X'00000825' X'00000830'
COLL SUSPENDED STATE INV NODATA RET NOT IN COMPAT MODE BAD ICS ALET MAX ENCLAVE USER KEY CONN TKN CLSFY AREA TOO BIG CLSFY PL TOO SMALL BAD ENCLAVE HOME NOT OWN CONN MISSING ACRO BAD SERV DI LEVEL MISMATCH PRIMARY NOT OWN CONN SERVICE NOT ENABLED	X'00000831' X'00000832' X'00000833' X'00000835' X'00000835' X'00000837' X'00000838' X'00000838' X'00000838' X'00000838' X'00000838' X'00000838' X'00000835' X'00000835' X'00000835' X'00000835'

XMEM MODE NO WLM CONNECT SELECT IN PROGRESS BADMONTKN_LISTLEN WRONG ENCLAVE NO USER KEY REG OTHER SPACE CONNECTED BAD WORK UNIT TOKEN WLM SERV BAD APPL WLM SERV BAD APPL WLM SERV BAD SSN WLM SERV BAD SST NOT AUTH CONNECT WLM SERV BAD TYPE WRONG EXEC TOKEN BEGIN ENV OUTSTANDING	X'00000841' X'00000842' X'00000843' X'00000845' X'00000846' X'00000846' X'00000846' X'00000848' X'00000848' X'00000848' X'0000084B' X'0000084B' X'0000084E' X'0000084E' X'0000084F'
BEGIN ENV OUTSTANDING SEC ENV OUTSTANDING EXEC TOKEN NOT CORRECT WLM QM BAD TYPE TOO MANY SELECT BAD NUM EU MAX BAD NUM EU MIN ALREADY IN ENCLAVE NO TE JOINED TCB ENCLAVE SUBTASK EXISTS SELECTED WORK ACTIVE NO SERV DAREA WRONG NUM EU MON ENV NOT HOME BAD NUM SYS BAD SYSTEM L	X'00000850' X'00000851' X'00000852' X'00000853' X'00000855' X'00000856' X'00000856' X'00000858' X'00000858' X'00000858' X'00000858' X'00000858' X'00000858' X'00000855' X'00000855' X'00000855' X'00000855'
NO SYSTEM L QUEUE NOT DEFINED NO PRIOR SELECT NO EXEC ENV SECONDARY WORK EXISTS ROUTING TABLE EXISTS DUPLICATE CNTL REG CNTL REG ALREADY REG MAX CNTL REGEXCEED SYS TYPE NOTREG GROUP NOT REG NO CNTL REG NO CR ROUTE TABLE NO CR GROUPS NOT CNTL REG	X'00000860' X'00000861' X'00000862' X'00000863' X'00000864' X'00000865' X'00000866' X'00000867' X'00000868'
INVALID SHUTDOWN BAD EXPORT TOKEN DID NOT EXPORT OR IMPORT FOREIGN ENCLAVE WRONG SRV LMT WRONG MNG TSK TKN IN DMS MCH NO CPU ONLINE DCM NOT INITIALIZED BAD NUM LIMIT MAX BAD NUM LIMIT MIN NO Q SERVER UNEXPECTED CALL WRONG AE LIMITS BAD NUM AESRVMAX	X'0000086F' X'00000870' X'00000871' X'00000872' X'00000873' X'00000874' X'00000876' X'00000876' X'00000877' X'00000878' X'00000878' X'00000878' X'00000878' X'00000878' X'00000878'
BAD REG TOKEN ENCLAVE PREVIOUSLY DELETED TOO MANY REGISTRATIONS NO STG REPORTING SUSP SYSEVENT NO WORK ELT NTFY NO WORK ELT RPT NO WORK ELT NO END TIME NO ARR TIME NO ARR TIME NO RES MGR SUSPENDED	X'00000880' X'00000881' X'00000882' X'00000C01' X'00000C03' X'00000C03' X'00000C04' X'00000C06' X'00000C06' X'00000C07' X'00000C08' X'00000C09' X'00000C0A'

STATE CHANGED	X ' 00000C0B '
CLASSIFY FAIL BAD CLSFY CDS NOT AVAIL CDS TOO SMALL ONE SYSTEM UNABLE NO GOAL MODE SYSTEMS POLICY NOT AVAIL NO WORK SHUTDOWN SERVER UNAVAIL SEC ENV CREATE FAILED SEC ENV CREATE FAILED SEC ENV CREATE FAILED NOT SEC AUTH CONNECT APPL NOT DEFINED APPL NOT SST SERVER NOT STARTED QMGR NOT ACTIVE	X'00000C0D' X'00000C0F' X'00000C10' X'00000C12' X'00000C13' X'00000C14' X'00000C16' X'00000C16' X'00000C17' X'00000C18' X'00000C18' X'00000C1A' X'00000C1B' X'00000C1B' X'00000C1D'
HIGHER VERSION LEVEL SERVER EXISTS DEP CLASSIFY FAIL NO MON ENV ERR APPL ENV QUIESCED IND LOCAL SYSTEM PROCNAME BLANK APPL ENV STOPPED ROUTER NOT ACTIVE FSV REQ INCOMPAT BAD SERVICE CLASS SV DEF ID WRONG DUPLICAT QUEUE TOKEN NOT CURRENT CANNOT ACCESS POLICY	X'00000C1E' X'00000C1F' X'00000C20' X'00000C22' X'00000C23' X'00000C24' X'00000C25' X'00000C26' X'00000C26' X'00000C28' X'00000C28' X'00000C28' X'00000C28' X'00000C28' X'00000C28' X'00000C28' X'00000C28'
BAD PERFORMANCE GROUP WRONG MODE SYSTEM SPACE DUPLICATE JOBS WRONG ASID NOT ELIGIBLE FOR SRV CLASS OTHER SUBSYS REG QUEUE NO SELECTION NOT SEC AUTH SERV REG STRUCTURE UNAVAILABLE STRUCTURE FULL UP LEVEL OBJECT TOO MANY SYSTEMS INVALID SUBSYSTEM STOP TASK	X'00000C2D' X'00000C2E' X'00000C2F' X'00000C30' X'00000C31' X'00000C33' X'00000C33' X'00000C35' X'00000C35' X'00000C36' X'00000C38' X'00000C39' X'00000C38' X'00000C38'
CONFIG FAILED ENTRY NOT PROCESSED TOO MANY SWITCHES LDE INVALID CDE INVALID SDE INVALID SDE INVALID SXDE INVALID CDE TABLE INVALID CDEX INVALID	X'00000C3C' X'00000C3D' X'00000F01' X'00000F02' X'00000F02' X'00000F03' X'00000F04' X'00000F05' X'00000F05' X'00000F05'

System action

See Workload Manager Services, SA22-7619.

User response

See Workload Manager Services, SA22-7619.

KO201941E EXCHANGE LAYER CALL FAILED -RETURN CODE rc

Explanation

An internal inter-program communication error occurred.

System action

Processing terminates.

User response

See KO2O1942E. Contact IBM support.

KO201942E EXCHANGE LAYER CALL FAILED -REASON CODE *rc*

Explanation

An internal inter-program communication error occurred.

System action

Processing terminates.

User response

See KO2O1941E. Contact IBM support.

KO201943E FUDA SERVICES LICENSE CHECK FAILED, EXITING (O2INITE)

Explanation

The OM PE FUDA service failed to verify the license during server initialization.

System action

Processing ends. If this message is preceded by message FPEV0137E, the license is not valid. If not, the security setup might have been done incorrectly.

User response

Ensure that the license FMID is installed properly and the security setup is correct.

KO2O1944I SQL PA ANALYSIS INITIATED (OSQPSQPI). REPORT=nnnnn PLAN=ppppppp PACKAGE=kkkkkkkk

Explanation

An SQL PA report has been generated for the current SQL statement.

User response

None.

K0201945I

NO ACTIVE SQL STATEMENT TEXT FOUND. REPORT NOT INITIATED. (OSQPSQPI)

Explanation

An attempt was made to initiate an SQL PA analysis from Active Thread display (panel ZSQL), EDM Snapshot (panel EDDM3), or Near Term history (panel ZHTCALL.), but there was no active SQL statement being displayed.

Reports can only be initiated when a current SQL statement is displayed.

User response

None.

KO2O1946I PERFORMANCE WAREHOUSE BUSY OR NOT STARTED. PRESS ENTER TO RETRY REQUEST (SQPSQPI)

Explanation

An attempt was made to initiate an SQL PA analysis from Active Thread display (panel ZSQL), EDM Snapshot (panel EDDM3), or Near Term history (panel ZHTCALL.), but the interface could not initiate the request with PWH.

User response

Ensure that PWH is properly configured for SQL PA using the Configuration Tool (formerly ICAT). If PWH has been properly configured, hit Enter to retry the request.

KO2O1947W NO REPORTS FOUND FOR CURRENT USER (O2OSQP)

Explanation

Option V was selected to display a list of SQL PA reports, but no reports were found that either had a creator ID equal to the current user ID or had a scope of Public.

User response

None.

KO2O1948I NO REPORT OUTPUT GENERATED FOR xxxxxxx (020SQP)

Explanation

No output was generated for the file selected. *xxxxxxxx* is one of the following: ANLREP, ANLQLM, ANLQTRC, ANLELOG. ANLLSQL, or JOBERR.

User response

Except for JOBERR, refer to the appropriate SQL PA documentation for information on how each file is generated. JOBERR is only available when an SQL PA report has a status of FAILED.

K0201949E	PERFORMANCE WAREHOUSE
	REQUEST FAILED (020SQP).
	variable message text

Explanation

ACTION IGNORED. REPORT NOT RUNNING

An attempt was made to cancel a report, but the report was no longer in RUNNING status.

ACTION IGNORED. REPORT HAS NOT COMPLETED

An attempt was made to view, delete or modify the scope of a report that has not yet completed.

SQL PA NOT CONFIGURED ON THIS SYSTEM

An attempt was made to initiate an SQL PA analysis from Active Thread display (panel ZSQL), EDM Snapshot (panel EDDM3), or Near Term history (panel ZHTCALL.), but the interface could not initiate the request with PWH.

REPORT NOT WITHIN SCOPE

An attempt was made to alter a report by someone other than the creator of the report. Only the creator of a report may modify or delete it.

REQUEST=rrrrrrr RETURN CODE=xxxxxxxx REASON CODE=xxxxxxxx

An internal error occurred during processing.

User response

ACTION IGNORED. REPORT NOT RUNNING None.

ACTION IGNORED. REPORT HAS NOT COMPLETED

Wait for the report to complete before performing the action.

SQL PA NOT CONFIGURED ON THIS SYSTEM

Ensure that PWH is properly configured for SQL PA using the Configuration Tool (formerly ICAT).

REPORT NOT WITHIN SCOPE

None.

REQUEST=rrrrrrr RETURN CODE=xxxxxxx REASON CODE=xxxxxxxx

Contact IBM support.

K0201950E PWH/CAF SUBTASK FAILURE

Explanation

An internal error occurred during processing and an SVC dump has been generated.

Contact IBM support.

K0201957E NO ENTRY FOUND FOR IFCID nnnn

Explanation

No entry found for IFCID *nnnn*, where *nnnn* could be 0197.

User response

Contact IBM support.

KO201958E NO DATA ADDRESS FOUND FOR IFCID nnnn

Explanation

No data address found for IFCID *nnnn* where *nnnn* could be 0197.

User response

Contact IBM support.

K0201959E NO DB2 MESSAGE nnnn

Explanation

No DB2 Message *nnnn*, where *nnnn* could be an address or a counter value.

User response

Contact IBM support.

KO2O1961W Not a Data Sharing Group - G option not valid

Explanation

In the information line after the DB2 subsystem name G for group mode may only be entered for subsystems that are members of a data sharing group.

System action

The field is set to value S for a single DB2.

User response

Enter group code G only for data sharing group members.

KO2O1962I Group mode must be S or G

Explanation

In the information line after the DB2 subsystem name only G for group mode or S for a single DB2 might be entered.

System action

The field is set to value S for a single DB2.

User response

Enter group code S or G.

```
KO201963E OMEGAMON Server subtask
PESERVER not active.
```

Explanation

The PESERVER subtask is not active. It might have been stopped during initialization with the following command:

/F <STC_Name>, P PESERVER

Or the START PESERVER command was not executed, or it failed.

System action

Monitoring is not available.

User response

Start the PESERVER subtask by using the following command:

/F <STC_Name>, S PESERVER

Ensure that the message FPEV0000I appears during initialization.

KO2O1368E NEAR-TERM HISTORY DATA COLLECTOR - INVALID RECORD RECEIVED

Explanation

An IFI record with a length longer than expected or zero has been received.

System action

The record is skipped and processing continues with the next record.

User response

None.

KO2O1964I Backlevel Near-Term History data set(s) detected. Resetting.

Explanation

Near-term history VSAM data sets from a previous version of Near-Term History Data Collector were

found. These data sets are not compatible with the current Near-Term History Data Collector.

System action

The near-term history VSAM data sets are cleared and the Near-Term History Data Collector will start.

User response

None.

K0201965I Number of threads displayed truncated, LROWS limit value of nnnn exceeded (source)

Explanation

The number of threads running in DB2 is larger than the LROWs value (*nnnn*) used. *source* is the source module returning this message.

System action

The number of DB2 threads is truncated by the collector to adhere to the requested LROWs limit and

KO2R - Capture Server messages

K02R0010E SERVER PARAMETERS NOT VALID K02R0012E CANNOT SET UP ENVIRONMENT Explanation Explanation The capture server component could not initialize a The capture server component could not initialize a server component because of invalid linkage server component because of program environment parameters. errors. System action System action The capture server component terminates. The capture server component terminates. User response User response Contact IBM support. Contact IBM support. K02R0011E K02R0013E STORAGE UNAVAILABLE FOR **CANNOT SET RECOVERY ENVIRONMENT** STACK Explanation Explanation The capture server component could not initialize a The capture server component could not initialize a server component because of recovery environment server component because of a shortage of virtual errors. storage. System action

The capture server component terminates.

User response

Contact IBM support.

to avoid long response times. The threads being displayed are in random order as received by the DB2 IFI READS call that is issued by the OMEGAMON Collector PE Server subtask.

User response

Use appropriate filtering to limit the data in the thread summary displays. For example, by specifying a specific plan name (PLAN) or authorization ID (AUTHID) in panel ZFILT, the thread data is filtered in DB2 and only the qualifying threads are shown.

You can retain filter specifications in a user profile, or use an existing profile at logon time by using the "data(user=xx)" logon option, where xx is the profile name. For example, the command logon applid(ipomd2c) data(user=MT,LROWS=500) opens a session that shows up to 500 threads (LROWS=500) and use the user profile "MT" (user=MT). For more information, see the ZFILT panel help.

System action

The capture server component terminates.

User response

Contact IBM support.

KO2R0021U ENVIRONMENT NOT SUPPORTED module FOR ROUTINE routine

Explanation

The capture server component could not load the indicated module when calling the indicated routine because the operating system environment is not supported.

System action

The capture server component terminates.

User response

Contact IBM support.

KO2R0022U CANNOT LOAD MODULE module FOR ROUTINE routine

Explanation

The capture server component could not load the indicated module when calling the indicated routine because the load module was not found.

System action

The capture server component terminates.

User response

Contact IBM support.

KO2R0023U CANNOT INITIALIZE LOAD MODULE module FOR ROUTINE routine

Explanation

The capture server component detected an initialization error in the indicated module when calling the indicated routine.

System action

The capture server component terminates.

User response

Contact IBM support.

K02R0024U	VECTORS NOT SET BY
	INITIALIZATION PROGRAM
	module FOR ROUTINE routine

Explanation

The capture server component detected an initialization error for the indicated module when

calling the indicated routine. The program vectors were not correctly set by the initialization routine.

System action

The capture server component terminates.

User response

Contact IBM support.

KO2R0100I DRIVER INITIALIZED

Explanation

The capture server component is initialized.

System action

Processing continues.

User response

None.

KO2R0101E DRIVER INIT FAILED - RS reason1 RI reason2 LR return

Explanation

The capture server initialization request failed.

RS reason1

Reason code.

RI reason2

Additional reason information.

LR return

Lower routine return code.

System action

Processing terminates.

User response

Contact IBM support.

KO2R0102I DRIVER TERMINATED

Explanation

The capture server component has terminated.

System action

Processing terminates.

User response

None.

KO2R0103E DRIVER TERM FAILED - RS reason1 RI reason2 LR return

Explanation

The capture server termination request could not terminate normally.

RS reason1

Reason code.

RI reason2

Additional reason information.

LR return

Lower routine return code.

System action

Processing terminates.

User response

Contact IBM support.

KO2R0104W SET NOT STARTED (reason) - set name

Explanation

The capture server start request failed for the indicated set name for one of the following reasons:

SET NOT FOUND

The indicated capture container set name was not found.

SET ALREADY STARTED

The indicated capture container set name was already started.

System action

Processing continues.

User response

Contact IBM support.

KO2R0105I SET STARTED - set name connect id

Explanation

The capture server start request is completed for the indicated SET name and connect ID.

System action

Processing continues.

User response

None.

KO2R0107I SET STOPPED - set name connect id

Explanation

The capture server resources for the indicated SET name and connect ID have been released/stopped.

System action

Processing continues.

User response

None.

KO2R0108W SET NOT STARTED (NO CONTAINERS STARTED) - set name connect id

Explanation

The capture server resources for the indicated SET name and connect ID were not allocated/started.

System action

Processing continues.

User response

None.

KO2R0109W SET STARTED (ONE OR MORE CONTAINERS NOT STARTED) - set name connect id

Explanation

The capture server resources for the indicated SET name and connect ID were not completely allocated/ started.

System action

Processing continues.

User response

None.

KO2R0110E SET TERMINATION FAILED - set name connect id

Explanation

The capture server resources for the indicated SET name and connect ID could not be successfully terminated.

System action

Processing terminates.

User response

None.

KO2R0111W SET NOT STARTED (NO DATA AVAILABLE - set name connect id

Explanation

The capture server resources for the indicated SET name and connect ID were started for Read access, but there was no capture data available.

System action

Processing continues.

User response

None.

KO2R0112I FORMAT STARTED FOR DATA SET - Data Set Name

Explanation

A new linear data set is formatted so it can be used by the Near Term History collector.

KO2R0120E NO OUTPUT DATA SETS AVAILABLE FOR CONTAINER name

Explanation

The capture server has detected that no capture output data sets are available for the indicated container.

System action

Processing continues.

User response

Verify that archival jobs have been completed for all full capture data sets.

KO2R0121W CONTAINER NOT STARTED FOR name - reason

Explanation

The capture server could not start the indicated container for one of the following reasons:

NO DATA AVAILABLE

The container was started for Read access, but no data was available.

NO DATA SETS STARTED

No data sets started because of errors encountered with capture data sets.

PWTR ATTACH FAILED

Unable to attach the PWTR subtask.

UNABLE TO INIT OUTPUT

Unable to initialize output.

System action

Processing continues.

User response

Perform the action that corresponds to the indicated reason.

```
KO2R0123E START FAILED FOR DATA SET
dsname - reason
```

Explanation

The capture server could not start the indicated capture data set for one of the following reasons:

ALLOCATION FAILED return code

The indicated data set could not be dynamically allocated.

NOT AUTHORIZED FOR UPDATE

The user does not have Update access to the data set.

NOT AUTHORIZED FOR READ

The user does not have Read access to the data set.

OPEN FAILED - CHECK DS TYPE

The data set may not be a linear data set; check the data set organization type.

DATA SET IS NOT LINEAR

The capture data set is not a linear data set.

PRIMARY EXTEND IS TOO SMALL

The capture data set is a linear data set; however the indexes and data portions could not be built.

DIV ERROR return code reason code

Data-in-virtual request failed with the indicated return and reason codes.

DATA SET IS ALREADY IN USE

An attempt to start the data set for Update access failed because the data set is already being used for Update access.

System action

The start request is terminated.

Perform the action that corresponds to the indicated reason:

ALLOCATION FAILED return code

Correct the data set name, and restart the capture server.

NOT AUTHORIZED FOR UPDATE

Verify that the proper authority is given to the data set.

NOT AUTHORIZED FOR READ

Verify that the proper authority is given to the data set.

OPEN FAILED - CHECK DS TYPE

Check the data set organization; the data set must be defined as a linear VSAM data set.

DATA SET IS NOT LINEAR

Specify the name of a linear data set, and restart the capture server.

PRIMARY EXTEND IS TOO SMALL

Use a larger data set.

DIV ERROR return code reason code

Verify that the data set is a linear VSAM data set. If it is, contact IBM support. Otherwise, redefine the data set as a linear data set.

DATA SET IS ALREADY IN USE

Verify that the data set is correctly being used by the capture server.

KO2R0124W WARNING FOR DATA SET dsname - 3390 TRK SIZE USED device type

Explanation

The capture server started the data set, but the data set is on an unknown device type. This may cause a performance degradation.

System action

Processing continues.

User response

Contact IBM support.

KO2R0125W STOP FAILED FOR DATA SET dsname - reason

Explanation

The capture server could not successfully stop the indicated data set for one of the following reasons:

DEALLOC FAILED return code

The dynamic deallocation failed.

DIV ERROR return code reason code

Data-in-virtual request failed with the indicated return and reason codes.

System action

Processing continues, but all resources for the data set may not be released.

User response

Contact IBM support.

KO2R0126W VALIDATE FAILED FOR DATA SET dsname - reason

Explanation

The capture server could not successfully validate the indicated capture data set for one of the following reasons:

DUPLICATE VALIDATION TIME

A duplicate validation time exists. This may be the result of a duplicate data set. The data set can be archived; the data set is not available for interactive retrieval.

XID# IS OUT OF SYNC

The internal index directory XID# is not synchronized with the control block XCI#. This may be the result of a system outage. The data set can be archived; the data set is not available for interactive retrieval.

XIB# IS OUT OF SYNC

The current index block XIB# is not synchronized with the control block XCI#. This may be the result of a system outage. The data set can be archived; the data set is not available for interactive retrieval.

XCI# IS CORRUPTED

The control block XCI# is corrupted. The data set is not usable.

XID# IS CORRUPTED

The current index directory block XID# is corrupted. The data set is not usable.

XIB# IS CORRUPTED

The current index block XIB# is corrupted. The data set is not usable.

DECOMPRESS IS UNAVAILABLE

The data set contains compressed data and the data set is being accessed from an MVS/XA system. The IBM data expansion service load module CSRCEXA cannot be loaded. The procedure for making the load module available is documented in the MVS/ESA Application Development Guide. The data set is not usable.

DATA SET VERSION UNSUPPORTED

The capture data set is at an unsupported version. See message KO2R0131E. Verify that the most recent maintenance is applied to all product components. The data set is not usable.

System action

Processing continues.

User response

Contact IBM support.

KO2R0127E FORMAT FAILED FOR DATA SET dsname - PRIMARY EXTENT IS TOO SMALL

Explanation

The capture server could not format the capture data set *dsname* because the primary extent is below the minimum size.

System action

Processing terminates; the data set is not used.

User response

Redefine the capture data set with a primary size of a least 3 cylinders, 45 tracks, or 370K, and restart the capture server.

KO2R0128I CAPTURING OUTPUT ON DATA SET dsname

Explanation

The capture server has selected the indicated capture data set for output.

System action

Processing continues.

User response

None.

KO2R0129I CAPTURE DATA SET HAS BEEN RESET FOR REUSE - dsname

Explanation

The capture server has reset the indicated capture data set for reuse.

System action

Processing continues.

User response

None.

KO2R0130E DUPLICATE OBJECT ON DATA SET dsname - object version

Explanation

The capture server has detected that the capture data set has a duplicate object and version that exists in other data sets, but the data description does not match all other capture data sets.

System action

Processing terminates.

User response

Contact IBM support.

KO2R0131E VERSION OF CAPTURE DATA SET NOT SUPPORTED - DATA SET version1 CAPTURE version2

Explanation

The capture server has detected that the capture data set was created, but it is at an unsupported version. The format version of the capture data set is *version1*; the latest version supported by the current capture module is *version2*.

System action

Processing terminates.

User response

Contact IBM support.

KO2R0132W CAPTURING OUTPUT ON LAST AVAILABLE DATA SET FOR CONTAINER name

Explanation

The capture server is capturing output on the last available data set.

System action

Processing continues.

User response

Verify that all full capture data sets are archived.

KO2R0133I CAPTURE DATA SET IS REUSABLE - dsname

Explanation

The capture server has detected that the indicated capture data set is now reusable.

System action

Processing continues.

User response

None.

KO2R0134E VSAM OBJECT DEFINITION CHANGED. PLEASE R-ECREATE VSAM DATASET(S). RC=12

Explanation

The VSAM object definition has changed after installation of PTF UK26200.

System action

Processing continues.

User response

Re-create H2 VSAM data sets by using the sample JCL described in the README file accompanying the PTF.

KO2R0135E CAPTURE OPEN OBJECT FAILURE - RC=retcode, msgText

Explanation

An internal error occurred.

System action

An SVC dump was generated.

User response

Send the SVC dump with *retcode* and *msgText* to IBM support center.

KO2R0140W SWITCHING FROM DATA SET dsname - reason

Explanation

The capture server is switching from the indicated capture data set for one of the following reasons:

DATA SET IS FULL

The capture data set cannot be extended.

OBJECT DIRECTORY IS FULL

No more objects can be contained in the data set.

INDEX DIRECTORY IS FULL

All usable space in the index directory blocks are used.

USER REQUEST

A dynamic request for switch has been requested.

System action

Processing continues.

User response

Perform the action that corresponds to the indicated reason:

DATA SET IS FULL

None.

OBJECT DIRECTORY IS FULL Contact IBM support.

INDEX DIRECTORY IS FULL None.

USER REQUEST

None.

KO2R0141W SWITCH IS REJECTED. CAPTURE SERVER IS TERMINATING

Explanation

The capture server switch request was rejected because the capture server is terminating.

System action

Processing continues.

User response

None.

KO2R0142W USER SWITCH REQUEST REJECTED. NOT CURRENTLY CAPTURING OUTPUT TO CONTAINER name

Explanation

The capture server user switch request was rejected because the capture server is not currently capturing output for the indicated container.

System action

Processing continues.

User response

None.

K02R0143W

3W USER SWITCH REQUEST REJECTED. CURRENT OUTPUT DATA SET IS EMPTY FOR CONTAINER name

Explanation

The capture server user switch request was rejected because the current capture data set is empty.

System action

Processing continues.

User response

Stop the capture server if the data set must be deallocated.

KO2R0200E DIV I/O ERROR. DATA SET dsname. DIV ERROR return code reason code

Explanation

Data-in-virtual request failed with the indicated return and reason codes.

System action

Processing terminates.

User response

Contact IBM support.

KO2R0201E CAPTURE DATA SET TRUNCATED. SOC1 ABEND IN PROGRESS. SAVE THE DUMP AND CALL IBM SUPPORT

Explanation

Internal error.

System action

Processing terminates.

User response

Contact IBM support.

KO2R0900E ERROR DETECTED BY module Sxxxx Uuuuu RC=yyyyyyyy PSW=pppppppp pppppp AT routine +offset level

Explanation

An abend has been detected by a capture server component.

module

Module affected.

Sxxxx

System abend code.

Uuuuu

User abend code.

RC=yyyyyyy

Reason code.

AT routine +offset

Module in error and its offset.

level

Maintenance level of the module in error.

System action

Processing terminates.

User response

Contact IBM support.

KO2R1142E VSAM ERROR: *n* ON *m* RETURN CODE=*rc* REASON CODE=*rs* FDBK=*x*

Explanation

The capture server could not write on the VSAM data set.

System action

Processing terminates.

User response

None.

KO2R1146E ALLOCATION FAILED, DSN: dsname REASON CODE: rs

Explanation

The dynamic allocation of the named data set failed. The supervisor call instruction (SVC) 99 returned with the named reason code.

System action

Processing terminates.

User response

See MVS Messages and Codes for more information.

KO2R1147E ATF CAPTURE ERROR: n ON m RETURN=rc REASON=rs INFO=info

Explanation

The capture server could not write on the VSAM data set.

System action

Processing terminates.

User response

None.

KO2R1150I NUMBER OF TRACE RECORDS WRITTEN: n

Explanation

The Application Trace Facility (ATF) successfully wrote *n* trace records.

System action

None.

User response

None.

KO2R1151I NUMBER OF UOW RECORDS WRITTEN: n

Explanation

The Application Trace Facility (ATF) successfully wrote *n*Unit of Work (UOW) records.

System action

None.

User response

None.

KO2R1152I NUMBER OF TRACE RECS LOST DUE TO VSAM TASK: *n*

Explanation

The Application Trace Facility (ATF) lost *n* trace records produced by DB2 because of high volume.

System action

None.

User response

Use selection criteria that restrict the volume of records to be captured by the ATF.

KO2R1153I NUMBER OF UOW RECS LOST DUE TO VSAM TASK: *n*

Explanation

The Application Trace Facility (ATF) lost *n*Unit of Work (UOW) records because of high volume UOWs in DB2.

System action

None.

User response

Use selection criteria that restrict the volume of records to be captured by the ATF.

KO2R1154I NUMBER OF TRACE RECS LOST DUE TO IFCARLC: *n*

Explanation

Data loss occurs when the buffer fills before the monitor program can obtain the data. DB2 does not wait for the buffer to be emptied, but, instead, informs the monitor program on the next READA request (in the IFCARLC field of the IFCA) that the data has been lost.

System action

None.

User response

Have a high enough dispatching priority that the application can be posted and then issue the READA request before significant data is lost.

KO2R1155I DSN USED FOR CAPTURE : dsname

Explanation

A user has captured an application trace to data set *dsname*.

System action

The trace is completed.

User response

None.

KO2R0247W Capture Server Failure - Invalid start or end times

Explanation

A near-term history record that was being written did not pass the date validity checks. The thread start or end date was zero, or the end data was greater than the start date.

System action

The record is skipped and not written to the near-term history data set and processing continues with the next record.

User response

None.

KO2R136E Capture object open failure -Description mismatch. Redefine file

Explanation

Near-term history files were created by a previous maintenance level of OMEGAMON. The VSAM files must be deleted and redefined.

System action

The Near-Term History Data Collector terminates.

User response

Redefine the VSAM files.

KO2R137E Capture object open failure -Server terminating

Explanation

The Near-Term History Data Collector has terminated.

System action

The Near-Term History Data Collector terminates.

User response

Contact IBM support.

KO2R138E Capture server failure - Unable to create object - Object not defined to container

Explanation

The Near-Term History Data Collector has terminated.

System action

The Near-Term History Data Collector terminates.

User response

Contact IBM support.

KO2R139E Capture server failure - Unable to create object - Storage unavailable

Explanation

The Near-Term History Data Collector has terminated.

System action

The Near-Term History Data Collector terminates.

User response

Contact IBM support.

KO2R240E	Capture server failure - Container
	is not initialized for output

Explanation

The Near-Term History Data Collector has terminated.

System action

The Near-Term History Data Collector terminates.

User response

Contact IBM support.

KO2R241E Capture object open failure - Data set not found

Explanation

The Near-Term History Data Collector has terminated.

System action

The Near-Term History Data Collector terminates.

User response

Check the configuration.

KO2R242E Capture server failure - Data set is not initialized for read

Explanation

The Near-Term History Data Collector has terminated.

System action

The Near-Term History Data Collector terminates.

Contact IBM support.

KO2R243E Capture server failure - Invalid area parameter

Explanation

The Near-Term History Data Collector has detected an invalid parameter.

System action

The Near-Term History Data Collector skips processing this request. A dump is produced.

User response

Contact IBM support.

KO2R244E Capture server failure - Invalid area length parameter

Explanation

The Near-Term History Data Collector has detected an invalid length.

System action

The Near-Term History Data Collector skips processing this request. A dump is produced.

User response

Contact IBM support.

KO2R245E Capture server failure - No user buffers

Explanation

The Near-Term History Data Collector has terminated.

System action

The Near-Term History Data Collector terminates.

User response

Contact IBM support.

KO2R246E Capture server failure - Invalid access path not open for input

Explanation

The Near-Term History Data Collector has terminated.

System action

The Near-Term History Data Collector terminates.

User response

Contact IBM support.

KO2R247E	Capture server failure - Invalid
	start or end times

Explanation

The Near-Term History Data Collector has detected a record with an invalid time.

System action

The Near-Term History Data Collector skips processing this record. A dump is produced.

User response

Contact IBM support.

Explanation

The Near-Term History Data Collector has terminated.

System action

The Near-Term History Data Collector terminates.

User response

Contact IBM support.

```
KO2R249E Capture server failure - Invalid
argument list detected
```

Explanation

The Near-Term History Data Collector has terminated.

System action

The Near-Term History Data Collector terminates.

User response

Contact IBM support.

KO2R250E Capture server failure - Cannot obtain retrieve buffer

Explanation

The Near-Term History Data Collector has terminated.

System action		System action		
The Near-Term History Data Collector terminates.		The Near-Term History Data Collector terminates.		
User response		User response		
Contact IBM support.		Contact IBM support.		
K02R251E	Capture server failure - Invalid sequence return area	K02R255E	Capture server failure - User request abended	
Explanation		Explanation		
The Near-Term History Data Collector has terminated.		The Near-Term History Data Collector has terminated.		
System action		System action		
The Near-Term H	listory Data Collector terminates.	The Near-Term History Data Collector terminates.		
User response		User response		
Contact IBM sup	port.	Contact IBM support.		
K02R252E	Capture server failure - Invalid data return area	K02R256E	Capture server failure - Disconnect failed. Already disconnected	
Explanation		Explanation		
The Near-Term H	listory Data Collector has terminated.	The Near-Term History Data Collector has terminated.		
System action		System action		
The Near-Term History Data Collector terminates.		The Near-Term History Data Collector terminates.		
User response		User response		
Contact IBM support.		Contact IBM support.		
K02R253E	Capture server failure - Invalid qualify subtype	K02R257E	Capture server failure - Primary path failed to close	
Explanation		Explanation		
The Near-Term H	listory Data Collector has terminated.	The Near-Term History Data Collector has terminated.		
System action		System action		
The Near-Term H	listory Data Collector terminates.	The Near-Term History Data Collector terminates.		
User response		User response		
Contact IBM support.		Contact IBM support.		
K02R254E	Capture server failure - Invalid path type for request not open for output	K02R258E	Capture server failure - Unable to obtain argument list area	
- -		Explanation		
Explanation The Near-Term History Data Collector has terminated.		The Near-Term History Data Collector has terminated.		
		System action		

User response	K02R261E Capture server failure - Invalid	
Contact IBM support.	version return area	
KO2R259E Capture server failure - Invalid	Explanation	
maximum record parameter	The Near-Term History Data Collector has terminated.	
Explanation	System action	
The Near-Term History Data Collector has terminated.	The Near-Term History Data Collector terminates.	
System action	User response	
The Near-Term History Data Collector terminates.	Contact IBM support.	
User response	KO2R262E Capture server failure - Invalid	
Contact IBM support.	request type	
KO2R260E Capture server failure - Invalid	Explanation	
object return area	The Near-Term History Data Collector has terminated.	
Explanation	System action	
The Near-Term History Data Collector has terminated.	The Near-Term History Data Collector terminates.	
System action	User response	
The Near-Term History Data Collector terminates. User response	Contact IBM support.	

Contact IBM support.

KO2S - Storage Manager messages

K02S0500E	OSNP SDUMPX Failure. RC: XXXXXXXX	K02S0501E	GCAM Primary-Level Name/Token pair CREATE failure. RC: XXXXXXXX	
Explanation				
The SDUMPx service request failed. The SDUMPx macro return codes and reason codes are documented in the z/OS MVS Programming: Authorized Service Manuals.		Explanation		
		A Create Name/Token Pair failure occurred during a primary-level name/token request.		
For example:		System action		
RC: 00000B08 Return code: X'08' Reason code: X'08''		The OMPE subtask terminates with abend code S0C3.		
		User response		
The SDUMPx macro FAILRC parameter is specified.		Contact IBM support.		
System action		K02S0503I	GCAM primary-level Name/Token pair created.	
The SVCDUMP i	s not generated.			
		Explanation		
User response Investigate the reason for the abend. Contact IBM		A Create Name/Token Pair request for a primary-level name/token pair was successful.		

Investigate the reason for the abend. Contact IBM Support to report the problem.

None.

KO2S0504E GCAM primary-level Name/Token RETRIEVE failure. RC: XXXXXXXX

Explanation

A Retrieve Name/Token Pair failure occurred for a primary-level name/token pair request.

System action

The OMPE subtask terminates with abend code S0C3.

User response

Contact IBM support.

K02S0505E	GCAM primary-level Name/Token	
	DELETE failure. RC: XXXXXXXX	

Explanation

A Delete Name/Token Pair failure occurred for a primary-level name/token pair request.

System action

The OMPE subtask terminates with abend code S0C3.

User response

Contact IBM support.

KO2S0506E GCAM Primary-Level Name/Token request failure

Explanation

The Name/Token request is invalid.

System action

The OMPE subtask terminates with abend code S0C3.

User response

Contact IBM support.

KO2S0507I GCAM Primary-Level Name/Token pair deleted.

Explanation

The Delete Name/Token Pair request was successful.

User response

None.

K02S0508E (

OSNP LMOD: xxxxxxx, CSECT: xxxxxxx, OFFSET: xxxxxx

Explanation

The SDUMP*x* service request failed for the specified symptom record. Review message KO2S0500E.

System action

The SVCDUMP is not generated.

User response

Contact IBM support.

KO2S0509E SDMP LMOD: xxxxxxx, CSECT: xxxxxxxx, OFFSET: xxxxxx

Explanation

The SDUMP*x* service request failed for the specified symptom record. Review message KO2S0550E.

System action

The SVCDUMP is not generated.

User response

Contact IBM support.

KO2S0510I DSPM Dataspace XXXXXXXX created

Explanation

The indicated data space was successfully created.

User response

None.

KO2S0511E DSPM DSPSERV Request Failure. (SCOPE = COMMON) RC: XXXXXXXX

Explanation

A DSPSERV CREATE failure occurred for a SCOPE=Common data space request.

System action

The OMPE subtask terminates with abend code S0C3.

User response

Contact IBM support.

KO2S0512E DSPM DSPSERV Request Failure. (SCOPE = ALL) RC: XXXXXXXX

Explanation

A DSPSERV CREATE failure occurred for a SCOPE=ALL data space request.

System action

The OMPE subtask terminates with abend code S0C3.

User response

Contact IBM support.

KO2S0513E DSPM DSPSERV Request Failure. (SCOPE = SINGLE) RC: XXXXXXXX

Explanation

A DSPSERV CREATE failure occurred for a SCOPE=SINGLE data space request.

System action

The OMPE subtask terminates with abend code S0C3.

User response

Contact IBM support.

KO2S0514E DSPM ALESERV PASN-AL ADD Failure. RC: XXXXXXXX

Explanation

An ALESERV ADD failure occurred for a PASN-AL request.

System action

The OMPE subtask terminates with abend code S0C3.

User response

Contact IBM support.

KO2S0515E DSPM ALESERV DU-AL ADD Failure. RC: XXXXXXXX

Explanation

An ALESERV ADD failure occurred for a DU-AL request.

System action

The OMPE subtask terminates with abend code S0C3.

User response

Contact IBM support.

KO2S0516I DSPM Dataspace XXXXXXXX deleted

Explanation

The indicated data space was successfully deleted.

User response

None.

KO2S0517E DSPM DSPSERV XXXXXXXX DELETE Failure. RC: XXXXXXXX

Explanation

A DSPSERV DELETE failure occurred for the indicated data space.

System action

The OMPE subtask terminates with abend code S0C3.

User response

Contact IBM support.

KO2S0518I DSPM Dataspace XXXXXXXX added to PASN-AL

Explanation

The indicated data space was successfully added to the PASN-AL.

User response

None.

KO2S0519I DSPM Dataspace XXXXXXXX added to DU-AL

Explanation

The indicated data space was successfully added to the DU-AL.

User response

None.

KO2S0520E DSPM Dat access lis

DSPM Dataspace XXXXXXXX access list DELETE Failure. RC: XXXXXXXX

Explanation

A ALESERV DELETE failure occurred for the indicated data space.

System action

The OMPE subtask terminates with abend code S0C3.

User response		Explanation		
Contact IBM support.		The request to obtain a set of latches failed.		
K02S0522E	DSPM TCBTOKEN Service failures. RC: XXXXXXXX	System action		
Exploration		The OMPE subt	ask terminates with abend code S0C3.	
Explanation A TCBTOKEN failure occurred for the TYPE=JOBSTEP		User response		
request.		Contact IBM support.		
System action		K02S0527E	LTCH Latch Set RELEASE Failure. RC: XXXXXXXX	
The OMPE subtas	sk terminates with abend code S0C3.			
User response		Explanation		
Contact IBM sup	port.	The request to release a set of latches failed.		
K02S0523I	LTCH Latch Set created.	System action		
		The OMPE subt	The OMPE subtask terminates with abend code S0C3.	
Explanation		User response		
The request to cr	eate a set of latches was successful.	Contact IBM support.		
User response		K02S0528E	LTCH Latch Set PURGE Failure.	
None.			RC: XXXXXXXX	
K02S0524I	LTCH Latch Set previously defined.	Explanation		
Explanation		The request to purge a set of latches failed.		
A Latch Create re	quest was previously defined.	System action		
System action		The OMPE subtask terminates with abend code S0C3.		
None.				
User response		User response Contact IBM support.		
None.		K02S0529I LTCH Latch Set purged.		
K02S0525E	LTCH Latch Set CREATE Failure.	K02303271	Eren Laten Set pulged.	
NO230323L	RC: XXXXXXXX	Explanation		
Frank and the second		The request to purge a set of latches was successful.		
Explanation		User response		
The request to create a set of latches failed.		None.		
System action		K02S0550I	SDMP SDUMPX Failure. RC:	
The OMPE subtask terminates with abend code S0C3.			XXXXXXXX	
User response		Explanation		
Contact IBM support.		The SDUMPx service request failed.		
K02S0526E	LTCH Latch Set OBTAIN Failure. RC: XXXXXXXX	System action		
		The SVCDUMP is not generated.		

Contact IBM support.

KO2S0551E SDMP Latch Services OBTAIN Failure. RC - XXXXXXXX

Explanation

The request to obtain a set of latches failed.

System action

The OMPE subtask terminates with abend code S0C3.

User response

Contact IBM support.

KO2S0552E SDMP Latch Services RELEASE Failure. RC - XXXXXXXX

Explanation

The request to release a set of latches failed.

System action

The OMPE subtask terminates with abend code SOC3.

User response

Contact IBM support.

KO2S0553E IFI INITIALIZATION FAILURE. TCB: </V1> DB2: </V2> RC: </V3>

Explanation

An error occurred during the IFI initialization process.

System action

Processing continues, but IFI processing for the indicated DB2 subsystem is terminated.

User response

Contact IBM support.

KO2S0554E IFI EXCHANGE LAYER REQUEST FAILURE. TCB: <V1> DB2: <V2> RC: <V3>

Explanation

An error occurred during the IFI Exchange Layer process.

System action

Processing continues, but IFICID data will not be available, and the symptoms might persist for the indicated DB2 subsystem.

User response

Contact IBM support.

KO2S0555E IFI FUDA REQUEST FAILURE. TCB: <V1> DB2: <V2> RC: <V3>

Explanation

An error occurred during the IFI FUDA Service process.

System action

Processing continues, but IFI processing for the indicated DB2 subsystem is terminated.

User response

Contact IBM support.

KO2S0556I CIFIMODE=IRB REQUEST BYPASSED. TCB: <V1> DB2: <V2>

Explanation

The DB2 subsystem ID is not recognized.

System action

Processing continues, but IFI processing for the indicated DB2 subsystem is bypassed.

User response

None.

K02S0557I

CIFIMODE=IRB TARGET TCB: <V1> DB2: <V2>

Explanation

For information only.

System action

None.

User response

None.

KO2S0558E OSNP SDUMPx Failure.

Explanation

A SDUMP(x) request failed. Message KO2S0500E contains the corresponding return code and reason code.

There is a large number of reasons why the SDUMP(x) request failed. The following list contains some of the most common reasons and explanations:

X'02' – Dump in Progress

On this system, another SVC dump is currently in the capture phase.

X'03' – CHNGDUMP Suppress

In a CHNGDUMP operator command, DUMP=NO is specified to suppress the taking of dumps.

X'04' - SLIP NODUMP

For this ABEND CODE, a SLIP trap indicates that the dump is to be suppressed.

KO2X - Cross-Memory Module messages

X'0B' – DAE Suppress

The dump is suppressed by MVS DAE.

X'3E' – MAXSPACE Exceeded

The maximum amount of storage for dump captures exceeded. You might want to increase the value for the CHNGDUMP option MAXDUMP.

X'46' – AUX Storage Exceeded

The MVS threshold of available auxiliary storage exceeded. All dumps are supressed until more than 35% of system wide AUX storage is available.

System action:

The SDUMP(x) dump request failed.

User response

Check the messages for the reason why the request might have failed and consider the appropriate actions.

K02X0450I INITIALIZING COMMON Explanation SERVICES An informational message. COMMON SERVICES PARTIALLY K02X0454I **Explanation** TERMINATED An informational message. K02X0451I SUBSCRIBING COMMON Explanation SERVICES An informational message. K02X0455S **COMMON SERVICES Explanation INITIALIZATION FAILED** An informational message. K02X0452I Explanation **TERMINATING COMMON** SERVICES A fatal error has occurred. Explanation **User response** An informational message. Contact IBM support. K02X0453I UNSUBSCRIBING COMMON SERVICES

KO2Z - OMEGAMON PE Subsystem messages

KO2Z abend codes

KO2Z messages might be accompanied by the following abend codes:

Abend code

U2008

The current OMPE subsystem function terminated abnormally. Locate message KO2Z999E in the SYSLOG or OMPE Server job log to identify the reason code associated with this failure.

KO2Z return codes

KO2Z messages might be accompanied by the following return codes:

Return code

0000

Request successful.

0004

OMEGAMON XE for DB2 PE return code.

8000

Subsystem function failed.

0012

Request terminated abnormally.

0016

Unexpected ABEND occurred

0020

Internal failure occurred

0028

OMPE Collector request failed.

0256

OMPE/XCF failure occurred

KO2Z reason codes

KO2Z messages might be accompanied by the following reason codes:

Reason code

0000

Successfully completed.

0004

Invalid subsystem name specified.

8000

OMPECT structure not found in system-level name/token pair.

0011

OMPECT validity check error.

0016

OMPE subsystem failed.

0020

OMPE subsystem is inactive.

0024

Mutually exclusive INITPARM parameters specified.

0028

One or more INITPARM parameters are not valid.

0032

Module OMPELIB cannot open the TKANMOD library.

0036

ECSA storage obtain error.

0040

Dynamic allocation error trying to allocate data set specified in INITPARM parameter DSN=name.

0044

Incorrect input parameter string specified with the VARY OMPE, REFRESH command request.

OMPEMGS/LINKAGE=PC must be called within the OMPE Collector address space.

0052

JCL parameter data not specified with the utility PARM= JCL keyword.

0056

Invalid F/MODIFY command input specified.

0060

GXL/GXE global structure update failed.

0064

OMPECT control structure ECSA virtual storage obtain error.

0068

Refresh processing architecture error detected.

0072

Utility command not allowed from TSO/E session.

0076

The XCF main task abnormally terminated. Check the OMPE Server job log for error messages in support of this failure.

0080

RKD2PAR parameter data set RDJFCB error detected.

0084

RKD2PAR parameter data set Open error detected.

0088

The I/O read routine could not find the specified member.

0092

The I/O routine could not obtain virtual storage for a READ request.

0096

Could not find enough virtual storage to read member data.

0100

Member data record insert overflow error detected.

0104

Ddname/DSName function error detected by initialization routine.

0108

No input records found in the specified set member.

0112

Could not identify the XCF component main XCFCT control structure. Structure has been overlaid.

0116

XCF main task could not create, delete, or retrieve the home-level name/token pair.

0120

XCF resource manager abnormally terminated.

0124

XCF member query function abnormally terminated.

0128

XCF member Receive request abnormally terminated.

0132

Parse routine found no record data to process.

0136

Parse routine detected an unrecognized record.

0140

Parse routine detected an unrecognized subrecord.

The specified input member was not found in the specified data set.

0148

Read routine SYNAD error was detected.

0152

Unsupported member was specified as input member name.

0156

DDN or DSN INITPARM parameter not specified.

0160

Parse entry structure error has been detected.

0164

SVC call caused an abend because ALLOW(NO) was specified.

0168

INITPARM LIB=DSName DYNALLOC allocation error.

0172

INITPARM LIB=DSName data set Open error.

0176

INITPARM LIB=DSName load module LOAD error.

0180

INITPARM LIB=DSName E/CSA storage obtain error.

0184

OMPE/XCF status routine abnormally terminated.

0188

OMPE/XCF failed to successfully create a required data space. **0192**

OMPE/XCF XSRE failed validity checks.

0196

UCM function detected an invalid input request.

0200

The subsystem initialization routine could not obtain ECSA storage for the diagnostic work area buffers.

0204

The global virtual storage list (GSL) is not currently initialized.

0208

Incorrect global virtual store list element was specified with a storage release request.

0212

Incorrect SSCT control block was processed by the global virtual storage list (GSL) component.

0216

Invalid common subpool number was received by the global virtual storage (GSL) component.

0220

Loop detected while executing a subsystem interface (SSI) subsystem routine.

0224

An operator command interface storage obtain error was detected.

0228

Loop detected while executing an EOT broadcast function request.

0232

Loop detected while executing an EOM broadcast function request.

0236

Loop detected while executing a WTO broadcast function request.

OMPECT control structure ESQA storage obtain error.

0244

Loop detected by the subsystem initialization routine running in the MSAS address space.

0248

Invalid parameter list supplied to the common message WTO processing routine.

0252

Undefined message ID was passed as input to the WTO macro.

0256

Internal error while processing the subsystem WTO message table repository.

0260

Undefined segment error processing a subsystem WTO message request.

0264

Invalid global virtual storage structure (GSL) detected.

0268

Invalid ASCB(FREE=EOM) global virtual storage request was specified.

0272

Invalid TCB (FREE=EOT) global virtual storage request was specified.

0276

The global virtual storage list component detected that the GSL structure is not initialized.

0280

A utility request was made against a subsystem that is not currently initialized.

0284

No data was found to display for the specified command.

0288

A subsystem request was issued against a subsystem release that does not match the current environment.

0292

The OMPE subsystem could not initialize the ESVT control structure.

0296

The OMPE subsystem module loader routine abnormally terminated.

0300

The OMPE cross-memory initialization routine abnormally terminated.

0304

The OMPE subsystem loader routine could not obtain ECSA virtual storage required for commonly loaded load modules.

0308

The OMPE subsystem could not locate the OMVT vector table.

0312

The OMPE subsystem loader routine could not obtain ESQA virtual storage for the CDE/XTLST control blocks.

0316

IRB timer service error. The common IRB routine abnormally terminated.

0320

IRB ABTERM post error. The common IRB routine was abnormally terminated while waiting for a request to complete.

0324

Subsystem module OMPECIU abnormally terminated.

0328

Subsystem module OMPERFC abnormally terminated.

Subsystem module OMPERFR abnormally terminated.

0336

Subsystem module OMPERFS abnormally terminated.

0340

Invalid PARM= JCL initialization values specified.

0344

Subsystem module OMPESVS abnormally terminated.

0348

Subsystem module OMPESVS abnormally terminated.

0352

Subsystem module OMPEIVT abnormally terminated.

0356

Message processing routine loop detected error.

0360

A subsystem Refresh request did not complete.

0364

An invalid OMPE subsystem name was specified by a utility function.

0368

The requested task to be attached by the Attach service request failed while processing in IRB mode.

0372

Lock manager routine abnormally terminated.

0376

IXCQUERY failed to obtain a buffer large enough to hold group member data.

0380

IXCQUERY group NO_MEMBER service request call failed.

0384

IXCQUERY group NO_MEMBER service request found no member records in QUAH#REC field.

0388

Group user SRB exit routine abnormally terminated.

0392

Member XMEM entry dequeue routine abnormally terminated.

0396

Module OMPEXDQ XMEM loop detected. The service request abnormally terminated.

0400

Module OMPEXDB XMEM loop detected. Service request abnormally terminated.

0408

Module OMPEXRB Receive request failed to validate the input parameters supplied by the OMPEXRE request SRB routine.

0412

Module OMPEXRB could not load the module specified in the CALL= operand of the Send service request

0416

The routine specified on the CALL= operand of the Send service request returned a non-zero return code.

0420

The routine specified on the CALL= operand of the Send service request abnormally terminated.

0424

Routine OMPEXRE failed to add the XCF data space to the DU-AL access list.

Routine OMPEXRE failed to receive the XCF response data via the IXCMSGI XCF service request.

0432

The main XCF OMPEXCF Receive routine abnormally terminated. XCF Receive services are no longer available.

0436

The main OMPEXCF task failed to load the driver function load modules.

0440

The OMPEXRM resource termination manager terminated abnormally.

0444

OMPETOP job step task abended referencing the OMPECT control table.

0448

OMPE/XCB function failed while validity checking control structures.

0452

OMPE/XCF IRB routine abnormally teminated.

0456

OMPE/XCF dispatcher abnormally terminated.

0460

OMPE/XCF dispatcher was entered without the LOCAL lock held.

0464

OMPE/XCF dispatcher failed to locate a dispatchable TCB.

0468

The Attach driver routine detected an invalid task ATTACH count.

0472

The Attach driver failed to obtain the required virtual storage buffers.

0476

OMPE/XCF dispatcher failed to locate a valid XRRD dispatcher entry.

0480

OMPETOP job step task failed to locate the subsystem control table.

0484

OMPE/XCF receive routine could not locate sending XMEM status entry.

0488

OMPE/XCF receive routine detected a XMEM queue loop condition.

0492

OMPE/XCF receive routine could not identify the correct Receive request.

0496

OMPE/XCF receive routine failed validity checking XSRE and XRDE structures.

0500

OMPE/XCF dispatcher could not retrieve a dispatcher token.

0504

OMPE/XCF dispatcher failed control structures validity checks.

0508

OMPETOP initialization failed server verification checks.

0512

OMPETOP APF-authorization check error detected.

0516

OMPE/XCF resource manager failed due to unknown function code.

0520

OMPETOP failed to create/retrieve home type name token pair.

OMPEOPT detected an invalid user option address.

0528

OMPEOPT detected an invalid user options table.

0532

OMPEOPT failed while validity checking user options table.

0536

OMPEOPT found zero user option table entries defined.

0540

OMPEOPT specified user option not found in user options table.

0544

OMPETOP could not match a subsystem name to server name.

0548

Virtual storage test protection service abnormally terminated.

0552

IRB service schedule failed to respond with completion indicator.

0556

Event notification cell pool build request failed.

0560

General I/O manager detected that the output buffer is too small to handle the request.

0564

General I/O manager falied to validity check the supplied buffer address.

0568

General I/O manager failed the reuest due to PSW storage key mismatch.

0572

General I/O manager could not return any records to requestor.

0576

Initialization failed to locate the system-level subsystem name/token pair

0588

Common PC routine received invalid input parameters

0700

Linkage stack storage key authorization error.

0704

Linkage stack storage subpool authorization error.

0708

Linkage stack request specified a zero stack size.

0712

Linkage stack request size requested exceeds maximum allowed.

0716

Linkage stack requested segment size exceeds stack size.

0720

OMPE/XCF invalid XSRE structure ID detected in input request data buffer.

0724

OMPE/XCF receive routine could not locate the target receive load module.

0728

OMPE/XCF receive routine could not locate the specified receive TCB.

0732

OMPE/XCF receive routine detected an invalid input request data buffer address.

0736

OMPE/XCF receive routine detected an invalid input request data buffer length.

OMPE/XCF receive routine detected that the input request data buffer length is too small to handle the data request.

0744

OMPE/XCF receive routine detected that the target data space STOKEN is not initialized.

0748

Linkage stack build service routine terminated abnormally.

0752

Collector Initialization routine failed to dynamically allocate the load module library.

0756

Collector initialization routine failed while closing the STEPLIB load module library.

0760

Initialization routine failed to build the cell pool callable services cell pool.

0764

Initialization resource manager failed to build the OMPE/XCF receive cell pool.

0768

Initialization resource manager failed to build the OMPE/XCF request cell pool.

0772

Collector Initialization routine failed to build the required recovery cell pool.

0776

Initialization resource manager failed to build the control block access cell pool.

0780

OMPE/XCF detected that an invalid SEND request load module was specified.

0784

Initialization resource manager failed validity checking a subsystem control structure.

0792

The IRB scheduler failed to schedule the requested service routine.

0796

OMPE/XCF failed while validty checking the ZXCF collector structure.

0800

Linkage stack manager failed validity checking STKE stack element.

0804

Linkage stack manager failed validity checking TSTK top element structure.

0808

Linkage stack manager failed validity checking BSTK bottom element structure.

0812

Linkage stack manager received an invalid service request length.

0816

Linkage stack manager detected a linkage stack overflow exception.

0820

Linkage stack manager received an invalid stack service request.

0824

Linkage stack manager failed validity checking the LSCT control table.

0828

Linkage stack manager detected LSCT control table overflow.

0832

Initialization resource manager failed to build the control block access key=7 cell pool.

0836

Initialization resource manager failed to build the control block access key=8 cell pool.

The resource manager driver routine detected that an invalid request was specified.

0844

Entry convention processing detected a save area stack overflow exception.

0848

Subentry convention processing detected a save area stack overflow exception.

0852

Entry stack processing detected a save area stack overflow exception.

0856

Initialization resource manager failed to initialize the required cell pool environment.

0876

OMPE/XCF receive routine detected that the receive buffer size is too small to process the incoming XCF data request.

0880

OMPE/XCF receive routine detected that the receive data space is too small to process the incoming XCF data request.

0884

OMPE/XCF response routine received an invalid data space ALET.

0888

OMPE/XCF IRB function failed during ALESERV add request processing.

0892

OMPE/XCF receive routine failed during ALESERV add request processing.

0896

Initialization resource manager failed to build the required SRB cell pool.

0900

Common PC routine driver failed validity checking the OMVT vector table.

0904

Common PC routine driver failed validity checking the PCPL parameter list.

0908

Common PC routine driver failed validity checking the SSCT control table.

0912

OMPE/XCF failed to load the required control block access load module.

0916

Common PC routine driver failed while processing the save area stack.

0920

OMPE/XCF failed due to no OMPEXMT table entries specified.

0924

Common PC routine driver received an invalid PC function entry code.

0928

 $\mathsf{OMPE}/\mathsf{XCF}\ \mathsf{response}\ \mathsf{routine}\ \mathsf{failed}\ \mathsf{validity}\ \mathsf{checking}\ \mathsf{the}\ \mathsf{XRDE}\ \mathsf{structure}.$

0932

 $\mathsf{OMPE}/\mathsf{XCF}\ \mathsf{response}\ \mathsf{routine}\ \mathsf{failed}\ \mathsf{validity}\ \mathsf{checking}\ \mathsf{the}\ \mathsf{XSRE}\ \mathsf{structure}.$

0936

 $\mathsf{OMPE}/\mathsf{XCF}$ response routine failed validity checking the response data buffer.

0940

OMPE/XCF response routine failed validity checking the response buffer size.

0944

OMPE/XCF response routine failed validity checking the input buffer size.

0948

OMPE/XCF response routine failed validity checking the XMEM structure.

OMPE/XCF receive routine failed validity checking the XMEM structure.

0964

OMPE/XCF receive routine failed validity checking the XCF status entry.

0968

OMPE/XCF detected an output buffer overflow condition.

0972

OMPE/XCF detected that the output buffer size specified is zero.

0984

Collector initialization driver failed to retrieve the OMPE/XCF connect token.

0988

OMPE/XCF component failed validity checking XMEM structure.

0992

Common PC routine driver failed validity checking SSCTSUSE pointer.

0996

Common PC routine driver failed validity checking OMPECT structure.

1000

Common SRB scheduler failed to locate target requested address space.

1004

Common SRB scheduler failed to locate the address space STOKEN.

1008

Common SRB scheduler failed to locate the subsystem control table.

1012

Common SRB scheduler failed to validity check subsystem structures.

1016

Common SRB scheduler received an invalid SRB input routine.

1020

Common SRB scheduler failed to schedule the specified SRB routine.

1024

Common SRB scheduler abnormally terminated.

1028

Subsystem initialization routine failed validity checking the SSVT control block.

1032

Subsystem initializatrion routine failed validity checking the SSCT control block.

1036

Subsystem initialization routine failed validity checking SSI entry point.

1040

OMPE/XCF query module detected a locked loop condition.

1044

OMPE/XCF group service routine detected a locked loop condition.

1048

Subsystem initialization routine failed validity checking SSI function codes.

1052

Subsystem initialization routine failed validity checking SSVT address pointer.

1056

Subsystem initialization routine failed to swap SSVT control blocks.

1060

Subsystem initialization routine failed during SSVT compare and swap processing.

1064

Subsystem initialization routine detected invalid SSVT function matrix.

Subsystem initialization routine failed during swap SSVT processing.

1072

VTAM resource manager failed validity checking XRDE structure.

1076

VTAM resource manager failed validity checking XRDE environment.

1080

VTAM resource manager detected an invalid processing environment.

1084

OMPE/XCF control block access response routine not specified error.

1088

OMPE/XCF notifiy routine received the requested input buffers.

1092

OMPE/XCF notify routine abnormally terminated.

1096

VTAM resource manager failed validity checking OMPE/XCF structures.

1100

VTAM resource manager detected an invalid OMPE/XCF initialization request.

1104

VTAM routse manager could not locate the DB2 routing table.

1120

Memory object manager received an invalid service request.

1124

Memory object manager failed validity checking the SGT segment table.

1128

Memory object manager failed releasing the SGT segment table.

1132

Memory object manager failed validity checking requested segment length.

1136

Memory object manager request exceeds maximum size allowed.

1140

Memory object manager received a zero or negative segment request length.

1144

Memory object manager computed a segment length that exceeds maximum allowed.

1148

Memory object manager could not locate key-related segment table.

1152

Memory object manager failed validity checking segment table index.

1156

Memory object manager failed validity checking segment table entry.

1160

Memory object manager could not locate a segment table entry.

1164

Memory object manager failed validity checking the SGTE free queue.

1168

Memory object manager detected an invalid SGT slot pointer.

1172

Memory object manager maximum SGT/SGTE slots exceeded.

1176

Memory object manager received an invalid free segment request.

Memory object manager failed validity checking SGTE element.

1184

Memory object manager failed validity checking SGTE segment length.

1188

Memory object manager failed due to incorrect storage release size.

1192

Memory object manager could not locate specified storage address.

1196

Memory object manager detected that the current TCB exceeded the allowed memory limit.

1200

Memory object manager detected that the current address space exceeded the allowed memory limit.

1204

Memory object manager abnormally terminated.

1300

OMPE/XCF Send service routine failed validity checking XRDE structure.

1304

OMPE/XCF Send service routine failed XRDE fetch/store access.

1308

OMPE/XCF Send service routine failed validity checking TOKEN parameter.

1312

OMPE/XCF Send service routine failed TOKEN fetch/store access.

1316

OMPE/XCF Send service routine detected the output data buffer address is not initialized.

1320

OMPE/XCF Send service routine detected the output data buffer size is not initialized.

1324

OMPE/XCF Send service routine detected the output data buffer exceeds 128 MB.

1328

OMPE/XCF Send service routine failed output data buffer fetch/store access.

1332

OMPE/XCF Send service routine detected the input data buffer address is not initialized.

1336

OMPE/XCF Send service routine detected the input data buffer length is not initialized.

1340

OMPE/XCF Send service routine detected the input data buffer exceeds 60K.

1344

OMPE/XCF Send service routine failed input data buffer fetch/store access.

1348

OMPE/XCF Send service routine abnormally terminated due to fetch/store failure.

1352

 $\mathsf{OMPE}/\mathsf{XCF}$ Send service routine failed to retrieve connection token.

1356

 $\mathsf{OMPE}/\mathsf{XCF}\ \mathsf{Send}\ \mathsf{service}\ \mathsf{routine}\ \mathsf{failed}\ \mathsf{validity}\ \mathsf{checking}\ \mathsf{XMEM}\ \mathsf{structure}.$

1360

 $\mathsf{OMPE}/\mathsf{XCF}$ Send service routine detected that the $\mathsf{OMPE}/\mathsf{XCF}$ environment is inactive.

1364

OMPE/XCF Send service routine could not locate the OMPEXMT control table.

1368

OMPE/XCF Send service routine failed during timer supervision processing.

OMPE/XCF Send service routine detected that the input buffer length exceeds data space size.

1376

OMPE/XCF Send service routine did not receive a response in the specified time limit.

1380

OMPE/XCF Send service routine failed establishing a timer environment.

1384

OMPE/XCF Send service routine detected a locked XMEM structure loop.

1388

OMPE/XCF Send service routine found an empty XMEM queue.

1392

OMPE/XCF Send service routine failed to validity check XMEM structure.

1396

OMPE/XCF Send service routine could not locate the target XMEM structure.

1400

OMPE/XCF Send service routine timed out waiting for response data.

1404

OMPE/XCF Send service routine failed validity checking token TCB address.

1408

OMPE/XCF Send service routine failed validity checking token ASCB address.

1412

OMPE/XCF Send service routine failed validity checking input buffer ALET.

1416

OMPE/XCF Send service routine failed validity checking output buffer ALET.

1420

OMPE/XCF Send service routine detected that the target XCF member is not active.

1424

OMPE/XCF Send service routine abnormally terminated.

2000

OMPEZ64 For the \$ZSTOR64 service request, an invalid function code is specified.

2004

OMPEZ64 An error occurred. The 64-bit memory object manager stopped abnormally.

2008

OMPEZ64 For the \$ZSTOR64 service request, an invalid CELLS= macro operand is specified.

2012

OMPEZ64 For the \$ZSTOR64 service request, an invalid CSIZE= macro operand is specified.

2016

OMPEZ64 The CSIZE= value that is specified for the \$ZSTOR64 service request exceeds the maximum value.

2020

OMPEZ64 For the \$ZSTOR64 service request, the FPROT= macro operand is specified. This operand is not supported.

2024

OMPEZ64 For the \$ZSTOR64 service request, an invalid TCB= macro operand is specified.

2028

OMPEZ64 For the \$ZSTOR64 service request, an invalid MODE= macro operand is specified.

2032

OMPEZ64 For the \$ZSTOR64 service request, an invalid cell pool HDR= macro operand is specified.

OMPEZ64 For the \$ZSTOR64 service request, an invalid object segment OWNER= macro operand is specified.

2040

OMPEZ64 The 64-bit memory object storage manager request stopped abnormally.

2048

OMPEZ64 A shortage of memory object segments is detected.

2052

OMPEZ64 The memory object segment request failed.

2056

OMPEZ64 An error occurred while checking the validity of the requestor parameter list.

2060

OMPEZ64 An error occurred while checking the validity of the FREE ID control field.

2064

OMPEZ64 An error occurred while checking the validity of the FREE segment request.

2068

OMPEZ64 An error occurred while checking the validity of the CP64 task control segment.

2072

OMPEZ64 The memory segment to be freed cannot be found.

2076

OMPEZ64 An internal loop is detected while scanning the CP64 control structure.

2084

OMPEZ64 The 64-bit memory object storage manager CPCT control table cannot be obtained.

2088

OMPEZ64 An overflow condition is detected while processing the CPCT control table.

2092

OMPEZ64 An internal error occurred while processing a free extent.

2096

OMPEZ64 The requested memory object cannot be built.

2100

OMPEZSL The virtual storage cell pool manager received an invalid function code request.

2104

OMPEZSL The virtual storage cell pool manager stopped abnormally.

2108

OMPEZSL For the \$ZPOOL service request, an invalid CELLS= macro operand is specified.

2112

OMPEZSL For the \$ZPOOL service request, an invalid CSIZE= macro operand is specified.

2116

OMPEZSL For the \$ZPOOL service request, an invalid CSIZE= macro operand is specified.

2120

OMPEZSL For the \$ZPOOL service request, an unauthorized virtual storage subpool is specified.

2124

OMPEZSL For the \$ZPOOL service request, an invalid BUILD macro operand is specified.

2128

OMPEZSL For the \$ZPOOL service request, an invalid MODE= macro operand is specified.

2132

OMPEZSL For the \$ZPOOL service request, an invalid HDR= macro operand is specified.

2140

OMPEZSL The \$ZPOOL service request is stopped abnormally.

OMPEZSL For the \$ZPOOL service request, an invalid GET= was specified while a cell pool deletion was in progress.

2148

OMPEZSL A shortage of cell pool elements is detected.

2152

OMPEZSL The cell pool cannot be extended because the limit for maximum extents is exceeded.

2156

OMPEZSL An invalid cell pool GET service request is detected.

2160

OMPEZSL An error occurred while checking the structure of the FREE ID data field.

2164

OMPEZSL An error occurred while checking a FREE service request cell.

2168

OMPEZSL The CP31 structure validity check failed.

2172

OMPEZSL A previously freed cell element cannot be freed again.

2176

OMPEZSL A CP31 infinite structure loop is detected.

2180

OMPEZSL A CP31 infinite extent structure loop is detected.

2184

OMPEZSL The validity check of the CPXT control table failed.

2188

OMPEZSL A CPXT table overflow error occurred.

2192

OMPEZSL A CP31 extent free internal error occurred.

2196

OMPEZSL The DELETE cell pool request is not valid.

88000

Classic session OMPE/XCF driver detected an invalid input buffer address.

88004

Classic session OMPE/XCF driver detected an invalid collection routine name.

88008

Classic session OMPE/XCF driver detected that the XCF gateway is not active.

88012

Classic session OMPE/XCF driver detected that the specified collection routine is undefined.

88016

Classic session OMPE/XCF driver failed to locate the DB2 routing table.

88020

Classic session OMPE/XCF driver detected an invalid DB2 routing table.

88024

Classic session OMPE/XCF driver failed to locate the specified DB2 subsystem.

88028

Classic session OMPE/XCF driver detected an invalid routing table pointer.

88032

Classic session OMPE/XCF driver detected an invalid routing table header.

88036

Classic session OMPE/XCF driver detected an invalid routing table DB2 ID.

Classic session OMPE/XCF driver could not locate the XCF token.

88044

OMPE/XCF Send service routine failed validity checking XRDE structure.

88048

OMPE/XCF Send service routine failed to locate the XCF connection token.

88052

OMPE/XCF Send service routine failed validity checking token TCB pointer.

88056

OMPE/XCF Send service routine failed validity checking token ASCB pointer.

88060

OMPE/XCF Send service routine failed to locate target XMEM structure.

88064

OMPE/XCF Send service routine failed to validity check XMEM structure.

88068

OMPE/XCF Send service routine failed to validity check ALLTHOUT thread entry.

88072

OMPE/XCF Send service routine detected that the buffer size exceeds data space size.

88076

Classic session OMPE/XCF driver failed validity checking \$ZDB2 control block.

88080

Classic sesson OMPE/XCF driver failed validity checking VPI9800 block.

88084

OMPE/XCF remote DB2 thread CPU driver failed sorting ALLTHOUT thread entries.

88088

OMPE/XCF remote DB2 thread CPU driver stopped abnormally.

88092

OMPE/XCF remote DB2 thread CPU driver found zero threads to process.

88096

OMPE/XCF remote DB2 thread CPU driver failed validity checking ZCPU structure.

88100

OMPE/XCF remote DB2 thread CPU response routine failed to validity check XSRE structure.

88104

OMPE/XCF remote DB2 thread CPU response routine failed to validity check XRDE structure.

88108

OMPE/XCF remote DB2 thread CPU response routine failed to validity check IRDA block.

88112

OMPE/XCF remote DB2 thread CPU response routine failed to validity check IRDL length.

88116

OMPE/XCF remote DB2 thread CPU response routine failed to validity check ZCPU block.

88**120**

OMPE/XCF remote DB2 thread CPU response routine found zero ZCPE entries to process.

88124

OMPE/XCF remote DB2 thread CPU response routine failed during ALESERV ADD request.

88128

OMPE/XCF remote DB2 thread CPU response routine failed to validity check ZCPE block count.

88132

OMPE/XCF remote DB2 thread CPU response routine found an unsupported DB2 subsystem version.

88136

OMPE/XCF environment initialization failed to validity check the DB2 ERLY block.

OMPE/XCF environment initialization failed to validity check the DB2 subsystem ID.

88144

OMPE/XCF environment initialization found an invalid DB2 subsystem ID as input.

88148

OMPE/XCF environment initialization failed to validity check the DB2 SCOM block.

88152

OMPE/XCF environment initialization failed to validity check the DB2 SSCT control block.

88156

OMPE/XCF environment initialization failed to validity check the DB2 ACOM control block.

88160

OMPE/XCF environment initialization failed to validity check the DB2 RMVT control block.

88164

OMPE/XCF environment initialization failed to validity check the DB2 RMFT control block.

88168

OMPE/XCF environment initialization failed to validity check the DB2 AMGS control block.

88172

OMPE/XCF environment initialization failed to locate the DB2 routing table.

88176

OMPE/XCF remote DB2 thread CPU collection routine failed to validity check Agent ASCB pointer.

88180

OMPE/XCF remote DB2 thread CPU collection routine failed to validity check Agent ASSB pointer.

88184

OMPE/XCF remote DB2 thread CPU collection routine failed to validity check Agent ASCB address.

88188

OMPE/XCF remote DB2 thread CPU collection routine failed during ALESERV ADD request processing.

88192

OMPE/XCF remote DB2 thread CPU collection routine failed during ALESERV DELETE processing.

88196

OMPE/XCF remote DB2 thread CPU collection routine could not locate the DB2 AGNT control block.

88200

OMPE/XCF control block access PC routine driver received an invalid input parameter list.

88**20**4

OMPE/XCF control block access PC routine driver specified an invalid processing environment.

88208

OMPE/XCF control block access PC routine driver detected an invalid OMPE Collector environment.

88212

OMPE/XCF control block access PC routine driver does not support the COMMCOLL collector environment.

88216

OMPE/XCF control block access PC routine driver failed validity checking the specified DB2 version.

88220

OMPE/XCF control block access PC routine driver detected an unsupported DB2 subsystem version.

88224

OMPE/XCF control block access PC routine driver eas unable to locate the XRDE structure.

88228

OMPE/XCF control block access PC routine driver failed to validity check XRDE structure.

88232

OMPE/XCF control block access PC routine driver could not locate the DB2 vector table.

OMPE/XCF control block access PC routine driver received a zero DBPL block address.

88240

OMPE/XCF control block access PC routine driver failed to validity check DBPL block.

88244

OMPE/XCF control block access PC routine driver found an invalid collection routine entry address.

88248

OMPE/XCF control block access PC routine driver failed to locate the specified DB2 subsystem.

88252

OMPE/XCF control block access PC routine driver failed to locate the DB2 subsystem SSCT control table.

88256

OMPE/XCF control block access PC routine driver received a null DBPL block address.

88260

OMPE/XCF control block access PC routine driver failed to validity check DBPL block.

88264

OMPE/XCF control block access PC routine driver detected a zero work area address.

88268

OMPE/XCF control block access PC routine driver detected a zero input buffer address.

88272

OMPE/XCF control block access PC routine driver detected a zero output buffer address.

88276

OMPE/XCF control block access PC routine driver detected a zero work area length.

88280

OMPE/XCF remote DB2 thread CPU collection routine failed to validity check the DB2 AGNT control block pointer.

88284

OMPE/XCF remote DB2 thread CPU collection routine failed to validity check the DB2 AGNT control block address.

88288

OMPE/XCF remote DB2 thread CPU collection routine failed to validity check the Agent ASCB address.

88292

OMPE/XCF remote DB2 thread CPU collection routine failed to validity check the Agent TCB address.

88296

OMPE/XCF remote DB2 thread CPU collection routine abnormally stopped.

88300

OMPE/XCF DB2 environment initialization routine detected an invalid environment request.

90004

OMPE/XCF ACE to AGNT collection routine failed to validity check the AMGS DB2 control block.

90008

OMPE/XCF ACE to AGNT collection routine failed to validity check the DB2 ACE control block.

99000

OMPE Collector subsystem token service routine retrieve request failed.

99004

OMPE Collector subsystem token service routine failed token type validity checks.

90008

OMPE Collector subsystem token service routine token name failed validity checks.

90012

OMPE Collector subsystem token service routine token address failed validity checks.

OMPE Collector subsystem token service routine token retrieve failed validity checks.

90020

OMPE Collector subsystem token service routine token delete failed validity checks.

90024

OMPE Collector subsystem token service routine token create failed validity checks.

90028

OMPE Collector subsystem token service routine token type retrieve failed validity checks.

90032

OMPE Collector subsystem token service routine token delete function failed.

91000

OMPEZIP The validity check of the OMPECT control structure failed.

91004

OMPEZIP A duplicate \$ZIIP ENABLE service request call is detected.

9**100**8

OMPEZIP The PC service request function code is not valid.

91012

OMPEZIP A duplicate \$ZIIP ENABLE instance service request is detected.

91016

OMPEZIP \$ZIIP ENABLE cannot be issued in SRB-mode.

91020

OMPEZIP ZIIP support is not available (CVTZIIP).

91024

OMPEZIP \$ZIIP DISABLE cannot be issued in TCB-mode.

91028

OMPEZIP The SVZ control storage block cannot be obtained.

91032

OMPEZIP The \$ZOMCT control structure is not initialized.

91036

OMPEZIP The validity checks of the &ZOMCT control structure failed.

91040

OMPEZIP The \$ZMSTATE state entry block address is not initialized.

9**10**44

OMPEZIP The validity check of the \$ZMSTATE entry block failed.

9**10**48

 $\label{eq:ompetition} \mathsf{OMPEZIP} \ \mathsf{The} \ \mathsf{\$ZIIP} \ \mathsf{service} \ \mathsf{request} \ \mathsf{cannot} \ \mathsf{be} \ \mathsf{issued} \ \mathsf{in} \ \mathsf{XM}\mathsf{-mode}.$

91052

OMPEZIP The scheduling of the target enclave SRB routine failed.

9**10**56

 $\mathsf{OMPEZIP}\ \mathsf{The}\ \mathsf{DISABLE}\ \mathsf{service}\ \mathsf{request}\ \mathsf{cannot}\ \mathsf{locate}\ \mathsf{the}\ \mathsf{\$ZMSTATE}\ \mathsf{state}\ \mathsf{entry}\ \mathsf{block}.$

91060

OMPEZPP The \$ZMSTATE state entry block is not valid.

91064

91064 There are no zIIPs processors defined for the z/OS image.

91076

OMPEZIP The Disable post-processor EPA is not initialized.

9**10**96

OMPEZIP The zIIP jobstep TCB environment is not valid.

92000

OMPEHVS The return code of the \$ZTOKEN CREATE service request is nonzero.

OMPEHVS The issued service request is incorrect.

92008

OMPEHVS The service request stopped abnormally.

92012

OMPEHVS The DELETE service request is not supported in SRB-mode.

92016

OMPEHVS The virtual storage is insufficient.

92020

OMPEHVS The specified storage heap structure cannot be found.

92024

OMPEHVS In the pool, no extents are available.

92028

OMPEHVS The heap virtual storage segment to be freed cannot be found.

92032

OMPEHVS The BUILD service request cannot to be issued in SRB-mode.

92036

OMPEHVS The MODE= service request macro operand is not valid.

92040

OMPEHVS The specified heap virtual storage subpool is not valid.

92044

OMPEHVS The LOC= service request macro operand is not valid.

92048

OMPEHVS The USAGE= service request macro operand is not valid.

92052

OMPEHVS The TOKEN= macro operand contains a value of zero.

92056

OMPEHVS The TOKEN= macro operand points to an invalid SH31 block.

92060

OMPEHVS The validity check of the \$ZSHCT control structure failed.

9**20**64

OMPEHVS The validity check of the \$ZSHCT control structure identifier failed.

9**20**68

OMPEHVS No \$ZSHCT control table slots are available.

92200

OMPEHVS The zIIP TCB address cannot be found.

92204

OMPEHVS The validity checks of the \$ZMSTATE service failed.

92208

OMPEHVS The value of the TCB address is null.

92212

OMPEHVS The specified TOKEN= macro operand is not valid.

92216

OMPEHVS The validity check of the \$ZSH31 data structure failed.

92220

OMPEHVS In SRB-mode, the \$ZHEAP FREE service request cannot be issued with the macro operand USAGE=ANY.

92224

OMPEHVS The owner TCB address of the heap virtual storage manager \$ZHEAP FREE service request does not match.

OMPEHVS The TCB address owner is not valid.

92232

OMPEHVS A zero length value is supplied.

92236

OMPEHVS The length exceeds the maximum size.

92240

OMPEHVS The heap virtual storage manager \$ZHEAP FREE service request is issued in an incorrect state.

92244

OMPEHVS The specified ADDR= macro operand is not valid.

92248

OMPEHVS The specified LENGTH= macro operand is not valid.

92252

OMPEHVS The specified cell pool ID is not valid.

92256

OMPEHVS The specified MODE= macro operand is not valid.

92260

OMPEHVS The TCB token cannot be found.

%% RSN=%%%%

92264

OMPEHVS The OMCT control table cannot be found.

92268

OMPEHVS The specified TOKEN=TCB macro operand is not valid.

KO2Z000I OMPE Vvrm Command Processed	Explanation
Explanation	Subsystem initialization could not create the subsystem interface (SSI) environment.
The issued subsystem command was successfully processed.	 RC= indicates the return code. For more information, see <u>"KO2Z return codes" on page 417</u>.
System action	 RSN= indicates the reason code. For more information, see <u>"KO2Z reason codes" on page 417</u>.
The subsystem command is processed.	
	System action
User response	Subsystem initialization terminated.
None.	
KO2Z001I OMPE Vvrm Subsystem	User response
Initialization in Progress	Contact IBM support.
Explanation	KO2Z003E OMPE Vvrm IEFSSI REQUEST=PUT error RC=%%%% RSN=%%%%
The subsystem is being initialized.	
, C	Explanation
System action	Subsystem initialization could not update its vector
Subsystem initialization proceeds.	table.
User response	 RC= indicates the return code. For more information, see <u>"KO2Z return codes" on page 417</u>.
None.	• RSN= indicates the reason code. For more information, see "KO2Z reason codes" on page 417.
KO2Z002E OMPE Vvrm IEFSSVT REQUEST=CREATE error RC=%%	

System action

Subsystem initialization terminated.

User response

Contact IBM support.

KO2Z004E OMPE V*vrm* IEFSSI REQUEST=OPTIONS error RC=%% %% RSN=%%%%

Explanation

Subsystem initialization could not verify options processing.

- RC= indicates the return code. For more information, see <u>"KO2Z return codes" on page 417</u>.
- RSN= indicates the reason code. For more information, see <u>"KO2Z reason codes" on page 417</u>.

System action

Subsystem initialization terminated.

User response

Contact IBM support.

K02Z005E	OMPE V <i>vrm</i> IEFSSI
	REQUEST=ACTIVATE error RC=%
	%% RSN=%%%%

Explanation

Subsystem initialization could not activate the subsystem.

- RC= indicates the return code. For more information, see "KO2Z return codes" on page 417.
- RSN= indicates the reason code. For more information, see "KO2Z reason codes" on page 417.

System action

Subsystem initialization terminated.

User response

Contact IBM support.

KO2Z006E OMPE V*vrm* Name/Token Pair create error RC=%%%%

Explanation

Subsystem initialization could not define a systemlevel name/token pair.

• RC= indicates the return code. For more information, see <u>"KO2Z return codes" on page 417</u>.

System action

Subsystem initialization terminated.

User response

Contact IBM support.

K02Z007I	OMPE V <i>vrm</i> subsystem
	initialization fFailed. Invalid
	subsystem name prefix specified

Explanation

Subsystem initialization failed. An incorrect subsystem name prefix was specified.

System action

Subsystem initialization processing terminated.

User response

Specify a valid four-character subsystem name. The first three characters should be OMP and the last character can be any alphanumeric value, for example, OMPE. The default subsystem name is OMPE.

KO2Z008I OMPE V*vrm* Subsystem successfully initialized in active mode

Explanation

The OMPE subsystem has been initialized in active mode. The OMPE subsystem is ready to Receive service request calls from OMPE Collector components.

System action

Subsystem initialization has completed successfully.

User response

None.

KO2Z009E OMPE Vvrm INITPARM error: PID= %%%%% INITPARM=%%%%%%%

Explanation

The OMPE subsystem detected an incorrect input parameter. PID= shows the incorrect input parameter. INITPARM= shows the complete input parameter string.

System action

Subsystem initialization processing terminated.

User response

Specify valid input parameters when starting the OMPE subsystem.

KO2Z010E OMPE Vvrm %%%% Subsystem initialization failed

Explanation

The OMPE subsystem failed to initialize.

System action

Subsystem initialization terminated.

User response

Check the SYSLOG for abends or additional messages that describe the reason for the failure. Gather SYSLOG, SVC dumps and contact IBM support.

KO2Z011I OMPE V*vrm* Options member %% %%%%%% keyword %%%%%% %%

Explanation

The OMPE subsystem issues this message to show the options member and the type of invalid keyword specified.

System action

Subsystem initialization continues with the specified option default.

User response

Specify the valid user option and restart the OMPE Collector.

KO2Z012E OMPE Vvrm %%%% Loop detection timer set failed

Explanation

A subsystem function takes too long to complete. The default timeout, specified by SSITIMER=30 seconds, exceeded.

System action

The current subsystem function is terminated.

User response

Contact IBM support.

KO2Z013E OMPE Vvrm Mutually exclusive keywords specified

Explanation

Mutually exclusive OMPE subsystem initialization keywords have been detected by the subsystem parse routine.

System action

Subsystem initialization terminated.

User response

Specify valid keywords on the OMPE subsystem INITPARM= parameter and restart the OMPE subsystem.

KO2Z014E OMPE V*vrm* IEFSSI REQUEST=QUERY error RC=%%% % RSN=%%%%

Explanation

The service request router could not complete a subsystem interface (SSI) query request.

- RC= indicates the return code. For more information, see "KO2Z return codes" on page 417.
- RSN= indicates the reason code. For more information, see <u>"KO2Z reason codes" on page 417</u>.

System action

The caller's service request is rejected.

User response

Contact IBM support.

KO2Z015E OMPE Vvrm Configuration incomplete. Collector initialization failed RC=%%%% RSN=%%%%

Explanation

The OMPE Collector failed to initialize because of a missing or incorrect initialization member data specified in RKD2PAR.

- RC= indicates the return code. For more information, see "KO2Z return codes" on page 417.
- RSN= indicates the reason code. For more information, see "KO2Z reason codes" on page 417.

System action

OMPE Collector initialization terminated.

User response

Verify that the required components are specified in RKD2PAR and/or RKANMOD.

K02Z016E

OMPE Vvrm Invalid Collector configuration parmlist. SR=%%% %

Explanation

The indicated service request parameter list is not valid.

System action

The caller's service request is rejected.

User response

Contact IBM support.

KO2Z017E OMPE V*vrm* WTO broadcast count update error

Explanation

Subsystem initialization could not update the write to operator (WTO) broadcast count field maintained by the z/OS communication task address space (CTAS).

System action

Subsystem initialization is terminated.

User response

Contact IBM support.

KO2Z018E OMPE Vvrm Diagnostic work area storage obtain failure

Explanation

The OMPE subsystem could not obtain ECSA storage for a diagnostic work area structure.

System action

Subsystem initialization terminated.

User response

Contact your systems programmer.

KO2Z019E OMPE Vvrm OMEGAMON XE FOR DB2 PE IS ALREADY ACTIVE. START REJECTED

Explanation

The OMPE Collector is already active.

System action

The OMPE Collector Start request is rejected.

User response

Stop the target OMPE Collector. Wait for the OMPE Collector to end. Restart the Collector.

KO2Z020I OMPE V*vrm* Collector options successfully initialized

Explanation

The OMPE Collector global options defined in RKD2PAR member OMPEOPTS have been successfully defined.

System action

OMPE Collector Initialization continues.

User response

None.

K02Z021I OM	OMPE Vvrm Subsystem re-
	initialization performed by START
	service request

Explanation

The OMPE Collector subsystem instance has been successfully reinitialized.

System action

OMPE Collector initialization continues.

User response

None.

KO2Z022I OMPE Vvrm MEMBER= %%%%%% %% SVC screening initialization failed.

Explanation

The initialization of the SVC screening subsystem component failed.

System action

The initialization of the OMEGAMON Collector continues.

User response

Add the SVC screening member OMPESV00 to the RKANPAR parameter library data set and restart the OMEGAMON Collector.

K02Z024E	OMPE Vvrm KO2ZMSGB message
	processing error RC=%%% RSN=
	%%%

The general OMPE subsystem message processing routine failed to issue the target WTO message.

- RC= indicates the return code. For more information, see "KO2Z return codes" on page 417.
- RSN= indicates the reason code. For more information, see "KO2Z reason codes" on page 417.

System action

The subsystem terminated with abend code U2008.

User response

Contact IBM support.

KO2Z026E OMPE Vvrm Collector component %%%%/%%% statement missing from RKANPAR.

Explanation

OMPE Collector initialization detected that a required collector component is missing in the configuration.

System action

The OMPE Collector is abnormally terminated.

User response

Include the required component in the RKANPAR and restart the OMPE Collector.

```
KO2Z027I OMPE Vvrm Invalid OMPEOPTS
option specified: %%%%%%%%%
%
```

Explanation

The specified OMEGAMON for Db2 PE Collector user option is invalid.

System action

The invalid user option is ignored. The default value is used.

User response

Verify that the user option is defined correctly in the RKD2PAR member OMPEOPTS.

KO2Z028E OMPE Vvrm START Service request error RC=%%% RSN=%% %%

Explanation

A request to internally start the OMPE subsystem failed. The subsystem could not locate load modules prefixed with K02Z* in the first load module library specified by the STEPLIB DDname of the OMPE Collector JCL procedure.

System action

The OMPE subsystem Start request is terminated.

User response

Ensure that load modules prefixed with K02Z* reside in the first library specified by the STEPLIB DDname. Additionally, the first load module library that contains these load modules must have a suffix of TKANMOD.

KO2Z029I OMPE Vvrm Subsystem %%%% belongs to collector %%%%. Collector %%%% start rejected.

Explanation

The starting OMPE Collector cannot specify a subsystem name that is associated with a different OMPE Collector.

System action

The OMPE collector Start request is rejected.

User response

Specify a unique collector subsystem name in the OMPE Collector started task JCL procedure PARM= keyword, then restart the OMPE Collector.

```
KO2Z030I OMPE Vvrm XCF timer reset
successful XCFTIMER=%%
```

Explanation

The OMPE/XCF XCF timer interval has been successfully reset.

System action

OMPE Collector processing continues.

User response

None.

KO2Z031E OMPE V*vrm* CSVDYLPA dynamic LPA %%%%%% failed SSM=%%% %%%%%% RC=%%%%% RSN=%%% % FLGS=%%%%

The OMPE Collector initialization failed to add/delete a module to/from the dynamic LPA.

System action

OMPE Collector initialization is abnormally terminated.

User response

Contact IBM support.

KO2Z032E OMPE V*vrm* Invalid parameter data supplied. PARM=%%%%%% %%

Explanation

The OMPE Collector initialization detected invalid parameters supplied on the PARM= statement of the OMPE Collector started task JCL procedure.

System action

OMPE Collector initialization is abnormally terminated.

User response

Specify valid parameters and restart the OMPE Collector.

KO2Z033E OMPE Vvrm Collector member name %%%%%%%% not found in RKANPAR concatenation

Explanation

The OMPE Collector initialization could not locate the specified member name in the RKANPAR parameter library concatenation.

System action

OMPE Collector initialization is abnormally terminated.

User response

Specify the missing collector member name and restart the OMPE Collector.

K02Z034I	OMPE Vvrm Searching RKANPAR
	for "EXEC %%%% component
	statement

Explanation

The OMPE Collector initialization could not locate the specified collector component in the RKANPAR parameter library concatenation.

System action

OMPE Collector initialization is abnormally terminated.

User response

Specify the missing collector component and restart the OMPE Collector.

```
KO2Z035I OMPE Vvrm Server virtual storage
limit MEMLIMIT(NOLIMIT) setting
discovered
```

Explanation

The OMPE Collector initialization detected that there is no 64-bit memory object limit size imposed on the OMPE Collector.

System action

OMPE Collector initialization continues.

User response

None.

```
KO2Z036E OMPE Vvrm Vector table swap
failed SSM=%%%% RC=%%%%
RSN=%%%%
```

Explanation

The OMPE Collector subsystem initialization is unable to swap the SSVT matrix table.

System action

OMPE Collector initialization is abnormally terminated.

User response

Contact IBM support.

KO2Z037E OMPE V*vrm* The range of the dynamic subsystem name exceeds IX=%% RC=%%%% RSN=%%%% %%%%

Explanation

The two digit suffix of the OMEGAMON Collector subsystem is out of range.

System action

The OMEGAMON Collector stopped abnormally with ABEND code U2008.

User response

Contact IBM Support to report this problem.

K02Z038E

OMPE V%%% SSI call failed RC=% %%% RSN=%%%% SSIRC=%%% %

Explanation

The subsystem service request failed.

System action

The subsystem function request is rejected with error codes and reason codes.

User response

Provide the OMPE collector job log and the SVC dump for IBM support.

KO2Z039I OMPE Vvrm %%%%%%%%% command request %%%%%%% RC=%%%%% RSN=%%%%%%%%%%

Explanation

The issued command failed.

System action

The OMEGAMON Collector ignores the issued command.

User response

Check the error codes and the reason codes for further information.

KO2Z040W OMPE Vvrm Member %%%%%% not found in RKANPAR. Using all subsystem defaults

Explanation

The OMPE Collector initialization detected that RKANPAR parameter library member OMPE00 is missing from the configuration.

System action

OMPE Collector initialization continues using all internal defaults.

User response

None.

K02Z041E	OMPE Vvrm RDJFCB error
	DDName=%%%% RC=%%%%

Explanation

The OMPE subsystem detected a read JFCB block error while trying to determine the status of a data set.

• RC= indicates the return code. For more information, see "KO2Z return codes" on page 417.

System action

The subsystem function is abnormally terminated.

User response

Contact IBM support.

KO2Z042E OMPE V*vrm* OPEN failure DDName=%%%% RC=%%%% RSN=%%%%

Explanation

The subsystem could not open the indicated data set.

- RC= indicates the return code. For more information, see "KO2Z return codes" on page 417.
- RSN= indicates the reason code. For more information, see <u>"KO2Z reason codes" on page 417</u>.

System action

The subsystem function is abnormally terminated.

User response

Contact IBM support.

KO2ZO43E OMPE Vvrm FIND failure Member= %%%% RC=%%%%

Explanation

The subsystem could not locate the indicated member.

- RC= indicates the return code. For more information, see <u>"KO2Z return codes" on page 417</u>.
- Member= indicates the data set member.

System action

The subsystem function is abnormally terminated.

User response

Verify that the data set member exists. Correct the problem and restart the OMPE subsystem.

KO2Z044E OMPE Vvrm Storage obtain failed Member=%%%%%%%%

The subsystem could not obtain local storage to process data from the indicated member.

System action

The subsystem function is abnormally terminated.

User response

Contact your systems programmer.

KO2Z045E OMPE Vvrm Record input overflow Member=%%%%%%%%

Explanation

The subsystem detected a record overflow condition while reading input member records from the indicated member name.

System action

The subsystem function is abnormally terminated.

User response

Contact IBM support.

K02Z046E	OMPE Vvrm Parameters READ
	error Member=%%%%%%%%

Explanation

A subsystem failure was detected reading record data from the indicated data set member.

System action

The subsystem function is terminated.

User response

Contact IBM support.

KO2Z047E OMPE Vvrm DYNALLOC error ERR= %% INFO=%% DSN=%%%%%% %%

Explanation

The subsystem failed to dynamically allocate the specified data set.

System action

The subsystem function is abnormally terminated.

User response

Verify that the specified data set name is correct. Correct the problem and re-execute the specified function.

```
KO2Z048W OMPE Vvrm Using default
DDname=%%%%% to locate
member=%%%%%
```

Explanation

The OMPE Collector initialization routine is using the default ddname to locate the specified configuration member name.

System action

OMPE collector initialization continues.

User response

None.

```
KO2Z049E OMPE Vvrm No input records
found. Member=%%%%%%%%
```

Explanation

The subsystem did not recognize any input records specified in the target member name.

System action

The subsystem function is terminated.

User response

Correct the problem and re-execute the specified function.

```
KO2Z050E OMPE Vvrm READ Failure.
Member=%%%% Unsupported
```

Explanation

The subsystem detected an incorrectly specified member name.

System action

The subsystem function terminated.

User response

Specify a supported member name.

KO2Z051E OMPE V*vrm* Memory object request failed SSM=%%%% RC=% %%% RSN=%%%% IARV64-RC= %%%%% RSN=%%%%

The OMPE Collector subsystem could not successfully create the specified memory object.

System action

OMPE collector processing continues.

User response

Contact IBM support.

KO2Z052E OMPE V*vrm* Memory object request failed SSM=%%%% FC=% %%% RC=%%%%% RSN=%%%% IARV64-RC=%%%%% RSN=%%%%

Explanation

The OMPE Collector subsystem could not successfully create the specified memory object function.

System action

OMPE collector processing continues.

User response

Contact IBM support.

KO2Z053E OMPE Vvrm SSM=%%%% abnormally terminated RC=%%% % RSN=%%%%

Explanation

The identified OMPE Collector subsystem module terminated abnormally.

System action

OMPE collector processing continues.

User response

Contact IBM support.

KO2Z055I OMPE V*vrm* SSM=%%%%%%%% using %%%%%%%% heap storage buffer pool %%%%%%%% %.

Explanation

The subsystem component of the OMPE Collector is currently using the 31-bit heap virtual storage manager.

System action

None.

User response

None.

KO2Z056I OMPE Vvrm DD=%%%%%%%% allocated to VOL=%%%%%% DSN= %%%%%%%%%%%%.

Explanation

At OMPE Collector initialization, the current list of all STEPLIB data sets that are allocated by OMEGAMON XE for DB2 PE on z/OS is displayed:

- <v1> shows the STEPLIB sequence number
- <v2> shows the data definition name
- *<v3>* shows the volume serial number where the STEPLIB dataset resides
- <v4> shows the STEPKIB dataset name

System action

The OMPE Collector initialization proceeds.

User response

None.

KO2Z057I OMPE V*vrm* Subsystem message log %%%%%%%%%%%%%%% RC=%%%%% RSN=%%%%%%%%%

Explanation

In the log data set, the status of a dynamically added or removed message is indicated.

System action

The message log is activated or inactivated.

User response

None.

```
KO2Z058I OMPE Vvrm XCF gateway is at PTF maintenance level %%%%%%%.
```

Explanation

At OMPE Collector initialization, the current maintenance level of the XCF gateway is displayed.

System action

The OMPE Collector initialization proceeds.

User response

None.

K02Z059I

OMPE Vvrm OMPEOPTS user option %%%%%%%%% set to %% %%%%%%%%%%%%%%%%%%

Explanation

At OMPE Collector initialization, the values of the realtime user options that are defined by the RKANPAR parameter library member OMPEOPTS are displayed.

System action

The OMPE Collector initialization continues.

User response

None.

KO2Z060E OMPE Vvrm SSM=%%%%%%%% IARV64 detach failed USERTKN= %%%%__%%%% RC=%%%%% RSN=%%%%%

Explanation

The OMPE Collector subsystem failed to detach a 64bit memory object.

System action

OMPE collector processing continues.

User response

Contact IBM support.

KO2Z061E OMPE Vvrm Member=%%%% No parm data found

Explanation

The OMPE Collector subsystem detected than invalid parameter data is specified.

System action

The subsystem function is abnormally terminated.

User response

Specify valid parameter data and re-execute the subsystem function.

KO2Z062E OMPE V*vrm* Member=%%%% RID=%%%% KEY=%%%%%%% unrecognized/misplaced keyword

Explanation

The subsystem detected an incorrect parameter record while reading the indicated member name. The

RID= value identifies the member record number and the KEY= value identifies the incorrect keyword.

System action

The subsystem function terminated.

User response

Correct the problem and re-execute the subsystem function.

KO2Z063E OMPE Vvrm Member=%%%% unsupported

Explanation

The subsystem parse routine detected an incorrect input member name.

System action

The subsystem function is abnormally terminated.

User response

Specify a supported member name and re-execute the subsystem function.

K02Z064E	OMPE V <i>vrm</i> XCF timer reset error
	XCFTIMER=%% is invalid

Explanation

The subsystem parse routine detected that an invalid XCF timer value was specified.

System action

The subsystem command is abnormally terminated.

User response

Specify a numeric timer interval when executing the command.

```
KO2Z065E OMPE Vvrm Member=%%%%
initialization failed
```

Explanation

The subsystem failed to parse and initialize the specified member record data.

System action

The subsystem function is abnormally terminated.

User response

Specify valid member data keywords and re-execute the subsystem function.

K02Z069E

OMPE Vvrm Server virtual storage limit MEMLIMIT(x"!!!!!!! !!!!!!!"MB) setting discovered

Explanation

The OMPE Collector subsystem discovered the 61-bit memory object setting value specified for the OMPE Collector started task.

System action

None.

User response

None.

KO2Z069I OMPE V*vrm* The value for the virtual storage limit of the server is MEMLIMIT(%%%%%%%%).

Explanation

Depending on the specified value for the virtual storage limit of the server, one of the following messages might be displayed:

Not specified

KO2Z035I OMPE Vvrm The value for the virtual storage limit of the server is MEMLIMIT(NOLIMIT).

MEMLIMIT=NOLIMIT

KO2Z035I OMPE Vvrm The value for the virtual storage limit of the server is MEMLIMIT(NOLIMIT).

MEMLIMIT=4M

KO2Z069I OMPE Vvrm The value for the virtual storage limit of the server is MEMLIMIT(x"00000000_0000004"MB).

The maximum value that can be specified for MEMLIMIT is 2048M.

KO2Z073E OMPE Vvrm Virtual storage heap %%%% element %%%%%% failed. RC=%%%%% RSN=%%%% %%%%

Explanation

An internal error occurred.

System action

The virtual storage heap request failed with error codes and reason codes.

User response

Check the error codes and the reason codes for more information.

KO2Z074I

OMPE Vvrm DAPICOMM structure table %%%%%%%%%% RC=%% %% RSN=%%%%%%%%%%

Explanation

The status of the Common Collector structure that is used to communicate the D5API request from the Agent address space is shown.

System action

The initialization of the OMGAMON Collector continues.

User response

None.

K02Z075I	OMPE V <i>vrm</i> Common field table
	initialization completed. RC=%%
	%%

Explanation

The initialization of the common field table is completed. The common field table is a dictionary that contains all data fields and their describing attributes. It is shared among the components within the address space. The common field table is prerequisite for the proper function of the user interfaces.

System action

None.

User response

None, if the return codes and the reason codes are set to zero. Otherwise, contact IBM Support.

KO2Z076I OMPE V*vrm* Common field table release completed. RC=%%%% RSN=%%%%%%%%%

Explanation

The common field table is released.

System action

None.

User response

None if the return codes and the reason codes are set to zero. Otherwise, contact IBM Support.

KO2Z077I OMPE Vvrm CMD Display

Shows the first line of the multi-line write to operator (WTO) message output. This message is followed by multi-line WTO data lines.

System action

The command output is displayed.

User response

None.

K02Z078I

display text from command D OMPE, STATUS

Explanation

Shows the DISPLAY OMPE, STATUS command data lines. This message displays the following information:

- Subsystem name
- Subsystem initialization date and time
- Current TRACE status selected
- Current DEBUG status selected
- SMF record number (currently unused)
- PARMLIB(RKD2PAR) OMPEnn member name selected
- PARMLIB(RKD2PAR) OMPEnn member parameter data set name selected
- LOADLIB(TKANMOD) Load module data set name selected
- Status of the Event Notification Facility Task (ENF) (currently unused)
- Name of the sysplex selected
- Name of the XCF group selected
- SSI processing trap selected for TSO/E user IDs (currently set to none)
- SSI processing trap selected for STC address spaces (currently set to none)
- SSI processing trap selected for JOB address spaces (currently set to none)
- SVC screening member name selected (currently unused)
- Name of the automatic command member name (currently unused)
- Name of the system-level name/token pair created by the subsystem
- The input parameters specified in the INITPARM SSI keyword to initialize the subsystem
- Name of the generic operator command interface member (currently unused)

- · Subsystem load module protection option selected
- Resource manager interface member name selected (currently unused)
- Resource manager interface abend limit (currently unused)
- Current setting of the RKD2PAR member refresh status (currently set to LOCK)
- Type of cross-memory environment selected and created by the subsystem
- Maximum number of XCF subtasks requested to be attached to process Receive requests

System action

The command data output is displayed.

User response

None.

Explanation

Shows the DISPLAY OMPE, STATUS command end line.

System action

The command end line is displayed.

User response

None.

```
KO2Z080I OMPE Vvrm Subsystem debug
mode is %%%
```

Explanation

```
This message is displayed in response to the VARY OMPE,DEBUG=[ON|OFF) subsystem command.
```

System action

The command is successfully executed.

User response

None.

KO2Z081I OMPE Vvrm Subsystem has been [Activated | Inactivated]

Explanation

This message is displayed in response to the VARY OMPE,[ACTIVE|INACTIVE] subsystem command.

System action

The command is successfully executed.

User response

None.

K02Z083E	OMPE Vvrm Invalid subsystem
	command. CMD=%%%%%%%

Explanation

A not valid subsystem command was issued.

System action

The subsystem command is rejected.

User response

Specify a valid subsystem command.

KO2Z085I OMPE V*vrm* Subsystem Trace mode is [ON|OFF]

Explanation

This message is displayed in response to a VARY OMPE,TRACE=[ON|OFF] command.

System action

The trace mode status is set to the specified state.

User response

None.

KO2Z086I OMPE Vvrm XCF gateway initialization %%%%%%%%%

Explanation

The current status of the XCF gateway component is displayed. Values might be INITIALIZED or FAILED.

System action

If the initialization of the OMEGAMON for Db2 PE Collector is not completed, the status FAILED is displayed. The OMEGAMON for Db2 PE Collector ends abnormally.

User response

None.

KO2Z087W OMPE V*vrm* Subsystem shutdown already in progress. Command rejected

Explanation

A previous subsystem Shutdown command request is already in progress. The system is being shut down and will not accept additional Shutdown command requests.

System action

The current Shutdown command is rejected.

User response

None.

KO2Z090E OMPE Vvrm SUB=%%%% REL=% %%% subsystem name unusable. Choose a different name RC=!!!! RSN=!!!!!!!

Explanation

The OMPE collector subsystem initialization detected that the specified subsystem name on the PARM= keyword of the OMPE Collector started task JCL procedure cannot be activated.

System action

OMPE Collector initialization is abnormally terminated.

User response

Contact IBM support.

KO2Z091E OMPE V*nnn* Collector address space is terminating due to PESERVER failure.

Explanation

The PESERVER subtask failed. It cannot be restarted due to serveral ABENDS.

System action

The OMEGAMON Collector address space is terminated.

User response

Restart the OMEGAMON Collector address space. If the failure persists, contact IBM Support.

KO2Z092E OMPE Vvrm Collector <V1> Function=<V2> failed. SSM=<V3> RC=<V4> RSN=<V5>

Explanation

An error occurred.

- <V1> is the function ID.
- <V2> is the function routine name.
- <V3> is the failing Collector subsystem module.
- <V4> is the return code that is returned from the function routine.
- <V5> is the reason code that is returned from the function routine.

System action

The OMEGAMON for Db2 PE Collector is abnormally terminated.

User response

Contact your systems programmer.

K02Z092I	OMPE V <i>vrm</i> XCF gateway data
	receive tasks shortage relieved

Explanation

The shortage of the tasks to receive data is relieved.

System action

The processing of incoming tasks to receive data continues.

User response

None.

```
KO2Z095E OMPE Vvrm %%%% error RC=%%
%% DDN=%%%% MEM=%%%%%
LIB=%%%%
```

Explanation

The OMPE collector initialization detected an error in the OMPE collector configuration.

System action

OMPE Collector initialization is abnormally terminated.

User response

Correct the configuration and restart the OMPE Collector.

KO2Z096E OMPE Vvrm APF-authorization required RC=%%%% RSN=%%% % LIB=%%%%%%%%%

Explanation

The OMPE collector initialization detected that the specified load module library needs to be APF-authorized.

System action

OMPE Collector initialization is abnormally terminated.

User response

APF-authorize the identified load module library and restart the OMPE Collector.

K02Z097E	OMPE Vvrm MEMBER=%%%%%%%
	%% ECSA storage obtain failure

Explanation

The OMPE collector initialization could not obtain the required common storage buffer to complete the specified function.

System action

OMPE Collector initialization is abnormally terminated.

User response

Contact your systems programmer.

K02Z099E	OMPE Vvrm Parse error Member=
	%%%% keyword table overflow

Explanation

The subsystem keyword parser detected an error while parsing keyword data from the indicated member.

System action

The parse function is terminated.

User response

Contact IBM support.

KO2Z200I OMPE Vvrm Load modules loaded from LIB=%%%%%

Explanation

All required subsystem load modules have been successfully loaded from the specified load module library by the loader function of the OMPE subsystem.

System action

Subsystem initialization continues.

User response

None.

K02Z201E	OMPE Vvrm DYNALLOC Error.
	ERR=%% INFO=%% LIB=%%%%

A dynamic allocation error was detected during subsystem initialization.

System action

Subsystem initialization terminated.

User response

Verify that the correct library name was specified and restart the OMPE subsystem.

K02Z202E	OMPE Vvrm Subsystem load
	library OPEN error LIB=%%%%%%
	%

Explanation

A data set Open error was detected during subsystem initialization processing.

System action

Subsystem initialization is abnormally terminated.

User response

Contact IBM support.

KO2Z203E OMPE Vvrm BLDL failed for MOD= %%%%% from LIB=%%%%%%%%

Explanation

Subsystem initialization could not locate a required load module in the specified load module library.

System action

Subsystem initialization is abnormally terminated.

User response

Verify that the correct load module library has been specified. Correct the problem and restart the OMPE Collector.

KO2Z204E OMPE Vvrm ECSA load error MOD= %%%%%%%% from LIB=%%%%%

Explanation

Subsystem initialization could not load the required load modules in the common service area.

System action

Subsystem initialization is abnormally terminated.

User response

Contact your systems programmer.

```
KO2Z206E OMPE Vvrm TKANMOD DCB
storage obtain failed LIB=%%%%
%%
```

Explanation

Subsystem initialization processing could not obtain 24-bit virtual storage in the OMPE Collector address space required to dynamically define a DCB control block.

System action

Subsystem initialization is abnormally terminated.

User response

Contact your systems programmer.

KO2Z210E OMPE Vvrm ATTACH call error LMOD=%%% ARC=%%%% RC=% %%% RSN=%%%%

Explanation

The Attach service request failed to attach the indicated specified load module.

System action

The Attach service request is abnormally terminated.

User response

Contact IBM support.

```
KO2Z220E OMPE Vvrm OMPECT control
structure ESQA storage obtain
failed
```

Explanation

Subsystem initialization processing could not obtain ESQA storage for the OMPECT common control structure.

System action

Subsystem initialization is abnormally terminated.

User response

Contact your systems programmer.

KO2Z221I OMPE Vvrm Load module page protection is active

Subsystem initialization successfully page-protected all commonly loaded load modules.

System action

Subsystem initialization continues.

User response

None.

KO2Z222I OMPE Vvrm PTRACE=ON Activated for MOD=%%%%

Explanation

Subsystem initialization successfully activated SYSTRACE processing. Entry and exit subsystem functions are recorded in the z/OS SYSTRACE table.

System action

Subsystem initialization continues.

User response

None.

KO2Z603E OMPE Vvrm EOT resource manager %%%%%%%% abnormally terminated

Explanation

The indicated end-of-task OMPE Collector subsystem resource manager abnormally terminated.

System action

OMPE Collector processing continues.

User response

Contact IBM support.

KO2Z604E OMPE Vvrm EOM resource manager %%%%%%%% abnormally terminated

Explanation

The indicated end-of-memory OMPE Collector subsystem resource manager abnormally terminated.

System action

OMPE Collector processing continues.

User response

Contact IBM support.

KO2Z605E OMPE V*vrm* %%%% resource manager %%%%%%%% abnormally terminated

Explanation

The identified OMPE Collector subsystem resource manager abnormally terminated.

System action

OMPE Collector processing continues.

User response

Contact IBM support.

K02Z606I	OMPE Vvrm Defined zIIP CPUIDs:
	%%%,%%%,%%%,%%%,%%
	%,%%%,%%%,

Explanation

At OMPE Collector initialization, the number of zIIP processors that are currently defined for the MVS image are indicated.

System action

The OMPE Collector initialization continues.

User response

None.

Explanation

A subsystem command was issued and there is no output data to display.

System action

Subsystem processing continues.

User response

None.

K02Z609E	OMPE Vvrm Structure error
	detected by command routine=%
	%%%

A subsystem command was issued and an abend condition was detected.

System action

The command is rejected.

User response

Contact IBM support.

KO2Z611E OMPE Vvrm Parse error. Keyword not found. Member=%%%% KEY= %%%%%

Explanation

A parsing error was encountered for the specified member name. The error is identified by the KEY= keyword.

System action

Subsystem function processing is terminated.

User response

Correct the error and re-execute the subsystem function.

KO2Z612E OMPE V*vrm* Parse error. Invalid keyword table supplied

Explanation

An internal parsing error was detected by the subsystem parsing routine.

System action

Subsystem function processing is terminated.

User response

Contact IBM support.

KO2Z613I Vvrm CMD Display nnn

Explanation

This message is displayed as a data line of a multi-line write to operator (WTO) message in response to a DISPLAY OMPE, DIAGS command.

System action

The command is executed.

User response

None.

KO2Z615I Vvrm CMD Display nnn

Explanation

This message is displayed as a data line of a multi-line write to operator (WTO) message in response to a DISPLAY OMPE, ZAP command. The following information is displayed:

Module

The name of the subsystem control section

Version

The control section subsystem version number

Level

The current PTF level

Date

The assembled date

Time

The assembled time

Trace

The current trace option status

System action

The command is executed.

User response

None.

KO2Z616I Vvrm CMD Display nnn

Explanation

This message is displayed as data line of a multi-line write to operator (WTO) message in response to a global storage list (GSL) DISPLAY OMPE, GSL command. The following information is displayed:

GSL=nnn

The number of GSL structures currently created by the subsystem.

SP=nnn

The storage subpool number of the GSL structure.

EPA=entry

The entry point address of the GSL processing routine.

InUse

The number of GSL entries currently used by the subsystem.

Freed

The number of GSL entries freed by the subsystem.

TotalStg

The total amount of common virtual storage used by the subsystem.

Next-GSL

The address of the next GSL structure.

Address

The address of the common virtual storage element.

Xlength

The length of the common storage element.

SP

The subpool number of the virtual storage element.

Key

The storage protection key of the current storage element.

FreeWhen

When will the virtual storage element be freed.

Owner

The owner of the virtual storage element.

System action

The command is executed.

User response

None.

KO2Z618E OMPE Vvrm LXRES linkage index reserve failed

Explanation

The subsystem could not obtain a system linkage index required to build the cross-memory environment.

System action

Subsystem function processing is terminated.

User response

Contact your systems programmer.

KO2Z619E OMPE Vvrm ETCRE entry table create failed

Explanation

The subsystem could not create a cross-memory environment entry table entry.

System action

Subsystem function processing is terminated.

User response

Contact IBM support.

K02Z620E	OMPE Vvrm ETCON entry table
	connect failed

Explanation

The subsystem failed to connect a cross-memory environment entry table.

System action

Subsystem function processing is terminated.

User response

Contact IBM support.

K02Z621E	OMPE Vvrm Cross-memory
	environment creation failed. CALL=%%%% ABEND=%%%%%
	RSN=%%%%%

Explanation

The subsystem abnormally terminated while trying to create the required cross-memory environment.

RSN= indicates the reason code. For more information, see "KO2Z reason codes" on page 417.

System action

Subsystem processing is abnormally terminated.

User response

Contact IBM support.

```
KO2Z622E OMPE Vvrm Task level name/
token pair %%%% failed RC=%%
%%
```

Explanation

The subsystem could not create a task level name/ token pair.

• RC= indicates the return code. For more information, see "KO2Z return codes" on page 417.

System action

Subsystem processing is abnormally terminated.

User response

Contact IBM support.

K02Z623I	OMPE Vvrm Cross-memory
	environment successfully created

The subsystem successfully created the required cross-memory environment.

System action

Subsystem processing continues.

User response

None.

KO2Z624E OMPE V*vrm* Cross-memory environment creation failed RC=% %%% RSN=%%%%

Explanation

The subsystem could not create the required crossmemory environment.

- RC= indicates the return code. For more information, see "KO2Z return codes" on page 417.
- RSN= indicates the reason code. For more information, see <u>"KO2Z reason codes" on page 417</u>.

System action

The cross-memory environment is not created.

User response

Contact IBM support.

KO2Z625E OMPE Vvrm %%%% Module %%% % ABENDs exceeded and has been disabled

Explanation

The indicated load module has exceeded the number of allowed abends and has been disabled.

System action

Future calls to the indicated module will be rejected.

User response

Contact IBM support.

KO2Z631I OMPE Vvrm SSM=%%%%%%%% RESMGR=%%%%%%%%% environmental error

Explanation

The OMPE Collector subsystem detected an environmental error associated with the identified resource termination manager.

System action

OMPE Collector processing continues.

User response

Contact IBM support.

```
KO2Z636I Vvrm CMD Display nnn
```

Explanation

This message is displayed in response to a DISPLAY OMPE, XCF command.

System action

The command is executed.

User response

None.

K02Z637E	OMPE Vvrm XCF environment
	creation failed RC=%%%% RSN=
	%%%%

Explanation

The cross-coupling facility communication interface component failed to initialize.

- RC= indicates the return code. For more information, see "KO2Z return codes" on page 417.
- RSN= indicates the reason code. For more information, see "KO2Z reason codes" on page 417.

System action

The cross-coupling facility communication environment is not initialized.

User response

Contact IBM support.

K02Z638I	OMPE Vvrm Session %%%%%%%
	%/%%%%%%%% joined XCF: %
	%%%%%%%/%%%%%%%%%%%
	%%%%%%).

Explanation

A classic Collector session or a common Collector session joined the specified XCF group name. The XCF member name, the LU name, and the maintenance level are indicated.

System action

None.

User response

None.

KO2Z639E OMPE Vvrm XCF request %%%% SSM=%%%% failed RC=%%%%% RSN=%%%%

Explanation

The cross-coupling facility communication interface component issued an XCF request and the request failed.

- RC= indicates the return code. For more information, see <u>"KO2Z return codes" on page 417</u>.
- RSN= indicates the reason code. For more information, see "KO2Z reason codes" on page 417.

System action

The XCF service request caller is notified about the failure with return and reason codes.

User response

Contact IBM support.

K02Z640I	OMPE Vvrm XCF SYSPLEX=%%%
	% GROUP=%%%% MEMBER=%%
	%%

Explanation

This message shows sysplex name, group name, and member name associated with a specific service request.

System action

None.

User response

None.

KO2Z641E OMPE Vvrm IRB failed to attach % %%% ABEND=%%%%% RSN=%% %%

Explanation

An Attach failure on behalf of the Attach service requestor occurred.

System action

The Attach service request is terminated.

User response

Contact IBM support.

K02Z642E

OMPE Vvrm XCF SEND request failed fetch/store access SSM=% %%% RC=%%%% RSN=%%%%%

Explanation

The XCF Send service request failed while validitychecking input parameter structures.

System action

The XCF initialization task is terminated.

User response

Contact IBM support.

K02Z643E	OMPE Vvrm Receive task %%%%
	%%%% disconnected from XCF
	group %%%%%%%%% member %
	%%%%%%%%%%%%%%%%%%%

Explanation

The classic session successfully disconnected from the identified XCF group name and member name.

System action

None.

User response

None.

Explanation

The response for DB2 performance data is cancelled because the requestor is no longer active.

System action

The XCF gateway component storage releases the response data buffer.

User response

Check the RSN= reason code for additional diagnostic information.

KO2Z644E	OMPE Vvrm XCF service failed
	MOD=%%%% ABEND=%%%%
	RSN=%%%%

A failure in the XCF service routine occurred.

System action

The XCF-related function is terminated.

User response

Contact IBM support.

KO2Z646E OMPE Vvrm XCF %%%%%%%% failed SR=%%%%/%% RC=%%% % RSN=%%%% MEMBER=%%%%% %%%%%%%%%%%%%%%

Explanation

Errors occurred in the XCF Message Receive routine.

System action

The Message Receive request is rejected.

User response

This error is possibly caused because a member of the OMPEXCF group is terminating. Verify that the XCF member is still in the system. If not, restart the member.

KO2Z647E OMPE Vvrm XCF SCHEDIRB failed MOD=%%%% RC=%%%% RSN=% %%%

Explanation

The XCF Message Receive routine could not schedule a Send request to the target member.

System action

The Message Receive request is rejected.

User response

Contact IBM support.

K02Z648E	OMPE Vvrm XCF Load failed for
	SSM=%%%% ABEND=%%%%
	RSN=%%%%

Explanation

The target load module specified on the CALL= operand of the Send service request could not be z/OS loaded.

System action

The Send service request is terminated with return and reason codes.

User response

Contact IBM support.

K02Z649E	OMPE Vvrm XCF component LOAD
	failed SSM=%%%%%
	RSN=%%%%

Explanation

The component load module specified on the CALL= operand of the Send service request could not be z/OS loaded.

System action

The Send service request is terminated with return and reason codes.

User response

Contact IBM support.

K02Z650I	OMPE Vvrm User options member
	%%%%%%% not found in RKANPAR.
	Using internal defaults

Explanation

The user options member could not be found in the RKANPAR parameter dataset concatenation.

System action

The OMPE Collector initialization continues using all internal defaults.

User response

None.

KO2Z652E OMPE Vvrm SSM=%%%% send request failed RC=%%%%% RSN=% %%%

Explanation

The XCF Send service request failed to complete.

System action

The Send service request is rejected.

User response

Contact IBM support.

K02Z653E

OMPE Vvrm System level name/ token pair %%%% RC=%%%% SSM=%%%%

Explanation

A system level token could not be created or deleted.

System action

The OMPE Collector initialization is abnormally terminated.

User response

Contact IBM support.

KO2Z654E OMPE Vvrm XCF environmental error RC=%%%% RSN=%%%% SR=%%%%/IXCMSGO MEMBER= %%%%%%%%%%%%%%%%%%%%%%

Explanation

The XCF component detected an internal error while processing a Data Send or Data Receive request.

System action

The XCF request is abnormally terminated.

User response

Contact IBM support.

KO2Z657E OMPE V*vrm* XCF response failed RC=%%%% RSN=%%%% SENDER=%%%%%%%%% RECEIVER=%%%%%%%%%%

Explanation

The XCF request for data failed to complete.

System action

The XCF request is abnormally terminated.

User response

Contact IBM support.

KO2Z658 OMPE Vvrm The dependent WLM Enclave %%%%%% failed. RC=% %%%% RSN=%%%%%%%%%

Explanation

The WLM enclave to support the zIIP enablement services failed to initialize.

System action

The initialization of the OMEGAMON Collector continues.

User response

Check the error codes and the reason codes for more information.

KO2Z659I OMPE V*nnn* WLM Enclave%%%% %% successful. IIPHONORPRIORITY=%%% zIIPs=%%%%%%%%.

Explanation

The zIIP offload WLM enclave is created or deleted. The message field IIPHONORPRIORITY= shows the value that is specified in the IEAOPTxx member of the MVS PARMLIB.

- If IIPHONORPRIORITY=NO is specified, standard processors do not process zIIP workloads.
- If IIPHONORPRIORITY=YES is specified, standard processors process zIIP workloads.

The message field zIIPs= shows the number of online zIIP processors that are detected by the OMPE Collector initialization process.

System action

The initialization of the subsystem continues.

K02Z660	OMPE Vvrm zIIP Enablement
	failed. RC=%%%%
	%%%%

Explanation

The WLM enclave to support the zIIP enablement services is initialized successfully.

System action

The initialization of the OMEGAMON Collector continues.

User response

None.

K02Z661E	OMPE Vvrm The zIIP service
	failed. SSM=%%%%%%%%%
	ABEND=%%%%% RSN=%%%%%
	%%%

Explanation

A processing failure is indicated by the zIIP enablement and disablement services component.

System action

The zIIP service request failed with an U2008 ABEND code and reason code.

User response

Check the reason codes for more information.

KO2Z662I OMPE V*nnn* Common routing table task %%%%%%%%%%% AUTOTIME=%%%%% ROUT=%%% %%%%%.

Explanation

The message field %%%%%%%%%%% shows one of the following status messages:

CIFI failed

The initialization of the IFI processing failed.

Defaults to

The AUTOTIME real time option is not specified. A default interval of 5 seconds is used when copying the PE Server routing table to the common routing table.

Initialized

The DB2 routing table is initialized successfully.

OverflowErr

The PE Server routing table storage size does not match the common routing table storage size.

Parse error

The AUTOTIME real time option that is specified in the OMPEOPTS real time options member is invalid. An interval of 5 seconds is used when copying the PE Server routing table to the common routing table.

Terminated

The virtual storage of the DB2 routing table is released successfully.

Wait-PEinit

The initialization of the DB2 routing table is waiting for the PESERVER initialization to complete.

The message field *AUTOTIME* = specifies the number of seconds at which the DB2 routing table is refreshed.

The message field *ROUT* = shows the ECSA virtual storage address of the DB2 routing table.

System action

The initialization of the subsystem continues.

K02Z663I	OMPE Vnnn The PESERVER
	subtask DGOVMSTR restarted
	successfully. RC=%%%% RSN=%
	%%% TCB=%%%%%

Explanation:

The PESERVER master subtask failed because DB2 stopped. The PESERVER master subtask restarted successfully.

KO2Z664I OMPE Vvrm The PESERVER subtask %%%%%%%%

completed successfully.

Explanation:

The PESERVER master subtask completed successfully.

KO2Z667I OMPE Vvrm XCF Gateway message ID Ko2Z665W suppressed. LPAR= %%%%%%%% COUNT=%%%%% %%%%

Explanation

The XCF send service request was sent to LPAR %%% %%%%%.

The message ID KO2Z665W was suppressed %%%% %%%% times.

System action

The XCF send service request is rejected.

User response

Start the OMEGAMON PE Collector on the target LPAR.

KO2Z665W LPAR=Lparname not connected to service XCF request SSID=Subsystem-ID CBA=Servicerequest RSN=Reason-code.

Explanation

- *Lparname* specifies the remote XCF gateway target LPAR.
- Subsystem-ID specifies the target DB2 subsystem.
- Service-request specifies the remote control block access request routine
- *Reason-code* is RSN=0000 1292 for version 5.1.0 or RSN=0000 1396 for version 5.1.1

A member of the XCF-gateway sent a request to a member (LPAR) that resides on a remote XCFgateway. The member on the remote XCF-gateway is not yet fully initialized, or it does not exist. Therefore DB2 subsystem monitoring data cannot be exchanged with the specified remote XCF gateway.

User response

Verify that the remote XCF-Gateway LPAR is successfully initialized and connected. Restart the request.

K02Z669W

The maintenance level of the XCF gateway is not compatible with OMEGAMON for Db2 PE <V1>. Sending system:<V2>/<V3>. Receiving system:<V4>/<V5>

Explanation

The PTF maintenance levels of the sending and the receiving OMEGAMON Collector XCF gateway must be the same.

- *<V1>* is version 5.4.0.
- *<V2>* is the name of the sending system where the local OMEGAMON Collector is running.
- *<V3>* is the PTF maintenance level of the sending OMEGAMON Collector XCF gateway.
- *<V4>* is the name of the receiving system where the remote OMEGAMON Collector is running.
- *<V5>* is the PTF maintenance level of the receiving OMEGAMON Collector XCF gateway.

System action:

The request for data is rejected by the receiving XCF gateway.

User response

Verify the PTF maintenance levels of the local and the remote XCF gateway by checking the message ID KO2Z058I in the job log of the local and the remote OMEGAMON Collector address space.

If the PTF maintenance levels do not match, install the latest maintenance level on all OMEGAMON Collectors and shut down and restart the OMEGAMON Collector address spaces.

KO2Z670W The request to send data is rejected by OMEGAMON for Db2 PE because the maintenance levels of the XCF gateways are not compatible.

Explanation

The PTF maintenance levels of the sending and the receiving XCF gateway do not match.

• *<V1>* is the version number of OMEGAMON for Db2 PE on the sending system.

System action:

The local XCF gateway rejects the request to send data.

User response

Install the latest maintenance level on all OMEGAMON Collectors and shut down and restart the OMEGAMON Collector address spaces.

```
KO2Z806I OMPE Vnnn Session %%%%%%%
%/%%%%%%%% disconnected
from XCF group %%%%%%%%
%/%%%%%%%%% (%%%%%%%
%).
```

Explanation

The classic session or the common collector session successfully disconnected from the specified XCF group name.

System action

None.

User response

None.

KO2Z808E OMPE Vvrm SSM=%%%%%%%% SR=%%%%%%%%% failed RC=%% %% RSN=%%%% MEMBER=%%% %%%%%%%%%%%%%%%%%

Explanation

This message is issued by the OMPE Collector subsystem to indicate that the service request issued by the OMPE Server caller has failed.

- RC= indicates the return code. For more information, see "KO2Z return codes" on page 417.
- RSN= indicates the reason code. For more information, see "KO2Z reason codes" on page 417.

System action

The service request is rejected.

User response

Contact IBM support.

KO2Z809W OMPE Vvrm Server %%%% previously bound to COMPID=%% %% BIND=%%%% used

Explanation

This message is issued by the OMPE Collector subsystem when it detects that a server is already connected to the XCF component. If the BIND=REUSE option is in effect, the OMPE Collector subsystem proceeds to reconnect the server. If the BIND=NOREUSE option is in effect, the subsystem fails the BIND service request.

System action

The BIND service request is handled based on the BIND option specified.

User response

If BIND=NOREUSE is in effect, specify BIND=REUSE in member RKD2PAR(OMPE00) to allow BIND to reuse the same name/token pair.

KO2Z810E OMPE Vvrm OMPE collector %%% %%%%% SSID=%%%%%%%%% MEMBER=%%%%%%%%%%%%%%% %%%% response not received

Explanation

This message is issued by the OMPE Collector subsystem XCF component to indicate that a request for DB2 performance data sent to a remote LPAR/ VMID did not receive a response.

System action

The Send service request is abnormally terminated.

User response

Contact IBM support.

KO2Z895E OMPE Vvrm SSI Module %%%% exceeded execution limit

Explanation

The indicated load module has exceeded its execution limit.

System action

The z/OS subsystem interface (SSI) function is abnormally terminated.

User response

Contact IBM support.

KO2Z896E OMPE Vvrm SSM=%%%%%%%% exceeded %% seconds execution time limit

Explanation

This message is issued by the OMPE Collector subsystem XCF component to indicate that the specified load module has exceeded its execution limit.

System action:

The request is abnormally terminated.

User response

Contact IBM support.

K02Z900I	OMPE Vvrm Subsystem Shutdown
	in Progress

Explanation

The VARY OMPE, SHUTDOWN command is currently being processed.

System action

The subsystem initiates shutdown processing.

User response

None.

```
KO2Z901W OMPE Vvrm XCF gateway data
receive tasks shortage detected
```

Explanation

Tasks to receive data are currently busy processing the corresponding requests.

System action

Requests to receive data are queued for later processing.

User response

You might want to increase the number of XCF gateway RECEIVE tasks that are specified by the XCFTASKS OMPEOPTS user option and restart the tasks that were started by the OMEGAMON for Db2 PE Collector.

KO2Z902I OMPE V*vrm* XCF gateway data receive tasks shortage relieved

Explanation

The shortage of the tasks to receive data is relieved.

System action

The processing of incoming tasks to receive data continues.

User response

None.

KO2Z904E OMPE Vvrm System level name/ token pair delete failed RC=%%% %%%

Explanation

The subsystem could not delete a system level name/ token pair.

• RC= indicates the return code. For more information, see "KO2Z return codes" on page 417.

System action

The subsystem is abnormally terminated.

User response

Contact IBM support.

K02Z907I	OMPE Vvrm System level name/
	token pair retrieve failed RC=%%
	%%%%

Explanation

The subsystem could not retrieve a system-level name/token pair.

• RC= indicates the return code. For more information, see "KO2Z return codes" on page 417.

System action

The subsystem terminated.

User response

Contact IBM support.

KO2Z920I OMPE Vvrm Command successfully issued

Explanation

The issued command has been successfully executed.

System action

The command is executed.

User response

None.

KO2Z921E OMPE Vvrm Invalid PARM specified. Function terminated

Explanation

The subsystem utility program detected a not valid input parameter.

System action

The utility function is terminated.

User response

Correct the problem and re-submit the utility request.

KO2Z922E OMPE V*vrm* Command not allowed from TSO/E Session

Explanation

The utility program cannot be executed from a TSO/E session as a called program or command processor.

System action

The utility function is terminated.

User response

Execute the utility function as a batch job or started task.

```
KO2Z923E OMPE Vvrm Subsystem %%%%
not found. Reset rejected
```

Explanation

The subsystem utility program cannot locate the indicated OMPE subsystem that has been requested as a target of the reset function.

System action

The utility function is terminated.

User response

Specify a valid OMPE subsystem name and re-execute the utility function.

KO2Z924I OMPE V*vrm* Subsystem %%%% Successfully reset

Explanation

The subsystem utility program successfully reset the indicated OMPE subsystem name.

System action

The indicated OMPE subsystem name is reset.

User response

None.

K02Z926E	OMPE Vvrm Unable to post
	asynchronous API caller
	SSM= <v1> RC=<v2> RSN=<v3></v3></v2></v1>

Explanation

An error occurred when trying to post the API caller.

- *<V1>* is the failing OMEGAMON for Db2 PE Collector subsystem module name.
- <*V2>* is the return code that is issued by the failing module.
- <*V*3> is the reason code that is issued by the failing module.

System action

The asynchronous API call is abnormally terminated.

User response

Contact your system programmer.

KO2Z956I OMPE Vvrm Subsystem has been successfully shut down

Explanation

None.

System action

Subsystem processing is terminated.

User response

None.

KO2Z958I OMPE V530 PE Server RTG service request failed. RC=000C RSN=%% %%%%%

Explanation

The OMPE Collector subsystem was unable to process a common collector request for DB2 performance monitoring data.

- *RC=000C* indicates that a severe error occurred processing an initialization function.
- *RSN=* shows the reason code associated with the error return code.
- *RSN=00091228* OMPE Collector started task address space is not up and running.
- *RSN=00091232* OMPE Collector started task address space not responding.

System action

The Service request for DB2 performance monitoring data is rejected.

User response

Start the OMPE Collector started task address space.

KO2Z959I OMPE Vnnn Initialization verification procedures bypassed. EXECIVPS=NO

Explanation

The OMPE Collector subsystem by default, at initialization time, executes the initialization verification procedures. When EXECIVPS=*NO* is specified, the initialization verification procedures are bypassed.

System action

The initialization verification procedures are not processed.

User response

Specifiy EXECIVPS=*YES* in RK2DPAR member OMPEOPTS to have the initialization verification procedures executed during OMPE Collector started task address space initialization.

KO2Z960E OMPE V530 PE Server environment error. RTG container address not initialized. RC=000C RSN=%%%%%%%

Explanation

The OMPE Collector subsystem was unable to locate the PE Server list of monitored DB2 subsystems.

- *RSN=00088544* PE Server subtask failed to properly initialize.
- *RSN=00088548* PE Server routing table address of DB2 subsystems is not initialized.
- *RSN=00088552* PE Server routing table structure failed validity checks.
- *RSN=00088556* PE Server routing table monitored DB2 subsystem container contains zero entries.
- *RSN=00088560* PE Server routing table monitored DB2 subsystems container contains.

System action

The OMPE Collector subsystem fails to initialize its internal structures that point to the PE Server list of monitored DB2 subsystem. Classic and Common Collector sessions will fail display any monitored DB2 subsystem data.

User response

Review the job log for additional error messages that may have been issued by the PE Server component and verify that the RKD2PAR member OMPEMSTR does not contain validity check errors.

KO2Z962E OMPE Vvrm Class PE routing service error. SSM=%%%%%%% % SSID=%%%%% RC=%%%% RSN=%%%%%%%

Explanation

A request to discover the status of a DB2 subsystem did not complete successfully.

- <v1> shows the requesting OMPE Collector subsystem module name
- <v2> shows the target DB2 subsystem identifier
- <v3> shows the service request return code
- <v4> shows the service request reason code

System action

The DB2 subsystem instance request is rejected.

User response

Start the OMPE Collector started task address space.

K02Z999E	OMPE Vvrm Subsystem error.		
	module=%%%%%%%%% ABEND=		
	%%%% REASON=%%%%%%%%%		

Explanation

The OMPE subsystem recovery/termination manager indicates that the currently executing subsystem function was terminated.

System action

The subsystem might be shut down depending on the severity of the abend.

User response

Contact IBM support.

Chapter 3. Troubleshooting and support

This section summarizes what you can do if you encounter problems.

"Troubleshooting during installation" on page 465 "Troubleshooting commands" on page 465 "Creating a diagnostic report" on page 470 "Responding to dialog boxes" on page 470 "Troubleshooting for Performance Expert Client" on page 470 "Troubleshooting for Performance Warehouse" on page 471 Troubleshooting for Buffer Pool Analyzer "Troubleshooting empty reports" on page 471

Troubleshooting during installation

When you install OMEGAMON XE for DB2 PE, you might encounter specific problems. The following examples help you make a corrective action that resolves the problem, or provide your IBM representatives with enough information so that they can resolve it.

In general, when you get an error message, complete these steps:

- 1. Try to specify what the problem is.
- 2. Determine the resource that is affected.
- 3. Obtain more information.

Error in RKLVLOG indicating that the connection failed

This error occurs when the HTTP/HPPTS daemon tries to obtain a special port. You receive repeating messages in the RKLVLOG indicating that the connection failed with errno 93.

This error happens when the HTTP/HPPTS daemon tries to obtain a special port. You will see the following error message:

(0000-E0A2716B:kbbssge.c,52,"BSS1_GetEnv") KDP_D2_STC="DSNFOM4S" (0001-E0A2716B:kbbssge.c,52,"BSS1_GetEnv") KDP_STATUS_REFRESH="60" (0002-E0A2716B:kdpd5api,257,"d5api_connect") K02I1000W Connection to OMPE Server DSNFOM4S Failed Subsystem DSN7 Return=00000000 Reason=0000006A Retrying in 60 Seconds (0000-E0B367EB:kdebbcn.c,35,"KDEB BaseConnect") connect failed, errno 93

To solve this problem, perform the following steps:

- 1. Stop the OMEGAMON Agent.
- 2. Edit the member KD5ENV in <variable R1>.<variable R2>.RKANPARU and insert HTTPS:0\ as first transport protocol for KDE_TRANSPORT. For example, KDE_TRANSPORT=\ IP.UDP PORT:1918 USE:N\ IP6.PIPE PORT:1918 USE:N\ ... HTTPS:0\
- 3. Save the member and restart the OMEGAMON Agent.

Troubleshooting commands

This section provides an overview of the Troubleshooting commands.

Usage

This section describes the DUMP command used to dump records from an input data set, and the TAPECOPY command used to copy records from an input data set to an output data set. The options for these commands are almost identical. DUMP and TAPECOPY can each occur once in a job step. The description of the subcommand options is intentionally brief, to avoid recurrences. See <u>subcommand</u> options for comprehensive descriptions.

The following topics provide additional information:

- "DUMP command" on page 466
- "TAPECOPY command" on page 467

DUMP command

This section provides an overview of the Troubleshooting command DUMP.

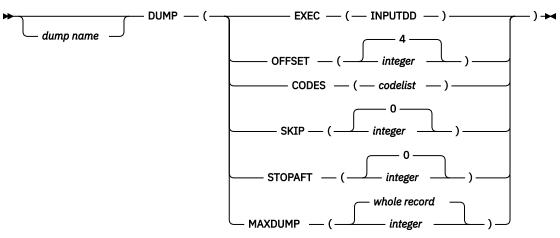
Usage

The DUMP command is a tool used for diagnosis. It provides, in dump format, a printout of an input data set. All records in the input data set, a selected range of records, or specific record types can be dumped.

Usage notes

- The DUMP command defines options for the record dump module.
- Dumps are written to SYSPRINT in a hexadecimal dump format.
- <u>"Sample JCL for DUMP and TAPECOPY commands" on page 469</u> shows sample JCL for DUMP and TAPECOPY commands.

Syntax



Subcommand options

dump name

A user-defined name printed on the dump. If this field is omitted, the records are identified with the name DUMP0001.

Ensure that the specified name is not the same as a OMEGAMON for DB2 PE command keyword or abbreviation.

EXEC

Specifies INPUTDD as the ddname of the input data set. INPUTDD is the only valid ddname for this option and must be specified.

OFFSET

The offset of the record code into the record. The record code is a 1-byte field at position offsetplus-1. For example, OFFSET(4) defines a record code in the fifth byte of the record. The offset must be a numeric value less than the actual length of the record. The maximum value is 999 999 999. The default is 4.

CODES

The code values for records to be processed. Each code is a 2-digit hexadecimal number. You can specify either of the following:

- A list of values, for example '01,02,03'
- A range of values, for example '01-03,05-07'

Each entry must be separated by a comma. Enclose the code list in quotes if more than one value is specified.

If this option is omitted, all record codes (00-FF) are processed.

SKIP

The number of records to be skipped before processing begins. The maximum value is 999 999 999. The default is 0, which means that processing begins with the first record.

STOPAFT

The number of records to be processed, starting after the number of records to be skipped (SKIP option). The maximum value is 999 999 999. The default is 0, which causes all records (after skipping, if specified) to be processed.

MAXDUMP

The length of the dump in bytes, starting from the beginning of the record. The default is the full length of the record. You can enter any integer in the range of 1 to 99 999. For example, if you specify MAXDUMP (128), only the first 128 bytes of input records are dumped.

Note: Some IFCID records can be up to 32 KB in length. If you use the default for MAXDUMP (the entire record), very large reports can be produced.

Example using DUMP

In this example:

- The DUMP is named DUMPSTAT.
- The ddname of the input data set is INPUTDD (the GLOBAL default).
- The offset of 4 defines a record code in the fifth byte of the record.
- Only records with a value of 01 or 02 in the fifth byte are dumped.
- The first 125 records of the input data set are skipped.
- The next 10 records that meet the specifications are dumped.
- Only the first 1 000 bytes of each record are dumped.

```
DUMPSTAT DUMP (
EXEC (INPUTDD)
OFFSET (4)
CODES ('01,02')
SKIP (125)
STOPAFT (10)
MAXDUMP (1000))
```

Note: See also "Sample JCL for DUMP and TAPECOPY commands" on page 469.

TAPECOPY command

This section provides an overview of the Troubleshooting command TAPECOPY.

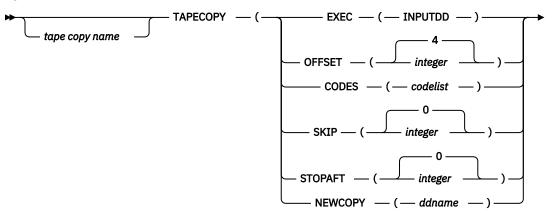
Usage

The TAPECOPY command is a utility tool that you can use to select a specified subset or all records from an input data set, and copy them to an output data set. The selection logic is identical to that used for the DUMP command.

Usage notes

- The TAPECOPY command defines options for the data set copy module.
- · Copies of selected portions of the input data set are produced on a user-specified output data set.

Syntax



►)►

Subcommand options

tape copy name

A user-defined name identifying the records copied. If this field is omitted, the records are identified by the name COPY0001.

Ensure that the specified name is not the same as a OMEGAMON for DB2 PE command keyword or abbreviation.

EXEC

Specifies INPUTDD as the ddname of the input data set. INPUTDD is the only valid ddname for this option and must be specified.

OFFSET

The offset of the record code into the record. The record code is a 1-byte field at position offsetplus-1. For example, OFFSET(4) defines a record code in the fifth byte of the record. The offset must be a numeric value less than the actual length of the record. The maximum value is 999 999 999. The default is 4.

CODES

The code values for records to be processed. Each code is a 2-digit hexadecimal number. You can specify either of the following:

- A list of values, for example '01,02,03'
- A range of values, for example '01-03,05-07'

Each entry must be separated by a comma. Enclose the code list in quotes if more than one value is specified.

If this option is omitted, all record codes (00-FF) are processed.

SKIP

The number of records that are skipped before processing begins. The maximum value is 999 999 999.

The default is 0. If 0 is specified, processing begins with the first record.

STOPAFT

The number of records to be processed, starting after the number of records to be skipped (SKIP option). The maximum value is 999 999 999.

The default is 0. This causes all records (after skipping, if specified) to be processed.

NEWCOPY

The ddname of the output data set. The default is TAPECOPY.

Example using TAPECOPY

In this example:

- The TAPECOPY is named COPYSTAT.
- The ddname of the input data set is INPUTDD (the GLOBAL default).
- The offset of 4 defines a record code in the fifth byte of the record.
- Only records with a value of 01 or 02 in the fifth byte are copied.
- The first 50 records of the input data set are skipped.
- The next 10 records that meet the specifications are copied.
- The ddname of the output data set is OUTDATA.

```
COPYSTAT TAPECOPY(
EXEC (INPUTDD)
OFFSET (4)
CODES ('01,02')
SKIP (50)
STOPAFT (10)
NEWCOPY (OUTDATA))
```

Sample JCL for DUMP and TAPECOPY commands

The following figure shows a sample JCL for the DUMP and TAPECOPY commands.

Note: The command syntax shown below is not appropriate in all circumstances. You must modify it to meet your requirements and system setup.

```
//TPCDUMP1 JOB
                  (INSTALLATION DEPENDENCIES)
//*
//*
//*
COPY INPUT DATA FILE TO SYSPRINT OR AN OUTPUT DATA FILE
//*
//*
     PEMAIN EXEC PGM=FPECMAIN
//STEPLIB DD DSN=FPE.FPELIB.RKANMOD,DISP=SHR
//SYSPRINT DD SYSOUT=X
//SYSOUT
//*
         DD SYSOUT=X
//*
      INPUT DATA SET ---
- - -
//INPUTDD DD DSN=FPE.FPELIB.INPUT1,DISP=SHR
//*
//*
     OUTPUT DATA SET
- - -
                     - - -
//*
//OUTDATA DD DSN=FPE.FPELIB.OUTPUT1,
// DISP=(NEW,CATLG),
11
           UNIT=SYSDA, SPACE=(TRK, (10,10), RLSE)
           DCB=(RECFM=VB,LRECL=4092,BLKSIZE=4096)
11
//*
         DD *
//SYSIN
--- TAPECOPY COMMAND EXAMPLE
                            ---
COPY0001 TAPECOPY (EXEC(INPUTDD), SKIP(125), STOPAFT(10), NEWCOPY(OUTDATA))
*
--- DUMP COMMAND EXAMPLE
                         ---
DUMP0001 DUMP (EXEC(INPUTDD),SKIP(125),STOPAFT(10),MAXDUMP(1000))
EXEC
*
```

Figure 1. Sample JCL for the DUMP and TAPECOPY commands

Creating a diagnostic report

If you have an error that you cannot resolve yourself, for example, if a function does not work correctly or an error message appears that you do not understand, you can create a diagnostic report that you can send to IBM support as a problem management report (PMR).

You create a report from the System Overview window. To forward the report to IBM support, ensure that you have specified your e mail settings in the global settings. For more information about specifying global settings, see Specifying global settings.

To create a diagnostic report:

1. In the System Overview window, click **Help** > **Diagnostics**.

The Diagnostics window is displayed.

- 2. Click the **Start** () toolbar button to start recording diagnostic information.
- 3. When you have recorded the entire information, click the **Stop** (\square) toolbar button.
- 4. Do one of the following:
 - Click the **Send** (\square) toolbar button to send the diagnostic report to IBM support.

The Send Diagnostic Information window is displayed. Type a brief description of the problem in the **Subject** field and click **OK**. The diagnostic report is sent to IBM support and deleted from your system.

• Click the **Save** (🛏) toolbar button.

The Save Diagnostic Information window is displayed. In the **Scenario** field, provide a detailed description of the error situation and click **OK**.

Responding to dialog boxes

OMEGAMON for Db2 PE supports a *modal* dialog boxes, such as message boxes, to which you must respond before you can proceed with any other action.

If such a dialog box is in the background, do the following:

1. Press Alt+Tab.

A dialog box is displayed.

- 2. Press the Tab key while holding the Alt key until the Java Cup and Steam Logo is selected.
- 3. Release the Alt key.

The previously invisible dialog box is displayed in the foreground.

4. Respond to the dialog box.

Troubleshooting for Performance Expert Client

This topic describes the problems that you might encounter in Performance Expert Client.

Performance Expert Client does not work correctly after startup

If you have a firewall installed on your workstation, ensure that Performance Expert Client has correct access permissions. Otherwise, Performance Expert Client does not work correctly.

Launching Netscape as HTML browser

If launching an HTML browser from Performance Expert Client fails, the browser is opened separately.

Troubleshooting for Performance Warehouse

The following sections describe the problems that you might encounter in Performance Warehouse.

Solving code-page problems when accessing Performance Warehouse

For some installations, you might receive SQL0332 errors when accessing Performance Warehouse.

To solve this problem, set DB2CODEPAGE to a value that is compatible with the host SCCSID. In addition, the SYSIBM.SYSSTRINGS table must contain a row that maps the two values in the INCCSID OUTCCSID columns. For more information about DB2CODEPAGE values, see the section **National Language Support Considerations** in one of the DB2 Connect Quick Beginnings books.

If you still cannot connect to Performance Warehouse, you might see the following message: SQL0332N - There is no available conversion for the source code page "1208 UNKNOWN 3" to the *target code page*. *Reason Code*. SQLSTATE=57017.

To solve this problem, add DISABLEUNICODE=1 in the file sqllib\db2cli.ini for the DB2 subsystem, where sqllib is the default DB2 Connect installation directory. See also the technical notes (Technotes) #1008683 and #1008573.

If DISABLEUNICODE does not work, you might get the following message: SQL0332N There is no available conversion for the source code page "01208" to the target code page "00437". Reason code "DSNXRIVB". SQLSTATE=57017.

To solve this problem, UNICODE support on z/OS must be enabled correctly including Enforced Subset and Round Trip method in the conversion image. For more information, see APAR PQ40270 and PMR #68853.

Restarting the OMEGAMON Collector

Before restarting the OMEGAMON Collector, which manages Performance Warehouse, disconnect from all Performance Warehouse clients and all subsystems of Performance Expert Clients that are connected.

This is necessary because the clients might hold a lock on the Performance Warehouse data tables and prevent the OMEGAMON Collector from restarting and initializing.

Running a CONVERT step with an incorrect data set

CONVERT steps assume Save data sets as input that were produced by Performance Expert batch reports. If a CONVERT step runs with an incorrect input data set, the OMEGAMON Collector fails (see error log) and is unable to run any processes. In this case, the OMEGAMON Collector must be stopped and restarted.

Troubleshooting empty reports

This topic lists and explains several reasons why your report might not contain any report data. Use this information as a guide to identify possible reasons, including inappropriate command parameters.

At its core, OMEGAMON XE for DB2 PE identifies data to be collected and reported by IFCIDs. <u>DB2</u> <u>instrumentation data</u> provides an overview of how IFCIDs map to report sets, DB2 trace types and DB2 trace classes. The basic rule is that data to be reported needs to be collected and made available as input data to the report generation process. If required IFCIDs are missing, the generated report ends with N0 DATA TO REPORT.

The problem of missing IFCIDs might also be caused by different versions of DB2 or OMEGAMON XE for DB2 PE. Both products might support different sets of IFCIDs, which can lead to situations where an IFCID is either not provided by a DB2 version or cannot be processed by an OMEGAMON XE for DB2 PE version. The same problem might arise if data from other sources, like SMF or GTF, is used for reports.

OMEGAMON XE for DB2 PE provides flexible means to specify which data to collect and which data to report. However, it provides no means to protect against inappropriate use of commands, subcommands and subcommand options, which also can result in empty reports.

The following sections list possible reasons why your report might end with a final message of NO DATA TO REPORT.

Messages indicating unsupported IFCIDs or IFCID formats

If the job summary log shows message FPEC4015I NUMBER OF RECORDS FROM UNSUPPORTED RELEASES OF DB2 WAS ..., OMEGAMON XE for DB2 PE has detected IFCIDs in its input data that it is not supposed to handle. Either the input data is from an outdated DB2 version and the IFCID is no longer supported by OMEGAMON XE for DB2 PE, or the input data contains IFCIDs from a newer DB2 version and OMEGAMON XE for DB2 PE is not yet aware of them.

If the job summary log shows message FPEC4020I NUMBER OF RECORDS FROM UNSUPPORTED PRODUCT RELEASES WAS ..., the input data (such as input data in DPMOUT format) was created by earlier versions of OMEGAMON XE for DB2 PE or OMEGAMON XE for DB2 PM and is no longer supported.

Identifying missing IFCIDs

Report sets such as Accounting, Locking, or Statistics require specific IFCIDs from DB2 instrumentation data, as outlined in <u>DB2 instrumentation data</u>. If the input data sets (specified with the INPUTDD statement in your job stream) do not contain these IFCIDs, the generated report ends with NO DATA TO REPORT.

For example, an Accounting report requires IFCIDs 3 and 239 in the input data. If the job summary log shows nothing more than in the following example (no IFCIDs 3 and 239), your Accounting report remains empty.

IFCID	INPUT COUNT	INPUT PCT OF TOTAL	PROCESSED COUNT	PROCESSED PCT OF TOTAL
1	89	33.58%	Θ	0.00%
2	88	33.20%	Θ	0.00%

Note: The job summary log gives a clear indication about which IFCIDs are contained in your input data. If an IFCID is not listed in the IFCID column or the INPUT COUNT column shows a count of 0, your input data does not contain this IFCID.

Reasons for missing IFCIDs

IFCIDs might be missing in your reports because they are either not collected (missing in the input data for the report generation) or being accidentally suppressed or filtered by inappropriate use of commands, subcommands, or subcommand options.

To identify why specific IFCIDs are not collected, review the methods of how the data was collected. <u>Collecting data for reports</u> describes several methods, some of them let you explicitly specify what to collect. For example, the DB2 startup parameters might determine that certain trace classes (with their implied IFCIDs) are not started.

If your input data to specific reports contains the required IFCIDs, but your reports still do not show any data, it is likely that restrictive command or subcommand options are in use in your job stream.

- The GLOBAL command might apply global filters to all data serving as input to subsequent OMEGAMON XE for DB2 PE commands like ACCOUNTING or STATISTICS.
- OMEGAMON XE for DB2 PE commands like ACCOUNTING or STATISTICS might use subcommand options that further restrict the data. The most important ones are:
 - FROM/TO might limit the time frame too much.
 - INCLUDE/EXCLUDE might limit a DB2 trace class or an IFCID.

For more information about commands and subcommand options, see the *Report Command Reference*.

For example, a Statistics report requires IFCIDs 1 and 2. The following job summary log shows that 48 records of each IFCID are included in the input data. However, none of these are being processed

(PROCESSED COUNT equals 0) during the report generation and consequently the Statistics report is empty.

IFCID	INPUT	INPUT	PROCESSED
	COUNT	PCT OF TOTAL	COUNT
1	48	25.00%	0
2	48	25.00%	0

Insufficient amount of Statistics record pairs (IFCIDs 1 and 2)

Output in a Statistics report requires at least two DB2 Statistics record pairs (IFCIDs 1 and 2) in the input data. These IFCIDs are collected at a configurable interval (DB2 system parameter STATIME). For more information, see General Statistics information.

An empty Statistics report usually indicates that either the input data does not cover at least two intervals or that filters restrict the amount of data being processed during report generation.

The following example of a job summary log shows that a sufficient amount of IFCID 1 and 2 records are in the input data (INPUT COUNT column). However, filters have limited the number of processed records below the required minimum of two record pairs (PROCESSED COUNT column). Consequently, the Statistics report is empty.

IFCID	INPUT	INPUT	PROCESSED	PROCESSED
	COUNT	PCT OF TOTAL	COUNT	PCT OF TOTAL
1	48	25.00%	1	1.02%
2	48	25.00%	1	1.02%

The following job stream example shows how improper use of subcommand options cause an empty Statistics report. Here, the REDUCE step causes a summarization of input data to an interval of 60 minutes, with a boundary to the start of the hour. However, in the REPORT step the FROM and TO subcommand options limit the data to 30 minutes, which is less than a single interval.

```
:
STATISTICS
REDUCE
INTERVAL(60)
BOUNDARY(60)
REPORT
FROM (12/22/13,12:15:00.00)
T0 (12/22/13,12:45:00.00)
:
```

Messages indicating incomplete Accounting data (IFCIDs 3 and 239)

If the job summary log shows one or more of the following messages, incomplete Accounting data was found in the input data and your Accounting report might be incomplete. In the worst case, the report might end with NO DATA TO REPORT.

- FPEA4531I GENERAL ACCOUNTING DATA FOR LUWID INSTANCE <V1> IS MISSING. IFCID 3 IS MISSING.
- FPEA4532I ACCOUNTING DATA FOR A NUMBER OF PACKAGES FOR LUWID <V1> IS MISSING. ONE OR MORE IFCID 239 IS MISSING.
- FPEA4534I COORDINATING PARALLEL TASK FOR LUW INSTANCE <V1> IS NOT REPORTED AS NOT ALL INFORMATION FOR ASSISTING PARALLEL TASKS FROM MEMBER <V1> IS AVAILABLE.

Accounting reports require IFCID 3 for reporting a thread. However, package or program data belonging to a thread is contained in multiple 239 IFCIDs. A 1:*n* relation is established within the data. For correct reporting a complete set of these IFCIDs is required in the input data.

In case of DB2 Query Parallelism, additional sets of IFCIDs 3 and 239 are required. They were created from parallel processors or from DB2 systems that assisted an initiating agent. Dependent on the degree of parallelism, this can result in a 1:*p* relation between agent and parallel tasks. In other words, correct

Accounting processing needs from the agent one IFCID 3 and *n* IFCIDs 239, and for each of the *p* parallel tasks also one IFCID 3 and a certain number of IFCIDs 239.

Accounting processing needs a complete set of these IFCIDs for a correct reporting. If either IFCIDs 239 belonging to an IFCID 3 are missing, or if IFCIDs 239 are available but their IFCID 3 is missing, the entire thread is excluded from further processing and reporting.

Product legal notices

This information was developed for products and services offered in the U.S.A.

This material may be available from IBM in other languages. However, you may be required to own a copy of the product or product version in that language in order to access it.

IBM may not offer the products, services, or features discussed in this document in other countries. Consult your local IBM representative for information on the products and services currently available in your area. Any reference to an IBM product, program, or service is not intended to state or imply that only that IBM product, program, or service may be used. Any functionally equivalent product, program, or service that does not infringe any IBM intellectual property right may be used instead. However, it is the user's responsibility to evaluate and verify the operation of any non-IBM product, program, or service.

IBM may have patents or pending patent applications covering subject matter described in this document. The furnishing of this document does not give you any license to these patents. You can send license inquiries, in writing, to:

IBM Director of Licensing IBM Corporation North Castle Drive Armonk, NY 10504-1785 U.S.A.

For license inquiries regarding double-byte (DBCS) information, contact the IBM Intellectual Property Department in your country or send inquiries, in writing, to:

Intellectual Property Licensing Legal and Intellectual Property Law IBM Japan Ltd. 19-21, Nihonbashi-Hakozakicho, Chuo-ku Tokyo 103-8510, Japan

The following paragraph does not apply to the United Kingdom or any other country where such provisions are inconsistent with local law: INTERNATIONAL BUSINESS MACHINES CORPORATION PROVIDES THIS PUBLICATION "AS IS" WITHOUT WARRANTY OF ANY KIND, EITHER EXPRESS OR IMPLIED, INCLUDING, BUT NOT LIMITED TO, THE IMPLIED WARRANTIES OF NON-INFRINGEMENT, MERCHANTABILITY OR FITNESS FOR A PARTICULAR PURPOSE. Some states do not allow disclaimer of express or implied warranties in certain transactions, therefore, this statement may not apply to you.

This information could include technical inaccuracies or typographical errors. Changes are periodically made to the information herein; these changes will be incorporated in new editions of the publication. IBM may make improvements and/or changes in the product(s) and/or the program(s) described in this publication at any time without notice.

Any references in this information to non-IBM Web sites are provided for convenience only and do not in any manner serve as an endorsement of those Web sites. The materials at those Web sites are not part of the materials for this IBM product and use of those Web sites is at your own risk.

IBM may use or distribute any of the information you supply in any way it believes appropriate without incurring any obligation to you.

Licensees of this program who wish to have information about it for the purpose of enabling: (i) the exchange of information between independently created programs and other programs (including this one) and (ii) the mutual use of the information which has been exchanged, should contact:

IBM Director of Licensing IBM Corporation North Castle Drive Armonk, NY 10504-1785 U.S.A.

Such information may be available, subject to appropriate terms and conditions, including in some cases, payment of a fee.

The licensed program described in this information and all licensed material available for it are provided by IBM under terms of the IBM Customer Agreement, IBM International Program License Agreement, or any equivalent agreement between us.

Any performance data contained herein was determined in a controlled environment. Therefore, the results obtained in other operating environments may vary significantly. Some measurements may have been made on development-level systems and there is no guarantee that these measurements will be the same on generally available systems. Furthermore, some measurements may have been estimated

through extrapolation. Actual results may vary. Users of this document should verify the applicable data for their specific environment.

Information concerning non-IBM products was obtained from the suppliers of those products, their published announcements or other publicly available sources. IBM has not tested those products and cannot confirm the accuracy of performance, compatibility or any other claims related to non-IBM products. Questions on the capabilities of non-IBM products should be addressed to the suppliers of those products.

All statements regarding IBM's future direction or intent are subject to change or withdrawal without notice, and represent goals and objectives only.

This information is for planning purposes only. The information herein is subject to change before the products described become available.

This information contains examples of data and reports used in daily business operations. To illustrate them as completely as possible, the examples include the names of individuals, companies, brands, and products. All of these names are fictitious and any similarity to the names and addresses used by an actual business enterprise is entirely coincidental.

COPYRIGHT LICENSE:

This information contains sample application programs in source language, which illustrate programming techniques on various operating platforms. You may copy, modify, and distribute these sample programs in any form without payment to IBM, for the purposes of developing, using, marketing or distributing application programs conforming to the application programming interface for the operating platform for which the sample programs are written. These examples have not been thoroughly tested under all conditions. IBM, therefore, cannot guarantee or imply reliability, serviceability, or function of these programs. The sample programs are provided "AS IS", without warranty of any kind. IBM shall not be liable for any damages arising out of your use of the sample programs.

Each copy or any portion of these sample programs or any derivative work, must include a copyright notice as follows:

© (your company name) (year). Portions of this code are derived from IBM Corp. Sample Programs. © Copyright IBM Corp. _enter the year or years_. All rights reserved.

If you are viewing this information softcopy, the photographs and color illustrations may not appear.

Programming interface information

This publication documents intended Programming Interfaces that allow the customer to write programs to obtain the services of OMEGAMON for Db2 Performance Expert.

This publication documents information that is NOT intended to be used as Programming Interfaces of OMEGAMON for Db2 Performance Expert.

This publication primarily documents intended Programming Interfaces that allow the customer to write programs to obtain the services of OMEGAMON for Db2 Performance Expert.

This publication also documents information that is NOT intended to be used as Programming Interfaces of OMEGAMON for Db2 Performance Expert. This information is identified where it occurs by an introductory statement to a topic or section.

This publication primarily documents information that is NOT intended to be used as Programming Interfaces of OMEGAMON for Db2 Performance Expert.

This publication also documents intended Programming Interfaces that allow the customer to write programs to obtain the services of OMEGAMON for Db2 Performance Expert. This information is identified where it occurs by an introductory statement to a topic or section.

Trademarks

IBM, the IBM logo, and ibm.com[®] are trademarks or registered trademarks of International Business Machines Corp., registered in many jurisdictions worldwide. Other product and service names might be trademarks of IBM or other companies. A current list of IBM trademarks is available on the web at "Copyright and trademark information" at http://www.ibm.com/legal/copytrade.html.

Adobe, the Adobe logo, PostScript, and the PostScript logo are either registered trademarks or trademarks of Adobe Systems Incorporated in the United States, and/or other countries.

Intel, Intel logo, Intel Inside, Intel Inside logo, Intel Centrino, Intel Centrino logo, Celeron, Xeon, Intel SpeedStep, Itanium, and Pentium are trademarks or registered trademarks of Intel Corporation or its subsidiaries in the United States and other countries.

Java and all Java-based trademarks and logos are trademarks or registered trademarks of Oracle and/or its affiliates.

Linux[®] is a registered trademark of Linus Torvalds in the United States, other countries, or both.

Microsoft, Windows, Windows NT, and the Windows logo are trademarks of Microsoft Corporation in the Unites States, other countries, or both.

UNIX is a registered trademark of The Open Group in the United States and other countries.

Other company, product, and service names may be trademarks or service marks of others.

Terms and conditions for product documentation

Permissions for the use of these publications are granted subject to the following terms and conditions:

Applicability: These terms and conditions are in addition to any terms of use for the IBM website.

Personal use: You may reproduce these publications for your personal, noncommercial use provided that all proprietary notices are preserved. You may not distribute, display or make derivative work of these publications, or any portion thereof, without the express consent of IBM.

Commercial use: You may reproduce, distribute and display these publications solely within your enterprise provided that all proprietary notices are preserved. You may not make derivative works of these publications, or reproduce, distribute or display these publications or any portion thereof outside your enterprise, without the express consent of IBM.

Rights: Except as expressly granted in this permission, no other permissions, licenses or rights are granted, either express or implied, to the publications or any information, data, software or other intellectual property contained therein.

IBM reserves the right to withdraw the permissions granted herein whenever, in its discretion, the use of the publications is detrimental to its interest or, as determined by IBM, the above instructions are not being properly followed.

You may not download, export or re-export this information except in full compliance with all applicable laws and regulations, including all United States export laws and regulations.

IBM MAKES NO GUARANTEE ABOUT THE CONTENT OF THESE PUBLICATIONS. THE PUBLICATIONS ARE PROVIDED "AS-IS" AND WITHOUT WARRANTY OF ANY KIND, EITHER EXPRESSED OR IMPLIED, INCLUDING BUT NOT LIMITED TO IMPLIED WARRANTIES OF MERCHANTABILITY, NON-INFRINGEMENT, AND FITNESS FOR A PARTICULAR PURPOSE.

Privacy policy considerations

IBM Software products, including software as a service solutions, ("Software Offerings") may use cookies or other technologies to collect product usage information, to help improve the end user experience, to tailor interactions with the end user or for other purposes. In many cases no personally identifiable information is collected by the Software Offerings. Some of our Software Offerings can help enable you to collect personally identifiable information. If this Software Offering uses cookies to collect personally identifiable information about this offering's use of cookies is set forth below. This Software Offering does not use cookies or other technologies to collect personally identifiable information.

If the configurations deployed for this Software Offering provide you as customer the ability to collect personally identifiable information from end users via cookies and other technologies, you should seek your own legal advice about any laws applicable to such data collection, including any requirements for notice and consent.

For more information about the use of various technologies, including cookies, for these purposes, see IBM's Privacy Policy at http://www.ibm.com/privacy and the section titled "Cookies, Web Beacons, and Other Technologies" in IBM's Online Privacy Statement at http://www.ibm.com/privacy and the section titled "Cookies, Web Beacons, and Other Technologies" in IBM's Online Privacy Statement at http://www.ibm.com/privacy and the section titled "Cookies, Web Beacons, and Other Technologies" in IBM's Online Privacy Statement at http://www.ibm.com/privacy/details. Also, see the "IBM Software Products and Software-as-a-Service Privacy Statement" at http://www.ibm.com/software-as-a-Service Privacy Statement" at http://www.ibm.com/software/info/product-privacy.

Index

A

accessibility features <u>2</u> auxiliary command troubleshooting command <u>465</u>

С

comments, sending <u>3</u> cookie policy <u>475, 477</u>

D

diagnostics creating report <u>470</u> DUMP command 466

E

empty reports <u>471</u> error messages, IBM support 8

I

IBM support 8

L

legal notices cookie policy <u>475, 477</u> notices <u>475</u> programming interface information <u>475, 476</u> trademarks 475–477

Μ

message FPEA4531I 473 FPEA4532I 473 FPEA4534I 473 FPEC4015I 472 FPEC4020I 472 NO DATA TO REPORT 472 modal dialog boxes 470

Ν

notices 475, 476

0

OMEGAMON Collector restarting <u>471</u>

Ρ

Performance Expert Client Performance Expert Client does work correctly after startup <u>470</u> programming interface information <u>475</u>, <u>476</u>

S

sending comments <u>3</u> service <u>2</u> support home website 2

T

TAPECOPY command 467 trademarks 475-477 troubleshooting creating a diagnostic report 470 error 465 launching Netscape as HTML browser 470 main menu 465 Performance Expert Client does work correctly after startup 470 responding to dialog boxes 470 restarting OMEGAMON Collector 471 running a CONVERT step with an incorrect data set 471 solving code-page problems when accessing Performance Warehouse 471 troubleshooting command DUMP command 466 TAPECOPY command 467

U

updates $\underline{2}$



Product Number: 5655-W37

GH12-7067

